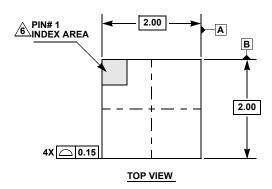
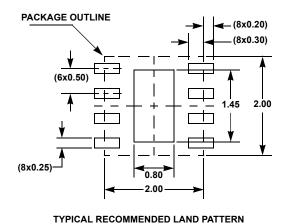
## **Package Outline Drawing**

## L8.2x2E

8 Lead Dual Flat No-lead Plastic Package (DFN) WITH E-PAD Rev 0,5/15



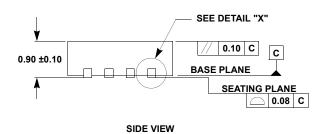


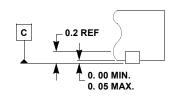
0.50 PIN# 1 INDEX AREA

1.45 ±0.050 Exp. DAP

0.80 ±0.050 Exp. DAP

BOTTOM VIEW





DETAIL "X"

## NOTES:

- Dimensions are in millimeters.
   Dimensions in ( ) for Reference Only.
- 2. Dimensioning and tolerancing conform to ASME Y14.5m-1994.
- 3. Unless otherwise specified, tolerance : Decimal  $\pm 0.05$
- 4. Dimension b applies to the metallized terminal and is measured between 0.15mm and 0.30mm from the terminal tip.
- 5. Tiebar shown (if present) is a non-functional feature and may be located on any of the 4 sides (or ends).
- The configuration of the pin #1 identifier is optional, but must be located within the zone indicated. The pin #1 identifier may be either a mold or mark feature.

