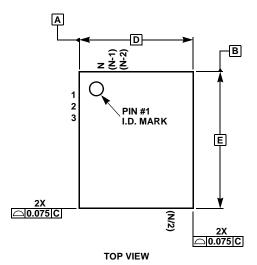
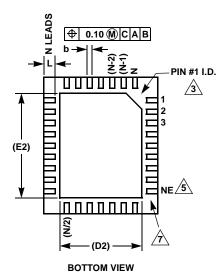
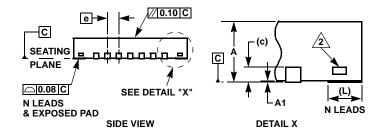
Quad Flat No-Lead Plastic Package (QFN) Micro Lead Frame Plastic Package (MLFP)







L32.5x6A (One of 10 Packages in MDP0046)
32 LEAD QUAD FLAT NO-LEAD PLASTIC PACKAGE
(COMPLIANT TO JEDEC MO-220)

	MILLIMETERS			
SYMBOL	MIN	NOMINAL	MAX	NOTES
Α	0.80	0.90	1.00	-
A1	0.00	0.02	0.05	-
D	5.00 BSC			-
D2	2.48 REF			-
E	6.00 BSC			-
E2	3.40 REF			-
L	0.45	0.50	0.55	-
b	0.17	0.22	0.27	-
С	0.20 REF			-
е	0.50 BSC			-
N	32 REF			4
ND	7 REF			6
NE	9 REF			5

Rev 1 2/09

NOTES:

- 1. Dimensioning and tolerancing per ASME Y14.5M-1994.
- 2. Tiebar view shown is a non-functional feature.
- 3. Bottom-side pin #1 I.D. is a diepad chamfer as shown.
- 4. N is the total number of terminals on the device.
- NE is the number of terminals on the "E" side of the package (or Y-direction).
- ND is the number of terminals on the "D" side of the package (or X-direction). ND = (N/2)-NE.
- 7. Inward end of terminal may be square or circular in shape with radius (b/2) as shown.