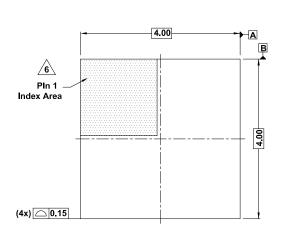
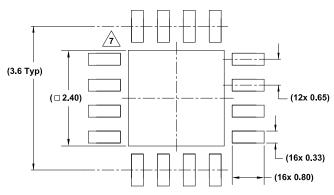
Package Outline Drawing

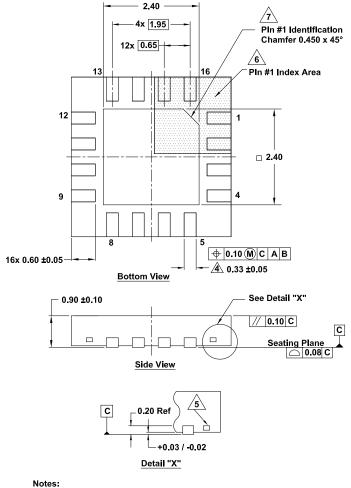
L16.4x4H 16 Lead Quad Flat No-Lead Plastic Package Rev 1, 7/20







Typical Recommended Land Pattern



Notes: 1. Di

Dimensions are in millimeters.

Dimensions in () for reference only.

- 2. Dimensioning and tolerancing conform to ASME Y14.5m-1994.
- 3. Unless otherwise specified, tolerance: Decimal ±0.05

A Dimension applies to the metallized terminal and is measured between 0.15mm and 0.30mm from the terminal tip.

5. Tiebar shown (if present) is a non-functional feature.

6. The configuration of the pin #1 identifier is optional, but must be located within the zone indicated. The pin #1 identifier can be either a mold or mark feature.

/7. Pin 1 corner chamfer not required.

