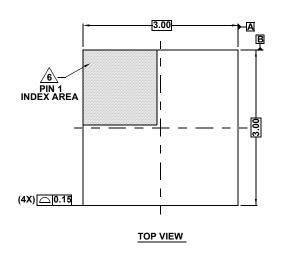
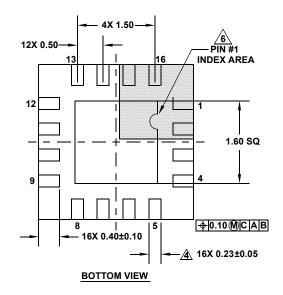
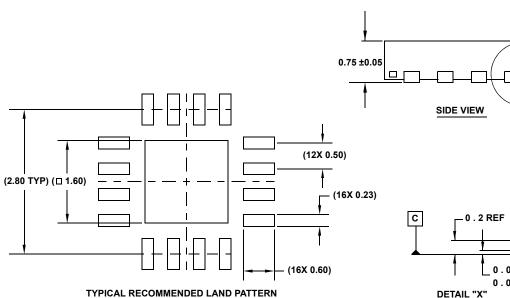
Package Outline Drawing

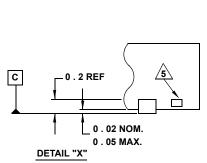
L16.3x3D

16 LEAD THIN QUAD FLAT NO-LEAD PLASTIC PACKAGE Rev 0, 3/10









 $\neg \Box$

SEE DETAIL "X"

○ 0.08 C

// 0.10 C

1. Dimensions are in millimeters. Dimensions in () for Reference Only.

NOTES:

- 2. Dimensioning and tolerancing conform to ASME Y14.5m-1994.
- Unless otherwise specified, tolerance : Decimal ± 0.05
- Dimension applies to the metallized terminal and is measured between 0.15mm and 0.25mm from the terminal tip.
- 5. Tiebar shown (if present) is a non-functional feature.
- 6 The configuration of the pin #1 identifier is optional, but must be located within the zone indicated. The pin #1 identifier may be either a mold or mark feature.
- 7. JEDEC reference drawing: MO-220 WEED.