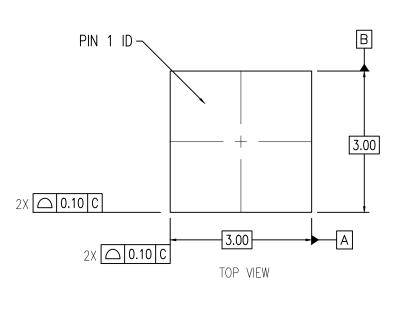
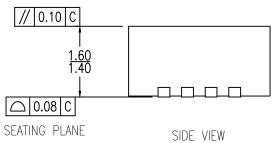
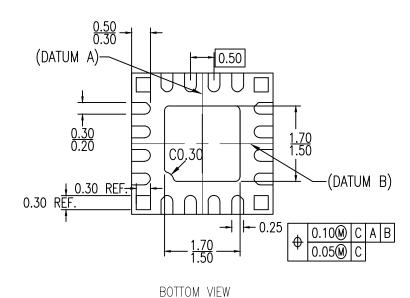


16-VFQFPN, Package Outline Drawing

3.0 x 3.0 x 1.5 mm Body, 0.5mm Pitch, Epad 1.6 x 1.6 mm NGG16D1, PSC-4692-01, Rev 00, Page 1







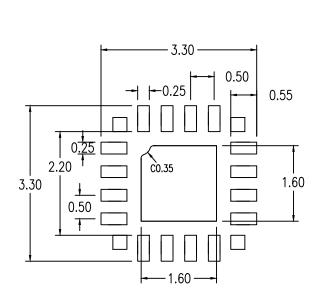
NOTES:

- 1. ALL DIMENSIONS ARE IN MM. ANGLES IN DEGREES.
- 2. ALL DIMENSIONING AND TOLERANCING CONFROM TO ANSI Y14.5M-1982.



16-VFQFPN, Package Outline Drawing

3.0 x 3.0 x 1.5 mm Body, 0.5mm Pitch, Epad 1.6 x 1.6 mm NGG16D1, PSC-4692-01, Rev 00, Page 2



RECOMMENDED LAND PATTERN DIMENSION

NOTES:

- 1. ALL DIMENSIONING AND TOLERANCING CONFORM TO ANSI Y14.5M-1994
- 2. ALL DIMENSONS ARE IN MILLIMETERS
- 3. LAND PATTERN RECOMMENDATION PER IPC-7351B GENERIC REQUIREMENT FOR SURFACE MOUNT DESIGN AND LAND PATTERN

Package Revision History		
Date Created	Rev No.	Description
March 2, 2018	Rev 00	Initial Release