

LLDRAM-III [RMHE41A364AGBG]

Exact Match Search Solution

R10AN0010EJ0200 Rev. 2.00 May 31, 2017

This document is an overview of Exact Match Search Solution using Renesas Low-Latency-DRAM [LLDRAM-III.]

Contents

1. E	Exact Match Search Solution	
	Introduction	
	Packet Header Search for 100Gbit Network Traffic	
	Search Table Configuration	
	Search Key Width	
1.5	Exact Match Search IP Block Diagram	7
2. L	LLDRAM-Ⅲ Control IP	8
	Memory Sub-System using LLDRAM-Ⅲ for Network System	
3. [Development Support Tools	9
	Reference design to execute Exact Match Search Solution	

1. Exact Match Search Solution

1.1 Introduction

In recent years, network-virtualization is evolving by new technology such as SDN <code>[Software-Defined Networking]]</code> and NFV <code>[Network Functions Virtualization]</code>. To realize SDN, Openflow® specification is constantly being updated with new functions. Data-plane hardware such as router or switch is requested to implement above new functions. Although NFV data-plane functions can be implemented by software using microprocessors, network system performance may suffer due to slow software processing. Figure-1 shows one of the solution to achieve both flexible functionality and high performance. Network equipment by FPGA enables the implementation of new programmable functions and the execution of high speed packet processing at same time.

On the other hand one of the crucial bottlenecks of data-plane hardware is packet header search speed. Network equipment search for the information corresponding to packet header from search database and then transfer the received packet to destination host by executing packet processing according to search result information. Search database on network equipment is becoming more large scale because of the increasing network traffic and the requirement of more complex search table for security applications, etc. Large scale search databases from thousands to hundreds of thousands of entries are hard for FPGA devices to search at high search rate. Therefore special off-load search engine chip is often used for these solutions.

Exact Match Search Solution using <code>[LLDRAM-III]</code> is a search-engine to upgrade search performance for network system implemented by FPGA. Instead of using special off-load search engine, this solution uses a combination of Search IP implemented in FPGA and LLDRAM-III for database storage. LLDRAM-III is low-latency DRAM developed by Renesas for network applications.

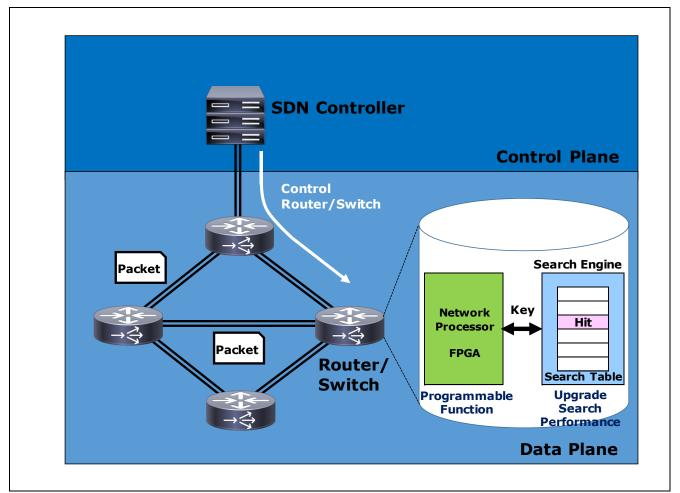


Figure 1 Network equipment implemented by FPGA

1.2 Packet Header Search for 100Gbit Network Traffic

Packet Header Search application using DRAM technology typically extracts the search key from the packet by user-logic in FPGA. This key information is then applied to the search-table in memory chip such as the example shown in figure-2. FPGA receives packets from multiple host-computers connected to the network at random and each packet has a unique packet header. As a result, Search IP receives a random search key from the user logic and perform random accesses to the attached memory chip to search the entry corresponding to the key. This means the key performance of Search IP using DRAM technology is highly dependent on random access performance of the DRAM memory.

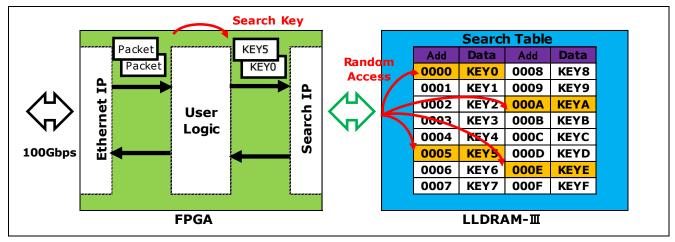


Figure 2 Bottleneck of search performance on Search solution using DRAM technology

Renesas Low-Latency DRAM 『LLDRAM-III』 allows 400M access per second at random access .This is 4 times faster than DDR3 SDRAM such as figure-3. Exact Match Search Solution use LLDRAM-III with newly developed search IP is optimized for LLDRAM-III to further improve DRAM random access bottleneck.

It enables 100Gpbs traffic class packet header search for 1 million entry search table with max 2W power consumption.




Figure 3 LLDRAM-III Random Access performance

1.3 **Search Table Configuration**

LLDRAM-III is 1.1Gbit high density DRAM and enables the configuration of bigger search tables. 5 types of search table configurations are available such as figure-4. Customer can select the most suitable configuration based on search key width and table entries requirements. When implementing Exact-Match IP RTL netlist to FPGA,3-type netlist is available according to search key length. (Type-3: ①575bit / Type-2: ②287bit / Type-1: ③143bit)

If Type-1 is selected, 2-type table configurations are available additionally by setting internal register. (4)71bit / 535bit)

Due to the low power consumption of under 2W for LLDRAM-III, Exact Match Search solution is suitable for large scale search table applications.

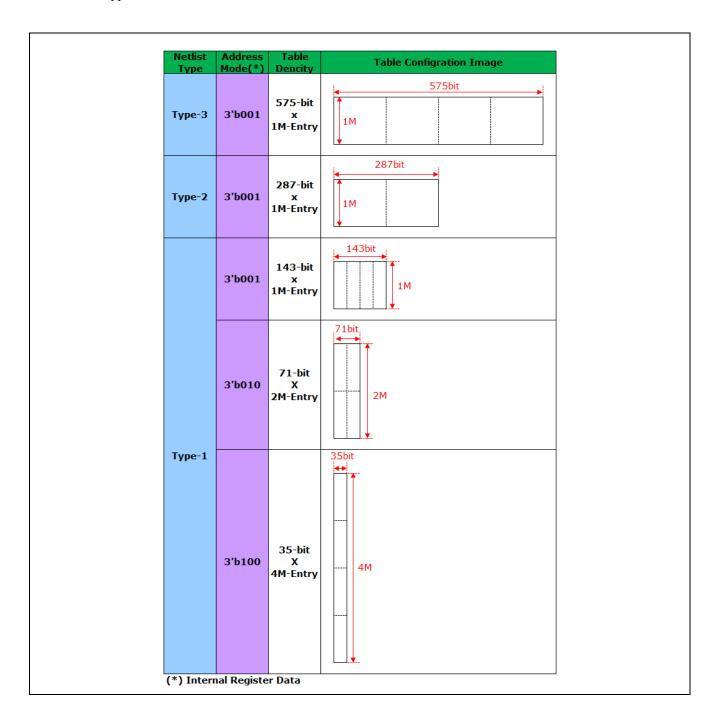


Figure 4 Available search table configurations

1.4 Search Key Width

Within a search table, the width of the data bit field that are compared with the search key (defined as Search Data in figure-5) can be flexibly assigned in LLDRAM-III. Search Data can be adjusted to 32bit for IPV4 address Search and 48bits for MAC address Search as an example.

On the other hand, Extra bits (defined as Action Data in figure-5) can be used to store action data. Action data indicates action which should be execute when search result is hit. For example LSB48bit data assigned to search data for MAC address search and the remaining 95bits can be assigned to action data under 143bit x 1M-entry table configuration shown as figure-5.

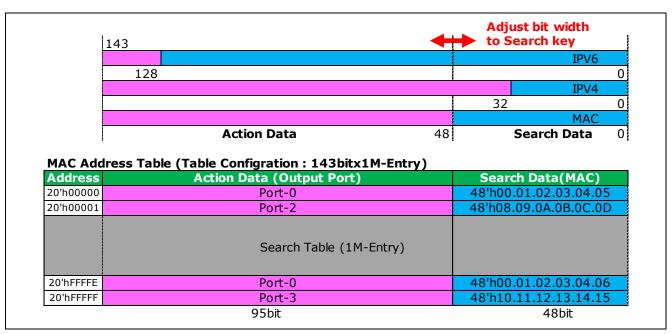


Figure 5 Adjusting Search Data Width to Search Key

If Search Data is assigned to MAC address and Action data is assigned to port number to transfer the received packet such as figure-5, FPGA can receive port number as search result from LLDRAM-III directly. FPGA can transfer the packet according to port number returned from LLDRAM-III such as figure-6.

Conventional Search engine requires additional action memory to store action data.

If action data is stored into LLDRAM-III, Exact Match Search Solution has the following advantages.

- ●Cost/Power consumption/PCB-area reduction by eliminating action memory
- FPGA resource reduction to control action memory (I/O-Pin and so on)

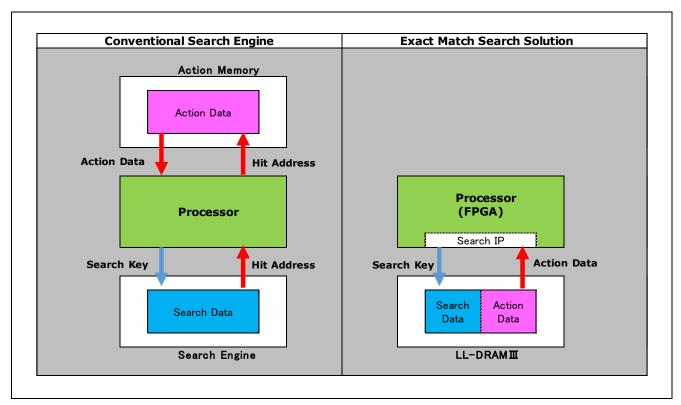


Figure 6 Action Data

1.5 Exact Match Search IP Block Diagram

Exact Match Search IP Block Diagram is described in figure-7. Exact Match Search IP implemented in FPGA consists of 2 modules. It controls LLDRAM-III to execute search solution.

Search Control IP Module

This module receives search-key or table maintenance command from user-logic designed by customer and executes search function or configures search-table according to commands.

●LLDRAM-III Control IP Module

This module is User-IF module between LLDRAM-III and Search Control IP Module. This module receives Write/Read command generated by Search Control IP Module and controls LLDRAM-III.

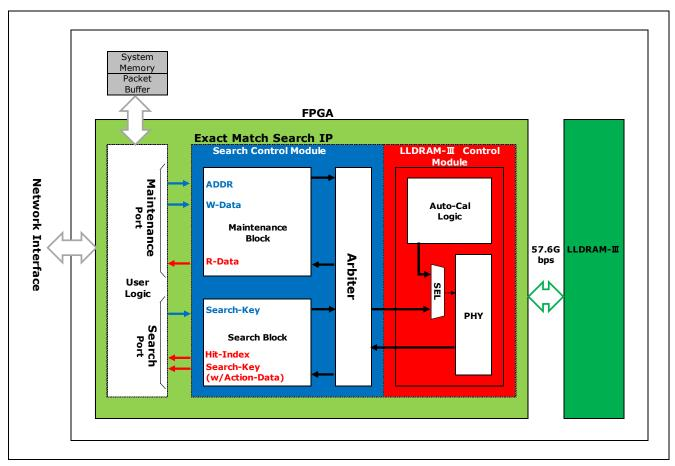


Figure 7 Exact Match Search IP Block Diagram

2. LLDRAM-Ⅲ Control IP

2.1 Memory Sub-System using LLDRAM-Ⅲ for Network System

LLDRAM-III is a high-speed memory using 1.6Gbps DDR high-speed interface. Precise timing control is required to enable high-speed and stable data transfer between FPGA and LLDRAM-III. LLDRAM-III Control IP module implemented in Exact Match Search IP enables stable high-speed data transfer by auto-calibration to align Pin-skew.

LLDRAM-III Control IP is used as User-IF IP between user-logic and LLDRAM-III to configure memory sub-system. When LLDRAM-III is used as packet buffer or statistic memory, network system performance will be vastly improved due to Low-Latency and High Random-Access Rate of LLDRAM-III.

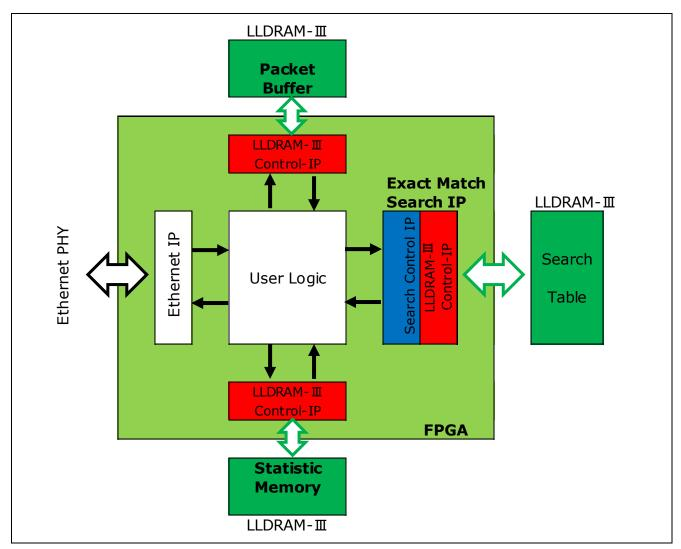


Figure 8 Example of Memory Sub-System using LLDRAM-Ⅲ for Network System

3. Development Support Tools

3.1 Reference design to execute Exact Match Search Solution

The development support tools consist of 1) a reference board with verified interoperability between the FPGA and LLDRAM-III, thereby saving time that would otherwise be needed for design and verification, 2) sample design including search IP, 3) a complete verification environment, and 4) a complete evaluation environment. These tools enable the user to begin FPGA subsystem design and network equipment design work in parallel which significantly reduces the development cycle time.




Figure 9 Reference Design Board

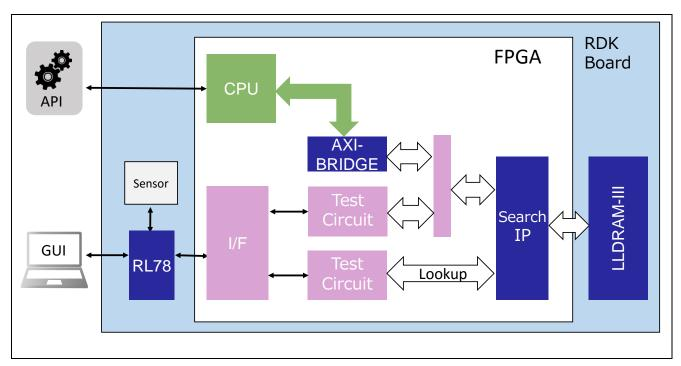


Figure 10 Reference Design Board Block Diagram

Website and Support

Renesas Electronics Website http://www.renesas.com/

Inquiries

http://www.renesas.com/contact/

All trademarks and registered trademarks are the property of their respective owners.

Revision History

		Description	
Rev.	Date	Page	Summary
Rev. 1.00	2016.06.30		Rev.1.00 Issued
Rev. 2.00	2017.05.31	4	575bit/287bit search table configuration is added

Notice

- 1. Descriptions of circuits, software and other related information in this document are provided only to illustrate the operation of semiconductor products and application examples. You are fully responsible for the incorporation or any other use of the circuits, software, and information in the design of your product or system. Renesas Electronics disclaims any and all liability for any losses and damages incurred by you or third parties arising from the use of these circuits, software, or information
- 2. Renesas Electronics hereby expressly disclaims any warranties against and liability for infringement or any other disputes involving patents, copyrights, or other intellectual property rights of third parties, by or arising from the use of Renesas Electronics products or technical information described in this document, including but not limited to, the product data, drawing, chart, program, algorithm, application
- 3. No license, express, implied or otherwise, is granted hereby under any patents, copyrights or other intellectual property rights of Renesas Electronics or others.
- 4. You shall not alter, modify, copy, or otherwise misappropriate any Renesas Electronics product, whether in whole or in part. Renesas Electronics disclaims any and all liability for any losses or damages incurred by you or third parties arising from such alteration, modification, copy or otherwise misappropriation of Renesas Electronics products.
- 5. Renesas Electronics products are classified according to the following two quality grades: "Standard" and "High Quality". The intended applications for each Renesas Electronics product depends on the product's quality grade, as indicated below
 - "Standard": Computers; office equipment; communications equipment; test and measurement equipment; audio and visual equipment; home electronic appliances; machine tools; personal electronic equipment; and industrial robots etc.

"High Quality": Transportation equipment (automobiles, trains, ships, etc.); traffic control (traffic lights); large-scale communication equipment; key financial terminal systems; safety control equipment; etc Renesas Electronics products are neither intended nor authorized for use in products or systems that may pose a direct threat to human life or bodily injury (artificial life support devices or systems, surgical implantations etc.), or may cause serious property damages (space and undersea repeaters; nuclear power control systems; aircraft control systems; key plant systems; military equipment; etc.). Renesas Electronics disclaims any and all liability for any damages or losses incurred by you or third parties arising from the use of any Renesas Electronics product for which the product is not intended by Renesas

- 6. When using the Renesas Electronics products, refer to the latest product information (data sheets, user's manuals, application notes, "General Notes for Handling and Using Semiconductor Devices" in the reliability handbook, etc.), and ensure that usage conditions are within the ranges specified by Renesas Electronics with respect to maximum ratings, operating power supply voltage range, heat radiation characteristics, installation, etc. Renesas Electronics disclaims any and all liability for any malfunctions or failure or accident arising out of the use of Renesas Electronics products beyond such specified
- 7. Although Renesas Electronics endeavors to improve the quality and reliability of Renesas Electronics products, semiconductor products have specific characteristics such as the occurrence of failure at a certain rate and malfunctions under certain use conditions. Further, Renesas Electronics products are not subject to radiation resistance design. Please ensure to implement safety measures to guard them against the possibility of bodily injury, injury or damage caused by fire, and social damage in the event of failure or malfunction of Renesas Electronics products, such as safety design for hardware and software including but not limited to redundancy, fire control and malfunction prevention, appropriate treatment for aging degradation or any other appropriate measures by your own responsibility as warranty for your products/system. Because the evaluation of microcomputer software alone is very difficult and not practical, please evaluate the safety of the final products or systems manufactured by you.
- 8. Please contact a Renesas Electronics sales office for details as to environmental matters such as the environmental compatibility of each Renesas Electronics product. Please investigate applicable laws and regulations that regulate the inclusion or use of controlled substances, including without limitation, the EU RoHS Directive carefully and sufficiently and use Renesas Electronics products in compliance with all these applicable laws and regulations. Renesas Electronics disclaims any and all liability for damages or losses occurring as a result of your noncompliance with applicable laws and regulations
- 9. Renesas Electronics products and technologies shall not be used for or incorporated into any products or systems whose manufacture, use, or sale is prohibited under any applicable domestic or foreign laws or regulations. You shall not use Renesas Electronics products or technologies for (1) any purpose relating to the development, design, manufacture, use, stockpiling, etc., of weapons of mass destruction, such as nuclear weapons, chemical weapons, or biological weapons, or missiles (including unmanned aerial vehicles (UAVs)) for delivering such weapons, (2) any purpose relating to the development, design, manufacture, or use of conventional weapons, or (3) any other purpose of disturbing international peace and security, and you shall not sell, export, lease, transfer, or release Renesas Electronics products or technologies to any third party whether directly or indirectly with knowledge or reason to know that the third party or any other party will engage in the activities described above. When exporting, selling, transferring, etc., Renesas Electronics products or technologies, you shall comply with any applicable export control laws and regulations promulgated and administered by the governments of the
- 10. Please acknowledge and agree that you shall bear all the losses and damages which are incurred from the misuse or violation of the terms and conditions described in this document, including this notice, and hold Renesas Electronics harmless, if such misuse or violation results from your resale or making Renesas Electronics products available any third party.
- 11. This document shall not be reprinted, reproduced or duplicated in any form, in whole or in part, without prior written consent of Renesas Electronics
- 12. Please contact a Renesas Electronics sales office if you have any questions regarding the information contained in this document or Renesas Electronics products.
- (Note 1) "Renesas Electronics" as used in this document means Renesas Electronics Corporation and also includes its majority-owned subsidiaries
- (Note 2) "Renesas Electronics product(s)" means any product developed or manufactured by or for Renesas Electronics.

(Rev.3.0-1 November 2016)



SALES OFFICES

Renesas Electronics Corporation

http://www.renesas.com

Refer to "http://www.renesas.com/" for the latest and detailed information

Renesas Electronics America Inc. 2801 Scott Boulevard Santa Clara, CA 95050-2549, U.S.A. Tel: +1-408-588-6000, Fax: +1-408-588-6130

Renesas Electronics Canada Limited 9251 Yonge Street, Suite 8309 Richmond Hill, Ontario Canada L4C 9T3 Tel: +1-905-237-2004

Renesas Electronics Europe Limited
Dukes Meadow, Millboard Road, Bourne End, Buckinghamshire, SL8 5FH, U.K
Tel: +44-1628-585-100, Fax: +44-1628-585-900

Renesas Electronics Europe GmbH

Arcadiastrasse 10, 40472 Düsseldorf, Germany Tel: +49-211-6503-0, Fax: +49-211-6503-1327

Renesas Electronics (China) Co., Ltd.
Room 1709, Quantum Plaza, No.27 ZhiChunLu Haidian District, Beijing 100191, P.R.China Tel: +86-10-8235-1155, Fax: +86-10-8235-7679

Renesas Electronics (Shanghai) Co., Ltd.

Unit 301, Tower A, Central Towers, 555 Langao Road, Putuo District, Shanghai, P. R. China 200333 Tel: +86-21-2226-0888, Fax: +86-21-2226-0999

Renesas Electronics Hong Kong Limited Unit 1601-1611, 16/F., Tower 2, Grand Century Place, 193 Prince Edward Road West, Mongkok, Kowloon, Hong Kong Tel: +852-2265-6688, Fax: +852 2886-9022

Renesas Electronics Taiwan Co., Ltd. 13F, No. 363, Fu Shing North Road, Taipei 10543, Taiwan Tel: +886-2-8175-9600, Fax: +886 2-8175-9670

Renesas Electronics Singapore Pte. Ltd. 80 Bendemeer Road, Unit #06-02 Hyflux Innovation Centre, Singapore 339949 Tel: +65-6213-0200, Fax: +65-6213-0300

Renesas Electronics Malaysia Sdn.Bhd. Unit 1207, Block B, Menara Amcorp, Amcorp Tel: +60-3-7955-9390, Fax: +60-3-7955-9510 p Trade Centre, No. 18, Jln Persiaran Barat, 46050 Petaling Jaya, Selangor Darul Ehsan, Malaysia

Renesas Electronics India Pvt. Ltd. No.777C, 100 Feet Road, HAL II Stage, Indiranagar, Bangalore, India Tel: +91-80-67208700, Fax: +91-80-67208777

Renesas Electronics Korea Co., Ltd. 12F., 234 Teheran-ro, Gangnam-Gu, Seoul, 135-080, Korea Tel: +82-2-558-3737, Fax: +82-2-558-5141