

NV4V41SF

Blue-Violet Laser Diode 405 nm Blue-Violet Laser Light Source

DESCRIPTION

The NV4V41SF is a high output blue-violet laser diode with a wavelength of 405 nm. A newly developed LD chip structure achieves a high optical power output of 600 mW (CW).

FEATURES

- High optical output power •
- Peak wavelength •
- Multi transverse mode (lateral)
- Operating temperature range
- ϕ 5.6 mm CAN package

APPLICATIONS

- Blue-violet laser light source
- Light source for Laser Direct Imaging system
- Light source for industrial manufacturing equipr

R08DS0064EJ0300 Rev.3.00 Aug 28, 2020

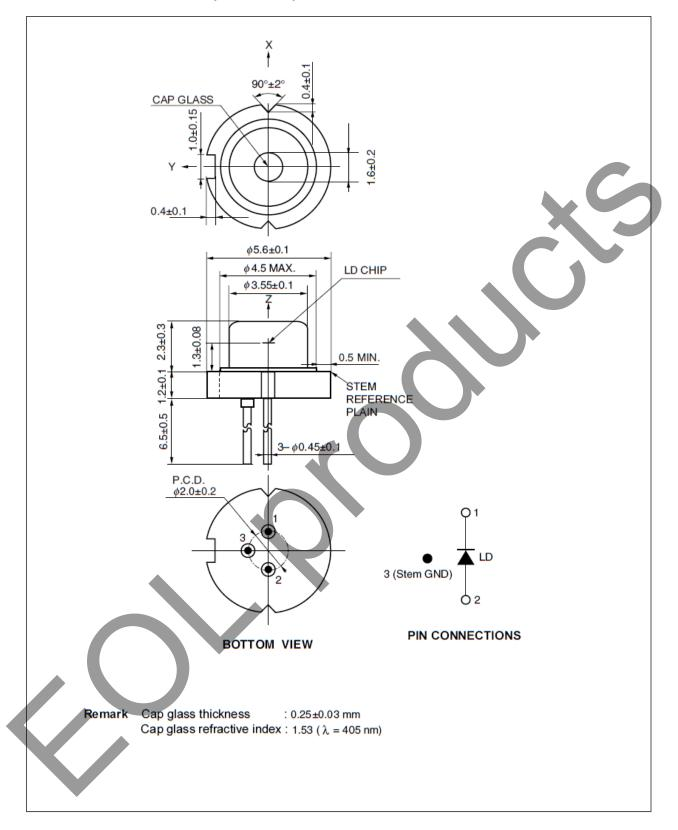
$P_o = 600 \text{ mW} @CW$	CN
$\lambda_p = 400$ to 405 nm	
$T_C = 0$ to $+30^{\circ}C$	
g system ring equipment	

The mark <R> shows major revised points.

The revised points can be easily searched by copying an "<R>" in the PDF file and specifying it in the "Find what:" field.



PACKAGE DIMENSIONS (UNIT: mm)



<R> ORDERING INFORMATION

Part Number	Order Number	Rank	Packing Style
NV4V41SF	NV4V41SF-A	HV	Tray Packing (100 p/Tray), With data
	NV4V41SF-SA-A	XV	Individual Packing (for samples), With data

ABSOLUTE MAXIMUM RATINGS (T_c = 25°C, unless otherwise specified)

Parameter	Symbol	Ratings	Unit
Optical Output Power (CW)	Po	700	mW
Reverse Voltage of LD	VR	2	V
Operating Case Temperature	Tc	0 to +30	°C
Storage Temperature	T _{stg}	-40 to +85	°C

RECOMMENDED OPERATING CONDITIONS ($T_c = 25^{\circ}C$, unless otherwise specified)

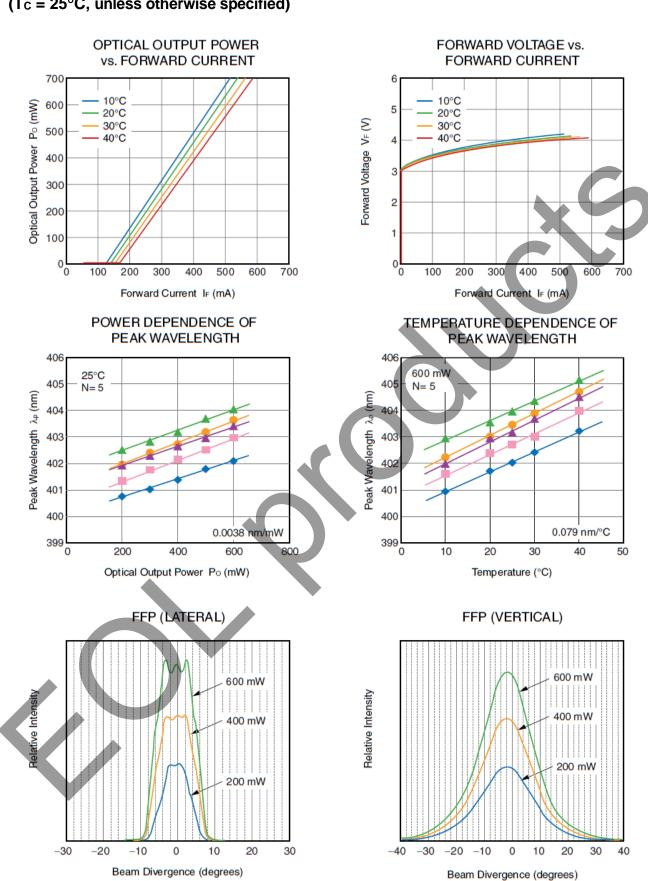
Parameter	Symbol	MAX.	Unit
Optical Output Power (CW)	Po	600	mW

ELECTRO-OPTICAL CHARACTERISTICS ($T_c = 25^{\circ}C$, unless otherwise specified)

				-		
Parameter	Symbol	Conditions	MIN.	TYP.	MAX.	Unit
Threshold Current	I _{th}	CW		140	180	mA
Operating Current	lop	CW, P _o = 600 mW		500	600	mA
Operating Voltage	Vop	CW, P _o = 600 mW		4.1	4.6	V
Slope Efficiency	η_{d}	CW, P _o = 100 mW, 600 mW	1.0	1.7		W/A
Peak Wavelength	λρ	CW, P _o = 600 mW	400	-	405	nm
Beam Divergence (lateral)	0 11	CW, P _o = 600 mW (1/e ²)	10	16	22	deg.
Beam Divergence (vertical)	$ heta_{\!\!\perp}$	$CVV, P_0 = 800 \text{ mVV} (1/e^2)$	35	40	50	
Position Accuracy Angle (vertical)	$\Delta heta_{ m L}$	CW, P _o = 600 mW	-5	-	5	deg.

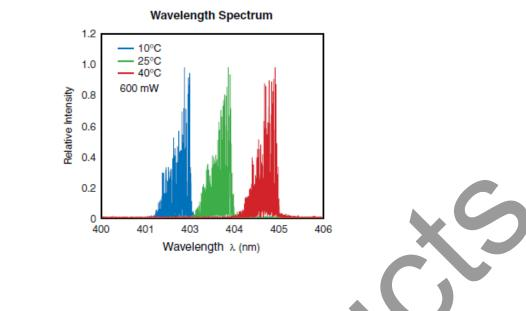






TYPICAL CHARACTERISTICS (Tc = 25°C, unless otherwise specified)

 $\label{eq:result} \textbf{Remark} \hspace{0.2cm} \text{The graphs indicate nominal characteristics.}$



Remark The graphs indicate nominal characteristics.



NOTES ON HANDLING (UNIT: mm)

- 1. Recommended soldering conditions
 - Peak Temperature $\leq 350^{\circ}$ C
 - Time ≤ 3 seconds
 - Soldering of leads should be made at the point 2.0 mm from the root of the lead
 - This device cannot be mounted using reflow soldering.
- 2. Usage cautions
 - (1) Take the following steps to ensure that the device is not damaged by static electricity.
 - Wear an antistatic wrist strap when soldering the device.
 - We recommend a strap with a 1 M Ω resistor.
 - Make sure that the work table and soldering iron are grounded.
 - Make sure that the soldering iron does not leak.
 - (2) Do not subject the package to undue stress.

The package has a tensile strength of 1N or less. Do not exceed this rating. Also, avoid bending the leads as much as possible. If the leads must be bent, bend them only once, making sure to anchor the stem base of the lead

- (3) Do not allow the cap glass of the package to become scratched or dirty. Also, do not subject the cap glass to external force.
- (4) Be sure to attach a heat sink to sufficiently dissipate heat.
- (5) Use the device as soon as possible after opening the bag.



SAFETY INFORMATION ON THIS PRODUCT

DANGER
VISIBLE LASER RADIATION AVOID EYE OR SKIN EXPOSURE TO DIRECT OR SCATTERED RADIATION
OUTPUT POWER 3W MAX WAVELENGTH 400 to 680nm CLASS IV LASER PRODUCT

SEMICONDUCTOR LASER				

AVOID EXPOSURE-Invisible Laser Radiation is emitted from this aperture

Warning Laser Beam	A laser beam is emitted from this diode during operation. If the laser beam or its reflection enters your eye, it may cause injury to the eye or loss of eyesight.
	(Note that, depending on the wavelength of the beam, the laser beam might not be visible.)Do not look directly into the laser beam.
	 Avoid exposure to the laser beam, any reflected or collimated beam.

Revision History

NV4V41SF Data Sheet

		Description		
Rev.	Date	Page Summary		
0.01	Jul 11, 2012	-	First edition issued	
1.00	Jan 09, 2013	ThroughoutThis data sheet is officially released (Preliminary Data Sheet becomes Data Sheet).		
		p.3	The typical values of Threshold Current and Operating Voltage are changed in ELECTRO-OPTICAL CHARACTERISTICS.	
			The unit, " $(1/e^2)$ ", is deleted from the value of P ₀ .	
		pp.4,5	TYPICAL CHARACTERISTICS is added.	
2.00	Jun 20, 2013	p.2	Modification of PACKAGE DIMENSIONS	
		p.3	Modification of ORDERING INFORMATION	
3.00	Aug 28,2020	p.3	Modification of ORDERING INFORMATION	
			(Newly established NV4V41SF-SA-A)	