

NR8800FS-CB

PHOTO DIODE

 Φ 80 μ m InGaAs AVALANCHE PHOTO DIODE MODULE FOR OTDR APPLICATION

R08DS0192EJ0100 Rev.1.00 May 22, 2020

DESCRIPTION

The NR8800FS-CB is an InGaAs avalanche photo diode module with multi mode fiber, and can be used in OTDR systems.

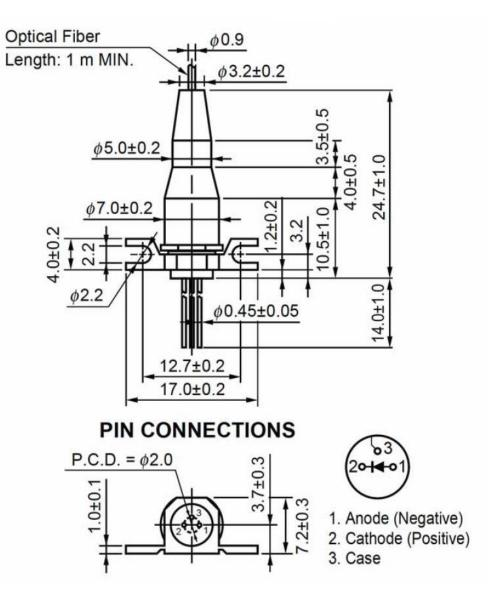
FEATURES

- Small dark current $I_D = 7 \text{ nA}$
- \cdot Small terminal capacitance $\ C_t$ = 0.5 pF @ 0.9 V_{BR}
- High sensitivity S = 0.94 A/W @ λ = 1 310 nm, M = 1
- · Detecting area size Φ 80 μ m
- · Coaxial module with multi mode fiber (GI-62.5)

The mark <R> shows major revised points. The revised points can be easily searched by copying an "<R>" in the PDF file and specifying it in the "Find what:" field.



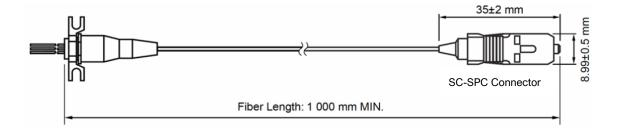
PACKAGE DIMENSIONS (UNIT: mm)





OPTICAL FIBER CHARACTERISTICS

Parameter	Specification	Unit
Core Diameter	62.5±3	μm
Cladding Diameter	125±2	μm
Maximum Cladding Noncircularity	2	%
Maximum Core/Cladding Concentricity	4.0	%
Outer Diameter	0.9±0.1	mm
Minimum Fiber Bending Radius	30	mm
Fiber Length	1 000 MIN.	mm
Flammability	UL94HB equivalent	





ORDERING INFORMATION

Part Number	Flange Type Fiber Type		Available Connector	
NR8800FS-CB-AZ/SH Flat Mount Flange		MMF	With SC-SPC Connector	

ABSOLUTE MAXIMUM RATINGS

Parameter	Symbol	Ratings	Unit
Forward Current	lf	10	mA
Reverse Current	IR	1.0	mA
Operating Case Temperature	Tc	-20 to +60	°C
Storage Temperature	Tstg	-20 to +60	°C
Lead Soldering Temp	Tsld	350(3sec)	°C
Relative Humidity (Non-condensing)	RH	85	%

ELECTRO-OPTICAL CHARACTERISTICS (Tc = 25°C, unless otherwise specified)

Parameter	Symbol	Conditions	MIN.	TYP.	MAX.	Unit
Reverse Breakdown Voltage	Vbr	Ι _D = 100 μA	50	70	100	V
Temperature Coefficient of Reverse Breakdown Voltage	δ* 1			0.2		%/°C
Dark Current	ΙD	$V_R = V_{BR} \times 0.9$		7	30	nA
Multiplied Dark Current	Ідм	M = 2 to 10		1	5	nA
Terminal Capacitance	Ct	$V_R = V_{BR} \times 0.9$, f = 1 MHz		0.5	0.75	pF
Sensitivity	S	λ = 1 310 nm, M = 1	0.80	0.94		A/W
Multiplication Factor	М	$λ = 1 310 \text{ nm}, I_{P0} = 1.0 μA$ V _R = V (@ I _D = 1 μA)	30	70		
Excess Noise Factor*2	х	λ = 1 310 nm, I _{po} = 1.0 μ A		0.7		
	F	M = 10, f = 35 MHz, B = 1 MHz		5		
Optical Return Loss	ORL	GI-62.5, λ = 1 310 nm,	28			dB

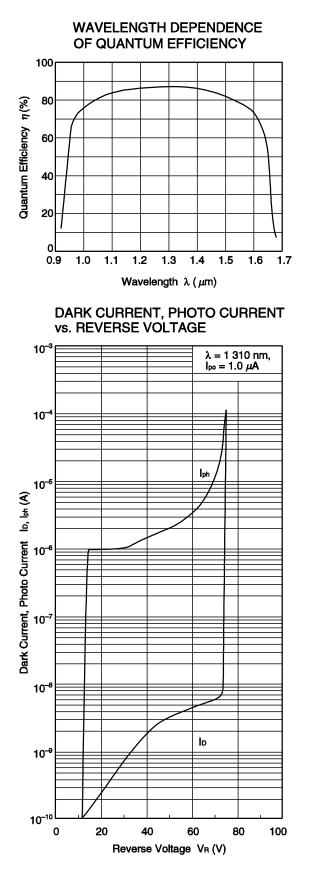
$$\delta = \frac{V_{BR} < 25 \text{ °C} + \Delta T \text{ °C} > -V_{BR} < 25 \text{ °C} >}{T = 25 \text{ °C} >}$$

 $\Delta T \circ C \cdot V_{BR} < 25 \circ C >$

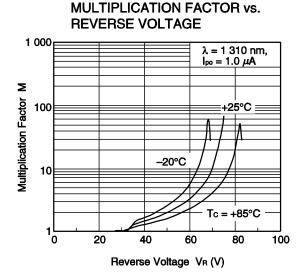
*2 F = M[×]

*1

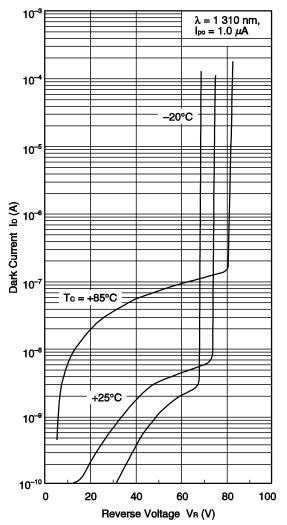
TYPICAL CHARACTERISTICS (Tc = 25°C, unless otherwise specified)



Remark The graphs indicate nominal characteristics.



DARK CURRENT vs. REVERSE VOLTAGE



REFERENCE

Document Name	Document No.	
Opto-Electronics Devices Pamphlet ^{*1}	PX10160E	

*1 Published by the former NEC Electronics Corporation.



SAFETY INFORMATION ON THIS PRODUCT

Caution GaAs Products	This product uses gallium arsenide (GaAs). GaAs vapor and powder are hazardous to human health if inhaled or ingested, so please observe the following points.
	• Follow related laws and ordinances when disposing of the product. If there are no applicable laws and/or ordinances, dispose of the product as recommended below.
	 Commission a disposal company able to (with a license to) collect, transport and dispose of materials that contain arsenic and other such industrial waste materials.
	2. Exclude the product from general industrial waste and household garbage, and ensure that the product is controlled (as industrial waste subject to special control) up until final disposal.
	 Do not burn, destroy, cut, crush, or chemically dissolve the product.
	 Do not lick the product or in any way allow it to enter the mouth.
Caution Optical Fiber	A glass-fiber is attached on the product. Handle with care.When the fiber is broken or damaged, handle carefully to avoid injury from the damaged part or fragments.

SAFETY INFORMATION ON THIS PRODUCT

Revision	History
----------	---------

NR8800FS-CB Data Sheet

		Description		
Rev.	Date	Page	Summary	
1.00	May 22, 2020	-	New document	

All trademarks and registered trademarks are the property of their respective owners.