Old Company Name in Catalogs and Other Documents

On April 1st, 2010, NEC Electronics Corporation merged with Renesas Technology Corporation, and Renesas Electronics Corporation took over all the business of both companies. Therefore, although the old company name remains in this document, it is a valid Renesas Electronics document. We appreciate your understanding.

Renesas Electronics website: http://www.renesas.com

April 1st, 2010 Renesas Electronics Corporation

Issued by: Renesas Electronics Corporation (http://www.renesas.com)

Send any inquiries to http://www.renesas.com/inquiry.

Notice

- 1. All information included in this document is current as of the date this document is issued. Such information, however, is subject to change without any prior notice. Before purchasing or using any Renesas Electronics products listed herein, please confirm the latest product information with a Renesas Electronics sales office. Also, please pay regular and careful attention to additional and different information to be disclosed by Renesas Electronics such as that disclosed through our website.
- Renesas Electronics does not assume any liability for infringement of patents, copyrights, or other intellectual property rights of third parties by or arising from the use of Renesas Electronics products or technical information described in this document. No license, express, implied or otherwise, is granted hereby under any patents, copyrights or other intellectual property rights of Renesas Electronics or others.
- 3. You should not alter, modify, copy, or otherwise misappropriate any Renesas Electronics product, whether in whole or in part.
- 4. Descriptions of circuits, software and other related information in this document are provided only to illustrate the operation of semiconductor products and application examples. You are fully responsible for the incorporation of these circuits, software, and information in the design of your equipment. Renesas Electronics assumes no responsibility for any losses incurred by you or third parties arising from the use of these circuits, software, or information.
- 5. When exporting the products or technology described in this document, you should comply with the applicable export control laws and regulations and follow the procedures required by such laws and regulations. You should not use Renesas Electronics products or the technology described in this document for any purpose relating to military applications or use by the military, including but not limited to the development of weapons of mass destruction. Renesas Electronics products and technology may not be used for or incorporated into any products or systems whose manufacture, use, or sale is prohibited under any applicable domestic or foreign laws or regulations.
- 6. Renesas Electronics has used reasonable care in preparing the information included in this document, but Renesas Electronics does not warrant that such information is error free. Renesas Electronics assumes no liability whatsoever for any damages incurred by you resulting from errors in or omissions from the information included herein.
- 7. Renesas Electronics products are classified according to the following three quality grades: "Standard", "High Quality", and "Specific". The recommended applications for each Renesas Electronics product depends on the product's quality grade, as indicated below. You must check the quality grade of each Renesas Electronics product before using it in a particular application. You may not use any Renesas Electronics product for any application categorized as "Specific" without the prior written consent of Renesas Electronics. Further, you may not use any Renesas Electronics. Renesas Electronics shall not be in any way liable for any damages or losses incurred by you or third parties arising from the use of any Renesas Electronics product for an application categorized as "Specific" or for which the product is not intended where you have failed to obtain the prior written consent of Renesas Electronics. The quality grade of each Renesas Electronics product is "Standard" unless otherwise expressly specified in a Renesas Electronics data sheets or data books, etc.
 - "Standard": Computers; office equipment; communications equipment; test and measurement equipment; audio and visual equipment; home electronic appliances; machine tools; personal electronic equipment; and industrial robots.
 - "High Quality": Transportation equipment (automobiles, trains, ships, etc.); traffic control systems; anti-disaster systems; anticrime systems; safety equipment; and medical equipment not specifically designed for life support.
 - "Specific": Aircraft; aerospace equipment; submersible repeaters; nuclear reactor control systems; medical equipment or systems for life support (e.g. artificial life support devices or systems), surgical implantations, or healthcare intervention (e.g. excision, etc.), and any other applications or purposes that pose a direct threat to human life.
- 8. You should use the Renesas Electronics products described in this document within the range specified by Renesas Electronics, especially with respect to the maximum rating, operating supply voltage range, movement power voltage range, heat radiation characteristics, installation and other product characteristics. Renesas Electronics shall have no liability for malfunctions or damages arising out of the use of Renesas Electronics products beyond such specified ranges.
- 9. Although Renesas Electronics endeavors to improve the quality and reliability of its products, semiconductor products have specific characteristics such as the occurrence of failure at a certain rate and malfunctions under certain use conditions. Further, Renesas Electronics products are not subject to radiation resistance design. Please be sure to implement safety measures to guard them against the possibility of physical injury, and injury or damage caused by fire in the event of the failure of a Renesas Electronics product, such as safety design for hardware and software including but not limited to redundancy, fire control and malfunction prevention, appropriate treatment for aging degradation or any other appropriate measures. Because the evaluation of microcomputer software alone is very difficult, please evaluate the safety of the final products or system manufactured by you.
- 10. Please contact a Renesas Electronics sales office for details as to environmental matters such as the environmental compatibility of each Renesas Electronics product. Please use Renesas Electronics products in compliance with all applicable laws and regulations that regulate the inclusion or use of controlled substances, including without limitation, the EU RoHS Directive. Renesas Electronics assumes no liability for damages or losses occurring as a result of your noncompliance with applicable laws and regulations.
- 11. This document may not be reproduced or duplicated, in any form, in whole or in part, without prior written consent of Renesas Electronics.
- 12. Please contact a Renesas Electronics sales office if you have any questions regarding the information contained in this document or Renesas Electronics products, or if you have any other inquiries.
- (Note 1) "Renesas Electronics" as used in this document means Renesas Electronics Corporation and also includes its majorityowned subsidiaries.
- (Note 2) "Renesas Electronics product(s)" means any product developed or manufactured by or for Renesas Electronics.



7542 Group, 7540 Group


Differences between 7542 Group and 7540 Group

1. Differences between 7542 Group and 7540 Group

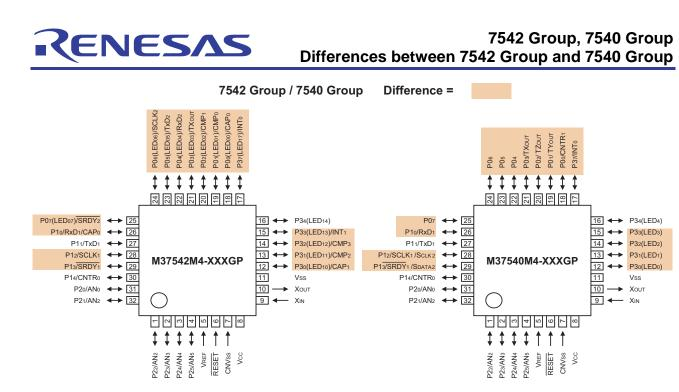
	7542 Group	7540 Group
Application Product	M37542MX-XXXSP/FP/GP/HP M37542MXT-XXXFP/GP M37542MXV-XXXFP/GP M37542F8SP/FP/GP M37542F8TFP/GP M375428VFP/GP	M37540MX-XXXSP/FP/GP M37540MXT/E8T-XXXFP/GP M37540MXV/E8V-XXXFP/GP M37540EXSP/FP/GP
ROM Type : ROM Size	MASK : 8K, 16K Flash : 32K PROM : -	MASK : 8K, 16K Flash : - PROM : 8K, 32K
Instruction Execution Time (shortest instruction)	0.25 μ s (8MHz twice speed mode)	0.32 μ s (6MHz twice speed mode)
Timer	8bit x 2, 16bit x 2	8bit x 4, 16bit x 1
Serial Interface	2 pieces : Serial I/O1 *(UART or Clock synchronous type) Bus collision detection Serial I/O2 * (UART or Clock synchronous type)	2 pieces : Serial I/O1 *(UART or Clock synchronous type) Serial I/O2 *(Clock synchronous type)
On-chip Oscillator mode	 e nothing, f(XIN)/2, f(XIN)/8, f(XIN)/128 Selection is possible. STP instruction can be used. 	ϕ = f(XIN)/8 STP instruction can not be used.
Oscillation stop detection function	At the time of an oscillation stop. Reset generate or not, Selection is possible.	Reset generate when oscillation stop
P0P3 Pull–up control	The port controlled by each bit of a pull-up co	ntrol register (address 001616) is chæred.



2. Pin Configuration 7542 Group / 7540 Group



Package Type : 32P4B



Package Type : 32P6U-A



3. Interrupt Vector 7542 Group / 7540 Group

7542 Group / 7540 Group

Difference =

Vector	address	Priority	7542 Group	7540 Group
High-order	Low-order	Phonty	Interrupt source	Interrupt source
FFFD ₁₆	FFFC ₁₆	1	Reset	Reset
FFFB ₁₆	FFFA ₁₆	2	Serial I/O1 receive	Serial I/O 1 receive
FFF9 ₁₆	FFF8 ₁₆	3	Serial I/O 1 transmit	Serial I/O 1 transmit
FFF7 ₁₆	FFF6 ₁₆	4	Serial I/O 2 receive	INT ₀
FFF5 ₁₆	FFF4 ₁₆	5	Serial I/O 2 transmit	INT ₁
FFF3 ₁₆	FFF2 ₁₆	6	INT ₀	Key-on wake-up
FFF1 ₁₆	FFF0 ₁₆	7	INT ₁	CNTR₀
FFEF ₁₆	FFEE ₁₆	8	Key-on wake-up/UART bit error	CNTR 1
FFED ₁₆	FFEC ₁₆	9	CNTR ₀	Timer X
FFEB ₁₆	FFEA ₁₆	10	Capture ₀	Timer Y
FFE9 ₁₆	FFE8 ₁₆	11	Capture ₁	Timer Z
FFE7 ₁₆	FFE6 ₁₆	12	Compare	Timer A
FFE5 ₁₆	FFE4 ₁₆	13	Timer X	Serial I/O 2
FFE3 ₁₆	FFE2 ₁₆	14	Timer A	A/D conversion
FFE1 ₁₆	FFE0 ₁₆	15	Timer B	Timer 1
FFDF ₁₆	FFDE ₁₆	16	A/D conversion/Timer 1	Reserved area
FFDD ₁₆	FFDC ₁₆	17	BRK instruction	BRK instruction



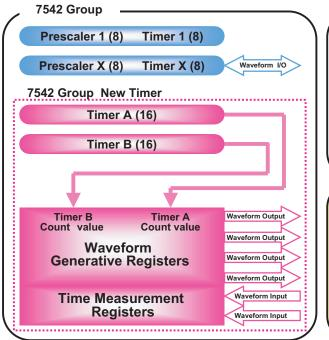
4. SFR 7542 Group / 7540 Group

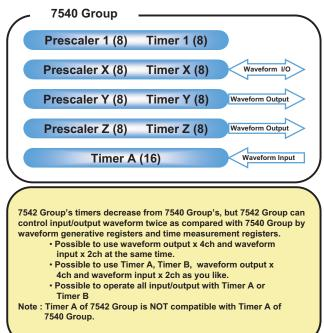
	7542 Group	7540 Group
000016	Port P0 (P0)	Port P0 (P0)
000018	Port P0 direction register (P0D)	Port P0 direction register (P0D)
000216	Port P1 (P1)	Port P1 (P1)
000216	Port P1 direction register (P1D)	Port P1 direction register (P1D)
000318	Port P2 (P2)	Port P2 (P2)
000418	Port P2 direction register (P2D)	Port P2 direction register (P2D)
000616	Port P3 (P3)	Port P3 (P3)
000716	Port P3 direction register (P3D)	Port P3 direction register (P3D)
000816	Reserved	Reserved
000916	Reserved	Reserved
000A16	Interrupt source selection register (INTSEL)	Reserved
000B16	Interrupt source discrimination register (INTDIS)	Reserved
000C16	Capture register 0 (low-order) (CAP0L)	Reserved
000D16	Capture register 0 (high-order) (CAP0H)	Reserved : Same name, but changed function
000E16	Capture register 1 (low-order) (CAP1L)	Reserved : Different name, but same function
000F16	Capture register 1 (high-order) (CAP1H)	Reserved : New SFR
001016	Compare register (low-order) (CMPL)	Reserved
001116	Compare register (high-order) (CMPH)	Reserved
001216	Capture/Compare register R/W pointer (CCRP)	Reserved
001316	Capture software trigger register (CSTR)	Reserved
001416	Compare register re-load register (CMPR)	Reserved
001516	Port P0P3 drive capacity control register (DCCR)	Reserved
001616	Pull-up control register (PULL)	Pull-up control register (PULL)
001716	Port P1P3 control register (P1P3C)	Port P1P3 control register (P1P3C)
001816	Transmit 1/Receive 1 buffer register 1 (TB1/RB1)	Transmit /Receive buffer register (TB/RB)
001916	Serial I/O1 status register (SIO1STS)	Serial I/O1 status register (SIO1STS)
001A16	Serial I/O1 control register (SIO1CON)	Serial I/O1 control register (SIO1CON)
001B16	UART1 control register (UART1CON)	UART control register (UARTCON)
001C16	Baud rate generator 1 (BRG1)	Baud rate generator (BRG)
001D16	Timer A,B mode register (TABM)	Timer A mode register (TAM)
001E16	Capture/Compare port register (CCPR)	Timer A (low-order) (TAL)
001F16	Timer source selection register (TMSR)	Timer A (high-order) (TAH)
002016	Capture mode register (CAPM)	Timer Y, Z mode register (TYZM)
002116	Compare output mode register (CMOM)	Prescaler Y (PREY)
002216	Capture / Compare status register (CCSR)	Timer Y secondary (TYS)
002316	Capture interrupt source register (CISR)	Timer Y primary (TYP)
002416	Timer A register (low-order) (TAL)	Timer Y, Z waveform output control register (PUM)
002516	Timer A register (high-order) (TAH)	Prescaler Z (PREZ)
002616	Timer B register (low-order) (TBL)	Timer Z secondary (TZS)
002716	Timer B register (high-order) (TBH)	
002816	Prescaler 1 (PRE1)	Preceder 1 (PPE1)
002916	Timer 1 (T1)	Timer 1 (T1)
002A16	Timer count source set register (TCSS)	One-shot start register (ONS)
002B16	Timer X mode register (TXM)	
OOLDIO		
002C16		Timer X mode register (TXM) Prescaler X (PREX)
002C16	Prescaler X (PREX)	Prescaler X (PREX)
002D16	Prescaler X (PREX) Timer X (TX)	Prescaler X (PREX) Timer X (TX)
002D16 002E16	Prescaler X (PREX) Timer X (TX) Transmit 2/Receive 2 buffer register (TB2/RB2)	Prescaler X (PREX) Timer X (TX) Timer count source set register (TCSS)
002D16 002E16 002F16	Prescaler X (PREX) Timer X (TX) Transmit 2/Receive 2 buffer register (TB2/RB2) Serial I/O2 status register (SIO2STS)	Prescaler X (PREX) Timer X (TX) Timer count source set register (TCSS) Reserved
002D16 002E16 002F16 003016	Prescaler X (PREX) Timer X (TX) Transmit 2/Receive 2 buffer register (TB2/RB2) Serial I/O2 status register (SIO2STS) Serial I/O2 control register (SIO2CON)	Prescaler X (PREX) Timer X (TX) Timer count source set register (TCSS) Reserved Serial I/O2 control register (SIO2CON)
002D16 002E16 002F16 003016 003116	Prescaler X (PREX) Timer X (TX) Transmit 2/Receive 2 buffer register (TB2/RB2) Serial I/O2 status register (SIO2STS) Serial I/O2 control register (SIO2CON) UART2 control register (UART2CON)	Prescaler X (PREX) Timer X (TX) Timer count source set register (TCSS) Reserved Serial I/O2 control register (SIO2CON) Serial I/O2 register (SIO2)
002D16 002E16 002F16 003016 003116 003216	Prescaler X (PREX) Timer X (TX) Transmit 2/Receive 2 buffer register (TB2/RB2) Serial I/O2 status register (SIO2STS) Serial I/O2 control register (SIO2CON) UART2 control register (UART2CON) Baud rate generator 2 (BRG2)	Prescaler X (PREX) Timer X (TX) Timer count source set register (TCSS) Reserved Serial I/O2 control register (SIO2CON) Serial I/O2 register (SIO2) Reserved
002D16 002E16 002F16 003016 003116 003216 003316	Prescaler X (PREX) Timer X (TX) Transmit 2/Receive 2 buffer register (TB2/RB2) Serial I/O2 status register (SIO2STS) Serial I/O2 control register (SIO2CON) UART2 control register (UART2CON) Baud rate generator 2 (BRG2) Reserved	Prescaler X (PREX) Timer X (TX) Timer count source set register (TCSS) Reserved Serial I/O2 control register (SIO2CON) Serial I/O2 register (SIO2) Reserved Reserved
002D16 002E16 002F16 003016 003116 003216 003316 003416	Prescaler X (PREX) Timer X (TX) Transmit 2/Receive 2 buffer register (TB2/RB2) Serial I/O2 status register (SIO2STS) Serial I/O2 control register (SIO2CON) UART2 control register (UART2CON) Baud rate generator 2 (BRG2) Reserved A/D control register (ADCON)	Prescaler X (PREX) Timer X (TX) Timer count source set register (TCSS) Reserved Serial I/O2 control register (SIO2CON) Serial I/O2 register (SIO2) Reserved Reserved A-D control register (ADCON)
002D16 002E16 002F16 003016 003116 003216 003316 003416 003516	Prescaler X (PREX) Timer X (TX) Transmit 2/Receive 2 buffer register (TB2/RB2) Serial I/O2 status register (SIO2STS) Serial I/O2 control register (UART2CON) UART2 control register (UART2CON) Baud rate generator 2 (BRG2) Reserved A/D control register (ADCON) A/D conversion register (Iow-order) (ADL)	Prescaler X (PREX) Timer X (TX) Timer count source set register (TCSS) Reserved Serial I/O2 control register (SIO2CON) Serial I/O2 register (SIO2) Reserved A-D control register (ADCON) A-D conversion register (Iow-order) (ADL)
002D16 002E16 002F16 003016 003216 003316 003416 003516 003616	Prescaler X (PREX) Timer X (TX) Transmit 2/Receive 2 buffer register (TB2/RB2) Serial I/O2 status register (SIO2STS) Serial I/O2 control register (SIO2CON) UART2 control register (UART2CON) Baud rate generator 2 (BRG2) Reserved A/D control register (ADCON) A/D conversion register (Iow-order) (ADL) A/D conversion register (high-order) (ADH)	Prescaler X (PREX) Timer X (TX) Timer count source set register (TCSS) Reserved Serial I/O2 control register (SIO2CON) Serial I/O2 register (SIO2) Reserved Reserved A-D control register (ADCON) A-D conversion register (low-order) (ADL) A-D conversion register (high-order) (ADH)
002D16 002E16 002F16 003016 003116 003216 003316 003416 003516 003616 003716	Prescaler X (PREX) Timer X (TX) Transmit 2/Receive 2 buffer register (TB2/RB2) Serial I/O2 status register (SIO2STS) Serial I/O2 control register (SIO2CON) UART2 control register (UART2CON) Baud rate generator 2 (BRG2) Reserved A/D control register (Iow-order) (ADL) A/D conversion register (liow-order) (ADH) On-chip oscillation division ratio selection register (RODR)	Prescaler X (PREX) Timer X (TX) Timer count source set register (TCSS) Reserved Serial I/O2 control register (SIO2CON) Serial I/O2 register (SIO2) Reserved A-D control register (ADCON) A-D conversion register (low-order) (ADL) A-D conversion register (high-order) (ADH) Reserved
002D16 002F16 003016 003116 003216 003316 003416 003516 003616 003716 003816	Prescaler X (PREX) Timer X (TX) Transmit 2/Receive 2 buffer register (TB2/RB2) Serial I/O2 status register (SIO2STS) Serial I/O2 control register (SIO2CON) UART2 control register (VART2CON) Baud rate generator 2 (BRG2) Reserved A/D control register (ADCON) A/D conversion register (Iow-order) (ADL) A/D conversion register (high-order) (ADH) On-chip oscillation division ratio selection register (RODR) MISRG	Prescaler X (PREX) Timer X (TX) Timer count source set register (TCSS) Reserved Serial I/O2 control register (SIO2CON) Serial I/O2 register (SIO2) Reserved Reserved A-D control register (ADCON) A-D conversion register (low-order) (ADL) A-D conversion register (high-order) (ADH)
002D16 002F16 003016 00316 003216 003416 003516 003616 003616 003716 003816	Prescaler X (PREX) Timer X (TX) Transmit 2/Receive 2 buffer register (TB2/RB2) Serial I/O2 status register (SIO2STS) Serial I/O2 control register (SIO2CON) UART2 control register (UART2CON) Baud rate generator 2 (BRG2) Reserved A/D conversion register (Iow-order) (ADL) A/D conversion register (high-order) (ADH) On-chip oscillation division ratio selection register (RODR) MISRG Watchdog timer control register (WDTCON)	Prescaler X (PREX) Timer X (TX) Timer count source set register (TCSS) Reserved Serial I/O2 control register (SIO2CON) Serial I/O2 register (SIO2) Reserved A-D control register (ADCON) A-D conversion register (low-order) (ADL) A-D conversion register (high-order) (ADH) Reserved
002D16 002E16 002F16 003016 00316 003216 003316 003416 003516 003616 003716 003816 003916 003A16	Prescaler X (PREX) Timer X (TX) Transmit 2/Receive 2 buffer register (TB2/RB2) Serial I/O2 status register (SIO2STS) Serial I/O2 control register (SIO2CON) UART2 control register (UART2CON) Baud rate generator 2 (BRG2) Reserved A/D conversion register (ADCON) A/D conversion register (Iow-order) (ADL) A/D conversion register (Ingh-order) (ADH) On-chip oscillation division ratio selection register (RODR) MISRG Watchdog timer control register (WDTCON) Interrupt edge selection register (INTEDGE)	Prescaler X (PREX) Timer X (TX) Timer count source set register (TCSS) Reserved Serial I/O2 control register (SIO2CON) Serial I/O2 register (SIO2) Reserved A-D control register (ADCON) A-D conversion register (high-order) (ADL) A-D conversion register (high-order) (ADH) Reserved MISRG
002D16 002F16 003016 003116 00316 00316 003416 003516 003616 003716 003816 003916	Prescaler X (PREX) Timer X (TX) Transmit 2/Receive 2 buffer register (TB2/RB2) Serial I/O2 status register (SIO2STS) Serial I/O2 control register (SIO2CON) UART2 control register (UART2CON) Baud rate generator 2 (BRG2) Reserved A/D conversion register (Iow-order) (ADL) A/D conversion register (ligh-order) (ADH) On-chip oscillation division ratio selection register (RODR) MISRG Watchdog timer control register (INTEDGE) CPU mode register (CPUM)	Prescaler X (PREX) Timer X (TX) Timer count source set register (TCSS) Reserved Serial I/O2 control register (SIO2CON) Serial I/O2 register (SIO2) Reserved A-D control register (ADCON) A-D conversion register (low-order) (ADL) A-D conversion register (high-order) (ADH) Reserved MISRG Watchdog timer control register (WDTCON)
002D16 002E16 002F16 00316 00316 003216 003416 003516 003616 003716 003816 003916 003816 003816 003816 003816	Prescaler X (PREX) Timer X (TX) Transmit 2/Receive 2 buffer register (TB2/RB2) Serial I/O2 status register (SIO2STS) Serial I/O2 control register (SIO2CON) UART2 control register (UART2CON) Baud rate generator 2 (BRG2) Reserved A/D conversion register (ADCON) A/D conversion register (Iow-order) (ADL) A/D conversion register (Ingh-order) (ADH) On-chip oscillation division ratio selection register (RODR) MISRG Watchdog timer control register (WDTCON) Interrupt edge selection register (INTEDGE)	Prescaler X (PREX) Timer X (TX) Timer count source set register (TCSS) Reserved Serial I/O2 control register (SIO2CON) Serial I/O2 register (SIO2) Reserved A-D control register (ADCON) A-D conversion register (Iow-order) (ADL) A-D conversion register (high-order) (ADH) Reserved MISRG Watchdog timer control register (WDTCON) Interrupt edge selection register (INTEDGE)
002D16 002E16 002F16 00316 00316 003216 003416 003516 003616 003716 003816 003916 003816	Prescaler X (PREX) Timer X (TX) Transmit 2/Receive 2 buffer register (TB2/RB2) Serial I/O2 status register (SIO2STS) Serial I/O2 control register (SIO2CON) UART2 control register (UART2CON) Baud rate generator 2 (BRG2) Reserved A/D conversion register (Iow-order) (ADL) A/D conversion register (ligh-order) (ADH) On-chip oscillation division ratio selection register (RODR) MISRG Watchdog timer control register (INTEDGE) CPU mode register (CPUM)	Prescaler X (PREX) Timer X (TX) Timer count source set register (TCSS) Reserved Serial I/O2 control register (SIO2CON) Serial I/O2 register (SIO2) Reserved Reserved A-D control register (ADCON) A-D conversion register (low-order) (ADL) A-D conversion register (low-order) (ADH) Reserved Watchdog timer control register (WDTCON) Interrupt edge selection register (INTEDGE) CPU mode register (CPUM)
002D16 002E16 002F16 00316 00316 003216 003416 003516 003616 003716 003816 003916 003816 003816 003816 003816	Prescaler X (PREX) Timer X (TX) Transmit 2/Receive 2 buffer register (TB2/RB2) Serial I/O2 status register (SIO2STS) Serial I/O2 control register (SIO2STS) Serial I/O2 control register (UART2CON) UART2 control register (UART2CON) Baud rate generator 2 (BRG2) Reserved A/D control register (ADCON) A/D conversion register (low-order) (ADL) A/D conversion register (low-order) (ADH) On-chip oscillation division ratio selection register (RODR) MISRG Watchdog timer control register (INTEDGE) CPU mode register (CPUM) Interrupt request register 1 (IREQ1)	Prescaler X (PREX) Timer X (TX) Timer count source set register (TCSS) Reserved Serial I/O2 control register (SIO2CON) Serial I/O2 register (SIO2) Reserved A-D control register (ADCON) A-D conversion register (low-order) (ADL) A-D conversion register (low-order) (ADL) A-D conversion register (low-order) (ADH) Reserved MISRG Watchdog timer control register (INTEDGE) CPU mode register (CPUM) Interrupt request register 1 (IREQ1)

Note : Do not access to the SFR area including nothing.



5. Timer Composition 7542Group / 7540Group





Tim	er Function	7542	Correspond Timer	7540	Correspond Timer
	Free Run	4ch	Timer 1 Timer X Timer A Timer B	5ch	Timer 1 Timer X Timer Y Timer Z Timer A
	Event Counter	1ch	Timer X	2ch	Timer X Timer A
	Pulse Width Measurement (Width: H or L)	1ch	Timer X	1ch	Timer X
Input	Pulse Width Measurement (Continuously Measurement: Width H and L))	2ch	Timer A or Timer B (Capture input)	1ch	Timer A
	Pulse period measurement	2ch	Timer A or Timer B (Capture input)	1ch	Timer A
	Pulse Output	5ch	Timer X Timer A or Timer B (Compare output)	3ch	Timer X Timer Y Timer Z
Output	PWM	4ch	Timer A or Timer B (Compare output)	2ch	Timer Y Timer Z
	One-shot output	-	_	2ch	Timer Y Timer Z
	Delayed one-shot output	-	_	2ch	Timer Y Timer Z



6. Serial Interface composition 7542Group / 7540Group

Serial lı	nterface Function	7542	7540
	Clock Synchronous Type	0	0
Seriel VO1	UART	0	0
Serial I/O1	BRG	8-bit count	8-bit count
	Bus Collision Detection	O (Interrupt occurs, at the same as collision)	×
	Clock Synchronous Type	0	0
Serial I/O2	UART	0	×
Serial I/O2	BRG	8-bit count	Fixed 6 patterns
	Forward Direction Selection (LSB/MSB)	×	0

7. Reference

Data Sheet

7542 Group Datasheet

7540 Group Datasheet

User's Manual

7540 Group User's Manual

Before using this material, please visit our website to verify that this is the most updated document available.

Renesas Technology Corporation Semiconductor Home Page

http://www.renesas.com

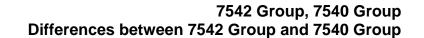
E-mail Support

E-mail: support_apl@renesas.com



Revision Record

		Description		
Rev.	Date	Page	Summary	
1.00	Aug.04.03		First Edition issued	
1.01	Mar.18.05	_	Change to application note format and issue	
1.02	Jun.01.05	_	Words standardized:	



Keep safety first in your circuit designs!

(ENESAS

1. Renesas Technology Corp. puts the maximum effort into making semiconductor products better and more reliable, but there is always the possibility that trouble may occur with them. Trouble with semiconductors may lead to personal injury, fire or property damage.

Remember to give due consideration to safety when making your circuit designs, with appropriate measures such as (i) placement of substitutive, auxiliary circuits, (ii) use of nonflammable material or (iii) prevention against any malfunction or mishap.

Notes regarding these materials

- 1. These materials are intended as a reference to assist our customers in the selection of the Renesas Technology Corp. product best suited to the customer's application; they do not convey any license under any intellectual property rights, or any other rights, belonging to Renesas Technology Corp. or a third party.
- 2. Renesas Technology Corp. assumes no responsibility for any damage, or infringement of any thirdparty's rights, originating in the use of any product data, diagrams, charts, programs, algorithms, or circuit application examples contained in these materials.
- 3. All information contained in these materials, including product data, diagrams, charts, programs and algorithms represents information on products at the time of publication of these materials, and are subject to change by Renesas Technology Corp. without notice due to product improvements or other reasons. It is therefore recommended that customers contact Renesas Technology Corp. or an authorized Renesas Technology Corp. product distributor for the latest product information before purchasing a product listed herein.

The information described here may contain technical inaccuracies or typographical errors. Renesas Technology Corp. assumes no responsibility for any damage, liability, or other loss rising from these inaccuracies or errors.

Please also pay attention to information published by Renesas Technology Corp. by various means, including the Renesas Technology Corp. Semiconductor home page (http://www.renesas.com).

- 4. When using any or all of the information contained in these materials, including product data, diagrams, charts, programs, and algorithms, please be sure to evaluate all information as a total system before making a final decision on the applicability of the information and products. Renesas Technology Corp. assumes no responsibility for any damage, liability or other loss resulting from the information contained herein.
- 5. Renesas Technology Corp. semiconductors are not designed or manufactured for use in a device or system that is used under circumstances in which human life is potentially at stake. Please contact Renesas Technology Corp. or an authorized Renesas Technology Corp. product distributor when considering the use of a product contained herein for any specific purposes, such as apparatus or systems for transportation, vehicular, medical, aerospace, nuclear, or undersea repeater use.
- 6. The prior written approval of Renesas Technology Corp. is necessary to reprint or reproduce in whole or in part these materials.
- 7. If these products or technologies are subject to the Japanese export control restrictions, they must be exported under a license from the Japanese government and cannot be imported into a country other than the approved destination.

Any diversion or reexport contrary to the export control laws and regulations of Japan and/or the country of destination is prohibited.

8. Please contact Renesas Technology Corp. for further details on these materials or the products contained therein.