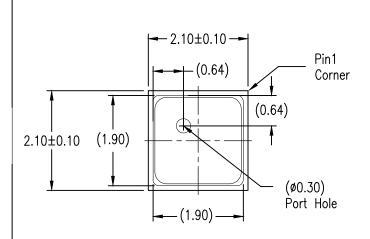


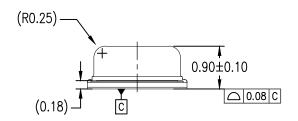
## 4-LGA, Package Outline Drawing

2.10x2.10x0.90 mm Body, 1.00 mm Pitch LHV4D1, PSC-4883-01, Rev 03, Page 1

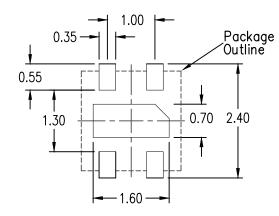




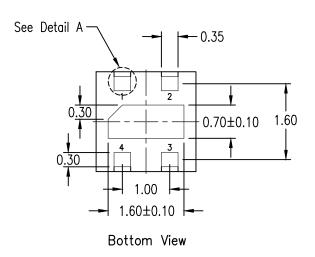
Top View

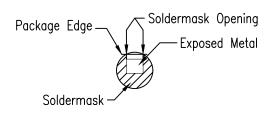


Side View



Recommended Land Pattern (PCB Top View SMD Design)





Detail A

## Notes:

- 1. JEDEC compatible
- 2. All dimensions are in mm and angles are in degress
- 3. Use  $\pm 0.05$  mm tolerance for the untoleranced dimensions
- 3. Numbers in ( ) are for references only.

Package Revision History		
Date Created	Rev No.	
Dec 17, 2020	00	Initial Release
July 6, 2021	01	Updated Bottom View
Aug 16, 2021	02	Changed Top View Port Hole Location
Nov 22, 2021	03	Updated Tolerance to non Geometric Dimension & Tolerance