RENESAS TOOL NEWS

[Notification] Introduction of Useful Functions for Debugging on IECUBE Full-Spec Emulator for the RL78 Family

R20TS0099EJ0100 Rev.1.00 Dec. 01, 2016

Outline

We would like to introduce useful functions for debugging on the IECUBE full-spec emulator for the RL78 family.

1. Useful Functions of IECUBE for the RL78 family of MCUs

The full-spec emulator achieves in-circuit connection with the MCU foot pattern on the user system through the IC socket and performs debugging by using the MCU (evaluation chip) dedicated to the emulator. Advanced debug functions such as the real-time trace function, and measurement functions such as the C0 are useful for problem analysis and system evaluation.



Useful functions for debugging on IECUBE for the RL78 family of MCUs are introduced as follows.

Refer to the URL below for details about the functions or system configuration. <u>https://www.renesas.com/iecube</u>

➢ Trace Function

This function allows a program execution history (traces) to be recorded by instruction. A time stamp is added to each trace, allowing confirmation of instruction execution time. Trace analysis allows invalid interruption sources to be determined and potential bugs to be found effectively.

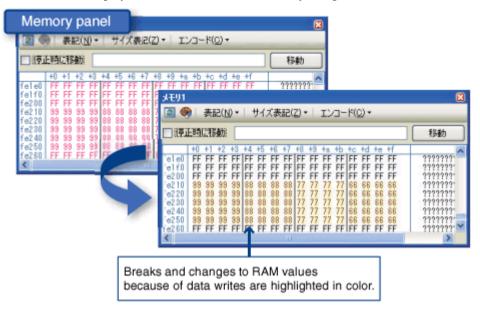
番号	利司団 (himinis,msjus,ns)	行番号/アドレス	2-2/	連りセノブ	16	PFUZ	データ	8
9	00h00min00x000ms002µx000ns 00h00min00x000ms002µx250ns					Oxffeda	R 428 R 34304	
10 11 12 12	00h00min00s000ms003µs250ns 00h00min00s000ms004µs250ns 00h00min00s000ms004µs500ns	0x001ac	-main: +0	OR	\$_main+0	0xffeda 0xffed8 0x0002e	W 34304 W 428 VECT 404	l
			,MD,INT	TM01:		0x00026	(VEG 1.404	1
13 14 15 16	00h00min00s000ms005µs500ns 00h00min00s000ms005µs750ns 00h00min00s000ms006µs000ns	0x00194 0x00195 0x00196	+0 +1 +2	PUSH PUSH MOV	AX HL L#1H	Oxffed6 Oxffed4	W 2 W 53178	į
16	00h00min00s000ms006us250ns	0+00198	-1	VOM	AL		15	Î

*Note that the above figure is a screen shot from the Japanese version. The followings are in the same manner.



Real-time RAM Monitoring Function

This function can refresh the RAM value in real-time during program execution, and facilitate dynamic verification of program capability. When a break occurs, part which has changed from the data before program was executed is displayed in color so that it can be easily recognized.



Coverage Measurement Function

This function measures the ratio of executed codes in each function or section, and then displays the result in a way that can be confirmed at a glance.

Function list panel:

Displays the coverage ratio of executed codes in each function or section by color as well as its specific percentage.

Editor panel:

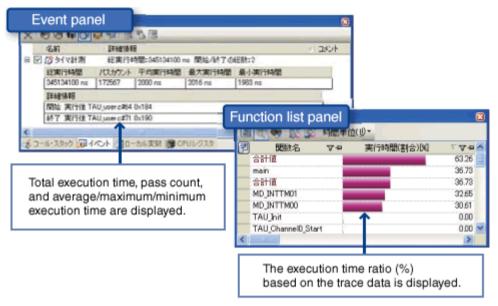
Displays executed program source lines in color.

Function list panel		
 ■ ● ● ● ● ● ● ● ● ● ● ● ● ● ● ● ● ● ● ●	・ コード・カバレッジ(M) マキ 100.00 90.91 90.91 100.00 100.00	is displayed for individual functions and actions.
TAU_Init TAU_Char K K K K K K K K K K K K K K K K K K K		• *



Performance Measurement Function

This function measures the total execution time of a program, pass count (number of passes), and the average/maximum/minimum execution time, and allows sections that cause degradation of program performance to be accurately found. This function can display the ratio of execution time of functions based on the trace data.




Additionally, this function is equipped with a fail-safe break function to stop execution when an invalid access to the memory occurs during program execution.

This function is also equipped with a self-diagnosis function to provide a safe debug environment.

> Optional Product

Signal waveforms between IECUBE and a target system can be observed by connecting a check pin adapter (optional product, sold separately) to IECUBE.

For details, refer to the URL below. https://www.renesas.com/iecube/checkpin_adapter





2. Supported MCUs

MCUs which support IECUBE for the RL78 family of MCUs are as follows:

- RL78/G12, RL78/G13, RL78/G14, RL78/G1A, RL78/G1C, RL78/G1E, RL78/G1F groups
- RL78/L12, RL78/L13, RL78/L1C groups
- RL78/I1A, RL78/I1B groups
- RL78/F12, RL78/F13, RL78/F14, RL78/F15, RL78/F1A groups
- RL78/D1A group (only for vehicle installation)

3. How to Purchase the Product

For product ordering, contact your local Renesas Electronics marketing office or distributor with the following information. For product pricing, make inquiries in the same manner.

For the model name of the IECUBE product corresponding to each supported MCU, refer to the URL below: <u>https://www.renesas.com/search/keyword-search.html#genre=document&q=r20ut3776</u>



Revision History

		Description	
Rev.	Date	Page	Summary
1.00	Dec. 01, 2016	-	First edition issued

TOYOSU FORESIA, 3-2-24 Toyosu, Koto-ku, Tokyo 135-0061 Japan

Renesas Electronics Corporation

Inquiry

http://www.renesas.com/contact/

Renesas Electronics has used reasonable care in preparing the information included in this document, but Renesas Electronics does not warrant that such information is error free. Renesas Electronics assumes no liability whatsoever for any damages incurred by you resulting from errors in or omissions from the information included herein.

The past news contents have been based on information at the time of publication.

Now changed or invalid information may be included. The URLs in the Tool News also may be subject to change or become invalid without prior notice.

All trademarks and registered trademarks are the property of their respective owners.

