

APPLICATION NOTE

Zero-Copy Ethernet Driver Demonstration

R01AN1190EU0100 Rev.1.00 Jun 01, 2012

Introduction

This application note explains the features and capabilities of the Renesas RX63N zero-copy Ethernet driver. This application note assumes some experience with Ethernet and device driver usage. For more introductory material on these subjects please see the references. The content in this document is a follow-up to the topics discussed in R01AN0169EU uIP TCP/IP Protocol Stack Demonstration application note and the reader is strongly recommended to read it along with this document.

Target Devices

RX63N Group.

Contents

1.	Overview	2
2.	Renesas Ethernet Drivers	2
3.	Driver Details	4
4.	Updates to uIP TCP/IP Demonstration Project	5
5.	Renesas Ethernet Driver APIs	7



1. Overview

This document and accompanying software provide an update to the initial Ethernet drivers and the uIP TCP/IP stack demonstration project released in R01AN0169EU application note. Main focus of this document is the improvements to the RX63N Ethernet driver. Further, the uIP TCP/IP demonstration project is updated with "real-life" usage scenarios.

2. Renesas Ethernet Drivers

Zero-copy Ethernet drivers include circular buffers to transmit and receive Ethernet frames. The operation of Ethernet Controller Direct Memory Access Controller (E-DMAC) is controlled by descriptor lists and data buffers. This is explained in detailed in E-DMAC section of the Hardware Manual. In summary, E-DMAC provides hardware support for transferring data between the Ethernet Controller (EtherC) and buffers in RAM.

Zero-copy Ethernet driver that comes with this document has the following features:

- Interrupt driven
- Zero-copy driver
- MAC layer flow control
- Physical layer link status

These new features will be described in the following sections.

2.1 Interrupts

Zero-copy Ethernet driver makes use of the E-DMAC's frame reception and frame transmit complete interrupts. There are several other interrupt sources such as CRC error detection, multicast frame reception, and receive FIFO overflow available the end user to advance the design of the driver.

Ethernet interrupt service routine (ISR) for frame reception checks the received frame against errors and marks it for further processing by the R_Ether_Read_ZC() function. The R_Ether_Read_ZC() function reads the received data pointed by the receive descriptor. The erroneous frames are simply dropped. However, the error information is available to the R_Ether_Read_ZC() function if further processing is required by the end user.

Because the sample demonstration project does not have an RTOS, the signaling between the ISR and R_E ther_Read_ZC() function is accomplished by a global variable.



2.2 Zero-Copy Driver

A driver either copies data to/from a user application (or a communication stack) or manages data itself and transfers pointers to move data. The Ethernet driver described in this documentation uses pointers to move received data from E-DMAC to uIP TCP/IP stack. R_Ether_Read_ZC() function uses a receive descriptor and passes only the pointer to the received data to the user application. In Figure 1, the RBA (receive buffer address) field points to the received data and the zero-copy driver passes this pointer instead of copying data to another buffer used by the application.

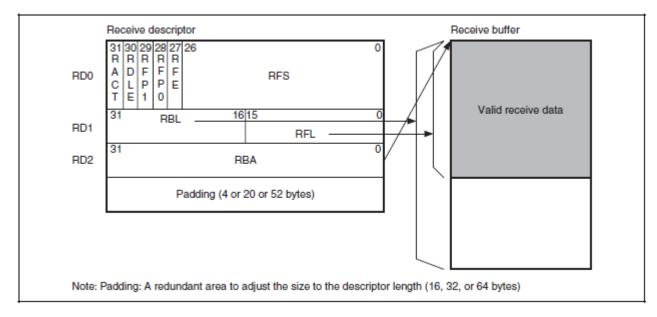


Figure 1 Receive Descriptor

For transmit, R_Ether_Write_ZC() function moves data from the user application to E-DMAC. Zero-copy Ethernet driver always makes a buffer available to uIP TCP/IP stack by passing a pointer to it. The TBA (transmit buffer address) field as shown in Figure 2 points to a memory location available from the pool of transmit buffers. The stack writes the data to be transmitted directly into this buffer.

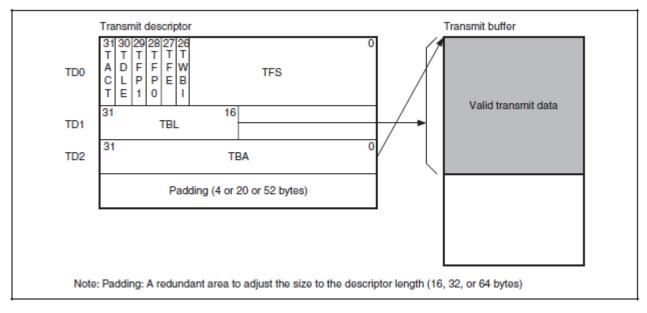


Figure 2 Transmit Descriptor



To implement zero-copy driver design, the buffer originally used by the uIP TCP/IP stack is not needed anymore. Below code snippet shows the modification to the uIP TCP/IP stack.

```
#ifndef UIP_EXTERNAL_BUFFER
u8_t uip_buf[UIP_BUFSIZE + 2]; /* Packet buffer that contains incoming packets. */
#else
u8_t *uip_buf = NULL; /* Packet buffer pointer that points data */
#endif /* UIP_CONF_EXTERNAL_BUFFER */
```

Another modification to the original driver described in R01AN0169EU application note is that the zero-copy Ethernet driver runs only in single-frame/single-buffer mode. With 1516-byte long buffers, each Ethernet frame can be completely stored in one buffer. This removes the burden of frame segmentation and reassembly and provides an efficient mechanism to pass only buffer pointers to move data.

2.3 MAC Layer Flow Control

The driver adds MAC layer flow control when full-duxplex transfer is selected. The details of PAUSE resolution is documented in IEEE 802.3-2008 specification, Section 2, Annex 28B.

The implementation in the driver sets up the EtherC for automatic flow control and lets EtherC to receive and transmits PAUSE frames as defined in IEEE 802.3x protocol. Once PAUSE settings are complete, the operation is automatic and controlled completely by EtherC.

2.4 PHY Link Status

PHY link status is monitored by R_Ether_CheckLink_ZC() function. This function uses PHY management interface to read PHY basic status register and reports either the link is up or down.

The same information can be made available to RX family MCUs via ET_LINKSTA pin. However, this pin on the Renesas Starter Kit (RSK) is used for another purpose by default. Therefore, R_Ether_CheckLink_ZC() function is designed to get the link status through the PHY management interface.

3. Driver Details

This section covers how to use the zero-copy Ethernet driver in your application. The driver installation, configuration, its limitations, and usage details are described in the following sections.

3.1 Installing the Driver

Copy the driver files into your application. The files to copy are: phy.c, phy.h, r_ether.c, r_ether.h

Define memory sections for B_RX_DESC, B_TX_DESC, and B_ETHERNET_BUFFERS. On HEW, this is found on menu Build >> RX Standard Toolchain >> Link/Library >> Category Section. The demonstration project uses the address of 0x00001000 for this setting.

3.2 Driver Configuration

The configuration parameters for the driver and demonstration project are stored in 64 bytes of the MCU flash memory at 0xFFFFFF00. This memory section is called C_FLASH_CONFIG_PARAMS_1. Since these configurations are user specific, the section is defined in user-app.c file. The default MAC, IP addresses and netmask are defined here.

Driver specific configurations are in r_ether.c file. Ethernet buffer size, the number of receive and transmit buffers, and their sections are defined in this file.

3.3 Driver Limitations

The driver is built and tested on RSK+RX63N board using the Renesas RX Family C/C++ compiler and HEW IDE.

The driver configures a single-frame/single-buffer which requires that the buffer memory is contiguous.

There is no support for jumbo frames.

There is no support for manual PAUSE frames.

Automatic PAUSE frames are configured for a hardcoded FIFO level.

PAUSE is implemented strictly per the IEEE 802.3 standard. Inherent to this strict definition is the use of autonegotiate. The use in legacy systems that do not perform auto-negotiate will not work with the driver, as coded, and changes to the code to force the speed, duplex and/or PAUSE configuration are not recommended.



ISR code is generic. If specific performance improvements are needed, they are best added by a developer who is knowledgeable about the synchronization of driver buffers to their application.

3.4 Using the Driver

The driver must be initialized in a specific order to ensure proper operation.

- 1. The Ethernet peripheral must be enabled (or, as it is sometimes referred to, taken out of standby or "module stop state is canceled"). The SYSTEM.MSTPCRB.BIT.MSTPB15 must be set to 0. This is not done by the driver functions. The RX Project Generator hwsetup.c file is one choice for performing this operation.
- 2. Call R_Ether_Open_ZC(). This configures the MAC address and initializes the Ethernet peripherals (EtherC and E_DMAC).
- 3. The function R_Ether_WaitLink_ZC() must be called at least once after R_Ether_Open_ZC(). The link partner must be capable to auto-negotiate. When a link is negotiated the configuration of the receiver and the transmitter is determined, including the configuration of duplex, speed and flow control using PAUSE frames. The Ethernet hardware will not receive or transmit Ethernet frames if this function is not called.
- 4. The function R_Ether_CheckLink_ZC() call may be performed to make sure if physical layer link has established. If the Ethernet cable is not plugged in "Link down" is displayed on the LCD. The same message is displayed at least once after power up since the Ethernet peripheral is reset by the driver.
- 5. Additional calls to R_Ether_CheckLink_ZC() are optional to determine if the link has been lost or reestablished.
- 6. Receive and transmit Ethernet data with calls to R_Ether_Read_ZC() or R_Ether_Write_ZC(). Either raw Ethernet frames (those without a TCP/IP stack) or Ethernet frames from a TCP/IP stack can be processed.
- 7. When there is no need for further Ethernet communications call R_Ethernet_Close_ZC(). This function will disable the Ethernet receiver and transmitter.

4. Updates to uIP TCP/IP Demonstration Project

The uIP TCP/IP demonstration project behaves similar as in R01AN0169EU application note. RSK board either receives its IP address from a DHCP server or uses its default setting of 192.168.1.10. Make sure Ethernet cables are connected and devices are powered up if "Link down" is displayed continuously 10 seconds after power on reset. Some of the possible LCD settings are shown below.



"Link down" is displayed when the Ethernet cable is disconnected from the RSK board. When cable is connected back, DHCP client tries to get a new IP address from a DHCP server. If a DHCP server is not found, the demonstration project uses it default IP address.



Web server demonstration is similar to the original release in R01AN0169EU application note. One of the notable changes is to reduce the Web page size of RSK custom page. The size of the image on this page is reduced so that the demonstration project can still be built with an evaluation version of the Renesas RX Family C/C++ compiler. This Web page is shown in Figure 3.

All other pages can be accessed by links provided in the top banner. The file statistics page shows the number of times a specific page is accessed. The network statistics page displays the number of IP, ICMP, and TCP packet reception and transmission information. The network connections page shows the current status of established TCP connections within the uIP stack. These pages are dynamic and recreated every time when they are accessed.

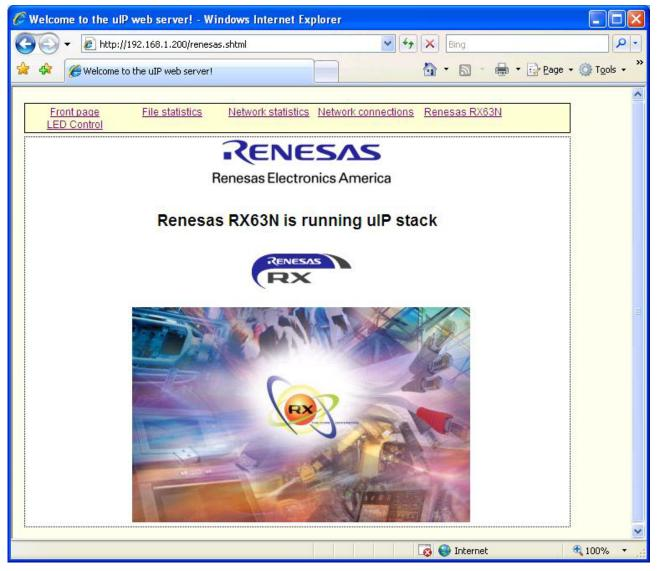


Figure 3 RSK Custom Page



5. Renesas Ethernet Driver APIs

The driver APIs that comes with this application note have _ZC suffix to differentiate them from the ones in R01AN0169EU uIP TCP/IP Protocol Stack Demonstration application note. The API functions are very similar except some of the parameters used. However, zero-copy APIs should not be used with the original ones and each set of driver APIs should be used as a unique group of functions.

5.1 Renesas Unique Functions

The following functions serve as the zero-copy driver interface to the uIP TCP/IP stack.

R_Ether_Open_ZC

R_Ether_Close_ZC

 $R_Ether_Read_ZC$

R_Ether_Write_ZC

R_Ether_CheckLink_ZC

R_Ether_WaitLink_ZC



R_Ether_Open_ZC

The R_Ether_Open_ZC function performs EtherC and E-DMAC peripheral, physical device, and transmit and receive data buffer initializations. The EtherC and E-DMAC are powered up separately as part of power on reset initialization.

Format

int32_t R_Ether_Open_ZC(uint32_t ch, uint8_t mac_addr[], void **buf);

Parameters

ch

Specifies the EtherC channel number.

mac_addr

Specifies the MAC address of EtherC.

buf

Points to the buffer pointer used by the stack.

Return Values

R_ETHER_OK(0) R_ETHER_ERROR(-1)

Properties

Prototyped in file r_ether.h Implemented in file r_ether.c

Description

The R_Ether_Open_ZC function initializes the EtherC and E-DMAC subsystems. E-DMAC descriptors and buffers are setup for the initial use. The MAC address is used to initialize MAC address registers in EtherC.

The pointer to buffer pointer is initialized with the first available transmit buffer. This provides a data buffer to the stack for transmitting data.

By default, the physical device is configured to auto-negotiate mode.



R_Ether_Close_ZC

The R_Ether_Close_ZC function disables transmit and receive functionality of EtherC peripheral. This function does not power down EtherC and E-DMAC peripherals.

Format

int32_t R_Ether_Close_ZC(uint32_t ch);

Parameters

ch

Specifies the EtherC channel number.

Return Values

R_ETHER_OK(0) R_ETHER_ERROR(-1)

Properties

Prototyped in file r_ether.h Implemented in file r_ether.c

Description

The R_Ether_Close_ZC function disables transmit and receive functionality of the EtherC peripheral



R_Ether_Read_ZC

The R_Ether_Read_ZC function receives data into application receive buffer.

Format

int32_t R_Ether_Read_ZC(uint32_t ch, void **buf);

Parameters

ch

Specifies the EtherC channel number.

buf

Points to the buffer pointer used by the stack.

Return Values

Returns the number of bytes received. A zero value indicates no data is received.

Properties

Prototyped in file r_ether.h Implemented in file r_ether.c

Description

The driver's buffer pointer of the read data is returned in the parameter *buf*. Returning the pointer allows the operation to be performed with zero-copy. Return value shows the number of received bytes. If there is no data is available at the time of the call, a zero value is returned.

The E-DMAC hardware operates independent of the R_Ether_Read_ZC function and reads data off the Ethernet link into a buffer pointed by the E-DMAC receive descriptor. It updates the status of the receive descriptor as new data is processed. The buffer pointed to by the E-DMAC receive descriptor is statically allocated by the driver.



R_Ether_Write_ZC

The R_Ether_Write_ZC function transmits data from application transmit buffer.

Format

int32_t R_Ether_Write_ZC(uint32_t ch, void **buf, uint32_t len);

Parameters

ch

Specifies the EtherC channel number.

buf

Points to the buffer pointer used by the stack.

len

Ethernet frame length.

Return Values

R_ETHER_OK(0) R_ETHER_ERROR(-1)

Properties

Prototyped in file r_ether.h Implemented in file r_ether.c

Description

The R_Ether_Write_ZC function moves transmit data to a buffer pointed by the transmit E-DMAC descriptor. It updates the status of the transmit descriptor as new data is processed. Data written is transmitted by EtherC.

For an application (or stack) that uses a single buffer for transmitting and receiving data (e.g. uIP TCP/IP stack), _R_Ether_Swap_Buffers() function must be called within this API.



R_Ether_CheckLink_ZC

The R_Ether_CheckLink_ZC function checks the status the physical Ethernet link using PHY management interface. Ethernet link is present when the cable is connected to a peer device that has properly initialized its PHY.

Format

int32_t R_Ether_CheckLink_ZC(uint32_t ch);

Parameters

ch

Specifies the EtherC channel number.

Return Values

R_ETHER_OK(0) R_ETHER_ERROR(-1)

Properties

Prototyped in file r_ether.h Implemented in file r_ether.c

Description

The R_Ether_CheckLink_ZC function uses PHY management interface to determine the status of the Ethernet link. This information is read from the basic status register of the PHY device. The value R_ETHER_OK is returned when a link is present otherwise the value R_ETHER_ERROR is returned.



R_Ether_WaitLink_ZC

The R_Ether_WaitLink_ZC function determines that the partner PHY is operating on the link through the autonegotiation transactions. The link abilities are handled to determine duplex, speed and flow control (PAUSE frames).

Format

int32_t R_Ether_WaitLink_ZC(uint32_t ch);

Parameters

ch

Specifies the EtherC channel number.

Return Values

R_ETHER_OK(0) R_ETHER_ERROR(-1)

Properties

Prototyped in file r_ether.h Implemented in file r_ether.c

Description

The R_Ether_WaitLink_ZC function performs link partner communications to determine that the link is good between the local circuitry and the remote circuitry. The local link has capabilities that are transmitted to the remote link as part of the auto-negotiation transactions. The remote link capabilities are transmitted to the local link. The capabilities of the partner and local link are then evaluated to determine the correct configuration for duplex, link speed and flow control. The final action of the function is to enable the transmitter and receiver.

This function must be successfully called to establish a working link.



References

- 1. RX63N Group User's Manual: Hardware. Renesas 32-Bit MCU, RX Family / RX600 Series, Rev.1.00, Mar 2012.
- 2. uIP TCP/IP Protocol Stack Demonstration, Renesas Application Note, R01AN0169EU.
- 3. The uIP Embedded TCP/IP Stack, The uIP 1.0 Reference Manual, June 2006, Adam Dunkels, Swedish Institute of Computer Science
- 4. IEEE 802.3 Ethernet, IEEE Standards Association
- 5. HTTP Hypertext Transfer Protocol. World Wide Web Consortium
- 6. RFC 2131 Dynamic Host Configuration Protocol, IETF
- 7. RFC 2132 DHCP Options and BOOTP Vendor Extensions, IETF
- 8. IEEE 802.3 Section 2, 802.3-2008_section2.pdf

Website and Support

Renesas Electronics Website http://www.renesas.com/

Inquiries

http://www.renesas.com/inquiry

All trademarks and registered trademarks are the property of their respective owners.



Revision Record

		Descript	ion
Rev.	Date	Page	Summary
1.00	Jun.01.12	—	First edition issued

General Precautions in the Handling of MPU/MCU Products

The following usage notes are applicable to all MPU/MCU products from Renesas. For detailed usage notes on the products covered by this document, refer to the relevant sections of the document as well as any technical updates that have been issued for the products.

1. Handling of Unused Pins

Handle unused pins in accord with the directions given under Handling of Unused Pins in the manual.

- The input pins of CMOS products are generally in the high-impedance state. In operation with an unused pin in the open-circuit state, extra electromagnetic noise is induced in the vicinity of LSI, an associated shoot-through current flows internally, and malfunctions occur due to the false recognition of the pin state as an input signal become possible. Unused pins should be handled as described under Handling of Unused Pins in the manual.
- 2. Processing at Power-on

The state of the product is undefined at the moment when power is supplied.

- The states of internal circuits in the LSI are indeterminate and the states of register settings and pins are undefined at the moment when power is supplied.
 In a finished product where the reset signal is applied to the external reset pin, the states of pins are not guaranteed from the moment when power is supplied until the reset process is completed.
 In a similar way, the states of pins in a product that is reset by an on-chip power-on reset function
 - are not guaranteed from the moment when power is supplied until the power reaches the level at which resetting has been specified.
- 3. Prohibition of Access to Reserved Addresses

Access to reserved addresses is prohibited.

- The reserved addresses are provided for the possible future expansion of functions. Do not access
 these addresses; the correct operation of LSI is not guaranteed if they are accessed.
- 4. Clock Signals

After applying a reset, only release the reset line after the operating clock signal has become stable. When switching the clock signal during program execution, wait until the target clock signal has stabilized.

- When the clock signal is generated with an external resonator (or from an external oscillator) during a reset, ensure that the reset line is only released after full stabilization of the clock signal.
 Moreover, when switching to a clock signal produced with an external resonator (or by an external oscillator) while program execution is in progress, wait until the target clock signal is stable.
- 5. Differences between Products

Before changing from one product to another, i.e. to a product with a different part number, confirm that the change will not lead to problems.

— The characteristics of an MPU or MCU in the same group but having a different part number may differ in terms of the internal memory capacity, layout pattern, and other factors, which can affect the ranges of electrical characteristics, such as characteristic values, operating margins, immunity to noise, and amount of radiated noise. When changing to a product with a different part number, implement a system-evaluation test for the given product.

	Notice
	All information included in this document is current as of the date this document is issued. Such information, however, is subject to change without any prior notice. Before purchasing or using any Renesas
	Electronics products listed herein, please confirm the latest product information with a Renesas Electronics sales office. Also, please pay regular and careful attention to additional and different information to
	be disclosed by Renesas Electronics such as that disclosed through our website. Renesas Electronics does not assume any liability for infringement of patents, copyrights, or other intellectual property rights of third parties by or arising from the use of Renesas Electronics products or
	technical information described in this document. No license, express, implied or otherwise, is granted hereby under any patents, copyrights or other intellectual property rights of Renesas Electronics or
	others.
	You should not alter, modify, copy, or otherwise misappropriate any Renesas Electronics product, whether in whole or in part. Descriptions of circuits, software and other related information in this document are provided only to illustrate the operation of semiconductor products and application examples. You are fully responsible fo
	descriptions or uncurs, software and other related information in this document are provided only or massing are dependion or semiconductor product and application features. To dare unit responsible in the incorporations of these circuits, software, and information in the design of your equipment. Renease Electronics assumes no responsibility for any losses incurred by your or hit draft and a sharing from the
	use of these circuits, software, or information.
5.	When exporting the products or technology described in this document, you should comply with the applicable export control laws and regulations and follow the procedures required by such laws and
	regulations. You should not use Renesas Electronics products or the technology described in this document for any purpose relating to military applications or use by the military, including but not limited to
	the development of weapons of mass destruction. Renesas Electronics products and technology may not be used for or incorporated into any products or systems whose manufacture, use, or sale is
	prohibited under any applicable domestic or foreign laws or regulations.
	Renesas Electronics has used reasonable care in preparing the information included in this document, but Renesas Electronics does not warrant that such information is error free. Renesas Electronics assumes no liability whatsoever for any damages incurred by you resulting from errors in or omissions from the information included herein.
	assumes no maximy whatsoever no any damages incurred by you resulting non-errors in or omissions non-me information included reterin. Renesas Electronics products are classified according to the following three quality grades: "Standard", "High Quality", and "Specific". The recommended applications for each Renesas Electronics produc
	depends on the product's quality grade, as indicated below. You must check the quality grade of each Renessa Electronics product before using it in a particular application. You may not use any Renessa
	Electronics product for any application categorized as "Specific" without the prior written consent of Renesas Electronics. Further, you may not use any Renesas Electronics product for any application for
	which it is not intended without the prior written consent of Renesas Electronics. Renesas Electronics shall not be in any way liable for any damages or losses incurred by you or third parties arising from the
	use of any Renesas Electronics product for an application categorized as "Specific" or for which the product is not intended where you have failed to obtain the prior written consent of Renesas Electronics.
	The quality grade of each Renesas Electronics product is "Standard" unless otherwise expressly specified in a Renesas Electronics data sheets or data books, etc.
	'Standard': Computers; office equipment; communications equipment; test and measurement equipment; audio and visual equipment; home electronic appliances; machine tools;
	personal electronic equipment; and industrial robots. 'High Quality': Transportation equipment (automobiles, trains, ships, etc.); traffic control systems; anti-disaster systems; anti-crime systems; safety equipment; and medical equipment not specifically
	righ Quanty . Transportation equipment (automotiles, trains, sings, etc.), trainc control systems, anti-disaster systems, anti-dime systems, safety equipment, and medical equipment not specifically designed for life support.
	Specific: Aircraft; aerospace equipment; submersible repeaters; nuclear reactor control systems; medical equipment or systems for life support (e.g. artificial life support devices or systems), surgical
	implantations, or healthcare intervention (e.g. excision, etc.), and any other applications or purposes that pose a direct threat to human life.
3.	You should use the Renesas Electronics products described in this document within the range specified by Renesas Electronics, especially with respect to the maximum rating, operating supply voltage
	range, movement power voltage range, heat radiation characteristics, installation and other product characteristics. Renesas Electronics shall have no liability for malfunctions or damages arising out of the
	use of Renesas Electronics products beyond such specified ranges.
	Although Renesas Electronics endeavors to improve the quality and reliability of its products, semiconductor products have specific characteristics such as the occurrence of failure at a certain rate and
	malfunctions under certain use conditions. Further, Renesas Electronics products are not subject to radiation resistance design. Please be sure to implement safety measures to guard them against the possibility of physical injury, and injury or damage caused by fire in the event of the failure of a Renesas Electronics product, such as safety design for hardware and software including but not limited to
	processing or product up or the many or damage caused by nor even or the training or an other a branch or any other appropriate measures. Because the evaluation of microcomputer software above the server affects
	please evaluate the safety of the final products or system manufactured by you.
10.	Please contact a Renesas Electronics sales office for details as to environmental matters such as the environmental compatibility of each Renesas Electronics product. Please use Renesas Electronics
	products in compliance with all applicable laws and regulations that regulate the inclusion or use of controlled substances, including without limitation, the EU RoHS Directive. Renesas Electronics assume:
	products in compliance with all applicable laws and regulations that regulate the inclusion or use of controlled substances, including without limitation, the EU RoHS Directive. Renesas Electronics assume: no liability for damages or losses occurring as a result of your noncompliance with applicable laws and regulations.
11.	no liability for damages or losses occurring as a result of your noncompliance with applicable laws and regulations. This document may not be reproduced or duplicated, in any form, in whole or in part, without prior written consent of Renesas Electronics.
11. 12.	on liability for damages or losses occurring as a result of your noncompliance with applicable laws and regulations. This document may not be reproduced or duplicated, in any form, in whole or in part, without prior written consent of Renesas Electronics. Please contact a Renesas Electronics sales office if you have any questions regarding the information contained in this document or Renesas Electronics products, or if you have any other inquiries.
11. 12. (Not	on liability for damages or losses occurring as a result of your noncompliance with applicable laws and regulations. This document may not be reproduced or duplicated, in any form, in whole or in part, without prior written consent of Renesas Electronics. Please contact a Renesas Electronics sales office if you have any questions regarding the information contained in this document or Renesas Electronics products, or if you have any other inquiries. e 1) "Renesas Electronics" as used in this document means Renesas Electronics Corporation and also includes its majority-owned subsidiaries.
11.	on liability for damages or losses occurring as a result of your noncompliance with applicable laws and regulations. This document may not be reproduced or duplicated, in any form, in whole or in part, without prior written consent of Renesas Electronics. Please contact a Renesas Electronics sales office if you have any questions regarding the information contained in this document or Renesas Electronics products, or if you have any other inquiries. a 1) "Renesas Electronics" as used in this document means Renesas Electronics Corporation and also includes its majority-owned subsidiaries.
11. 12. (Not	This document may not be reproduced or duplicated, in any form, in whole or in part, without prior written consent of Renesas Electronics. Please contact a Renesas Electronics sales office if you have any questions regarding the information contained in this document or Renesas Electronics products, or if you have any other inquiries. e 1) "Renesas Electronics" as used in this document means Renesas Electronics Corporation and also includes its majority-owned subsidiaries.
11. 1 12. (Not (Not	no liability for damages or losses occurring as a result of your noncompliance with applicable laws and regulations. This document may not be reproduced or duplicated, in any form, in whole or in part, without prior written consent of Renesas Electronics. Please contact a Renesas Electronics sales office if you have any questions regarding the information contained in this document or Renesas Electronics products, or if you have any other inquiries. 1) "Renesas Electronics" as used in this document means Renesas Electronics Corporation and also includes its majority-owned subsidiaries. a 2) "Renesas Electronics product(s)" means any product developed or manufactured by or for Renesas Electronics. EXECUTE: CONTINUES: CONTINUES:
11. 12. (Not (Not AL efer	no liability for damages or losses occurring as a result of your noncompliance with applicable laws and regulations. This document may not be reproduced or duplicated, in any form, in whole or in part, without prior written consent of Renesas Electronics. Please contact a Renesas Electronics sales office if you have any questions regarding the information contained in this document or Renesas Electronics products, or if you have any other inquiries. a) "Renesas Electronics" as used in this document means Renesas Electronics Corporation and also includes its majority-owned subsidiaries. a) "Renesas Electronics product(s)" means any product developed or manufactured by or for Renesas Electronics. Renesas Electronics Corporation . http://www.renesas.com /" for the latest and detailed information. sas Electronics America Inc.
11. 12. (Not (Not AL efer 880	no liability for damages or losses occurring as a result of your noncompliance with applicable laws and regulations. This document may not be reproduced or duplicated, in any form, in whole or in part, without prior written consent of Renesas Electronics. Please contact a Renesas Electronics sales office if you have any questions regarding the information contained in this document or Renesas Electronics products, or if you have any other inquiries. a 2) "Renesas Electronics" as used in this document means Renesas Electronics Corporation and also includes its majority-owned subsidiaries. a 2) "Renesas Electronics product(s)" means any product developed or manufactured by or for Renesas Electronics. Renesas Electronics Corporation Renesas Electronics Corporation http://www.renesas.com/" for the latest and detailed information. Sout Bouleverd Santa Clare , CA 95050-2554, U.S.A.
AL	no liability for damages or losses occurring as a result of your noncompliance with applicable laws and regulations. This document may not be reproduced or duplicated, in any form, in whole or in part, without prior written consent of Renesas Electronics. Please contact a Renesas Electronics sales office if you have any questions regarding the information contained in this document or Renesas Electronics products, or if you have any other inquiries. a) "Renesas Electronics" as used in this document means Renesas Electronics Corporation and also includes its majority-owned subsidiaries. a) "Renesas Electronics product(s)" means any product developed or manufactured by or for Renesas Electronics. Renesas Electronics Corporation . http://www.renesas.com /" for the latest and detailed information. sas Electronics America Inc.
AL Sefer 01 01 01 01 01 01 01 01 01 01	no liability for damages or losses occurring as a result of your noncompliance with applicable laws and regulations. This document may not be reproduced or duplicated, in any form, in whole or in part, without prior written consent of Renesas Electronics. Please contact a Renesas Electronics sales office if you have any questions regarding the information contained in this document or Renesas Electronics products, or if you have any other inquiries. 1) "Renesas Electronics" as used in this document means Renesas Electronics Corporation and also includes its majority-owned subsidiaries. 2) "Renesas Electronics product(s)" means any product developed or manufactured by or for Renesas Electronics. Es of Fices Renesas Electronics Corporation to "http://www.renesas.com/" for the latest and detailed information. sas Electronics America Inc. South Boulevard Santa Clara; CA 95050-2554, U.S.A. +1-408-588-6000, Fax: +1-408-588-6130 sas Electronics Canada Limited Nicholson Read, Newmarket, Ontario LSY 9C3, Canada
AL 80 80 11. 12. Not Not AL 91:	no liability for damages or losses occurring as a result of your noncompliance with applicable laws and regulations. This document may not be reproduced or duplicated, in any form, in whole or in part, without prior written consent of Renesas Electronics. Please contact a Renesas Electronics as used in this document means Renesas Electronics Corporation and also includes its majority-owned subsidiaries. a 2) "Renesas Electronics product(s)" means any product developed or manufactured by or for Renesas Electronics. a 2) "Renesas Electronics product(s)" means any product developed or manufactured by or for Renesas Electronics. ESCOFFICES Renesas Electronics Corporation to "http://www.renesas.com/" for the latest and detailed information. sas Electronics Same Clara, CA 95050-2554, U.S.A. 1-408-588-6000, Fax: +1-408-588-6130 sas Electronics Corporation South South
AL AL afer 80 91:	no liability for damages or losses occurring as a result of your noncompliance with applicable laws and regulations. This document may not be reproduced or duplicated, in any form, in whole or in part, without prior written consent of Renesas Electronics. Please contact a Renesas Electronics sales office if you have any questions regarding the information contained in this document or Renesas Electronics products, or if you have any other inquiries. a) "Renesas Electronics as used in this document means Renesas Electronics Corporation and also includes its majority-owned subsidiaries. a) "Renesas Electronics product(s)" means any product developed or manufactured by or for Renesas Electronics. EXECUTE: Renesas Electronics Corporation Nettp://www.renesas.com/ * for the latest and detailed information. Sect Fouries America Inc. Scott Boulevard Santa Clara, CA 95050-2554, U.S.A. 1 -1408-588-6130 Sas Electronics Canada Limited Nicholson Road, Hewmarket, Onlario L3Y 9C3, Canada 1 -305-898-432-43. Sas Electronics Europe Limited Nicholson Road, Mewmarket, Onlario L3Y 9C3, Canada 1 -305-898-432-43. Sas Electronics Europe Limited Nicholson Road, Mewmarket, Onlario L3Y 9C3, Canada 1 -305-898-43. Sas Electronics Canada Limited Nicholson Road, Mewmarket, Onlario L3Y 9C3, Canada 1 -305-898-43. Sas Electronics Canada Limited Nicholson Road, Mewmarket, Onlario L3Y 9C3, Canada 1 -305-898-43. Sas Electronics Europe Limited Nicholson Road, Mewmarket, Onlario L3Y 9C3, Canada 1 -305-898-43. Sas Electronics Europe Limited Neadow, Milliboard Road, Bourne End, Buckinghamshire, SL8 5FH, U.K
AL AL Solution AL Solution AL Solution AL Solution Solution AL Solution So	no liability for damages or losses occurring as a result of your noncompliance with applicable laws and regulations. This document may not be reproduced or duplicated, in any form, in whole or in part, without prior written consent of Renesas Electronics. Please contact a Renesas Electronics sales office if you have any questions regarding the information contained in this document or Renesas Electronics products, or if you have any other inquiries. a 2) "Renesas Electronics" as used in this document means Renesas Electronics Corporation and also includes its majority-owned subsidiaries. a 2) "Renesas Electronics product(s)" means any product developed or manufactured by or for Renesas Electronics. EXECUTE: DEVENTION: DEVENTIO
AL AL Solution	no liability for damages or losses occurring as a result of your noncompliance with applicable laws and regulations. This document may not be reproduced or duplicated, in any form, in whole or in part, without prior written consent of Renesas Electronics. Please contact a Renesas Electronics sales office if you have any questions regarding the information contained in this document or Renesas Electronics products, or if you have any other inquiries. a) "Renesas Electronics" as used in this document means Renesas Electronics Corporation and also includes its majority-owned subsidiaries. a) "Renesas Electronics product(s)" means any product developed or manufactured by or for Renesas Electronics. EXECUTO: Renesas Electronics Corporation Renesas Electronics Corporation to "http://www.renesas.com/" for the latest and detailed information. Sect Electronics America Inc. Societ Boulevard Santa Clara, CA 95050-2554, U.S.A. 1 -408-588-6100, Fax: 1-408-588-6130 sas Electronics Canada Limited Nicholson Road, Newmarket, Ontario L3Y 9C3, Canada 1-905-898-541, Fax: 1-1905-898-5202 sas Electronics Canada Limited Nicholson Road, Newmarket, Ontario L3Y 9C3, Canada 1-905-898-541, Fax: 1-1905-898-5320 sas Electronics Canada Limited Nicholson Road, Newmarket, Ontario L3Y 9C3, Canada 1-905-898-541, Fax: 1-1905-898-5320 sas Electronics Europe Limited Nicholson Road, Newmarket, Ontario L3Y 9C3, Canada 1-905-898-541, Fax: 1-1905-898-5320 sas Electronics Europe Competition Neadow, Milliborard Road, Bourne End, Buckinghamshire, SL8 5FH, U.K 44-1628-585-100, Fax: +44-1628-585-900 sas Electronics Europe Combi sas Electronics Europe Combi
AL AL afer ane ane ane ane ane ane ane ane	no liability for damages or losses occurring as a result of your noncompliance with applicable laws and regulations. This document may not be reproduced or duplicated, in any form, in whole or in part, without prior written consent of Renesas Electronics. Please contact a Renesas Electronics sues officient if you have any questions regarding the information contained in this document or Renesas Electronics products, or if you have any other inquiries. a) "Renesas Electronics" as used in this document means Renesas Electronics Corporation and also includes its majority-owned subsidiaries. a) "Renesas Electronics product(s)" means any product developed or manufactured by or for Renesas Electronics. ESCOFFICES Renesas Electronics Corporation http://www.renesas.com/" for the latest and detailed information. sas Electronics America Inc. Scort Boulevand Santa Clara, CA 85050-2554, U.S.A. 1-400-588-6000, Fax: +1-408-588-6130 sas Electronics Canada Limited Kontained Kontained
AL Not AL offer ene 80 01 1: + ene 80 01 1: + ene 80 1: + ene 1: + ene 80 1:	no liability for damages or losses occurring as a result of your noncompliance with applicable laws and regulations. This document may not be reproduced or duplicated, in any form, in whole or in part, without prior written consent of Renesas Electronics. Please contact a Renesas Electronics sales office if you have any questions regarding the information contained in this document or Renesas Electronics is used in this document means Renesas Electronics Corporation and also includes its majority-owned subsidiaries. 2 a) "Renesas Electronics product(s)" means any product developed or manufactured by or for Renesas Electronics. 2 a) "Renesas Electronics product(s)" means any product developed or manufactured by or for Renesas Electronics. ESS OFFICES Renesas Electronics Corporation on the subsidiaries. 2 b) "thrus, renesas.com," for the latest and detailed information. 2 as Electronics America Inc. 2 Sout Bouleward Santa Clara, CA 95050-2554, U.S.A. 2 +1-408-588-6100, Fax: +1-408-588-6103 2 as Electronics Canada Limited Nicholson Road, Newmarket, Ontario L3Y 9C3, Canada 1 -1905-898-5410, Fax: +1-408-588-5900 2 as Electronics Europe Limited 3 Meadow, Millboard Road, Bourne End, Buckinghamshire, SL8 5FH, U.K 4 4-1628-585-100, Fax: +44-1628-588-500 2 as Electronics Europe Enthiel 3 Meadow, Millboard Road, Bourne End, Buckinghamshire, SL8 5FH, U.K 4 4-1628-585-100, Fax: +44-1628-588-500 2 as Electronics Canada 1 -1905-898-5420, Disseldorf, Germany 4 9-211-65030, Fax: +44-1628-588-500 2 as Electronics Curope Limited 3 materia (China) Co., Ld. 2 or, Quantum Plaza, No.27 Zh/Churlu Haidian District, Beijing 100083, P.R.China 2 Biotenview Rene, Rouze Zhon Bustict, Beijing 100083, P.R.China 2 Biotenview Rene, Rouze Zhon Bustict, Beijing 100083, P.R.China 2 Biotenview Rene, Rouze Zhon Bustict, Beijing 100083, P.R.China
AL Not AL offer 880 11: + ene 01 11: + ene 01: + ene 000 1: + ene 01: + ene 01: + ene 0 1: + ene 0 1: + ene 0 1: + ene 0 1: + ene 0 1: + ene 0 1: + ene 0 1: + ene 0 1: + ene 0 1: + ene 0 1: + ene 0 1: + + + + + + + + + + + + + + + + + +	no lability for damages or losses occurring as a result of your noncompliance with applicable laws and regulations. This document may not be reproduced or duplicated, in any form, in whole or in part, without prior written consent of Renesas Electronics. Please contact a Renesas Electronics also office if you have any questions regarding the information contained in this document or Renesas Electronics products, or if you have any other inquiries. a) "Renesas Electronics are used in this document means Renesas Electronics Corporation and also includes its majority-owned subsidiaries. a) "Renesas Electronics product(s)" means any product developed or manufactured by or for Renesas Electronics. Renesas Electronics Product(s) " means any product developed or manufactured by or for Renesas Electronics. Renesas Electronics Corporation http://www.renesas.ccm." to "http://www.renesas.com/" for the latest and detailed information. sas Electronics America Inc. South Bouleward Santa Clare, CA 95050-2554, U.S.A. 1-408-588-6000, Fax: +1-408-588-6130 sas Electronics Canada Limited Nicholson Road, Newmarket, Ontario L3Y 9C3, Canada 1-305-889-5441, Fax: +1-305-588-3220 sas Electronics Europe Limited SMeadow, Millboard Road, Bourne End, Buckinghamshine, SL8 5FH, U.K 4+1028-585-100, Fax: +44-21-6553-8327 sas Electronics Europe Cimited SMeadow, Millboard Road, Bourne End, Buckinghamshine, SL8 5FH, U.K 4+1028-585-100, Fax: +44-21-6553-737 sas Electronics Cinal Co. sas Cinal Cinal Co. sas Electronics Cinal Co. sas Electronics Cinal Co. sas Cinal Cin
AL (Not (Not AL afer ane 380 bl:	no liability for damages or losses occurring as a result of your noncompliance with applicable laws and regulations. This document may not be reproduced or duplicated, in any form, in whole or in part, without prior written consent of Renesas Electronics products, or if you have any other inquiries. 1) "Renease Electronics as used in this document means Renesas Electronics Corporation and also includes its majority-owned subsidiaries. 2) "Renesas Electronics are used in this document means Renesas Electronics Corporation and also includes its majority-owned subsidiaries. 2) "Renesas Electronics product(s)" means any product developed or manufactured by or for Renesas Electronics. EXECUTE: DEVELOPMENT: DEVEL
AL AL AL AL AL AL AL AL AL AL	no lability for damages or losses occurring as a result of your noncompliance with applicable laws and regulations. This document may not be reproduced or duplicated, in any form, in whole or in part, without prior withen consent of Renesas Electronics products, or if you have any outboring regarding the information contained in this document of Renesas Electronics are used in this document means Renesas Electronics or product(s) " means any product developed or manufactured by or for Renesas Electronics. 2) "Renesas Electronics product(s)" means any product developed or manufactured by or for Renesas Electronics. EXENCES Exercises Exerci
AL (Not (Not AL (Not AL (Not AL (Not AL (Not (Not AL (Not	ne lability for damages or losses occurring as a result of your noncompliance with applicable laws and regulations. This document may not be repordued or duplicated, in any tomi, in whole or in part, without prior written consent of Reneasa Electronics. Preases Otatal a Reneasa Electronics alses office if you have any questions regarding the information contained in this document or Reneasa Electronics products, or if you have any other inquiries. (2) "Reneasa Electronics are used in this document means Reneasa Electronics Corporation and also includes its majority-owned subsidiaries. (2) "Reneasa Electronics product(s)" means any product developed or manufactured by or for Reneasa Electronics. (3) "Reneasa Electronics product(s)" means any product developed or manufactured by or for Reneasa Electronics. (4) "Reneasa Electronics Product(s)" means any product developed or manufactured by or for Reneasa Electronics. (5) "Reneasa Electronics Corporation The term of the latest and detailed information. (5) "Reneasa Electronics Sources Corporation Sources Sou
AL (Not AL afer ane afer ane afer ane afer ane afer ane afer afe	no lability for damages or losses occurring as a result of your noncompliance with applicable laws and regulations. This document may not be reprodued or duplicated, in any form, in whole or in part, withou prior witten constent of Rinease Electronics products, or if you have any other inquiries. a) Thenesas Electronics' as used in this document means Panesas Electronics Corporation and also includes its majority-owned subsidiaries. a) Thenesas Electronics are used in this document means Panesas Electronics Corporation and also includes its majority-owned subsidiaries. a) Thenesas Electronics product(s)' means any product developed or manufactured by or for Renesas Electronics. The Destination of the latest and detailed information. The Destination
11. 12. (Not of the second se	no lability for damages or losses occurring as a result of your noncompliance with applicable laws and regulations. This document may not be reproduced or duplicated, in any form, in whole or in part, without prior withen consent of Renease Electronics products, or if you have any destines regarding the information contained in this document or Renease Electronics products, or if you have any destines regarding the information contained in this document or Renease Electronics products, or if you have any other inquiries. 2.1 "Renease Electronics product(s)" means any product developed or manufactured by or for Renease Electronics. 2.2 "Renease Electronics product(s)" means any product developed or manufactured by or for Renease Electronics. 2.3 "Renease Electronics Corporation and also includes its majority-owned subsidiaries. 2.4 "Renease Electronics product(s)" means any product developed or manufactured by or for Renease Electronics. 2.5 "Renease Electronics Corporation Corporation Application State Claring, CA 95050-2554, U.S.A. 1.4 "Unit State Claring, Carporation Ford, Buckinghamshire, SLB 5FH, U.K. 4.4 "Usit State Claring, State Claring, SLB 5FH, U.K. 4.4 "Usit State Claring, State State, Claring, SLB 5FH, U.K. 4.4 "Usit State, Nort, Taic, Laring, State SFH, U.K. 4.4 "Usit State, Nort, Taic, Laring, State, SFH, U.K. 4.4 "Usit State, Nort, Taic, Laring, State, SFH, U.K. 4.4 "Usit State, Nort, Taic, Laring, State, SFH, U.K. 4.4 "Usit State, Nort, Taic, Laring, State, SFH, U.K. 4.4 "Usit State, Nort,