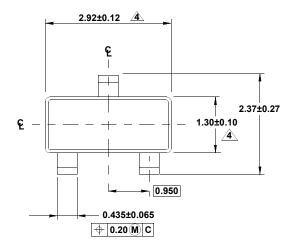
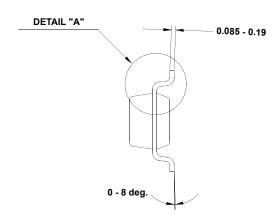
## Package Outline Drawing

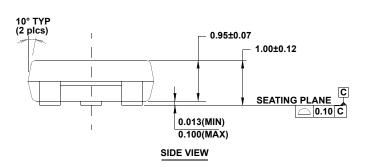
## P3.064

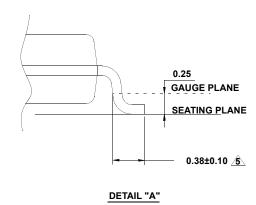
3 LEAD SMALL OUTLINE TRANSISTOR PLASTIC PACKAGE (S0T23-3) Rev 3, 3/12

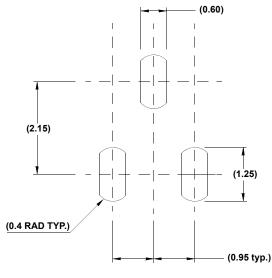


TOP VIEW









TYPICAL RECOMMENDED LAND PATTERN

## NOTES:

- Dimensions are in millimeters.
  Dimensions in ( ) for Reference Only.
- 2. Dimensioning and tolerancing conform to AMSEY14.5m-1994.
- 3. Reference JEDEC TO-236.
- 4. Dimension does not include interlead flash or protrusions. Interlead flash or protrusions shall not exceed 0.25mm per side.
- 5. Footlength is measured at reference to gauge plane.

