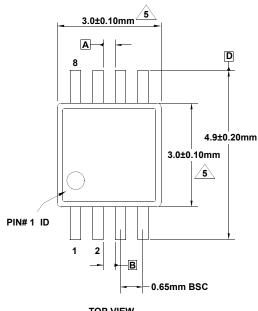
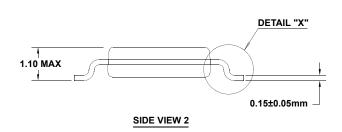
## **Package Outline Drawing**

## M8.118B

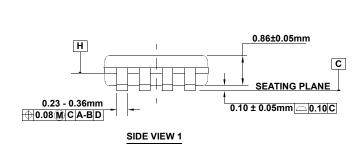
**8 LEAD MINI SMALL OUTLINE PLASTIC PACKAGE** 

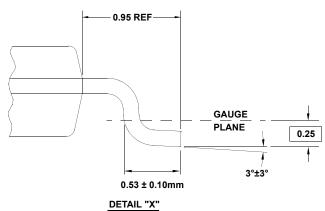
Rev 1, 3/12

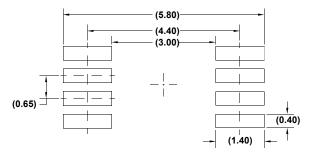




**TOP VIEW** 







TYPICAL RECOMMENDED LAND PATTERN

## NOTES:

- 1. Dimensions are in millimeters.
- 2. Dimensioning and tolerancing conform to JEDEC MO-187-AA and AMSEY14.5m-1994.
- 3. Plastic or metal protrusions of 0.15mm max per side are not
- 4. Plastic interlead protrusions of 0.15mm max per side are not included.
- 5. Dimensions are measured at Datum Plane "H".
- 6. Dimensions in ( ) are for reference only.

