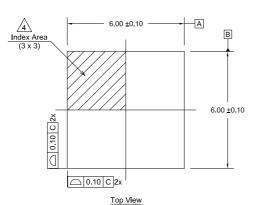
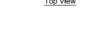
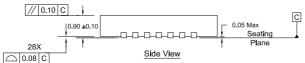
## Package Outline Drawing

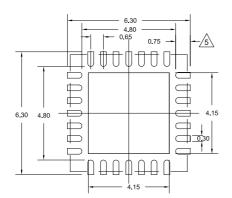
L28.6x6

28 Lead Quad Flat No-Lead Plastic Package Rev 2, 1/2023

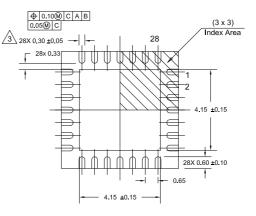








Recommended Land Pattern



Bottom View

## NOTES:

Dimensioning and tolerancing conform to ASME Y14.5-1994.
All dimensions are in millimeters. Angles are in degrees.
All dimensions are in millimeters. Angles are in degrees.
All The lead width is measured from 0.15mm and 0.30mm from the terminal tip.

A The configuration of the pin #1 identifier is optional, but must be located within the zone indicated. The pin #1 identifier may be either a mold or mark feature.

A.Nominal dimensions are provided to assist with PCB Land Pattern Design efforts, see Technical Brief TB389.

