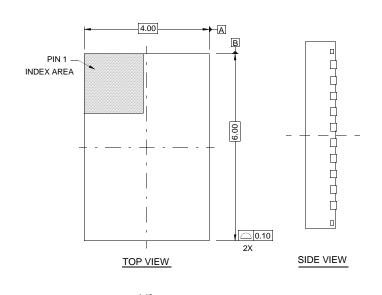
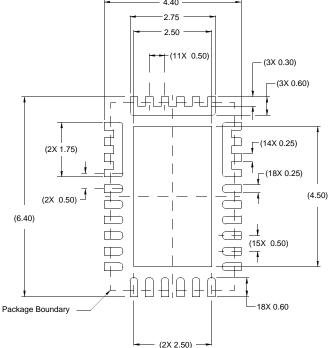
## **Package Outline Drawing**

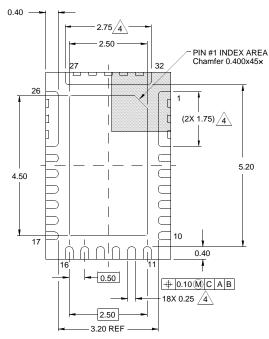
## L32.4x6A 32 LEAD QUAD FLAT NO-LEAD PLAST

32 LEAD QUAD FLAT NO-LEAD PLASTIC PACKAGE Rev 0, 06/08

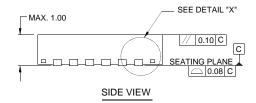


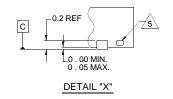


TYPICAL RECOMMENDED LAND PATTERN



**BOTTOM VIEW** 





## NOTES:

- Dimensions are in millimeters.
   Dimensions in ( ) for Reference Only.
- 2. Dimensioning and tolerancing conform to AMSE Y14.5m-1994.
- 3. Unless otherwise specified, tolerance : Decimal  $\pm$  0.05 Angular  $\pm$ 2°
- Dimension b applies to the metallized terminal and is measured between 0.15mm and 0.30mm from the terminal tip.
- 5. Tiebar shown (if present) is a non-functional feature.
- The configuration of the pin #1 identifier is optional, but must be located within the zone indicated. The pin #1 indentifier may be either a mold or mark feature.