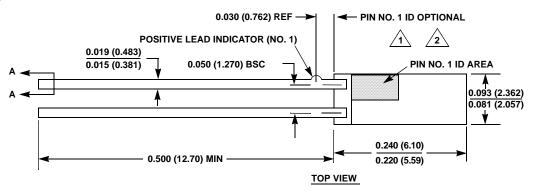
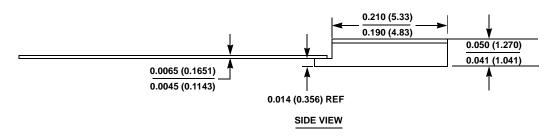
## **Package Outline Drawing**

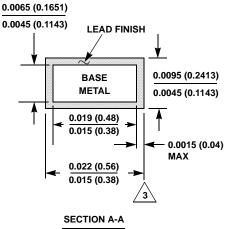
## K2.A

## 2 LEAD CERAMIC METAL SEAL FLATPACK PACKAGE

Rev 1, 4/12







## NOTES:

1. Index area: A notch or a pin one identification mark shall be located adjacent to pin one and shall be located within the shaded area shown. The manufacturer's identification shall not be used as a pin one identification mark. Alternately, a tab may be used to identify pin one.

2. If a pin one identification mark is used in addition to a tab, the limits of the tab dimension do not apply.

3 The maximum limits of lead dimensions (section A-A) shall be measured at the centroid of the finished lead surfaces, when solder dip or tin plate lead finish is applied.

- 4. Dimensioning and tolerancing conform to ANSI Y14.5M-1982.
- 5. Dimensions: Inch (mm). Controlling dimension: Inch.