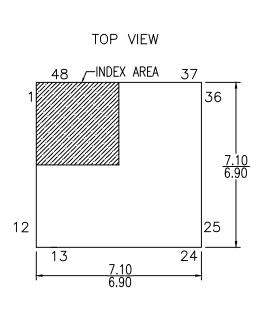
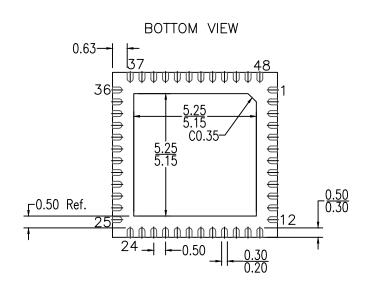
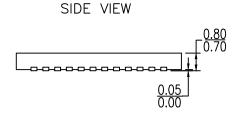


48-VFQFP-N, Package Outline Drawing

7.0 x 7.0 x 0.75 mm Body, Epad 5.20 x 5.20 mm, 0.5mm Pitch NB/NBG48P3, PSC-4228-03, Rev 00, Page 1







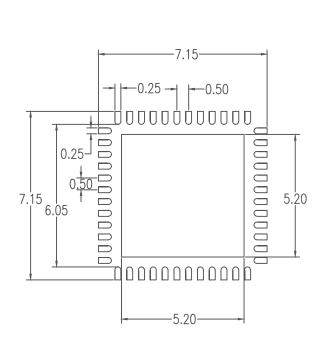
NOTES:

1. ALL DIMENSIONS ARE IN MM. ANGLES IN DEGREES.



48-VFQFP-N, Package Outline Drawing

7.0 x 7.0 x 0.75 mm Body, Epad 5.20 x 5.20 mm, 0.5mm Pitch NB/NBG48P3, PSC-4228-03, Rev 00, Page 2



RECOMMENDED LAND PATTERN RECOMMENDATION

NOTES:

- 1. ALL DIMENSIONS ARE IN MM. ANGLES IN DEGREES.
- 2. TOP DOWN VIEW. AS VIEWED ON PCB.
- 3. LAND PATTERN RECOMMENDATION PER IPC-7351B GENERIC REQUIREMENT FOR SURFACE MOUNT DESIGN AND LAND PATTERN.

Package Revision History		
Date Created	Rev No.	Description
Sept 27, 2017	Rev 00	Initial Release