Old Company Name in Catalogs and Other Documents

On April 1st, 2010, NEC Electronics Corporation merged with Renesas Technology Corporation, and Renesas Electronics Corporation took over all the business of both companies. Therefore, although the old company name remains in this document, it is a valid Renesas Electronics document. We appreciate your understanding.

Renesas Electronics website: http://www.renesas.com

April 1st, 2010 Renesas Electronics Corporation

Issued by: Renesas Electronics Corporation (http://www.renesas.com)

Send any inquiries to http://www.renesas.com/inquiry.

Notice

- 1. All information included in this document is current as of the date this document is issued. Such information, however, is subject to change without any prior notice. Before purchasing or using any Renesas Electronics products listed herein, please confirm the latest product information with a Renesas Electronics sales office. Also, please pay regular and careful attention to additional and different information to be disclosed by Renesas Electronics such as that disclosed through our website.
- Renesas Electronics does not assume any liability for infringement of patents, copyrights, or other intellectual property rights of third parties by or arising from the use of Renesas Electronics products or technical information described in this document. No license, express, implied or otherwise, is granted hereby under any patents, copyrights or other intellectual property rights of Renesas Electronics or others.
- 3. You should not alter, modify, copy, or otherwise misappropriate any Renesas Electronics product, whether in whole or in part.
- 4. Descriptions of circuits, software and other related information in this document are provided only to illustrate the operation of semiconductor products and application examples. You are fully responsible for the incorporation of these circuits, software, and information in the design of your equipment. Renesas Electronics assumes no responsibility for any losses incurred by you or third parties arising from the use of these circuits, software, or information.
- 5. When exporting the products or technology described in this document, you should comply with the applicable export control laws and regulations and follow the procedures required by such laws and regulations. You should not use Renesas Electronics products or the technology described in this document for any purpose relating to military applications or use by the military, including but not limited to the development of weapons of mass destruction. Renesas Electronics products and technology may not be used for or incorporated into any products or systems whose manufacture, use, or sale is prohibited under any applicable domestic or foreign laws or regulations.
- 6. Renesas Electronics has used reasonable care in preparing the information included in this document, but Renesas Electronics does not warrant that such information is error free. Renesas Electronics assumes no liability whatsoever for any damages incurred by you resulting from errors in or omissions from the information included herein.
- 7. Renesas Electronics products are classified according to the following three quality grades: "Standard", "High Quality", and "Specific". The recommended applications for each Renesas Electronics product depends on the product's quality grade, as indicated below. You must check the quality grade of each Renesas Electronics product before using it in a particular application. You may not use any Renesas Electronics product for any application categorized as "Specific" without the prior written consent of Renesas Electronics. Further, you may not use any Renesas Electronics. Renesas Electronics shall not be in any way liable for any damages or losses incurred by you or third parties arising from the use of any Renesas Electronics product for an application categorized as "Specific" or for which the product is not intended where you have failed to obtain the prior written consent of Renesas Electronics. The quality grade of each Renesas Electronics product is "Standard" unless otherwise expressly specified in a Renesas Electronics data sheets or data books, etc.
 - "Standard": Computers; office equipment; communications equipment; test and measurement equipment; audio and visual equipment; home electronic appliances; machine tools; personal electronic equipment; and industrial robots.
 - "High Quality": Transportation equipment (automobiles, trains, ships, etc.); traffic control systems; anti-disaster systems; anticrime systems; safety equipment; and medical equipment not specifically designed for life support.
 - "Specific": Aircraft; aerospace equipment; submersible repeaters; nuclear reactor control systems; medical equipment or systems for life support (e.g. artificial life support devices or systems), surgical implantations, or healthcare intervention (e.g. excision, etc.), and any other applications or purposes that pose a direct threat to human life.
- 8. You should use the Renesas Electronics products described in this document within the range specified by Renesas Electronics, especially with respect to the maximum rating, operating supply voltage range, movement power voltage range, heat radiation characteristics, installation and other product characteristics. Renesas Electronics shall have no liability for malfunctions or damages arising out of the use of Renesas Electronics products beyond such specified ranges.
- 9. Although Renesas Electronics endeavors to improve the quality and reliability of its products, semiconductor products have specific characteristics such as the occurrence of failure at a certain rate and malfunctions under certain use conditions. Further, Renesas Electronics products are not subject to radiation resistance design. Please be sure to implement safety measures to guard them against the possibility of physical injury, and injury or damage caused by fire in the event of the failure of a Renesas Electronics product, such as safety design for hardware and software including but not limited to redundancy, fire control and malfunction prevention, appropriate treatment for aging degradation or any other appropriate measures. Because the evaluation of microcomputer software alone is very difficult, please evaluate the safety of the final products or system manufactured by you.
- 10. Please contact a Renesas Electronics sales office for details as to environmental matters such as the environmental compatibility of each Renesas Electronics product. Please use Renesas Electronics products in compliance with all applicable laws and regulations that regulate the inclusion or use of controlled substances, including without limitation, the EU RoHS Directive. Renesas Electronics assumes no liability for damages or losses occurring as a result of your noncompliance with applicable laws and regulations.
- 11. This document may not be reproduced or duplicated, in any form, in whole or in part, without prior written consent of Renesas Electronics.
- 12. Please contact a Renesas Electronics sales office if you have any questions regarding the information contained in this document or Renesas Electronics products, or if you have any other inquiries.
- (Note 1) "Renesas Electronics" as used in this document means Renesas Electronics Corporation and also includes its majorityowned subsidiaries.
- (Note 2) "Renesas Electronics product(s)" means any product developed or manufactured by or for Renesas Electronics.



R8C/25 Group Data Flash Table

1. Abstract

This document describes how to set up and use the data flash table in the R8C/25 Group.

2. Introduction

The application example described in this document is applied to the following MCU and parameter(s):

• MCU: R8C/25 Group

This program can be used with other R8C/Tiny Series MCUs which have the same special function registers (SFRs) as the R8C/25 Group. Check the manual for any additions and modifications to functions. Careful evaluation is recommended before using this application note.



3. Application Description

3.1 Types of Code and Data

There are various types of data and code that constitute a program: Some are rewritable, and some are not. Some have initial values, and some do not. All data and code must be mapped into the ROM, RAM, and stack areas according to their properties.

This section explains the types of data and code generated by NC30.

3.1.1 Data and Code Generated by NC30

Figure 3.1 shows the Types of Data/Code Generated by NC30 and Mapped Areas.

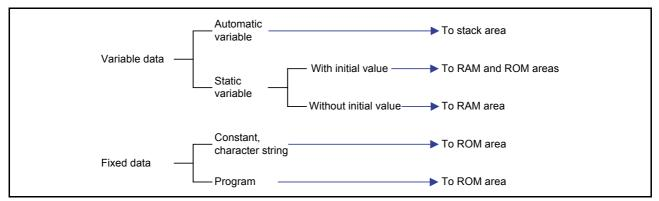


Figure 3.1 Types of Data/Code Generated by NC30 and Mapped Areas

3.1.2 Handling Static Variables with Initial Values

Since "static variables with initial values" are rewritable data, they must reside in RAM. However, if variables are stored in RAM, initial values cannot be set to them.

For such static variables with initial values, NC30 allocates areas in RAM and stores the initial values in ROM. Then it copies the values from ROM into RAM in the startup program.

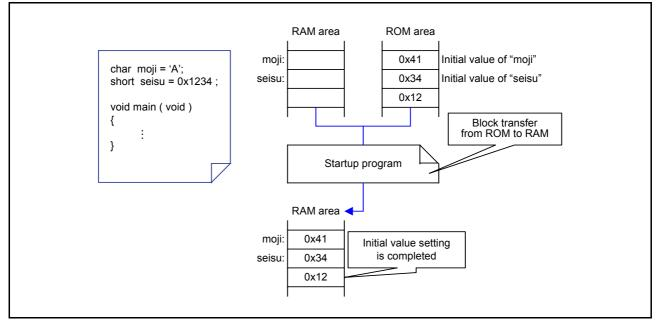


Figure 3.2 Handling Static Variables with Initial Values



3.2 Sections Managed by NC30

NC30 manages areas in which data and code are mapped as "sections". This section explains the types of sections generated and managed by NC30 and how they are managed.

3.2.1 Section Configuration

NC30 classifies data into sections by type for management purposes (see Figure 3.3). Table 3.1 lists the Section Configuration Managed by NC30.

Table 3.1	Section	Configuration	Managed b	y NC30
-----------	---------	---------------	-----------	--------

Section Base Name	Content
data	Stores static variables with initial values.
bss	Stores static variables without initial values.
rom	Stores character strings and constants.
program	Stores programs.
vector	Variable vector area (not generated by compiler)
fvector	Fixed vector area (not generated by complier)
stack	Stack area (not generated by complier)
heap	Heap area (not generated by complier)

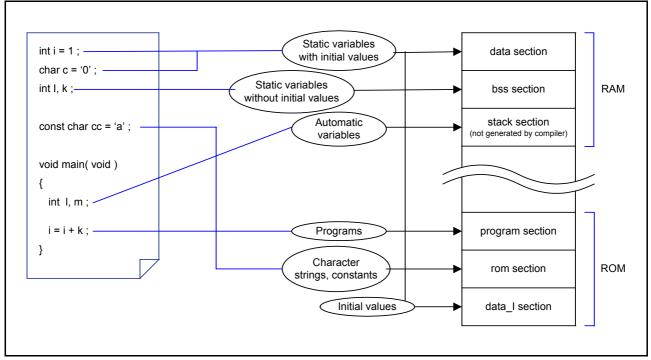


Figure 3.3 Mapping Data into Sections by Type



3.2.2 Section Attributes

The sections generated by NC30 are further classified into smaller sections by their "attributes", i.e., whether or not they have initial value, in which area they are mapped, and their data size.

Table 3.2 lists the Section Attributes with the symbols and contents.

Table 3.2 Section Attributes

Attribute	Content	Applicable section name
1	Section to hold data's initial value	data
N/F/S	N - near attribute (64 Kbyte area at absolute addresses from 000000H to 00FFFH) F - far attribute (entire 1 Mbyte memory area from addresses 000000H to FFFFFH) S - SBDATA attribute (area where SB relative addressing can be used)	data, bss, rom
E/O	Stores character strings/constant numbers.	data, bss, rom

3.2.3 Rule for Naming Sections

The sections generated by NC30 are named after their section base name and attributes. Figure 3.4 shows the Rule for Naming Sections with a combination of each section base and attribute.

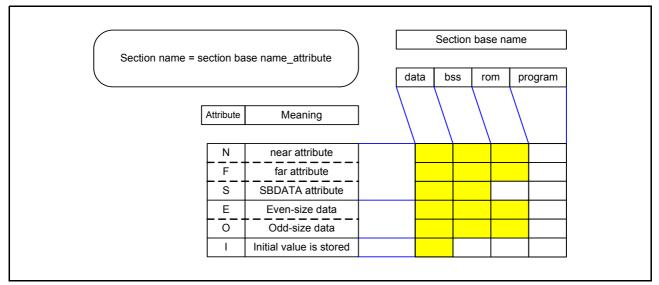


Figure 3.4 Rule for Naming Sections



3.3 Controlling Memory Mapping

NC30 provides extended functions that allow efficient memory mapping to suit the user's system. This section explains NC30's extended functions for memory mapping.

3.3.1 Changing Section Names (#pragma SECTION)

This function changes section base names generated by NC30. The effective range of a changed name varies depending when "program" is changed and when some other section base name is changed.

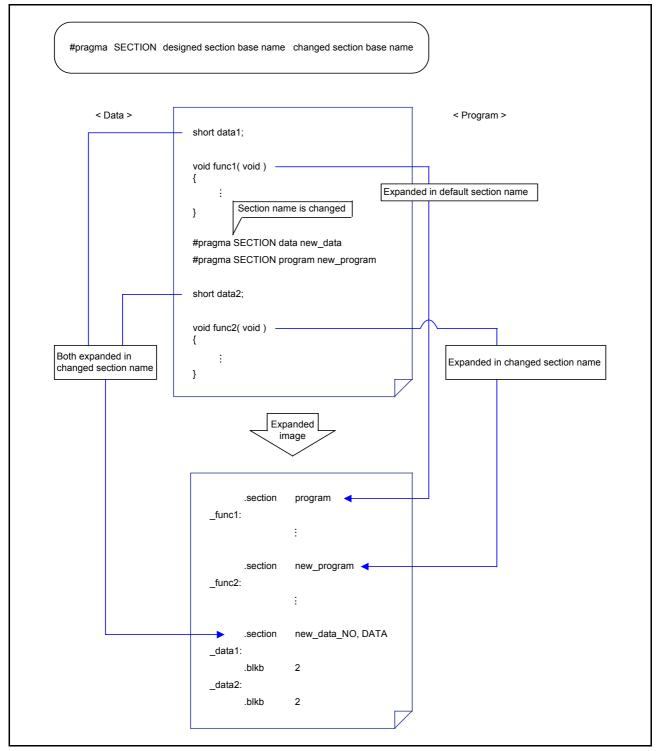


Figure 3.5 Writing Example of "#pragma SECTION"



3.3.2 Adding Section Names ("sect30.inc")

; ; Arra	ngeme	ent of section		
; ; Near RAM data	area			
;; ; SBDATA area .sect .org data_SE_top:	ion	data_SE,DATA 400H		
.sect bss_SE_top:	ion	bss_SE,DATA,ALIGN :		
.sect data_NO_top:	ion	data_NO,DATA	Section na after chan	ame is additionally defined ged in "#pragma SECTION I
.sect	ion	new_data_NO,DATA		
new_data_NO_t	op:	:		
; ; code area :				
.sec	ion	program,CODE,ALIGN	Section na after chan	 ame is additionally defined ged in "#pragma SECTION
.sect		interrupt,CODE,ALIGN new_program,CODE,ALIGN		
.560				

Figure 3.6 Adding Section Names ("sect30.inc")



3.3.3 Forcible Mapping into ROM (const modifier)

Both RAM and ROM areas are allocated by writing initial data when declaring the type of a variable. However, if this data is fixed data which does not change during program execution, write the "const modifier" when declaring the type. This allows saving the amount of memory used, because only a ROM area is allocated using no RAM area.

Furthermore, explicit substitutes are checked when compiling the program so that rewrite errors can be checked.

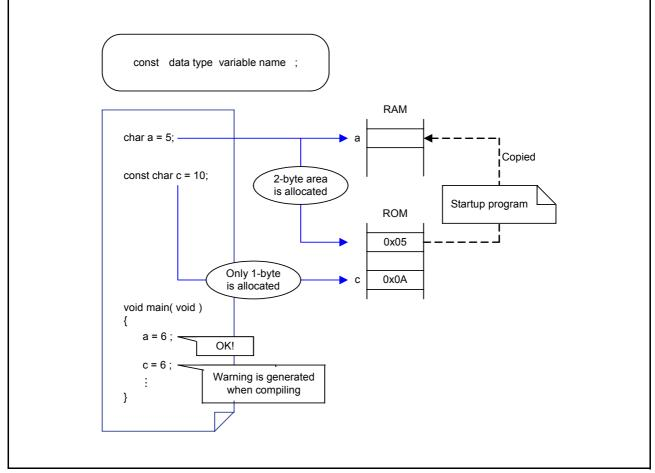


Figure 3.7 const Modifier and Memory Mapping



3.4 Controlling Memory Mapping of Structs

When mapping structs, NC30 packs them in the order they are declared to minimize the amount of memory used. However, if the processing speed has priority, write a statement "#pragma STRUCT" to control the method of mapping structs into memory.

This section explains the extended functions used for mapping structs into memory.

3.4.1 Rules for Mapping Structs into Memory

- NC30 follows the following rules to maps struct members into memory.
- (1) Structs are packed. No padding is generated inside the struct.
- (2) Members are mapped into memory in the order they are declared.

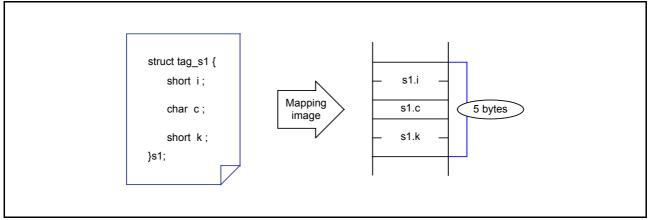


Figure 3.8 Image Depicting How NC30's Default Struct is Mapped into Memory

3.4.2 Inhibiting Packing of Struct Members (#pragma STRUCT tag name unpack)

This command statement inserts pads into a struct so that its total size of struct members is adjusted to even bytes. This statement is specified when the access speed has priority.

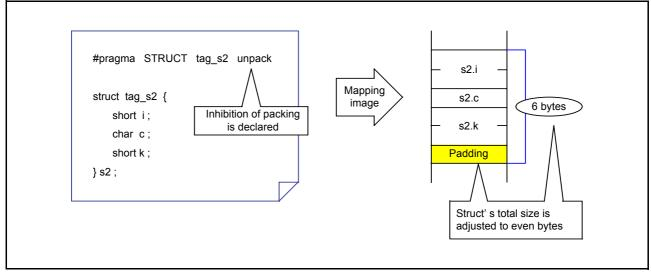


Figure 3.9 Inhibiting Packing of Struct Members



3.4.3 Optimizing Mapping of Struct Members (#pragma STRUCT tag name arrange)

This command statement maps even-size members before other members regardless of the order they are declared. If this statement is used in combination with the statement "#pragma STRUCT unpack" described above, each even-size member is mapped into memory from an even address, thus allowing efficient memory access.

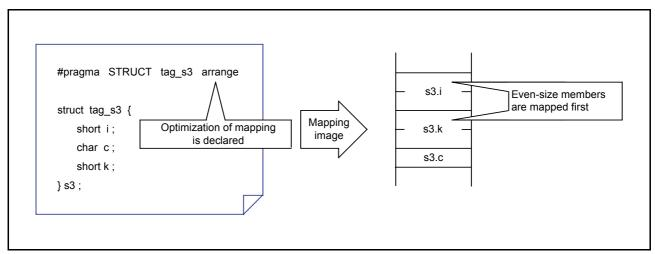


Figure 3.10 Optimizing Memory Allocation for Struct Members

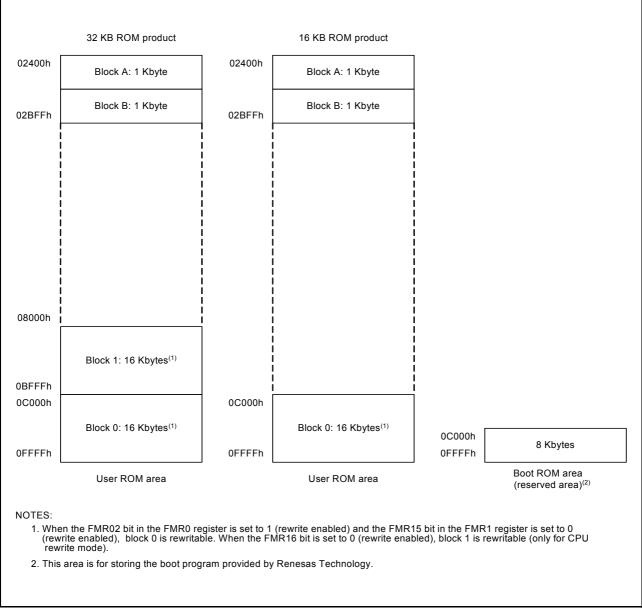


3.5 Example of Writing Data Flash Table

This section describes how to map the data table in the flash memory.

3.5.1 R8C/25 Group Flash Memory

The flash contains a user ROM area and a boot ROM area (reserved area). Figure 3.11 shows the Flash Memory Block Diagram for R8C/25 Group. The user ROM area of the R8C/25 Group contains an area (program ROM) which stores MCU operating programs and blocks A and B (data flash) each 1 Kbyte in size.







3.5.2 Writing Source File

Figure 3.12 shows the Writing Example and Expanded Image of Source File.

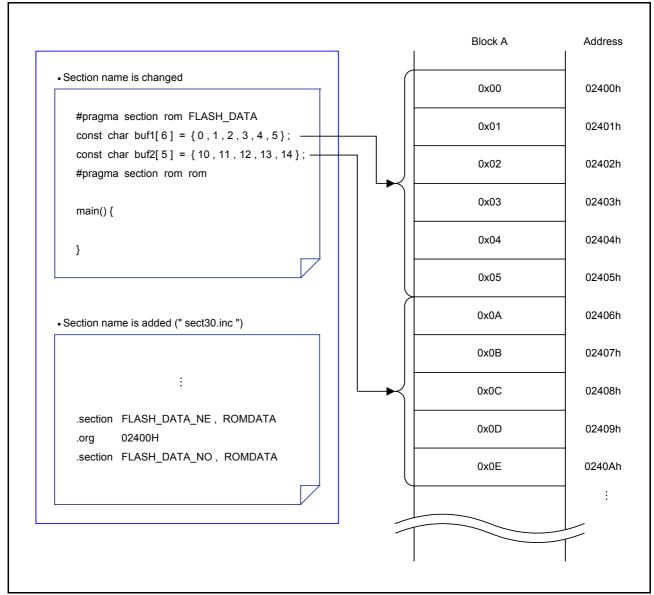


Figure 3.12 Writing Example and Expanded Image of Source File



4. Reference Documents

Hardware Manual

R8C/25 Group Hardware Manual The latest version can be downloaded from the Renesas Technology website.

Technical News/Technical Update

The latest information can be downloaded from the Renesas Technology website.



Website and Support

Renesas Technology website http://www.renesas.com/

Inquiries http://www.renesas.com/inquiry csc@renesas.com

REVISION HISTORY	R8C/25 Group Data Flash Table
	·

Rev.	Date	Description	
		Page	Summary
1.00	Jan 31, 2007	-	First Edition issued



Notes regarding these materials

- This document is provided for reference purposes only so that Renesas customers may select the appropriate Renesas products for their use. Renesas neither makes warranties or representations with respect to the accuracy or completeness of the information contained in this document nor grants any license to any intellectual property rights or any other rights of Renesas or any third party with respect to the information in this document.
- 2. Renesas shall have no liability for damages or infringement of any intellectual property or other rights arising out of the use of any information in this document, including, but not limited to, product data, diagrams, charts, programs, algorithms, and application circuit examples.
- 3. You should not use the products or the technology described in this document for the purpose of military applications such as the development of weapons of mass destruction or for the purpose of any other military use. When exporting the products or technology described herein, you should follow the applicable export control laws and regulations, and procedures required by such laws and regulations.
- 4. All information included in this document such as product data, diagrams, charts, programs, algorithms, and application circuit examples, is current as of the date this document is issued. Such information, however, is subject to change without any prior notice. Before purchasing or using any Renesas products listed in this document, please confirm the latest product information with a Renesas sales office. Also, please pay regular and careful attention to additional and different information to be disclosed by Renesas such as that disclosed through our website. (http://www.renesas.com)
- 5. Renesas has used reasonable care in compiling the information included in this document, but Renesas assumes no liability whatsoever for any damages incurred as a result of errors or omissions in the information included in this document.
- 6. When using or otherwise relying on the information in this document, you should evaluate the information in light of the total system before deciding about the applicability of such information to the intended application. Renesas makes no representations, warranties or guaranties regarding the suitability of its products for any particular application and specifically disclaims any liability arising out of the application and use of the information in this document or Renesas products.
- 7. With the exception of products specified by Renesas as suitable for automobile applications, Renesas products are not designed, manufactured or tested for applications or otherwise in systems the failure or malfunction of which may cause a direct threat to human life or create a risk of human injury or which require especially high quality and reliability such as safety systems, or equipment or systems for transportation and traffic, healthcare, combustion control, aerospace and aeronautics, nuclear power, or undersea communication transmission. If you are considering the use of our products for such purposes, please contact a Renesas sales office beforehand. Renesas shall have no liability for damages arising out of the uses set forth above.

8. Notwithstanding the preceding paragraph, you should not use Renesas products for the purposes listed below: (1) artificial life support devices or systems

- (2) surgical implantations
- (3) healthcare intervention (e.g., excision, administration of medication, etc.)
- (4) any other purposes that pose a direct threat to human life

Renesas shall have no liability for damages arising out of the uses set forth in the above and purchasers who elect to use Renesas products in any of the foregoing applications shall indemnify and hold harmless Renesas Technology Corp., its affiliated companies and their officers, directors, and employees against any and all damages arising out of such applications.

- 9. You should use the products described herein within the range specified by Renesas, especially with respect to the maximum rating, operating supply voltage range, movement power voltage range, heat radiation characteristics, installation and other product characteristics. Renesas shall have no liability for malfunctions or damages arising out of the use of Renesas products beyond such specified ranges.
- 10. Although Renesas endeavors to improve the quality and reliability of its products, IC products have specific characteristics such as the occurrence of failure at a certain rate and malfunctions under certain use conditions. Please be sure to implement safety measures to guard against the possibility of physical injury, and injury or damage caused by fire in the event of the failure of a Renesas product, such as safety design for hardware and software including but not limited to redundancy, fire control and malfunction prevention, appropriate treatment for aging degradation or any other applicable measures. Among others, since the evaluation of microcomputer software alone is very difficult, please evaluate the safety of the final products or system manufactured by you.
- 11. In case Renesas products listed in this document are detached from the products to which the Renesas products are attached or affixed, the risk of accident such as swallowing by infants and small children is very high. You should implement safety measures so that Renesas products may not be easily detached from your products. Renesas shall have no liability for damages arising out of such detachment.
- 12. This document may not be reproduced or duplicated, in any form, in whole or in part, without prior written approval from Renesas.
- 13. Please contact a Renesas sales office if you have any questions regarding the information contained in this document, Renesas semiconductor products, or if you have any other inquiries.

© 2007. Renesas Technology Corp., All rights reserved. Printed in Japan.