

RZ/A2M Group

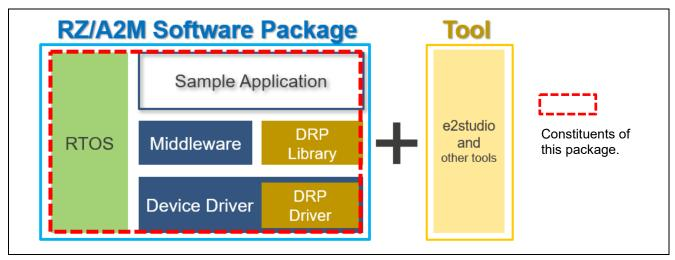
RZ/A2M Simple Applications Package V8.70 Release Note

Introduction

This Software Package has several simple applications for RZ/A2M.

The Software Package shows how easy it is to create a professional, user-friendly and platform-independent user interface for your product. The entire application source code is included in the workspace enabling the Software Package to be ported to the platform of your choice.

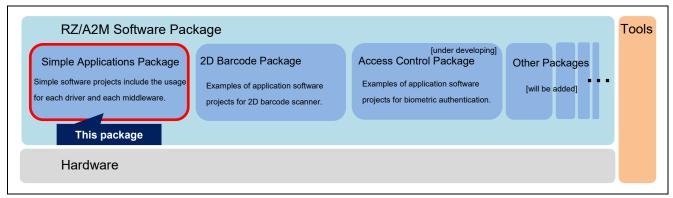
This package is one of RZ/A2M Software Package. RZ/A2M Software Package is a software development kit for the RZ/A2M that supports various RZ/A2M functions such as DRP (Dynamically Reconfigurable Processor), camera input, LCD output, and image adjustment. This package has the structure of the red frame in the following figure. However, device driver and middleware are only included what is necessary for the sample application.



RZ/A2M Software Package Configuration

Figure below shows the relation of RZ/A2M Software Package and this package. For details, refer following URL:

https://www.renesas.com/software-tool/rza2m-freertos-software-package



The relation of RZ/A2M Software Packages and this package

Note that each software project includes only driver software and middleware used by each application. If you want to add software that is not included in the project, please use Smart Configurator. For more detail, please refer RZ/A2M Software Package Quick Start Guide (R01QS0027) bundled in this package.

Following sample applications are bundled in this package.

Example of initialization:

This sample is a simple sample program that blinks the LED on the RZ/A2M evaluation board. You can use this application as base project of your product and you can add various functions using Smart Configurator. Refer "RZ/A2M Software Package Quick Start Guide" (R01QS0027) bundled in this package.

Example of FreeRTOS:

This sample is a simple sample program that blinks the LED on the RZ / A2M evaluation board. In this sample, FreeRTOS is used. You can use this application as base project of your product and you can add various functions using Smart Configurator. Refer "RZ/A2M Software Package Quick Start Guide" (R01QS0027) bundled in this package.

Camera and Display sample application:

This program captures video from the MIPI CSI-2 interface camera module bundled in RZ/A2M Evaluation Board Kit and displays it on the display. In this sample, FreeRTOS is used. .

JPEG Codec Unit "JCU" Sample Application:

This is a program that decodes JPEG files stored in the serial flash and displays them on the display. JPEG decoding is performed at high speed using JCU (JPEG Coded Unit) which is a function of RZ/A2M. In this sample, FreeRTOS is used.

Sprite Engine sample:

This is a sample application using the sprite engine which is the function of RZ/A2M. In the sample, it uses a sprite engine, slides in and out of icons, displays it on the display. In this sample, FreeRTOS is used.

I2C Bus Interface EEPROM Read/Write Example

This sample is a sample application using I2C. In the sample, EEPROM read / write is performed as an example of using I2C. In this sample, FreeRTOS is used.



DRP basic sample program

The DRP basic sample program provides the following sample. In this sample, FreeRTOS is used.

DRP Basic Operation Sample Program

Converts the input image from MIPI camera to grayscale image using DRP Library and outputs to display.

DRP Parallel Operation Sample Program

Converts the input image from MIPI camera to grayscale image at high speed using parallel operation function of DRP Library and outputs to display.

DRP Dynamic Loading Sample Program 1

Detects the edges of the input image from MIPI camera by Canny method using DRP Library and outputs to display.

DRP Dynamic Loading Sample Program 2

Detects the corners of the input image from MIPI camera by the Harris corner detector using DRP Library and outputs to display.

DRP Dynamic Loading Sample Program 3

After detecting the edges of the input image from MIPI camera by Canny method using DRP Library, performs contour detection using FindContours application.

The results output to display.

DRP Simple ISP sample program 1

Correct the color and noise of the input image from MIPI camera using DRP Library, and the image with high color reproducibility is output to the Display.

Ethernet sample program

This sample program connects the RZ / A2M evaluation board and the PC via Ethernet, outputs data to the Echo server of the PC, and confirms the response. In this sample, FreeRTOS is used.

ADC Sample Application

This sample program detects pressing the buttons on the RZ / A2M evaluation by using AD converter. This package bundles both FreeRTOS version and OS-less version of this sample.

SCIFA using **DMAC** Sample Application

This sample program outputs text via debugging-serial with combination between DMA controller and UART(SCIFA). In this sample, FreeRTOS is used.

Example of Low power mode

This sample program handles the stand-by mode process. (Stand-by in/out). In this sample, FreeRTOS is NOT used.

SDHI FAT Sample Application

This sample program accesses to SD card via FatFS filesystem middleware. This package bundles both FreeRTOS version and OS-less version of this sample.

SD driver used in this sample does not support High-Speed mode and Ultra-High-Speed mode. RZ/A2M group SD Package (R01AN4680) contains driver and sample project that supports these modes. To get this package, please contact Renesas sales.



USB HOST FAT Sample Application

This sample program accesses to USB flash memory via FatFS filesystem middleware. This package bundles both FreeRTOS version and OS-less version of this sample.

USB HOST HID Sample Application

This sample program receives the USB mouse information. In this sample, FreeRTOS is used.

USB Function CDC Sample Application

This sample program echo backs the data from USB host. This package bundles both FreeRTOS version and OS-less version of this sample.

Pmod ESP32 Wi-Fi Sample program

This sample program transmits the JPEG data converted from captured image from MIPI camera using Digilent Pmod ESP32 module. In this sample, FreeRTOS is used.

RSPI Sample program

This sample is a simple sample program that sets command to the terminal software on PC and you can check RSPI communication. To comfirm the behavior of this program, it is required to use two RZ/A2M evaluation boards for SPI master and SPI slave. In this sample, FreeRTOS is NOT used.

RTC Counter Sample program

This sample program uses RTC to perform time count and alarm detection in calendar count mode / binary count mode. In addition, it works with the LPM driver to return from deep standby mode when an alarm occurs. In this sample, FreeRTOS is NOT used.

GPT-PWM Sample program

This sample program outputs a PWM waveform using GPT. In this sample, FreeRTOS is NOT used.

Firmware Update Sample program

This sample program rewrites the serial flash with the update image input from the debug UART and executes the updated image. In this sample, FreeRTOS is used.

Touch Panel Sample program

This sample program controls the touch panel based on data input from the FocalTech FT5216 via the I2C bus. In this sample, FreeRTOS is used.

SSIF Sample program

This sample program inputs and outputs audio using the Cirrus audio codec WM8978. In this sample, FreeRTOS is used.

Target Device / Target Board

Target Device: RZ/A2M

Target Board Kit: RZ/A2M Evaluation Board Kit (RTK7921053S00000BE)



Contents

1.	Package Contents	6
1.1	Software	6
1.2	Documents	8
2.	Folder Structure	9
3.	How to use the projects bundled in this package	11
4.	Reference Application Notes	11
5.	Restrictions	11
6.	Precautions	12
7.	Used open source software and licenses	13
Rev	rision History	14

1. Package Contents

1.1 Software

This package contains the following software.

Table 1-1 Software of this package

No	Name	File
1	RZ/A2M Group Example of Initialization	rza2m_blinky_sample_osless_gcc.zip
2	RZ/A2M Group Example of FreeRTOS	rza2m_blinky_sample_freertos_gcc.zip
3	RZ/A2M Group Camera and Display sample application	rza2m_cam_and_disp_sample_freertos_gcc.zip
4	RZ/A2M Group JPEG Codec Unit "JCU" Sample Application	rza2m_jpeg_codec_sample_freertos_gcc.zip
5	RZ/A2M Group Sprite Engine sample	rza2m_sprite_engine_sample_freertos_gcc.zip
6	RZ/A2M Group I2C Bus Interface EEPROM Read/Write Example	rza2m_eeprom_riic_sample_freertos_gcc.zip
7	RZ/A2M Group DRP Basic Operation sample program	rza2m_drp_basic_sample_freertos_gcc.zip
8	RZ/A2M Group DRP Parallel Operation sample program	rza2m_drp_parallel_sample_freertos_gcc.zip
9	RZ/A2M Group DRP Dynamic Loading sample program1	rza2m_drp_dynamic_sample1_freertos_gcc.zip
10	RZ/A2M Group DRP Dynamic Loading sample program2	rza2m_drp_dynamic_sample2_freertos_gcc.zip
11	RZ/A2M Group DRP Dynamic Loading sample program3	rza2m_drp_dynamic_sample3_freertos_gcc.zip
12	RZ/A2M Group Ethernet sample program	rza2m_ethernet_sample_freertos_gcc.zip
13	RZ/A2M Group ADC Sample Application (FreeRTOS)	rza2m_adc_sample_freertos_gcc.zip
14	RZ/A2M Group ADC Sample Application (OS-less)	rza2m_adc_sample_osless_gcc.zip
15	RZ/A2M Group SCIFA using DMAC Sample Application	rza2m_dmac_scifa_sample_freertos_gcc.zip
16	RZ/A2M Group Example of Low power mode	rza2m_lpm_sample_osless_gcc.zip
17	RZ/A2M Group SDHI FAT Sample Application (FreeRTOS)	rza2m_sdhi_fat_sample_freertos_gcc.zip
18	RZ/A2M Group SDHI FAT Sample Application (OS-less)	rza2m_sdhi_fat_sample_osless_gcc.zip
19	RZ/A2M Group USBH MSC FAT Sample Application(FreeRTOS)	rza2m_usbh_msc_fat_sample_freertos_gcc.zip
20	RZ/A2M Group USBH HID Sample Application(FreeRTOS)	rza2m_usbh_hid_sample_freertos_gcc.zip
21	RZ/A2M Group USBF CDC Sample Application(FreeRTOS)	rza2m_usbf_cdc_sample_freertos_gcc.zip
22	RZ/A2M Group Pmod ESP32 Wi-Fi Sample program	rza2m_wifi_pmod_esp32_sample_freertos_gcc. zip
23	RZ/A2M Group RSPI Sample Program	rza2m_rspi_sample_osless_gcc.zip
24	RZ/A2M Group RTC Counter Sample Program	rza2m_rtc_sample_osless_gcc.zip
25	RZ/A2M Group USBH MSC FAT Sample Application(OS-less)	rza2m_usbh_msc_fat_sample_osless_gcc.zip
26	RZ/A2M Group USBF CDC Sample Application(OS-less)	rza2m_usbf_cdc_sample_osless_gcc.zip
27	RZ/A2M Group GPT-PWM Sample Application	rza2m_gpt-pwm_sample_osless_gcc.zip
28	RZ/A2M Group Firmware Update Sample Application	rza2m_fw_update_sample_freertos_gcc.zip
29	RZ/A2M Group Touch Panel Sample Application	rza2m_touch_panel_sample_freertos_gcc.zip
30	RZ/A2M Group DRP Simple ISP Sample Application	rza2m_drp_simple_isp_sample1_freertos_gcc.zi
31	RZ/A2M Group SSIF Sample Application	rza2m_ssif_sample_freertos_gcc.zip
	1 11	

1.2 Documents

This package contains the following documents.

Table 1-2 Documents of this package

No	Title	Document Number
1	RZ/A2M Group	R01AN4494
	RZ/A2M Simple Applications Package V8.70 Release Note	(This document)

Also, each project indicated in Table 1-1 includes the sample program's application notes. Each driver folder includes the document for the driver.

2. Folder Structure

Folder structure of this package and outline of contents are shown in Figure 2.1. Figure 2.2 shows an example of the sample application's folder structure. The DRP basic sample application is used in the Figure 2.2.

```
TOP
                                                             : top folder
+---rza2m_adc_sample_freertos_gcc.zip
+---rza2m_adc_sample_osless_gcc.zip
                                                             : RZ/A2M Group ADC Sample Application (FreeRTOS)
                                                             : RZ/A2M Group ADC Sample Application (OS-less)
+---rza2m_blinky_sample_osless_gcc.zip
                                                              RZ/A2M Group Example of Initialization
+---rza2m_blinky_sample_freertos_gcc.zip
                                                              RZ/A2M Group Example of FreeRTOS
+---rza2m_cam_and_disp_sample_freertos_gcc.zip
                                                              RZ/A2M Group Camera and Display Sample
+---rza2m_dmac_scifa_sample_freertos_gcc.zip
+---rza2m_drp_basic_sample_freertos_gcc.zip
                                                              RZ/A2M Group SCIFA using DMAC Sample Application RZ/A2M Group DRP Basic Operation sample program
                                                              RZ/A2M Group DRP Dynamic Loading sample program 1
RZ/A2M Group DRP Dynamic Loading sample program 2
+---rza2m_drp_dynamic_sample1_freertos_gcc.zip
+---rza2m_drp_dynamic_sample2_freertos_gcc.zip
+---rza2m_drp_dynamic_sample3_freertos_gcc.zip
                                                              RZ/A2M Group DRP Dynamic Loading sample program 3
+---rza2m_drp_parallel_sample_freertos_gcc.zip
                                                              RZ/A2M Group DRP Parallel Operation sample program
+---rza2m_drp_simple_isp_sample1_freertos_gcc.zip
                                                              RZ/A2M Group DRP Simple ISP sample program1
                                                              RZ/A2M Group I2C Bus Interface EEPROM Read/Write Example
+---rza2m_eeprom_riic_sample_freertos_gcc.zip
+---rza2m_ethernet_sample_freertos_gcc.zip
                                                              RZ/A2M Group Ethernet sample program
                                                              RZ/A2M Group Firmware Update Sample Application
+---rza2m_fw_update_sample_freertos_gcc.zip
                                                              RZ/A2M Group GPT-PWM Sample Application
+---rza2m_gpt-pwm_sample_osless_gcc.zip
                                                              RZ/A2M Group JPEG Codec Unit "JCU" Sample Application
+---rza2m_jpeg_codec_sample_freertos_gcc.zip
+---rza2m_lpm_sample_osless_gcc.zip
                                                              RZ/A2M Group Example of Low power mode
+--- rza2m_rspi_sample_osless_gcc.zip
                                                              RZ/A2M Group RSPIsample program
+---rza2m_rtc_sample_osless_gcc.zip
                                                              RZ/A2M Group RTC Counter Sample Program
                                                              RZ/A2M Group SDHI FAT Sample Application (FreeRTOS) RZ/A2M Group SDHI FAT Sample Application (OS-less)
+---rza2m_sdhi_fat_sample_freertos_gcc.zip
+---rza2m_sdhi_fat_sample_osless_gcc.zip
                                                              RZ/A2M Group Sprite Engine sample
+---rza2m_sprite_engine_sample_freertos_gcc.zip
+---rza2m_ssif_sample_freertos_gcc.zip
+---rza2m_touch_panel_sample_freertos_gcc.zip
                                                              RZ/A2M Group SSIF Sample Application
                                                              RZ/A2M Group Touch Panel Sample Application
+---rza2m_usbh_msc_fat_sample_freertos_gcc.zip
                                                              RZ/A2M Group USB HOST FAT Sample Application (FreeRTOS)
+---rza2m_usbh_msc_fat_sample_osless_gcc.zip
                                                              RZ/A2M Group USB HOST FAT Sample Application (OS-less)
+---rza2m_usbh_hid_sample_freertos_gcc.zip
                                                              RZ/A2M Group USB HOST HID Sample Application
                                                              RZ/A2M Group USB Function CDC Sample Application (FreeRTOS) RZ/A2M Group USB Function CDC Sample Application (OS-less)
+---rza2m_usbf_cdc_sample_freertos_gcc.zip
+---rza2m_usbf_cdc_sample_osless_gcc.zip
                                                             : RZ/A2M Group Pmod ESP32 Wi-Fi Sample program
+---rza2m_wifi_pmod_esp32_sample_freertos_gcc.zip
+---r01an4494ej0870-rza2m-simple-apl-swpkg-gcc.pdf
                                                              RZ/A2M Group Simple Applications Package V8.70 Release Note (this document)
                                                              RZ/A2M Group Simple Applications Package V8.70 Release Note (Japanese) RZ/A2M Group RZ/A2M Software Package Quick Start Guide (English)
+---r01an4494jj0870-rza2m-simple-apl-swpkg-gcc.pdf
+---r01qs0027ej0111-rza2m-quick-guide-gcc.pdf
+---r01qs0027jj0111-rza2m-quick-guide-gcc.pdf
                                                             : RZ/A2M Group RZ/A2M Software Package Quick Start Guide (Japanese)
```

Figure 2.1 Folder Structure




Figure 2.2 Folder Structure of DRP basic sample programs

3. How to use the projects bundled in this package

Regarding how to use, refer to the documents in each folder in this package.

4. Reference Application Notes

Following is the list of application notes related to this software package.

RZ/A2M Group RZ/A2M Software Core Package (R01AN6629).

Drivers and middleware for RZ/A2M that can be added to the project bundled in this package.

5. Restrictions

The Restrictions of this package are shown as follow.

Table 5-1 Restrictions

No.	Туре	Description
1	DRP Driver*	The following API Functions are not supported R_DK2_Uninitialize - R_DK2_Inactivate If these functions are called, these functions occur an error and return "R_DK2_ERR_INTERNAL".
2	DRP Driver *	The function that load the configuration data in background is not supported. This function validates when argument "pload" of R_DK2_Load Function is set to anything other than NULL. In the version in this package this function occurs an error and return "R_DK2_ERR_INTERNAL".
3	DRP Driver *	R_DK2_Load Function notifies the return value "R_DK2_ERR_DEVICE", when detects a transfer error of the configuration data. In the version in this package this function is not supported.
4	DRP Driver *	Processing Completion Callback Function notifies the argument "result" is "R_DK2_ERR_DEVICE", when detects a transfer error in DRP. In the version in this package this function is not supported.
5	DRP Driver *	Processing Completion Callback Function notifies the argument "result" is "R_DK2_ERR_STOPPED", when detects a transfer stopped by calling R_DK2_Unload Function of R_DK2_Inactivate Function. In the version in this package this function is not supported.
6	Driver (USBH)	Full Speed Hub is not supported.

Note 1 Please refer to "RZ/A2M Group DRP Driver User's Manual(R01US0355)" for details of DRP Driver's function.

6. Precautions

The Precautions of this package are shown as follow.

Table 6-1 Precautions

No.	Туре	Description
1	Ethernet	It is not possible to add the TCP/IP protocol stack to a project by using Smart Configurator.
		When using the TCP/IP protocol stack, please use " Ethernet sample program " as a base project.
2	Environment	If it is happened a build error while building the project of this package as it is, the setting of environment may be incorrect. Check following items:
		 Follow section 3 of "RZ/A2M Software Package Quick Start Guide" (R01QS0027) Install e2 studio 2022-07 or later again.
3	Environment	To avoid build error, expand the project to the folder with short full-path.
4	Environment	To avoid build error, expand the project to the folder without multi-byte character.
5	Environment	This package includes elf-formatted boot loader. Therefore, the project to generate the boot loader is not bundled. Following application note includes the boot loader project. To get it, please download from Renesas site:
		RZ/A1LU Group Example of Booting from Serial Flash Memory (R01AN4333)
6	All	The folder location of following drivers has moved to "generate\sc_drivers"(V2.00) from "src\renesas\drivers"(V1.00).
		r_ceu, r_jcu, r_mipi, r_rvapi, and r_vdc Therefore, they are incompatible with the project between V2.00 and V1.00.
7	All	Since V4.00, the folder structure of the project using FreeRTOS has been changed to follow Amazon FreeRTOS.
		Therefore, they are incompatible with the project between V4.00 and V3.01.
8	File System	In the case that both USBH MSC and SD is used, File system is connected to USB MSC.
9	File System	src\fatfs\documents.zip includes *.c files. If you unzipped the zip file, exclude the documents\res from your build.
10	File System	Long file name support is disabled. For details, refer to the following files in the sample project. src\fatfs\documents.zip
11	OS Abstraction	Supported the virtual console of e2 studio. For more detail, please refer "RZ/A2M Software Package Quick Start Guide"(R01QS0027) bundled in this package.
12	DRP Driver	Supported the problem that the processing completion callback function may be called multiple times in Ver.0.94 (problem before Ver.0.93).



7. Used open source software and licenses

Open source software used in this package and license of them are shown as following:

- newlib is used under the license described in following site:
 - https://www.sourceware.org/newlib/COPYING.NEWLIB
- FreeRTOS[™] is a trade mark of Amazon Web Services, Inc.
- FreeRTOS is used under MIT license described in following site:
 - https://www.freertos.org/a00114.html
 - https://github.com/aws/amazon-freertos/blob/master/LICENSE
 - https://aws.amazon.com/freertos/faqs/
- FatFs is used under the license described in following site:
 - http://elm-chan.org/fsw/ff/doc/appnote.html#license

SD Host/Ancillary Product License Agreement (SD HALA) is required to develop SD host-related products. Refer https://www.sdcard.org/developers/licensing/ for detail:



Revision History

		Description	1
Rev.	Date	Page	Summary
1.00	Oct. 4, 2018	-	First Edition issued
2.00	Dec 28, 2018	P2, 3 ,5	Added an application that is included in the package
			Sprite Engine sample
			I2C Bus Interface EEPROM Read/Write Example
			DRP basic sample program
			Ethernet sample program
3.00	Apr. 15, 2019	P2, 3, 7, 9	Added an application that is included in the package
			ADC Sample Application
			SCIFA using DMAC Sample Application
			Example of Low power mode
			SDHI FAT Sample Application
			USBH MSC FAT Sample Application
			USBH HID Sample Application
		P11	Added the following restriction about USBH:
			Full Speed Hub is not supported.
		P12	Added the following precaution about File System:
			 In the case that both USBH MSC and SD is used, File system is connected to USB MSC.
		P12	Added precautions about TES Guiliani.
		P13	Added section 7, Used open source software and licenses.
3.01	Apr. 25, 2019	-	Fixed building issue of Example of initialization.
4.00	Jun. 07, 2019	P3, 7, 9	Added an application that is included in the package
			DRP Dynamic Loading Application3
		P7, 9	All projects are packed to zip format.
		P10, 12	The folder structure of the project using FreeRTOS was
			changed to follow Amazon FreeRTOS.
5.00	Sep. 30, 2019	P4, 6, 9	Added RZ/A2M Group SDHI FAT Sample Application
			(OS-less)
		P4, 6, 9	Added RZ/A2M Group ADC Sample Application (OS-less)
		P4, 6, 9	Added RZ/A2M Group USB Function CDC Sample Application
		P4, 6, 9	Added RZ/A2M Group Pmod ESP32 Wi-Fi Sample Application
		P9, 10	Modified PDF file names.
			Added the html file describes the link to the bundled
			documents.
		P12	Added the precaution about Low Power Mode.
6.00	Dec. 17, 2019	P4, 6, 8	Added an application that is included in the package
			RTC Counter Sample Program
			USBH MSC FAT Sample Application (OS-less)
		- DO	USB Function CDC Sample Application (OS-less)
		P9	Change folder structure
7.00	Mar 24 2020	P12	Removed the precaution about Low Power Mode.
7.00	Mar. 31, 2020	P4, 6, 9	Added RZ/A2M Group GPT-PWM Sample Application
		P4, 6, 9	Added RZ/A2M Group Firmware Update Sample Application
0.00	lum 20, 0000	P4, 6, 9	Added RZ/A2M Group Touch Panel Sample Application
8.00	Jun.30, 2020	P4, 6, 9	Added RZ/A2M Group Simple ISP Sample Application
		P12	Added the precaution about virtual console.
0.40	0.0000	D4 0 0	Added the precaution about DRP driver.
8.10	Sep.30, 2020	P4, 6, 9	Added RZ/A2M Group SSIF Sample Application
8.20	Apr.20,2021	P8,9,10,11	Update the version of the included document

Description		Descript	on	
Rev.	Date	Page	Summary	
8.30	Jan.20,2022	P8,9	Update the version of the included document	
			Update the FreeRTOS version to V10.4.3-LTS-Patch-1	
8.40	Jul.20.2022	-	Change library related build options	
8.50	Jan.20.2023	-	Added SPI Sample.	
			Modified Critical Section related functions in OS abstraction	
			to support IRQ handler.	
			Modified SCIFA files to change the return value when	
			transferring 0 bytes.	
			Modified GPIO macro value.	
			Update some smart configurator component files.	
8.60	Sep.29.2023	-	Updated Pmod ESP32 Wi-Fi Sample program to delete	
			buffered password data after using it.	
8.70	Apr.22.2024	-	Changed e2 studio version to 2024-04.	
			Changed toolchain to Arm GNU Toolchain 12.2.Rel1.	
			Update the FreeRTOS version to V10.6.1.	

General Precautions in the Handling of Microprocessing Unit and Microcontroller Unit Products

The following usage notes are applicable to all Microprocessing unit and Microcontroller unit products from Renesas. For detailed usage notes on the products covered by this document, refer to the relevant sections of the document as well as any technical updates that have been issued for the products.

1. Precaution against Electrostatic Discharge (ESD)

A strong electrical field, when exposed to a CMOS device, can cause destruction of the gate oxide and ultimately degrade the device operation. Steps must be taken to stop the generation of static electricity as much as possible, and quickly dissipate it when it occurs. Environmental control must be adequate. When it is dry, a humidifier should be used. This is recommended to avoid using insulators that can easily build up static electricity. Semiconductor devices must be stored and transported in an anti-static container, static shielding bag or conductive material. All test and measurement tools including work benches and floors must be grounded. The operator must also be grounded using a wrist strap. Semiconductor devices must not be touched with bare hands. Similar precautions must be taken for printed circuit boards with mounted semiconductor devices.

2. Processing at power-on

The state of the product is undefined at the time when power is supplied. The states of internal circuits in the LSI are indeterminate and the states of register settings and pins are undefined at the time when power is supplied. In a finished product where the reset signal is applied to the external reset pin, the states of pins are not guaranteed from the time when power is supplied until the reset process is completed. In a similar way, the states of pins in a product that is reset by an on-chip power-on reset function are not guaranteed from the time when power is supplied until the power reaches the level at which resetting is specified.

3. Input of signal during power-off state

Do not input signals or an I/O pull-up power supply while the device is powered off. The current injection that results from input of such a signal or I/O pull-up power supply may cause malfunction and the abnormal current that passes in the device at this time may cause degradation of internal elements. Follow the guideline for input signal during power-off state as described in your product documentation.

4. Handling of unused pins

Handle unused pins in accordance with the directions given under handling of unused pins in the manual. The input pins of CMOS products are generally in the high-impedance state. In operation with an unused pin in the open-circuit state, extra electromagnetic noise is induced in the vicinity of the LSI, an associated shoot-through current flows internally, and malfunctions occur due to the false recognition of the pin state as an input signal become possible.

5. Clock signals

After applying a reset, only release the reset line after the operating clock signal becomes stable. When switching the clock signal during program execution, wait until the target clock signal is stabilized. When the clock signal is generated with an external resonator or from an external oscillator during a reset, ensure that the reset line is only released after full stabilization of the clock signal. Additionally, when switching to a clock signal produced with an external resonator or by an external oscillator while program execution is in progress, wait until the target clock signal is stable.

6. Voltage application waveform at input pin

Waveform distortion due to input noise or a reflected wave may cause malfunction. If the input of the CMOS device stays in the area between V_{IL} (Max.) and V_{IH} (Min.) due to noise, for example, the device may malfunction. Take care to prevent chattering noise from entering the device when the input level is fixed, and also in the transition period when the input level passes through the area between V_{IL} (Max.) and V_{IH} (Min.).

7. Prohibition of access to reserved addresses

Access to reserved addresses is prohibited. The reserved addresses are provided for possible future expansion of functions. Do not access these addresses as the correct operation of the LSI is not guaranteed.

8. Differences between products

Before changing from one product to another, for example to a product with a different part number, confirm that the change will not lead to problems. The characteristics of a microprocessing unit or microcontroller unit products in the same group but having a different part number might differ in terms of internal memory capacity, layout pattern, and other factors, which can affect the ranges of electrical characteristics, such as characteristic values, operating margins, immunity to noise, and amount of radiated noise. When changing to a product with a different part number, implement a system-evaluation test for the given product.

Notice

- 1. Descriptions of circuits, software and other related information in this document are provided only to illustrate the operation of semiconductor products and application examples. You are fully responsible for the incorporation or any other use of the circuits, software, and information in the design of your product or system. Renesas Electronics disclaims any and all liability for any losses and damages incurred by you or third parties arising from the use of these circuits, software, or information.
- 2. Renesas Electronics hereby expressly disclaims any warranties against and liability for infringement or any other claims involving patents, copyrights, or other intellectual property rights of third parties, by or arising from the use of Renesas Electronics products or technical information described in this document, including but not limited to, the product data, drawings, charts, programs, algorithms, and application examples.
- 3. No license, express, implied or otherwise, is granted hereby under any patents, copyrights or other intellectual property rights of Renesas Electronics or others
- 4. You shall be responsible for determining what licenses are required from any third parties, and obtaining such licenses for the lawful import, export, manufacture, sales, utilization, distribution or other disposal of any products incorporating Renesas Electronics products, if required.
- 5. You shall not alter, modify, copy, or reverse engineer any Renesas Electronics product, whether in whole or in part. Renesas Electronics disclaims any and all liability for any losses or damages incurred by you or third parties arising from such alteration, modification, copying or reverse engineering.
- 6. Renesas Electronics products are classified according to the following two quality grades: "Standard" and "High Quality". The intended applications for each Renesas Electronics product depends on the product's quality grade, as indicated below.
 - "Standard": Computers; office equipment; communications equipment; test and measurement equipment; audio and visual equipment; home electronic appliances; machine tools; personal electronic equipment; industrial robots; etc.
 - "High Quality": Transportation equipment (automobiles, trains, ships, etc.); traffic control (traffic lights); large-scale communication equipment; key financial terminal systems; safety control equipment; etc.

Unless expressly designated as a high reliability product or a product for harsh environments in a Renesas Electronics data sheet or other Renesas Electronics document, Renesas Electronics products are not intended or authorized for use in products or systems that may pose a direct threat to human life or bodily injury (artificial life support devices or systems; surgical implantations; etc.), or may cause serious property damage (space system; undersea repeaters; nuclear power control systems; aircraft control systems; key plant systems; military equipment; etc.). Renesas Electronics disclaims any and all liability for any damages or losses incurred by you or any third parties arising from the use of any Renesas Electronics product that is inconsistent with any Renesas Electronics data sheet, user's manual or other Renesas Electronics document.

- 7. No semiconductor product is absolutely secure. Notwithstanding any security measures or features that may be implemented in Renesas Electronics hardware or software products, Renesas Electronics shall have absolutely no liability arising out of any vulnerability or security breach, including but not limited to any unauthorized access to or use of a Renesas Electronics product or a system that uses a Renesas Electronics product. RENESAS ELECTRONICS DOES NOT WARRANT OR GUARANTEE THAT RENESAS ELECTRONICS PRODUCTS, OR ANY SYSTEMS CREATED USING RENESAS ELECTRONICS PRODUCTS WILL BE INVULNERABLE OR FREE FROM CORRUPTION, ATTACK, VIRUSES, INTERFERENCE, HACKING, DATA LOSS OR THEFT, OR OTHER SECURITY INTRUSION ("Vulnerability Issues"). RENESAS ELECTRONICS DISCLAIMS ANY AND ALL RESPONSIBILITY OR LIABILITY ARISING FROM OR RELATED TO ANY VULNERABILITY ISSUES. FURTHERMORE, TO THE EXTENT PERMITTED BY APPLICABLE LAW, RENESAS ELECTRONICS DISCLAIMS ANY AND ALL WARRANTIES, EXPRESS OR IMPLIED, WITH RESPECT TO THIS DOCUMENT AND ANY RELATED OR ACCOMPANYING SOFTWARE OR HARDWARE, INCLUDING BUT NOT LIMITED TO THE IMPLIED WARRANTIES OF MERCHANTABILITY, OR FITNESS FOR A PARTICULAR PURPOSE.
- 8. When using Renesas Electronics products, refer to the latest product information (data sheets, user's manuals, application notes, "General Notes for Handling and Using Semiconductor Devices" in the reliability handbook, etc.), and ensure that usage conditions are within the ranges specified by Renesas Electronics with respect to maximum ratings, operating power supply voltage range, heat dissipation characteristics, installation, etc. Renesas Electronics disclaims any and all liability for any malfunctions, failure or accident arising out of the use of Renesas Electronics products outside of such specified ranges.
- 9. Although Renesas Electronics endeavors to improve the quality and reliability of Renesas Electronics products, semiconductor products have specific characteristics, such as the occurrence of failure at a certain rate and malfunctions under certain use conditions. Unless designated as a high reliability product or a product for harsh environments in a Renesas Electronics data sheet or other Renesas Electronics document, Renesas Electronics products are not subject to radiation resistance design. You are responsible for implementing safety measures to guard against the possibility of bodily injury, injury or damage caused by fire, and/or danger to the public in the event of a failure or malfunction of Renesas Electronics products, such as safety design for hardware and software, including but not limited to redundancy, fire control and malfunction prevention, appropriate treatment for aging degradation or any other appropriate measures. Because the evaluation of microcomputer software alone is very difficult and impractical, you are responsible for evaluating the safety of the final products or systems manufactured by you.
- 10. Please contact a Renesas Electronics sales office for details as to environmental matters such as the environmental compatibility of each Renesas Electronics product. You are responsible for carefully and sufficiently investigating applicable laws and regulations that regulate the inclusion or use of controlled substances, including without limitation, the EU RoHS Directive, and using Renesas Electronics products in compliance with all these applicable laws and regulations. Renesas Electronics disclaims any and all liability for damages or losses occurring as a result of your noncompliance with applicable laws and regulations.
- 11. Renesas Electronics products and technologies shall not be used for or incorporated into any products or systems whose manufacture, use, or sale is prohibited under any applicable domestic or foreign laws or regulations. You shall comply with any applicable export control laws and regulations promulgated and administered by the governments of any countries asserting jurisdiction over the parties or transactions.
- 12. It is the responsibility of the buyer or distributor of Renesas Electronics products, or any other party who distributes, disposes of, or otherwise sells or transfers the product to a third party, to notify such third party in advance of the contents and conditions set forth in this document.
- 13. This document shall not be reprinted, reproduced or duplicated in any form, in whole or in part, without prior written consent of Renesas Electronics.
- 14. Please contact a Renesas Electronics sales office if you have any questions regarding the information contained in this document or Renesas Electronics products.
- (Note1) "Renesas Electronics" as used in this document means Renesas Electronics Corporation and also includes its directly or indirectly controlled subsidiaries.
- (Note2) "Renesas Electronics product(s)" means any product developed or manufactured by or for Renesas Electronics.

(Rev.5.0-1 October 2020)

Corporate Headquarters

TOYOSU FORESIA, 3-2-24 Toyosu, Koto-ku, Tokyo 135-0061, Japan www.renesas.com

Trademarks

Renesas and the Renesas logo are trademarks of Renesas Electronics Corporation. All trademarks and registered trademarks are the property of their respective owners.

Contact information

For further information on a product, technology, the most up-to-date version of a document, or your nearest sales office, please visit: www.renesas.com/contact/.