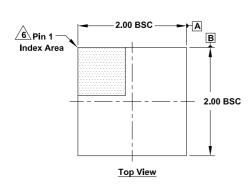
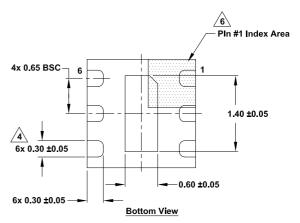
Plastic Packages for Integrated Circuits

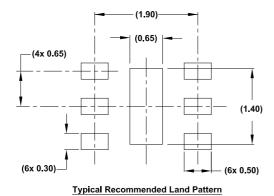
Package Outline Drawing

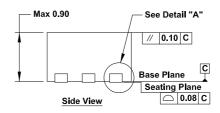
I 6.2x2

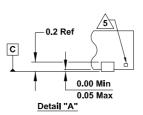
6 Lead 2x2 Dual Flat No-lead Plastic Package (DFN) Rev 0, 2/2021











Notes:

- Dimensions are in millimeters.
 Dimensions in () for reference only.
- 2. Dimensioning and tolerancing conform to ASME Y14.5m-1994.
- 3. Unless otherwise specified, tolerance: Decimal ±0.05
- <u>A</u> Dimension applies to the metallized terminal and is measured between 0.15mm and 0.30mm from the terminal tip.
- 5 Tie bar shown (if present) is a non-functional feature
- The configuration of the pin #1 identifier is optional, but must be located within the zone indicated. The pin #1 identifier is either a mold or mark feature.