

RA2E1 Group

Evaluation Kit for RA2E1 Microcontroller Group EK-RA2E1 v1 Errata

Renesas RA Family RA2 Series

All information contained in these materials, including products and product specifications, represents information on the product at the time of publication and is subject to change by Renesas Electronics Corp. without notice. Please review the latest information published by Renesas Electronics Corp. through various means, including the Renesas Electronics Corp. website (http://www.renesas.com).

rrata

Renesas Electronics www.renesas.com

Rev.2.00 Oct 2021

Notice

- Descriptions of circuits, software and other related information in this document are provided only to illustrate the operation of semiconductor products and application examples. You are fully responsible for the incorporation or any other use of the circuits, software, and information in the design of your product or system. Renesas Electronics disclaims any and all liability for any losses and damages incurred by you or third parties arising from the use of these circuits, software, or information.
- Renesas Electronics hereby expressly disclaims any warranties against and liability for infringement or any other claims involving patents, copyrights, or other intellectual property rights of third parties, by or arising from the use of Renesas Electronics products or technical information described in this document, including but not limited to, the product data, drawings, charts, programs, algorithms, and application examples.
- 3. No license, express, implied or otherwise, is granted hereby under any patents, copyrights or other intellectual property rights of Renesas Electronics or others.
- 4. You shall be responsible for determining what licenses are required from any third parties, and obtaining such licenses for the lawful import, export, manufacture, sales, utilization, distribution or other disposal of any products incorporating Renesas Electronics products, if required.
- 5. You shall not alter, modify, copy, or reverse engineer any Renesas Electronics product, whether in whole or in part. Renesas Electronics disclaims any and all liability for any losses or damages incurred by you or third parties arising from such alteration, modification, copying or reverse engineering.
- Renesas Electronics products are classified according to the following two quality grades: "Standard" and "High Quality". The intended applications for each Renesas Electronics product depends on the product's quality grade, as indicated below.
 "Standard": Computers; office equipment; communications equipment; test and measurement equipment; audio and visual equipment; home
 - "Standard": Computers; office equipment; communications equipment; test and measurement equipment; audio and visual equipment; home electronic appliances; machine tools; personal electronic equipment; industrial robots; etc.

"High Quality": Transportation equipment (automobiles, trains, ships, etc.); traffic control (traffic lights); large-scale communication equipment; key financial terminal systems; safety control equipment; etc.

Unless expressly designated as a high reliability product or a product for harsh environments in a Renesas Electronics data sheet or other Renesas Electronics document, Renesas Electronics products are not intended or authorized for use in products or systems that may pose a direct threat to human life or bodily injury (artificial life support devices or systems; surgical implantations; etc.), or may cause serious property damage (space system; undersea repeaters; nuclear power control systems; aircraft control systems; key plant systems; military equipment; etc.). Renesas Electronics disclaims any and all liability for any damages or losses incurred by you or any third parties arising from the use of any Renesas Electronics product that is inconsistent with any Renesas Electronics data sheet, user's manual or other Renesas Electronics document.

- 7. No semiconductor product is absolutely secure. Notwithstanding any security measures or features that may be implemented in Renesas Electronics hardware or software products, Renesas Electronics shall have absolutely no liability arising out of any vulnerability or security breach, including but not limited to any unauthorized access to or use of a Renesas Electronics product or a system that uses a Renesas Electronics product. RENESAS ELECTRONICS DOES NOT WARRANT OR GUARANTEE THAT RENESAS ELECTRONICS PRODUCTS, OR ANY SYSTEMS CREATED USING RENESAS ELECTRONICS PRODUCTS WILL BE INVULNERABLE OR FREE FROM CORRUPTION, ATTACK, VIRUSES, INTERFERENCE, HACKING, DATA LOSS OR THEFT, OR OTHER SECURITY INTRUSION ("Vulnerability Issues"). RENESAS ELECTRONICS DISCLAIMS ANY AND ALL RESPONSIBILITY OR LIABILITY ARISING FROM OR RELATED TO ANY VULNERABILITY ISSUES. FURTHERMORE, TO THE EXTENT PERMITTED BY APPLICABLE LAW, RENESAS ELECTRONICS DISCLAIMS ANY AND ALL WARRANTIES, EXPRESS OR IMPLIED, WITH RESPECT TO THIS DOCUMENT AND ANY RELATED OR ACCOMPANYING SOFTWARE OR HARDWARE, INCLUDING BUT NOT LIMITED TO THE IMPLIED WARRANTIES OF MERCHANTABILITY, OR FITNESS FOR A PARTICULAR PURPOSE.
- 8. When using Renesas Electronics products, refer to the latest product information (data sheets, user's manuals, application notes, "General Notes for Handling and Using Semiconductor Devices" in the reliability handbook, etc.), and ensure that usage conditions are within the ranges specified by Renesas Electronics with respect to maximum ratings, operating power supply voltage range, heat dissipation characteristics, installation, etc. Renesas Electronics disclaims any and all liability for any malfunctions, failure or accident arising out of the use of Renesas Electronics products outside of such specified ranges.
- 9. Although Renesas Electronics endeavors to improve the quality and reliability of Renesas Electronics products, semiconductor products have specific characteristics, such as the occurrence of failure at a certain rate and malfunctions under certain use conditions. Unless designated as a high reliability product or a product for harsh environments in a Renesas Electronics data sheet or other Renesas Electronics document, Renesas Electronics products are not subject to radiation resistance design. You are responsible for implementing safety measures to guard against the possibility of bodily injury or damage caused by fire, and/or danger to the public in the event of a failure or malfunction of Renesas Electronics products, such as safety design for hardware and software, including but not limited to redundancy, fire control and malfunction prevention, appropriate treatment for aging degradation or any other appropriate measures. Because the evaluation of microcomputer software alone is very difficult and impractical, you are responsible for evaluating the safety of the final products or systems manufactured by you.
- 10. Please contact a Renesas Electronics sales office for details as to environmental matters such as the environmental compatibility of each Renesas Electronics product. You are responsible for carefully and sufficiently investigating applicable laws and regulations that regulate the inclusion or use of controlled substances, including without limitation, the EU RoHS Directive, and using Renesas Electronics products in compliance with all these applicable laws and regulations. Renesas Electronics disclaims any and all liability for damages or losses occurring as a result of your noncompliance with applicable laws and regulations.
- 11. Renesas Electronics products and technologies shall not be used for or incorporated into any products or systems whose manufacture, use, or sale is prohibited under any applicable domestic or foreign laws or regulations. You shall comply with any applicable export control laws and regulations promulgated and administered by the governments of any countries asserting jurisdiction over the parties or transactions.
- 12. It is the responsibility of the buyer or distributor of Renesas Electronics products, or any other party who distributes, disposes of, or otherwise sells or transfers the product to a third party, to notify such third party in advance of the contents and conditions set forth in this document.
- This document shall not be reprinted, reproduced or duplicated in any form, in whole or in part, without prior written consent of Renesas Electronics.
 Please contact a Renesas Electronics sales office if you have any questions regarding the information contained in this document or Renesas Electronics products.
- (Note1) "Renesas Electronics" as used in this document means Renesas Electronics Corporation and also includes its directly or indirectly controlled subsidiaries.
- (Note2) "Renesas Electronics product(s)" means any product developed or manufactured by or for Renesas Electronics.

(Rev.5.0-1 October 2020)

Corporate Headquarters

TOYOSU FORESIA, 3-2-24 Toyosu, Koto-ku, Tokyo 135-0061, Japan www.renesas.com

Trademarks

Renesas and the Renesas logo are trademarks of Renesas Electronics Corporation. All trademarks and registered trademarks are the property of their respective owners.

Contact information

For further information on a product, technology, the most up-to-date version of a document, or your nearest sales office, please visit: www.renesas.com/contact/.

Renesas EK-RA2E1 Disclaimer

By using this EK-RA2E1, the User accepts the following terms, which are in addition to, and control in the event of disagreement, with Renesas' General Terms and Conditions available at https://www.renesas.com/en-us/legal/disclaimer.html.

The EK-RA2E1 is not guaranteed to be error free, and the entire risk as to the results and performance of the EK-RA2E1 is assumed by the User. The EK-RA2E1 is provided by Renesas on an "as is" basis without warranty of any kind whether express or implied, including but not limited to the implied warranties of good workmanship, fitness for a particular purpose, title, merchantability, and non-infringement of intellectual property rights. Renesas expressly disclaims any implied warranty.

Renesas does not consider the EK-RA2E1 to be a finished product and therefore the EK-RA2E1 may not comply with some requirements applicable to finished products, including, but not limited to recycling, restricted substances and electromagnetic compatibility regulations. Refer to Certifications section, for information about certifications and compliance information for the EK-RA2E1. It is the kit User's responsibility to make sure the kit meets any local requirements applicable to their region.

Renesas or its affiliates shall in no event be liable for any loss of profit, loss of data, loss of contract, loss of business, damage to reputation or goodwill, any economic loss, any reprogramming or recall costs (whether the foregoing losses are direct or indirect) nor shall Renesas or its affiliates be liable for any other direct or indirect special, incidental or consequential damages arising out of or in relation to the use of this EK-RA2E1, even if Renesas or its affiliates have been advised of the possibility of such damages.

Renesas has used reasonable care in preparing the information included in this document, but Renesas does not warrant that such information is error free nor does Renesas guarantee an exact match for every application or parameter to part numbers designated by other vendors listed herein. The information provided in this document is intended solely to enable the use of Renesas products. No express or implied license to any intellectual property right is granted by this document or in connection with the sale of Renesas products. Renesas reserves the right to make changes to specifications and product descriptions at any time without notice. Renesas assumes no liability for any damages incurred by you resulting from errors in or omissions from the information included herein. Renesas cannot verify, and assumes no liability for, the accuracy of information available on another company's website.

Precautions

This Evaluation Kit is only intended for use in a laboratory environment under ambient temperature and humidity conditions. A safe separation distance should be used between this and any sensitive equipment. Its use outside the laboratory, classroom, study area, or similar such area invalidates conformity with the protection requirements of the Electromagnetic Compatibility Directive and could lead to prosecution.

The product generates, uses, and can radiate radio frequency energy and may cause harmful interference to radio communications. There is no guarantee that interference will not occur in a particular installation. If this equipment causes harmful interference to radio or television reception, which can be determined by turning the equipment off or on, you are encouraged to try to correct the interference by one or more of the following measures:

- Ensure attached cables do not lie across the equipment.
- Reorient the receiving antenna.
- Increase the distance between the equipment and the receiver.
- Connect the equipment into an outlet on a circuit different from that which the receiver is connected.
- · Power down the equipment when not in use.
- Consult the dealer or an experienced radio/TV technician for help.
- Note: It is recommended that wherever possible shielded interface cables are used.

The product is potentially susceptible to certain EMC phenomena. To mitigate against them it is recommended that the following measures be undertaken:

- The user is advised that mobile phones should not be used within 10 m of the product when in use.
- The user is advised to take ESD precautions when handling the equipment.

The Evaluation Kit does not represent an ideal reference design for an end product and does not fulfill the regulatory standards for an end product.



Renesas RA Family

EK-RA2E1 v1

Contents

1.	Introduction5
2.	Known Issues and Exceptions
2.1	MCU Unique ID Factory Programming Error5
2.1.1	Description5
2.1.2	2 Corrective Action
2.1.3	Kits Affected
2.2	MCU Unique ID Leading Zeros
2.2.1	Description5
2.2.2	2 Corrective Action
2.2.3	Kits Affected5
2.3	VCL Capacitor C186
2.3.1	Description6
2.3.2	2 Corrective Action
2.3.3	Kits Affected6
2.4	MCU Pin Header J2 Silkscreen
2.4.1	Description7
2.4.2	2 Corrective Action
2.4.3	Kits Affected7
3.	Appendix – Kit Identification
3.1	Kit Version8
3.2	Serial Number
4.	Website and Support9
Revi	ision History10

Figures

Figure 1.	MCU UID Leading Zero Not Displayed	5
Figure 2.	MCU VCL Pin Capacitor Incorrect Value	6
Figure 3.	MCU Pin Header J2 Pin 8 Silkscreen Error	7
Figure 4.	Identification of the Kit Version Number on the EK-RA2E1 Kit Packaging	8
Figure 5.	Identification of the Kit Version Number on the EK-RA2E1 Board	8
Figure 6.	Identification of the Serial Number on the EK-RA2E1 Kit Packaging	8
Figure 7.	Identification of the Serial Number on the EK-RA2E1 Board	8

1. Introduction

This Errata describes the known issues and exceptions to the functional specifications for the EK-RA2E1 v1, Evaluation Kit for the RA2E1 MCU Group. For additional information on the kit, see the EK-RA2E1 v1 user's manual.

2. Known Issues and Exceptions

2.1 MCU Unique ID Factory Programming Error

2.1.1 Description

The Flash memory register UIDRn is a read-only register that stores a 16-byte ID code (Unique ID, UID) for identifying the individual MCU. Due to a device factory programming error the MCU on affected boards does not report a correct UID.

For the same reason the AES function also does not work. Affected devices are marked 012AZ00 or 032AZ00.

2.1.2 Corrective Action

None. MCU has been correctly programmed at the factory on later builds of the board.

2.1.3 Kits Affected

Version : 1 Serial number : 214505 to 214604

2.2 MCU Unique ID Leading Zeros

2.2.1 Description

The Flash memory register UIDRn is a read-only register that stores a 16-byte ID code (Unique ID, UID) for identifying the individual MCU.

In certain cases the Quick Start Software programmed into the board may incorrectly display the device UID.

The UID is displayed in 'Kit Information' as a series of 4-byte values *bbbb-bbbb-bbbb-bbbb* as can be seen in the example below. If any single byte is of the form '0000nnnn', that is, has a leading zero, it will not be displayed.

Figure 1. MCU UID Leading Zero Not Displayed

2.2.2 Corrective Action

The Quick Start Software programmed into later boards has been updated to show the correct device UID. The latest sample software can be downloaded from

https://github.com/renesas/ra-fsp-examples/tree/master/example_projects

2.2.3 Kits Affected

Version	: 1
Serial number	: 218097 to 218496



2.3 VCL Capacitor C18

2.3.1 Description

The VCL pin is used for stabilization of the MCU's internal operating voltage. The RA2E1 MCU hardware manual specifies that the VCL pin be connected to VSS using a 4.7 μ F multilayer ceramic capacitor placed physically close to the pin. In earlier builds of the EK-RA2E1 board this capacitor (C18) has an incorrect value of 0.1 μ F (100 nF).

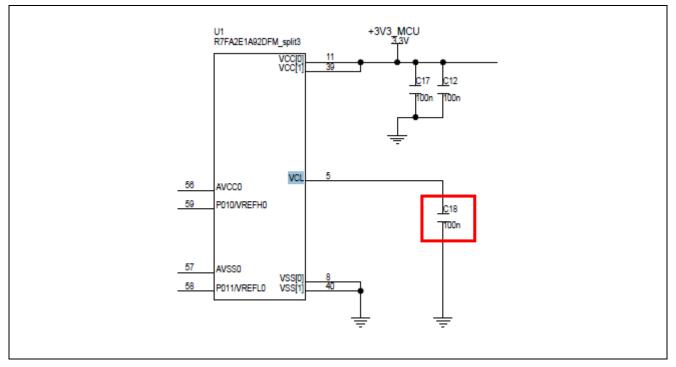


Figure 2. MCU VCL Pin Capacitor Incorrect Value

2.3.2 Corrective Action

It is recommended that you replace this capacitor with one with the correct value and type if mis-operation occurs when switching between low power and full power modes.

2.3.3 Kits Affected

Version : 1

Serial number : 214505 to 214604, 218097 to 218496, 220949 to 221348, 222178 to 222777



2.4 MCU Pin Header J2 Silkscreen

2.4.1 Description

The MCU Pin Header J2 has an incorrect label for pin 8. This is identified as P406 when it should be P408. The schematic is correct.

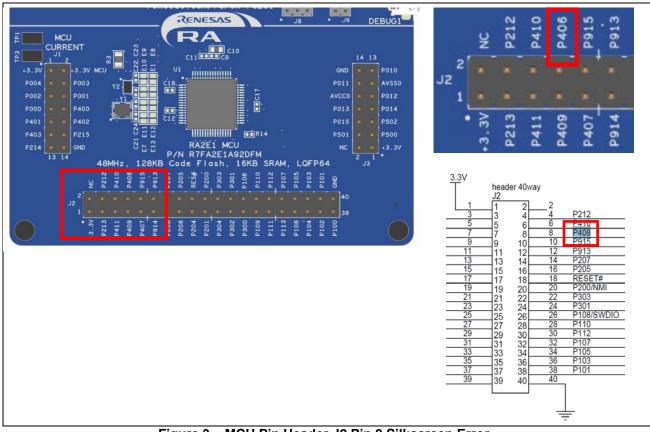


Figure 3. MCU Pin Header J2 Pin 8 Silkscreen Error

2.4.2 Corrective Action

None. The silkscreen has been corrected to show the correct pin identification on later builds of the board.

2.4.3 Kits Affected

 Version
 : 1

 Serial number
 : 214505 to 214604, 218097 to 218496, 220949 to 221348, 222178 to 222777



3. Appendix – Kit Identification

3.1 Kit Version

The kit version can be found on the EK-RA2E1 kit packaging and EK-RA2E1 board as described in this section. The kit version is the last digit in the orderable part number as shown in the second box in Figure 2. In the example below, the kit version number is "1" as shown in both Figure 2 and Figure 3.



Figure 4. Identification of the Kit Version Number on the EK-RA2E1 Kit Packaging



Figure 5. Identification of the Kit Version Number on the EK-RA2E1 Board

3.2 Serial Number

In addition to the kit version number, the kit serial number is used to uniquely identify a kit.

The serial number is located on the packaging label identified as S.LOT and on the bar code sticker on the back/bottom side of EK-RA2E1 board. In the example in Figure 4 and Figure 5, the serial number is "218279."




Figure 6. Identification of the Serial Number on the EK-RA2E1 Kit Packaging



Figure 7. Identification of the Serial Number on the EK-RA2E1 Board



4. Website and Support

Visit the following URLs to learn about the kit and the RA family of microcontrollers, download tools and documentation, and get support.

EK-RA2E1 Resources RA Product Information RA Product Support Forum Renesas Support renesas.com/ra/ek-ra2e1 renesas.com/ra renesas.com/ra/forum renesas.com/support



Revision History

		Descript	Description		
Rev.	Date	Page	Summary		
1.00	Jan.12.21	—	Initial release		
2.00	Oct.04.21	6, 7	Inclusions for VCL Capacitor C18 and silkscreen P408.		



EK-RA2E1 v1 - Errata

Publication Date: Oct.04.21

Published by: Renesas Electronics Corporation

EK-RA2E1 v1 - Errata

