Old Company Name in Catalogs and Other Documents

On April 1st, 2010, NEC Electronics Corporation merged with Renesas Technology Corporation, and Renesas Electronics Corporation took over all the business of both companies. Therefore, although the old company name remains in this document, it is a valid Renesas Electronics document. We appreciate your understanding.

Renesas Electronics website: http://www.renesas.com

April 1st, 2010 Renesas Electronics Corporation

Issued by: Renesas Electronics Corporation (http://www.renesas.com)

Send any inquiries to http://www.renesas.com/inquiry.



Notice

- 1. All information included in this document is current as of the date this document is issued. Such information, however, is subject to change without any prior notice. Before purchasing or using any Renesas Electronics products listed herein, please confirm the latest product information with a Renesas Electronics sales office. Also, please pay regular and careful attention to additional and different information to be disclosed by Renesas Electronics such as that disclosed through our website.
- Renesas Electronics does not assume any liability for infringement of patents, copyrights, or other intellectual property rights
 of third parties by or arising from the use of Renesas Electronics products or technical information described in this document.
 No license, express, implied or otherwise, is granted hereby under any patents, copyrights or other intellectual property rights
 of Renesas Electronics or others.
- 3. You should not alter, modify, copy, or otherwise misappropriate any Renesas Electronics product, whether in whole or in part.
- 4. Descriptions of circuits, software and other related information in this document are provided only to illustrate the operation of semiconductor products and application examples. You are fully responsible for the incorporation of these circuits, software, and information in the design of your equipment. Renesas Electronics assumes no responsibility for any losses incurred by you or third parties arising from the use of these circuits, software, or information.
- 5. When exporting the products or technology described in this document, you should comply with the applicable export control laws and regulations and follow the procedures required by such laws and regulations. You should not use Renesas Electronics products or the technology described in this document for any purpose relating to military applications or use by the military, including but not limited to the development of weapons of mass destruction. Renesas Electronics products and technology may not be used for or incorporated into any products or systems whose manufacture, use, or sale is prohibited under any applicable domestic or foreign laws or regulations.
- 6. Renesas Electronics has used reasonable care in preparing the information included in this document, but Renesas Electronics does not warrant that such information is error free. Renesas Electronics assumes no liability whatsoever for any damages incurred by you resulting from errors in or omissions from the information included herein.
- 7. Renesas Electronics products are classified according to the following three quality grades: "Standard", "High Quality", and "Specific". The recommended applications for each Renesas Electronics product depends on the product's quality grade, as indicated below. You must check the quality grade of each Renesas Electronics product before using it in a particular application. You may not use any Renesas Electronics product for any application categorized as "Specific" without the prior written consent of Renesas Electronics. Further, you may not use any Renesas Electronics product for any application for which it is not intended without the prior written consent of Renesas Electronics. Renesas Electronics shall not be in any way liable for any damages or losses incurred by you or third parties arising from the use of any Renesas Electronics product for an application categorized as "Specific" or for which the product is not intended where you have failed to obtain the prior written consent of Renesas Electronics. The quality grade of each Renesas Electronics product is "Standard" unless otherwise expressly specified in a Renesas Electronics data sheets or data books, etc.
 - "Standard": Computers; office equipment; communications equipment; test and measurement equipment; audio and visual equipment; home electronic appliances; machine tools; personal electronic equipment; and industrial robots.
 - "High Quality": Transportation equipment (automobiles, trains, ships, etc.); traffic control systems; anti-disaster systems; anti-crime systems; safety equipment; and medical equipment not specifically designed for life support.
 - "Specific": Aircraft; aerospace equipment; submersible repeaters; nuclear reactor control systems; medical equipment or systems for life support (e.g. artificial life support devices or systems), surgical implantations, or healthcare intervention (e.g. excision, etc.), and any other applications or purposes that pose a direct threat to human life.
- 8. You should use the Renesas Electronics products described in this document within the range specified by Renesas Electronics, especially with respect to the maximum rating, operating supply voltage range, movement power voltage range, heat radiation characteristics, installation and other product characteristics. Renesas Electronics shall have no liability for malfunctions or damages arising out of the use of Renesas Electronics products beyond such specified ranges.
- 9. Although Renesas Electronics endeavors to improve the quality and reliability of its products, semiconductor products have specific characteristics such as the occurrence of failure at a certain rate and malfunctions under certain use conditions. Further, Renesas Electronics products are not subject to radiation resistance design. Please be sure to implement safety measures to guard them against the possibility of physical injury, and injury or damage caused by fire in the event of the failure of a Renesas Electronics product, such as safety design for hardware and software including but not limited to redundancy, fire control and malfunction prevention, appropriate treatment for aging degradation or any other appropriate measures. Because the evaluation of microcomputer software alone is very difficult, please evaluate the safety of the final products or system manufactured by you.
- 10. Please contact a Renesas Electronics sales office for details as to environmental matters such as the environmental compatibility of each Renesas Electronics product. Please use Renesas Electronics products in compliance with all applicable laws and regulations that regulate the inclusion or use of controlled substances, including without limitation, the EU RoHS Directive. Renesas Electronics assumes no liability for damages or losses occurring as a result of your noncompliance with applicable laws and regulations.
- 11. This document may not be reproduced or duplicated, in any form, in whole or in part, without prior written consent of Renesas Electronics
- 12. Please contact a Renesas Electronics sales office if you have any questions regarding the information contained in this document or Renesas Electronics products, or if you have any other inquiries.
- (Note 1) "Renesas Electronics" as used in this document means Renesas Electronics Corporation and also includes its majority-owned subsidiaries.
- (Note 2) "Renesas Electronics product(s)" means any product developed or manufactured by or for Renesas Electronics.



M16C/62 Group

Signed 32 Bit Multiplication Library

1. Abstract

This application note describes an operational library of the multiplicant (signed 32 bit) X the multiplication (signed 32 bit) = the product (signed 64 bit) and its usage.

2. Introduction

This application note is applied to the microcomputers as below.

Applicable MCU

- : M16C/62group(M16C/62A,M16C/62P,M16C/62M,M16C/62N,M16C/62T,M3062GF8NFP/GP)
- : M16C/26 group
- : M16C/30 group
- : M16C/30L group
- : M30201 group
- : M30100/M30102 group

This program can also be used when operating other microcomputers within the M16C family, provided they have the same SFR (Special Function Registers) as the M16C/62 microcomputers. However, some functions may have been modified.

Refer to the User's Manual for details. Use functions covered in this Application Note only after careful evaluation.

Content

1.Abstract	1
2.Introduction.	
3.Signed 32-bit multiplication library	2
3.1 Abstract	
3.2 Program specification	2
3.3 Flowchart	
4. Reference	<u>5</u>
5. The example of a reference program	6
Revision history	8
Keep safety first in your circuit designs	9
Notes regarding these materials	



3. Signed 32 Bit Multiplication Library

3.1 Signed 32 Bit Multiplication Library

This program performs a signed 32-bit multiplicand x signed 32-bit multiplier= signed 64 bit product. Table 1 shows library specification.

Table 1 Library specification

Format	long long_int_signed_multiply(multiplier, multiplicand);			
Argument	long multiplier;multiplier			
	long multiplicand;multiplicand			
Return Value	Return calculation result (64 bit) in long long type			
Stack Usage	15 bytes			
ROM Size	106 bytes			
Cycle No.	144 cycle (cycle number when performs 0x80000000 × 0x7fffffff)			
Service	Later than NC30 V.5.00 late			
Condition				

3.2 Program specification

- 1. Native multiplicands and multipliers are converted to positive.
- 2. As shown in Figure 1 of the multiplication method, find partial products ((1)(2)(3) and (4) in the figure) and obtains the final result of multiplication ((5) in the figure) by summing the partial products. The partial products are found by using the instruction for the unsigned multiplication (MULU.W) of two 16-bit binary numbers.
- 3. The product is converted to a negative number if the sign_flag is 1 as is shown in the table 2.

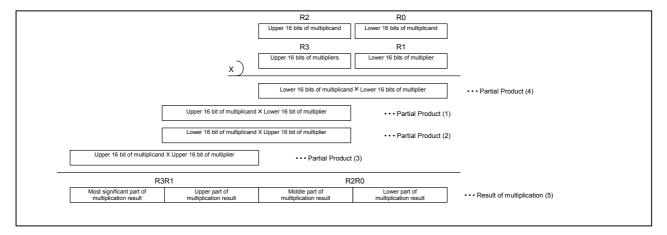


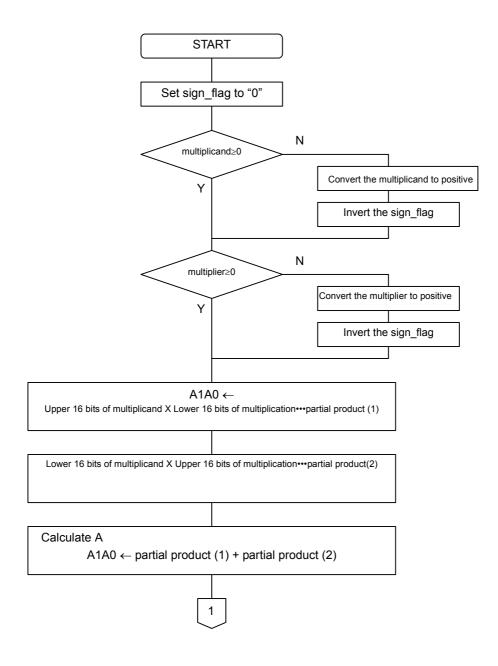
Figure 1. Multiplication method

Table 1. sign_flag (positive: 0; negative: 1)

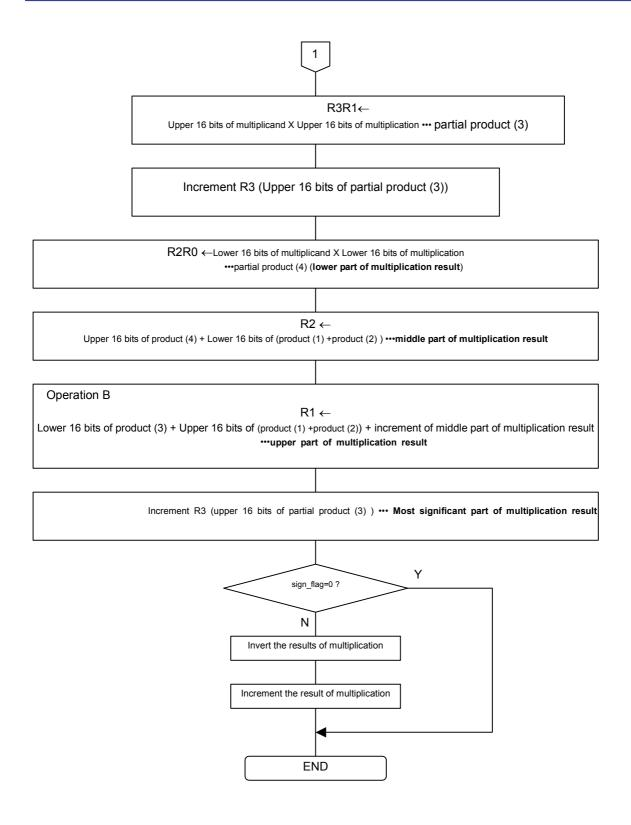
multiplicand	multiplier	product	sign_flag
positive	positive	positive	0
positive	negative	negative	1
negative	positive	negative	1
negative	negative	positive	0



3.3 Flowchart









4. Reference

Renesas Technology Corporation Home Page

http://www.renesas.com/

E-mail Support

E-mail: support apl@renesas.com

Hardware Manual

M16C/62 group (M16C/62P) Hardware Manual Rev.1.20

M16C/62 group (M16C/62P, M16C/62PT) datasheet Rev.2.10

M16C/62 group datasheet Rev.H6

M16C/62(80 pin version) group datasheet Rev.C4

M16C/62A group datasheet Rev.B1

M16C/62A(80 pin version) group datasheet Rev.B

M16C/62M group datasheet Rev.B1

M16C/62M(80 pin version) group datasheet Rev.B

M16C/62N group datasheet Rev.1.1

M16C/62N(80 pin version) group datasheet Rev.1.1

M16C/62T group datasheet Rev.A1

M3062GF8NFP/GP group datasheet Rev.1.1

M16C/30 group datasheet Rev.1.0

M16C/30L group datasheet Rev.1.0

M30201 group datasheet version Rev.E1

M30100/M30102 group datasheet preliminary version Rev.E1

(Use the latest version on the home page: http://www.renesas.com)

User's Manual

M16C/62 Group User's Manual Rev.C4

M16C/62A Group User's Manual Rev.1.0

M30201 Group User's Manual Rev.C

(Use the latest version on the home page: http://www.renesas.com)



5. The example of a reference program

```
/*****************************
/* M16C/62 SAMPLE PROGRAM
/* FILENAME:
/* DESCRIPTION:
/* -- Multiplies signed 32-bit numbers together using registers.
/* -- Result of 32-bit signed multiplicand x 32-bit signed
/* multiplier operation is stored in 2 long integer variables
/* for a 64-bit product.
/*
/\star CAUTION:This sample program needs NC30WA V5.00 Release1
                                                                   */
/*
/* Copyright 2003 by RENESAS SOLUTOINS
/* All rights reserved. See Terms and Conditions document
/* regarding the use of this sample program.
long lvar1, lvar2;
long long ret 11;
                             // return value for long-long-type
long long result 64;
void main(void);
long long int signed multiply(long multiplier, long multiplicand);
void main(void)
                         // main loop for test
   lvar1 = 0x7fffffff;
                         // test value set
   lvar2 = 0x80000000;
   ret ll = long int signed multiply(lvar1, lvar2);
       while(1);
                             // end loop
}
long long_int_signed_multiply(long multiplicand, long multiplier)
// multiplies two 32-bit signed number
// returns pointer to 64-bit product
   unsigned char sign flag;
   asm("pushm A0,A1");
                                    // R3R1R2R0 is return value
   asm("mov.b #0,$@", sign flag); // signed flag "0" clear
   asm("mov.w $0,R0", multiplicand); // multiplicand lower 16bit
   asm("mov.w 2+$@,R2", multiplicand); // multiplicand upper 16bit
   asm("jpz MUL32_S_010"); // signed check
   asm("not.w R0");
                                        // nea
   asm("not.w R2");
                                        // neg
                                    // neg
   asm("add.w #1,R0");
   asm("adcf.w R2");
                                        // neg
   asm("mov.b #1,$@", sign flag); // signed flag set "1"
   asm("MUL32 S 010:");
   asm("mov.w $0,R1", multiplier);
                                    // multiplier lower 16bit
   asm("mov.w 2+$@,R3", multiplier); // multiplier upper 16bit
   asm("jpz \qquad \mbox{MUL32\_S\_020"}); \qquad \mbox{// signed check}
   asm("not.w R1");
                                        // neg
   asm("not.w R3");
                                         // neg
   asm("add.w #1,R1");
                                    // neg
```



```
asm("adcf.w R3");
                                               // neg
   asm("bnot 0,$@", sign_flag);
                                               // signed flag is changed
   asm("MUL32 S 020:");
   asm("push.w R1");
                                     // multiplier lower 16bit saved
   asm("push.w R1"); // multiplier lower l6bit saved
asm("push.w R3"); // multiplier upper l6bit saved
asm("push.w R3"); // multiplier upper l6bit saved
asm("mulu.w R2,R1"); // (multiplicand upper l6bit) * (multiplier lower l6bit)
   asm("mov.w R3,A1");
asm("mov.w R1,A0");
                                // result saved
                                // result saved
   asm("pop.w R1");
                                     // multiplier upper 16bit restored
   asm( pop." 1.2 );
asm("mulu.w R0,R1");
asm("add.w R1,A0");
asm("adc.w R3,A1");
                                // (multiplicand lower 16bit) * (multiplier upper 16bit)
                                 // result add and saved
                                 // result add and saved, carry flag keeped
    asm("pop.w R1");
                                     // multiplier upper 16bit restored
   asm("mulu.w R2,R1"); // (multiplier upper 16bit) * (multiplier upper 16bit saved)
                                  // add uppest carry flag
    asm("adcf.w R3");
   asm("adcf.w R3");
                                      // add uppest carry flag
    asm("btst 0,$@", sign flag); // signed flag?
    asm("jnc MUL32 S 030"); // if plus sign, jump
    asm("not.w R0");
                                     // neg
   asm("not.w R2");
                                     // nea
   asm("not.w R1");
                                     // neg
   asm("not.w R3");
                                     // neg
   asm("add.w #1,R0");
                                // neg
    asm("adcf.w R2");
                                     // neg
    asm("adcf.w R1");
                                     // neg
    asm("adcf.w R3");
                                     // neg
    asm("MUL32 S 030:");
                          // R3R1R2R0 is return value
    asm("popm A0,A1");
    return:
}
```



REVISION HISTORY

Rev.	Date		Description
		Page	Summary
1.00	2004.04.16	-	First edition issued



Keep safety first in your circuit designs!

 Renesas Technology Corporation puts the maximum effort into making semiconductor products better and more reliable, but there is always the possibility that trouble may occur with them. Trouble with semiconductors may lead to personal injury, fire or property damage.
 Remember to give due consideration to safety when making your circuit designs, with appropriate measures such as (i) placement of substitutive, auxiliary circuits, (ii) use of nonflammable material or (iii) prevention against any malfunction or mishap.

Notes regarding these materials

- These materials are intended as a reference to assist our customers in the selection of the Renesas Technology Corporation product best suited to the customer's application; they do not convey any license under any intellectual property rights, or any other rights, belonging to Renesas Technology Corporation or a third party.
- Renesas Technology Corporation assumes no responsibility for any damage, or infringement of any third-party's rights, originating in the use of any product data, diagrams, charts, programs, algorithms, or circuit application examples contained in these materials.
- 3. All information contained in these materials, including product data, diagrams, charts, programs and algorithms represents information on products at the time of publication of these materials, and are subject to change by Renesas Technology Corporation without notice due to product improvements or other reasons. It is therefore recommended that customers contact Renesas Technology Corporation or an authorized Renesas Technology Corporation product distributor for the latest product information before purchasing a product listed herein.
 - The information described here may contain technical inaccuracies or typographical errors. Renesas Technology Corporation assumes no responsibility for any damage, liability, or other loss rising from these inaccuracies or errors.
 - Please also pay attention to information published by Renesas Technology Corporation by various means, including the Renesas Technology Corporation Semiconductor home page (http://www.renesas.com).
- 4. When using any or all of the information contained in these materials, including product data, diagrams, charts, programs, and algorithms, please be sure to evaluate all information as a total system before making a final decision on the applicability of the information and products. Renesas Technology Corporation assumes no responsibility for any damage, liability or other loss resulting from the information contained herein.
- 5. Renesas Technology Corporation semiconductors are not designed or manufactured for use in a device or system that is used under circumstances in which human life is potentially at stake. Please contact Renesas Technology Corporation or an authorized Renesas Technology Corporation product distributor when considering the use of a product contained herein for any specific purposes, such as apparatus or systems for transportation, vehicular, medical, aerospace, nuclear, or undersea repeater use.
- 6. The prior written approval of Renesas Technology Corporation is necessary to reprint or reproduce in whole or in part these materials.
- 7. If these products or technologies are subject to the Japanese export control restrictions, they must be exported under a license from the Japanese government and cannot be imported into a country other than the approved destination.
 - Any diversion or reexport contrary to the export control laws and regulations of Japan and/or the country of destination is prohibited.
- 8. Please contact Renesas Technology Corporation for further details on these materials or the products contained therein.