# Old Company Name in Catalogs and Other Documents

On April 1<sup>st</sup>, 2010, NEC Electronics Corporation merged with Renesas Technology Corporation, and Renesas Electronics Corporation took over all the business of both companies. Therefore, although the old company name remains in this document, it is a valid Renesas Electronics document. We appreciate your understanding.

Renesas Electronics website: <a href="http://www.renesas.com">http://www.renesas.com</a>

April 1<sup>st</sup>, 2010 Renesas Electronics Corporation

Issued by: Renesas Electronics Corporation (<a href="http://www.renesas.com">http://www.renesas.com</a>)

Send any inquiries to http://www.renesas.com/inquiry.



#### Notice

- 1. All information included in this document is current as of the date this document is issued. Such information, however, is subject to change without any prior notice. Before purchasing or using any Renesas Electronics products listed herein, please confirm the latest product information with a Renesas Electronics sales office. Also, please pay regular and careful attention to additional and different information to be disclosed by Renesas Electronics such as that disclosed through our website.
- Renesas Electronics does not assume any liability for infringement of patents, copyrights, or other intellectual property rights
  of third parties by or arising from the use of Renesas Electronics products or technical information described in this document.
  No license, express, implied or otherwise, is granted hereby under any patents, copyrights or other intellectual property rights
  of Renesas Electronics or others.
- 3. You should not alter, modify, copy, or otherwise misappropriate any Renesas Electronics product, whether in whole or in part.
- 4. Descriptions of circuits, software and other related information in this document are provided only to illustrate the operation of semiconductor products and application examples. You are fully responsible for the incorporation of these circuits, software, and information in the design of your equipment. Renesas Electronics assumes no responsibility for any losses incurred by you or third parties arising from the use of these circuits, software, or information.
- 5. When exporting the products or technology described in this document, you should comply with the applicable export control laws and regulations and follow the procedures required by such laws and regulations. You should not use Renesas Electronics products or the technology described in this document for any purpose relating to military applications or use by the military, including but not limited to the development of weapons of mass destruction. Renesas Electronics products and technology may not be used for or incorporated into any products or systems whose manufacture, use, or sale is prohibited under any applicable domestic or foreign laws or regulations.
- 6. Renesas Electronics has used reasonable care in preparing the information included in this document, but Renesas Electronics does not warrant that such information is error free. Renesas Electronics assumes no liability whatsoever for any damages incurred by you resulting from errors in or omissions from the information included herein.
- 7. Renesas Electronics products are classified according to the following three quality grades: "Standard", "High Quality", and "Specific". The recommended applications for each Renesas Electronics product depends on the product's quality grade, as indicated below. You must check the quality grade of each Renesas Electronics product before using it in a particular application. You may not use any Renesas Electronics product for any application categorized as "Specific" without the prior written consent of Renesas Electronics. Further, you may not use any Renesas Electronics product for any application for which it is not intended without the prior written consent of Renesas Electronics. Renesas Electronics shall not be in any way liable for any damages or losses incurred by you or third parties arising from the use of any Renesas Electronics product for an application categorized as "Specific" or for which the product is not intended where you have failed to obtain the prior written consent of Renesas Electronics. The quality grade of each Renesas Electronics product is "Standard" unless otherwise expressly specified in a Renesas Electronics data sheets or data books, etc.
  - "Standard": Computers; office equipment; communications equipment; test and measurement equipment; audio and visual equipment; home electronic appliances; machine tools; personal electronic equipment; and industrial robots.
  - "High Quality": Transportation equipment (automobiles, trains, ships, etc.); traffic control systems; anti-disaster systems; anti-crime systems; safety equipment; and medical equipment not specifically designed for life support.
  - "Specific": Aircraft; aerospace equipment; submersible repeaters; nuclear reactor control systems; medical equipment or systems for life support (e.g. artificial life support devices or systems), surgical implantations, or healthcare intervention (e.g. excision, etc.), and any other applications or purposes that pose a direct threat to human life.
- 8. You should use the Renesas Electronics products described in this document within the range specified by Renesas Electronics, especially with respect to the maximum rating, operating supply voltage range, movement power voltage range, heat radiation characteristics, installation and other product characteristics. Renesas Electronics shall have no liability for malfunctions or damages arising out of the use of Renesas Electronics products beyond such specified ranges.
- 9. Although Renesas Electronics endeavors to improve the quality and reliability of its products, semiconductor products have specific characteristics such as the occurrence of failure at a certain rate and malfunctions under certain use conditions. Further, Renesas Electronics products are not subject to radiation resistance design. Please be sure to implement safety measures to guard them against the possibility of physical injury, and injury or damage caused by fire in the event of the failure of a Renesas Electronics product, such as safety design for hardware and software including but not limited to redundancy, fire control and malfunction prevention, appropriate treatment for aging degradation or any other appropriate measures. Because the evaluation of microcomputer software alone is very difficult, please evaluate the safety of the final products or system manufactured by you.
- 10. Please contact a Renesas Electronics sales office for details as to environmental matters such as the environmental compatibility of each Renesas Electronics product. Please use Renesas Electronics products in compliance with all applicable laws and regulations that regulate the inclusion or use of controlled substances, including without limitation, the EU RoHS Directive. Renesas Electronics assumes no liability for damages or losses occurring as a result of your noncompliance with applicable laws and regulations.
- 11. This document may not be reproduced or duplicated, in any form, in whole or in part, without prior written consent of Renesas Electronics
- 12. Please contact a Renesas Electronics sales office if you have any questions regarding the information contained in this document or Renesas Electronics products, or if you have any other inquiries.
- (Note 1) "Renesas Electronics" as used in this document means Renesas Electronics Corporation and also includes its majority-owned subsidiaries.
- (Note 2) "Renesas Electronics product(s)" means any product developed or manufactured by or for Renesas Electronics.



# SH7000 Series

# Remainder of 32 Bit ÷ 32 Bit (Signed)

Label: DIVS32R

Functions Used: DIV0S Instruction

**DIV1** Instruction

#### **Contents**

1.	Function	2
2.	Arguments	2
3.	Internal Register Changes and Flag Changes	3
4.	Programming Specifications	4
5.	Notes	4
6.	Description	5
7.	Flowchart	10
8.	Program Listing	12



#### 1. Function

Divides the dividend (signed 32 bits) by the divisor (signed 32 bits), and determines the remainder (signed 32 bits). Also indicates errors (division by 0) in the T bit.

### 2. Arguments

Description		Storage Location	Data Length (Bytes)
Input	Dividend (signed 32 bits)	R1	4
	Divisor (signed 32 bits)	R0	4
Output	Remainder (signed 32 bits)	R2	4
	Error (division by 0) generated/not generated (generated: T = 1, not generated: T = 0)	T bit (SR)	4



### 3. Internal Register Changes and Flag Changes

	(Before Execution) → (After Execution)						
R0	Divisor (signed 32 bits) $\rightarrow$ No change						
R1	Dividend (signed 32 bits) $\rightarrow$ Change						
R2	Undefined → Remainder (signed 32 bits)						
R3	Work						
R4	Work						
R5							
R6							
R7							
R8							
R9							
R10							
R11							
R12							
R13							
R14							
R15	(SP)						

T bit \* — : No change

\* : Change0 : Fixed 01 : Fixed 1



## 4. Programming Specifications

#### 5. Notes

The number of states indicated in the programming specifications is the value when  $H'80000000 \div H'7FFFFFF$  is calculated.



#### 6. Description

#### (1) Function

Details of the arguments are as follows.

R0: Set the divisor (signed 32 bits) as the input argument.

R1: Set the dividend (signed 32 bits) as the input argument.

R2: Holds the remainder (signed 32 bits) as the output argument.

T bit (SR): Indicates whether an error (division by 0) has occurred.

T bit = 1: Indicates an error (division by 0) has occurred. T bit = 0: Indicates no error (division by 0) has occurred.

Figure 1 shows a software DIVS32R execution example.

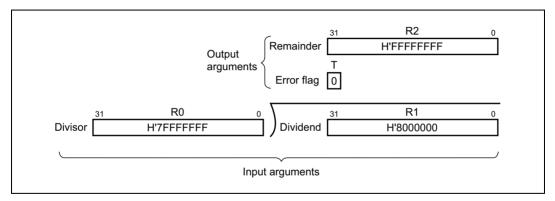


Figure 1 Software DIVS32R Execution Example

#### (2) Usage Notes

The value of R1, which is set to the dividend, is changed when software instruction DIVS32R is executed. If the value for the dividend will be needed after the software DIVS32R instruction is executed, it should be saved beforehand.

#### (3) RAM Used

No RAM is used by the software DIVS32R instruction.



#### (4) Usage Example

After the dividend and divisor are set in the input arguments, the software instruction DIVS32R is executed by a subroutine call.

```
MOV. I
                   DATA1.R1
                                  . . . Sets dividend (unsigned 32 bits) in input argument (R1)
                   DIVS32R
                                  . . . Subroutine call to software instruction DIVS32R
          BSR
                                   . . . Sets divisor (unsigned 32 bits) in input argument (R0)
          MOV.L
                   DATA2,R0
          ВТ
                    ERROR
                                   . . . Branches to error processing subroutine if error (division by 0) occurs
         .aliqn
1 מידמת
         .data.l H'80000000
DATA2
         .data.l H'7FFFFFF
```

#### (5) Operating Principle

- (a) Before division, the following initial settings are carried out.
  - (i) R2 is used for the upper 32 bits to sign extend the dividend to 64 bits. (Figure 2-(1))
  - (ii) If the dividend is negative, it is converted to the complement of 1 for handling by the one-step division instruction.

    (Figure 2-(2))
  - (iii)The M, Q, and T bits used in one-step division are set to signed division values (M = divisor sign, Q = dividend sign, T = quotient sign).(Figure 2-(3))

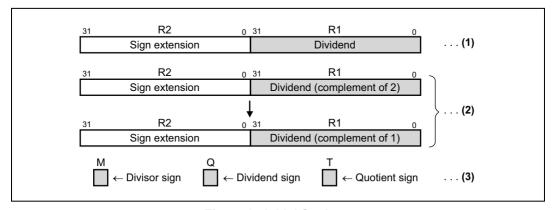


Figure 2 Initial Settings



(b) As shown in figure 3, the division operation is repeated through the number of divisor bits (32 times) using the ROCTL and DIV1 instructions.

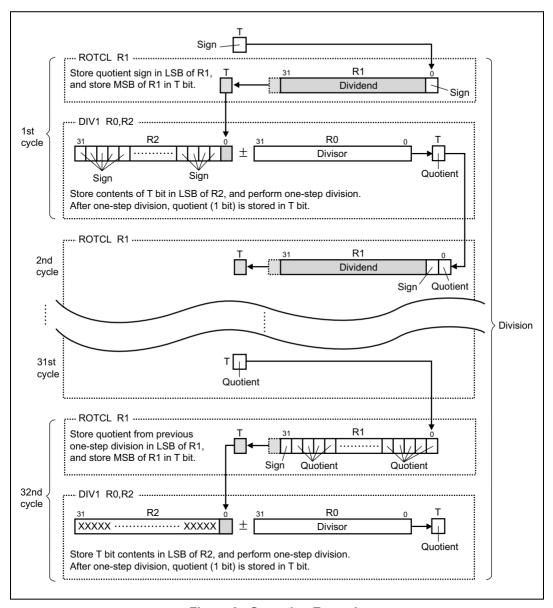


Figure 3 Operation Example

(c) - (i) As shown in figure 4, the way of determining the remainder differs depending on the dividend sign and the value of the T bit (quotient of 32nd one-step division).



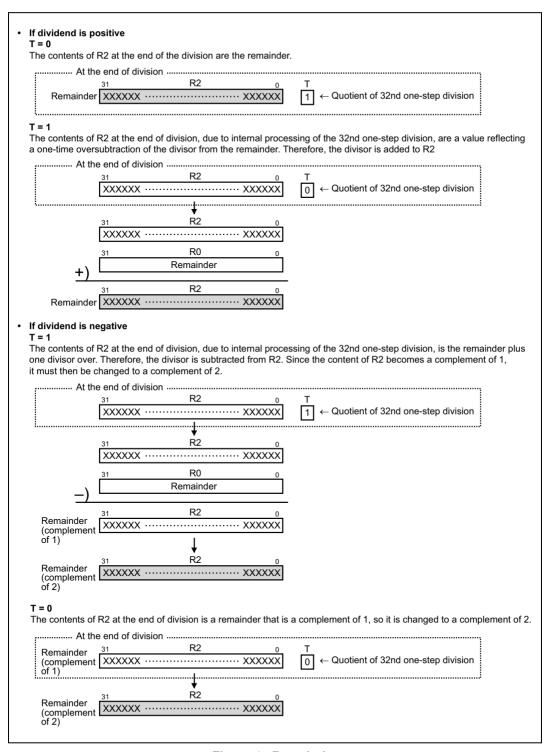


Figure 4 Remainder



- (ii) The software instruction DIVS32R performs the processing described in (i) as follows. Note that R3 stores H'00000000, and the sign bit of the dividend is stored in the LSB of R4
  - The initialization instruction (DIV0S) of unsigned division is used to store the remainder's sign bit in the T bit and to store the remainder's sign bit in the T bit to R3.

DIVOS R3, R2 Remainder sign bit 
$$\rightarrow$$
 R3

• Since the remainder sign bit and dividend sign bit become the same sign, the dividend sign (R4) and remainder sign (R3) are exclusively ORed to determine whether the two signs match. If the signs are different, the remainder is the value with the divisor added or subtracted one time too many.

Table 1 Remainder Signs

Dividend Sign	Remainder Sign
Positive	Positive
Negative	Negative

• The DIV1 instruction is used to correct for oversubtraction or overaddition.

DIVOS R0,R2 : Initializes signed division

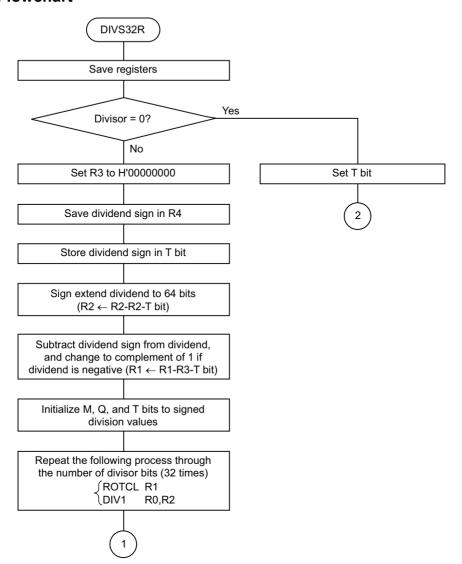
SHAR R2 : Remainder (R2) is halved due to execution of next DIV1 instruction, so R2 is doubled

DIV1 R0,R2 : Remainder is added when oversubtraction occurs due to DIV1 internal processing; remainder is subtracted when overaddition occurs

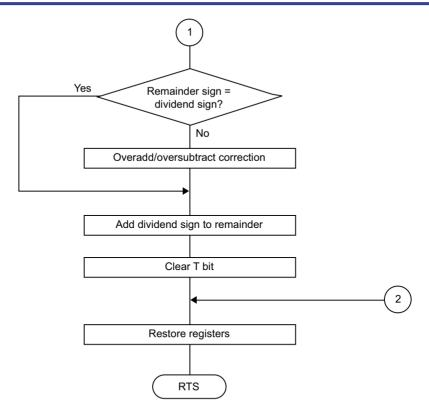
• R4, which contains the remainder and dividend sign bit in the LSB, is added to the remainder (R2). The remainder and dividend sign bits indicate the same sign, so if the remainder is positive, 0 is added and the remainder does not change. If the remainder is negative, 1 is added and it becomes a complement of 2.



#### 7. Flowchart









#### 8. Program Listing

```
:*****************
                      1
1
 2
                      2
 3
                               NAME ; RESIDUAL OF 32 BIT SIGNED DIVISION (DIVS32R)
 4
                          ;**********************
5
                      5
7
                      7
                          ٠.
                               ENTRY: R1 (DIVIDEND)
8
                      8
                         ; *
                                       RO (DIVISOR)
9
                      9
                         ; *
                            RETURNS : R2 (RESIDUAL)
                        ; *
1.0
                     10
                                      T BIT (ERROR -> TRUE; T=1, FALSE; T=0
                     11
11
                         ;********************
                     12
13 00001000
                     1.3
                                .SECTION A, CODE, LOCATE=H'1000
    00001000
                    14 DIVS32R .EQU $
                                                ; Entry point
15 00001000 2F36
                    15 MOV.L R3.@-R15 ; Escape register
                               MOV.L R4,@-R15 ;
16 00001002 2F46
                    16
                    17
                               TST
17 00001004 2008
                                     R0,R0
                                               ; Divisor = 0?
18 00001006 8952
                    18
                                     DIVS32R2 ; Yes
                               XOR R3,R3
                                               ; R3 <- H'00000000
19 00001008 233A
                    19
20 0000100A 2137
                                                ; T bit <- sign of Dividend
                    20
                              DIVOS R3,R1
21 0000100C 0429
                    21
                              MOVT R4
                                               ; R4 <- T bit
22 0000100E 322A
                    22
                               SUBC
                                     R2,R2
                                                ; R2 sign extend
23 00001010 313A
                    23
                               SUBC R3,R1
24 00001012 2207
                    24
                               DIVOS RO.R2
                                               ; Divide as signed
25
                     25
26 00001014 4124
                    26
                               ROTCL R1
                                               ; Divide 1 step
27 00001016 3204
                    27
                               DIV1 R0.R2
28 00001018 4124
                     28
                                ROTCL R1
29 0000101A 3204
                     29
                               DTV1 R0 R2
30 0000101C 4124
                    30
                               ROTCL
                                       R1
31 0000101E 3204
                    31
                                DIV1
                                       R0,R2
                    32
32 00001020 4124
                               ROTCI. R1
33 00001022 3204
                    33
                               DTV1 R0.R2
34 00001024 4124
                     34
                                ROTCL R1
35 00001026 3204
                    35
                                DTV1 R0.R2
36 00001028 4124
                               ROTCL R1
                    36
37 0000102A 3204
                     37
                                       R0,R2
                                DTV1
38 0000102C 4124
                    3.8
                               ROTCL R1
39 0000102E 3204
                    39
                               DTV1
                                      R0.R2
40 00001030 4124
                     40
                                ROTCL R1
41 00001032 3204
                     41
                                DTV1
                                      R0,R2
42
                     42
43 00001034 4124
                                ROTCL R1
44 00001036 3204
                    44
                                DIV1
                                       R0,R2
45 00001036 4124
                     45
                               ROTCI, R1
46 0000103A 3204
                     46
                                DIV1
                                      R0,R2
47 0000103C 4124
                     47
                                ROTCL
48 0000103E 3204
                     48
                               DTV1
                                       R0.R2
49 00001040 4124
                     49
                                ROTCL
```

# SH7000 Series Remainder of 32 Bit + 32 Bit (Signed)

50	00001042	3204	50	DIV1	R0,R2	;
51	00001044	4124	51	ROTCL	R1	;
52	00001046	3204	52	DIV1	R0,R2	;
53	00001048	4124	53	ROTCL	R1	;
54	0000104A	3204	54	DIV1	R0,R2	;
55	0000104C	4124	55	ROTCL	R1	;
56	0000104E	3204	56	DIV1	R0,R2	;
57	00001050	4124	57	ROTCL	R1	;
58	00001052	3204	58	DIV1	R0,R2	;
59			59			;
60	00001054	4124	60	ROTCL	R1	;
61	00001056	3204	61	DIV1	R0,R2	ï
62	00001058	4124	62	ROTCL	R1	;
63	0000105A	3204	63	DIV1	R0,R2	ï
64	0000105C	4124	64	ROTCL	R1	;
65	0000105E	3204	65	DIV1	R0,R2	;
66	00001060	4124	66	ROTCL	R1	ï
67	00001062	3204	67	DIV1	R0,R2	;
68	00001064	4124	68	ROTCL	R1	;
69	00001066	3204	69	DIV1	R0,R2	;
70	00001068	4124	70	ROTCL	R1	;
71	0000106A	3204	71	DIV1	R0,R2	;
72	0000106C	4124	72	ROTCL	R1	;
73	0000106E	3204	73	DIV1	R0,R2	i
74	00001070	4124	74	ROTCL	R1	i
75	00001072	3204	75	DIV1	R0,R2	i
76			76			;
77	00001074	4124	77	ROTCL	R1	;
78	00001076	3204	78	DIV1	R0,R2	;
	00001078		79	ROTCL	R1	;
	0000107A		80	DIV1	R0,R2	;
	0000107C		81	ROTCL	R1	;
	0000107E		82	DIV1	R0,R2	i
	00001080		83	ROTCL	R1	i
	00001082		84	DIV1	R0,R2	i
	00001084		85	ROTCL	R1	i
	00001086		86	DIV1	R0,R2	i
	00001088		87	ROTCL	R1	;
	0000108A			DIV1	R0,R2	i
	0000108C		89	ROTCL	R1	;
	0000108E			DIV1	R0,R2	<i>i</i>
	00001090			ROTCL	R1	;
92	00001092	3204		DIV1	R0,R2	;
		2227	93	DIMOG	מת כת	;
	00001094		94			; R2 : keep sign
	00001096 00001098		95 96	MOVT	R3	; (R4 Xor R3)1? oversub or overadd
	00001098 0000109A		97	XOR ROTCR	R4,R3 R3	; (R4 Xor R3)1? oversub or overadd ;
	0000109A		98	BF		; T bit = 0?
	0000109E			DIV0S		; Clear oversub or overadd
	0000109E		100	SHAR	RU, RZ	;
100	COOCIONO	1661	100	אחזייר	114	,



## SH7000 Series Remainder of 32 Bit + 32 Bit (Signed)

101 000010A2 3204	101	DIV1	R0,R2	;
102 000010A4	102	DIVS32R1		;
103 000010A4 324C	103	ADD	R4,R2	;
104 000010A6 0008	104	CLRT		; T bit <- No error
105 000010A8 64F6	105	MOV.L	@R15+,R4	; Return register
106 000010AA 000B	106	RTS		i
107 000010AC 63F6	107	MOV.L	@R15+,R3	i
108 000010AE	108	DIVS32R2		i
109 000010AE 0018	109	SETT		; T bit <- Error
110 000010B0 64F6	110	MOV.L	@R15+,R4	; Return register
111 000010B2 000B	111	RTS		i
112 000010B4 63F6	112	MOV.L	@R15+,R3	i
113 000010B4 63F6	113	.END		
*****TOTAL ERRORS	0			

# SH7000 Series Remainder of 32 Bit + 32 Bit (Signed)

#### Keep safety first in your circuit designs!

1. Renesas Technology Corp. puts the maximum effort into making semiconductor products better and more reliable, but there is always the possibility that trouble may occur with them. Trouble with semiconductors may lead to personal injury, fire or property damage. Remember to give due consideration to safety when making your circuit designs, with appropriate measures such as (i) placement of substitutive, auxiliary circuits, (ii) use of nonflammable material or (iii) prevention against any malfunction or mishap.

#### Notes regarding these materials

- These materials are intended as a reference to assist our customers in the selection of the Renesas Technology Corp. product best suited to the customer's application; they do not convey any license under any intellectual property rights, or any other rights, belonging to Renesas Technology Corp. or a third party.
- 2. Renesas Technology Corp. assumes no responsibility for any damage, or infringement of any third-party's rights, originating in the use of any product data, diagrams, charts, programs, algorithms, or circuit application examples contained in these materials.
- 3. All information contained in these materials, including product data, diagrams, charts, programs and algorithms represents information on products at the time of publication of these materials, and are subject to change by Renesas Technology Corp. without notice due to product improvements or other reasons. It is therefore recommended that customers contact Renesas Technology Corp. or an authorized Renesas Technology Corp. product distributor for the latest product information before purchasing a product listed herein.
  - The information described here may contain technical inaccuracies or typographical errors. Renesas Technology Corp. assumes no responsibility for any damage, liability, or other loss rising from these inaccuracies or errors.
  - Please also pay attention to information published by Renesas Technology Corp. by various means, including the Renesas Technology Corp. Semiconductor home page (http://www.renesas.com).
- 4. When using any or all of the information contained in these materials, including product data, diagrams, charts, programs, and algorithms, please be sure to evaluate all information as a total system before making a final decision on the applicability of the information and products. Renesas Technology Corp. assumes no responsibility for any damage, liability or other loss resulting from the information contained herein.
- 5. Renesas Technology Corp. semiconductors are not designed or manufactured for use in a device or system that is used under circumstances in which human life is potentially at stake. Please contact Renesas Technology Corp. or an authorized Renesas Technology Corp. product distributor when considering the use of a product contained herein for any specific purposes, such as apparatus or systems for transportation, vehicular, medical, aerospace, nuclear, or undersea repeater use.
- 6. The prior written approval of Renesas Technology Corp. is necessary to reprint or reproduce in whole or in part these materials.
- 7. If these products or technologies are subject to the Japanese export control restrictions, they must be exported under a license from the Japanese government and cannot be imported into a country other than the approved destination.
  - Any diversion or reexport contrary to the export control laws and regulations of Japan and/or the country of destination is prohibited.
- 8. Please contact Renesas Technology Corp. for further details on these materials or the products contained therein.