## Old Company Name in Catalogs and Other Documents

On April 1<sup>st</sup>, 2010, NEC Electronics Corporation merged with Renesas Technology Corporation, and Renesas Electronics Corporation took over all the business of both companies. Therefore, although the old company name remains in this document, it is a valid Renesas Electronics document. We appreciate your understanding.

Renesas Electronics website: <a href="http://www.renesas.com">http://www.renesas.com</a>

April 1<sup>st</sup>, 2010 Renesas Electronics Corporation

Issued by: Renesas Electronics Corporation (<a href="http://www.renesas.com">http://www.renesas.com</a>)

Send any inquiries to http://www.renesas.com/inquiry.



#### Notice

- 1. All information included in this document is current as of the date this document is issued. Such information, however, is subject to change without any prior notice. Before purchasing or using any Renesas Electronics products listed herein, please confirm the latest product information with a Renesas Electronics sales office. Also, please pay regular and careful attention to additional and different information to be disclosed by Renesas Electronics such as that disclosed through our website.
- Renesas Electronics does not assume any liability for infringement of patents, copyrights, or other intellectual property rights
  of third parties by or arising from the use of Renesas Electronics products or technical information described in this document.
  No license, express, implied or otherwise, is granted hereby under any patents, copyrights or other intellectual property rights
  of Renesas Electronics or others.
- 3. You should not alter, modify, copy, or otherwise misappropriate any Renesas Electronics product, whether in whole or in part.
- 4. Descriptions of circuits, software and other related information in this document are provided only to illustrate the operation of semiconductor products and application examples. You are fully responsible for the incorporation of these circuits, software, and information in the design of your equipment. Renesas Electronics assumes no responsibility for any losses incurred by you or third parties arising from the use of these circuits, software, or information.
- 5. When exporting the products or technology described in this document, you should comply with the applicable export control laws and regulations and follow the procedures required by such laws and regulations. You should not use Renesas Electronics products or the technology described in this document for any purpose relating to military applications or use by the military, including but not limited to the development of weapons of mass destruction. Renesas Electronics products and technology may not be used for or incorporated into any products or systems whose manufacture, use, or sale is prohibited under any applicable domestic or foreign laws or regulations.
- 6. Renesas Electronics has used reasonable care in preparing the information included in this document, but Renesas Electronics does not warrant that such information is error free. Renesas Electronics assumes no liability whatsoever for any damages incurred by you resulting from errors in or omissions from the information included herein.
- 7. Renesas Electronics products are classified according to the following three quality grades: "Standard", "High Quality", and "Specific". The recommended applications for each Renesas Electronics product depends on the product's quality grade, as indicated below. You must check the quality grade of each Renesas Electronics product before using it in a particular application. You may not use any Renesas Electronics product for any application categorized as "Specific" without the prior written consent of Renesas Electronics. Further, you may not use any Renesas Electronics product for any application for which it is not intended without the prior written consent of Renesas Electronics. Renesas Electronics shall not be in any way liable for any damages or losses incurred by you or third parties arising from the use of any Renesas Electronics product for an application categorized as "Specific" or for which the product is not intended where you have failed to obtain the prior written consent of Renesas Electronics. The quality grade of each Renesas Electronics product is "Standard" unless otherwise expressly specified in a Renesas Electronics data sheets or data books, etc.
  - "Standard": Computers; office equipment; communications equipment; test and measurement equipment; audio and visual equipment; home electronic appliances; machine tools; personal electronic equipment; and industrial robots.
  - "High Quality": Transportation equipment (automobiles, trains, ships, etc.); traffic control systems; anti-disaster systems; anti-crime systems; safety equipment; and medical equipment not specifically designed for life support.
  - "Specific": Aircraft; aerospace equipment; submersible repeaters; nuclear reactor control systems; medical equipment or systems for life support (e.g. artificial life support devices or systems), surgical implantations, or healthcare intervention (e.g. excision, etc.), and any other applications or purposes that pose a direct threat to human life.
- 8. You should use the Renesas Electronics products described in this document within the range specified by Renesas Electronics, especially with respect to the maximum rating, operating supply voltage range, movement power voltage range, heat radiation characteristics, installation and other product characteristics. Renesas Electronics shall have no liability for malfunctions or damages arising out of the use of Renesas Electronics products beyond such specified ranges.
- 9. Although Renesas Electronics endeavors to improve the quality and reliability of its products, semiconductor products have specific characteristics such as the occurrence of failure at a certain rate and malfunctions under certain use conditions. Further, Renesas Electronics products are not subject to radiation resistance design. Please be sure to implement safety measures to guard them against the possibility of physical injury, and injury or damage caused by fire in the event of the failure of a Renesas Electronics product, such as safety design for hardware and software including but not limited to redundancy, fire control and malfunction prevention, appropriate treatment for aging degradation or any other appropriate measures. Because the evaluation of microcomputer software alone is very difficult, please evaluate the safety of the final products or system manufactured by you.
- 10. Please contact a Renesas Electronics sales office for details as to environmental matters such as the environmental compatibility of each Renesas Electronics product. Please use Renesas Electronics products in compliance with all applicable laws and regulations that regulate the inclusion or use of controlled substances, including without limitation, the EU RoHS Directive. Renesas Electronics assumes no liability for damages or losses occurring as a result of your noncompliance with applicable laws and regulations.
- 11. This document may not be reproduced or duplicated, in any form, in whole or in part, without prior written consent of Renesas Electronics
- 12. Please contact a Renesas Electronics sales office if you have any questions regarding the information contained in this document or Renesas Electronics products, or if you have any other inquiries.
- (Note 1) "Renesas Electronics" as used in this document means Renesas Electronics Corporation and also includes its majority-owned subsidiaries.
- (Note 2) "Renesas Electronics product(s)" means any product developed or manufactured by or for Renesas Electronics.



# SH7000 Series

### 32 Bit × 32 Bit = 64 Bit (Unsigned)

Label: MULU32

Functions Used: MULU Instruction

**SWAP Instruction** 

#### **Contents**

1.	Function	2
2.	Arguments	2
3.	Internal Register Changes and Flag Changes	3
4.	Programming Specifications	4
5.	Notes	4
6.	Description	5
7.	Flowchart	7
8.	Program Listing	8



#### 1. Function

Multiplies the multiplicand (unsigned 32 bits) by the multiplier (unsigned 32 bits) and determines the product (unsigned 64 bits).

### 2. Arguments

Description		Storage Location	Data Length (Bytes)
Input	Multiplicand (unsigned 32 bits)	R0	4
	Multiplier (unsigned 32 bits)	R1	4
Output	Upper 32 bits of product (unsigned 64 bits)	R2	4
	Lower 32 bits of product (unsigned 64 bits)	R3	4



# 3. Internal Register Changes and Flag Changes

(Before Execution) $\rightarrow$ (After Execution)
Multiplicand (unsigned 32 bits) → No change
Multiplier (unsigned 32 bits) → No change
Undefined → Product (upper 32 bits)
Undefined → Product (lower 32 bits)
Work
Work
Work
(SP)

T bit 🔹 — : No change

\* : Change0 : Fixed 01 : Fixed 1



### 4. Programming Specifications

Program memory (bytes)				
76				
Data memory (bytes)				
0				
Stack (bytes)				
24				
Number of states				
35				
Reentrant				
Yes				
Relocation				
Yes				
Intermediate interrupt				
Yes				

#### 5. Notes

The number of states indicated in the programming specifications is the value when H'FFFFFFF  $\times$  H'FFFFFFF is calculated.



#### 6. Description

#### (1) Function

Details of the arguments are as follows.

R0: Set the multiplicand (unsigned 32 bits) as the input argument.

R1: Set the multiplier (unsigned 32 bits) as the input argument.

R2: Holds the upper 32 bits of the product (unsigned 64 bits) as the output argument.

R3: Holds the lower 32 bits of the product (unsigned 64 bits) as the output argument.

Figure 1 shows a software MULU32 execution example.

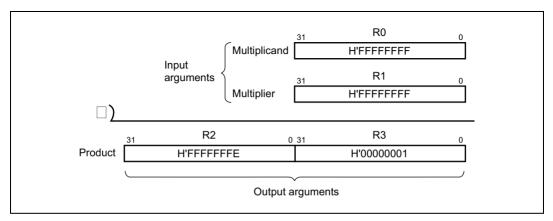


Figure 1 Software MULU32 Execution Example

#### (2) Usage Notes

There are no particular precautions for the software MULU32 instruction.

#### (3) RAM Used

No RAM is used by the software MULU32 instruction.



#### (4) Usage Example

After the multiplicand and multiplier are set, the software instruction MULU32 is executed by a subroutine call.

#### (5) Operating Principle

As shown in figure 2, multiplication is performed in 16 bit units. Partial products (1–4) are determined, and these are added to get the final product (64 bits). The 16-bit unsigned multiplication instruction (MULU) is used to multiply the partial products.

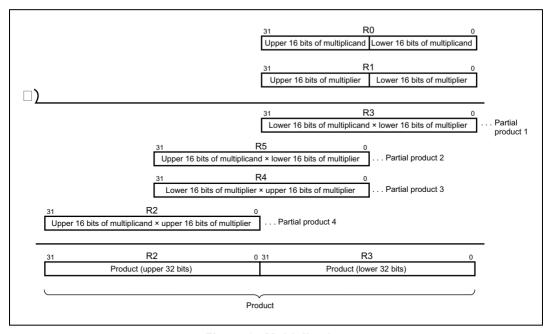
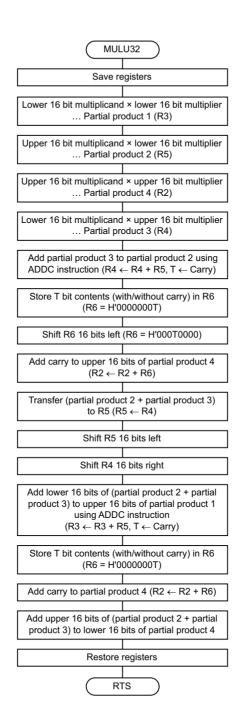


Figure 2 Multiplication



#### 7. Flowchart





#### 8. Program Listing

```
:*****************
                        1
1
 2
                        2
 3
                        3
                           ; *
                                    NAME ; 32 BIT UNSIGNED MULTIPLATION (MULU32)
                        4
 4
                           ;*****************
5
                        5
7
                        7
                           ٠*
                                 ENTRY : RO (MULTIPLICAND)
8
                        Ω
                           ; *
                                         R1 (MULTIPLIER)
9
                       9
                           ; *
                                RETURNS : R2 (UPPER 32 BIT PRODUCT)
                           : *
1.0
                       10
                                         R3 (LOWER 32 BIT PRODUCT)
                       11
11
                           ;*********************
                      12
13 00001000
                      13
                                   .SECTION A, CODE, LOCATE=H'1000
          00001000
                     14
                           MULU32 .EQU $
                                                     ; Entry point
15 00001000 4F12
                      15
                                 STS.L MACL,@-R15 ; Escape register
                                  MOV.L R4,@-R15
16 00001002 2F46
                      16
17 00001004 2F56
                                  MOV.L R5,@-R15
                      17
18 00001006 2F66
                      1.8
                                  MOV.L R6,@-R15
1 Q
                      19
20 00001008 201E
                      20
                                  MULU R1,R0
                                                    ; Lower 16 bit + lower 16 bit -> R3
21 0000100A 6009
                      21
                                  SWAP.W R0,R0
22 00001000 0312
                      22
                                  STS
                                         MACL,R3
23 0000100E 201E
                      23
                                  MULU R1,R0
                                                     ; Upper 16 bit + lower 16 bit -> R5
24 00001010 6119
                      24
                                  SWAP.W R1.R1
25 00001012 051A
                      25
                                  STS
                                         MACL,R5
26 00001014 201E
                      26
                                  MITT.TT
                                        R1.R0
                                                     ; Upper 16 bit + upper 16 bit -> R2
27 00001016 6009
                      27
                                  SWAP.W RO.RO
28 00001018 021A
                      28
                                  STS
                                         MACL,R2
29 0000101A 201E
                      29
                                                     ; Lower 16 bit + upper 16 bit -> R4
                                  MULU R1.RO
30 0000101C 6119
                      30
                                  SWAP.W R1.R1
31 0000101E 041A
                      31
                                  STS
                                         MACL,R4
32
                      32
33 00001020 0008
                      33
                                  CLRT
34 00001022 345E
                      34
                                  ADDC
                                        R5,R4
35 00001024 0629
                      35
                                  MOVT R6
                                                     ; R6 <- Carry
36 00001026 4628
                      36
                                  SHLL16 R6
37 00001028 326C
                      37
                                         R6,R2
                                                     ; Carry = 1 R2 \leftarrow R2 + H'0001000
                                  ADD
                                                     ; Carry = 0 R2 <- R2 + H'0000000
38
                      38
39 0000102A 6543
                      39
                                  VOM
                                        R4.R5
40 0000102C 4528
                       40
                                  SHLL16 R5
41 0000102E 4429
                      41
                                  SHLR16 R4
42
                       42
43 00001030 0008
                                  CLRT
44 00001032 335E
                       44
                                  ADDC
                                       R5,R3
45 00001034 0629
                                       R6
                       45
                                  TVOM
                                                     ; R6 <- Carry
46 00001036 326C
                                                     ; Carry = 1 R2 < - + H'00000001
                       46
                                  ADD
                                        R6,R2
                       47
                                                     ; Carry = 0 R2 <- + H'00000000
48 00001038 324C
                       48
                                  ADD
                                        R4.R2
                       49
```



### SH7000 Series 32 Bit × 32 Bit = 64 Bit (Unsigned)

50 0000103A 66F6	50	MOV.L @R15+,R6	; Return register
51 0000103C 65F6	51	MOV.L @R15+,R5	;
52 0000103E 64F6	52	MOV.L @R15+,R4	;
53 00001040 000B	53	RTS	;
54 00001042 4F16	54	LDS.L @R15+,MACL	;
55	55	. END	
*****TOTAL ERRORS	0		
*****TOTAL WARNINGS	0		

# **SH7000 Series** 32 Bit × 32 Bit = 64 Bit (Unsigned)

#### Keep safety first in your circuit designs!

1. Renesas Technology Corp. puts the maximum effort into making semiconductor products better and more reliable, but there is always the possibility that trouble may occur with them. Trouble with semiconductors may lead to personal injury, fire or property damage. Remember to give due consideration to safety when making your circuit designs, with appropriate measures such as (i) placement of substitutive, auxiliary circuits, (ii) use of nonflammable material or (iii) prevention against any malfunction or mishap.

#### Notes regarding these materials

- These materials are intended as a reference to assist our customers in the selection of the Renesas Technology Corp. product best suited to the customer's application; they do not convey any license under any intellectual property rights, or any other rights, belonging to Renesas Technology Corp. or a third party.
- 2. Renesas Technology Corp. assumes no responsibility for any damage, or infringement of any third-party's rights, originating in the use of any product data, diagrams, charts, programs, algorithms, or circuit application examples contained in these materials.
- 3. All information contained in these materials, including product data, diagrams, charts, programs and algorithms represents information on products at the time of publication of these materials, and are subject to change by Renesas Technology Corp. without notice due to product improvements or other reasons. It is therefore recommended that customers contact Renesas Technology Corp. or an authorized Renesas Technology Corp. product distributor for the latest product information before purchasing a product listed herein.
  - The information described here may contain technical inaccuracies or typographical errors. Renesas Technology Corp. assumes no responsibility for any damage, liability, or other loss rising from these inaccuracies or errors.
  - Please also pay attention to information published by Renesas Technology Corp. by various means, including the Renesas Technology Corp. Semiconductor home page (http://www.renesas.com).
- 4. When using any or all of the information contained in these materials, including product data, diagrams, charts, programs, and algorithms, please be sure to evaluate all information as a total system before making a final decision on the applicability of the information and products. Renesas Technology Corp. assumes no responsibility for any damage, liability or other loss resulting from the information contained herein.
- 5. Renesas Technology Corp. semiconductors are not designed or manufactured for use in a device or system that is used under circumstances in which human life is potentially at stake. Please contact Renesas Technology Corp. or an authorized Renesas Technology Corp. product distributor when considering the use of a product contained herein for any specific purposes, such as apparatus or systems for transportation, vehicular, medical, aerospace, nuclear, or undersea repeater use.
- 6. The prior written approval of Renesas Technology Corp. is necessary to reprint or reproduce in whole or in part these materials.
- 7. If these products or technologies are subject to the Japanese export control restrictions, they must be exported under a license from the Japanese government and cannot be imported into a country other than the approved destination.
  - Any diversion or reexport contrary to the export control laws and regulations of Japan and/or the country of destination is prohibited.
- 8. Please contact Renesas Technology Corp. for further details on these materials or the products contained therein.