

CS+ for CC Code Generator Common V1.13.00

R20UT4173EJ0100 Rev.1.00 Oct 1, 2017

Release Note

Thank you for using the CS+ integrated development environment.

This document describes the restrictions and points for caution. Read this document before using the product.

Contents

Chapter 1. Target Devices	2
	_
Chapter 2. User's Manuals	3
Chapter 3. Uninstallation	4
Chapter 4. Changes	
4.1 Details Changes	5
4.1.1 Removal of the Notes for Using Projects Created by the Previous Version of the Code	
Generator in CS+ for CC V6.00.00 (RL78 Family)	5
4.1.2 Removal of the Notes for Changing the Creation Destination Folder of Source Files by the	
Code Generator Tool	6
Chapter 5. Correction History	7
5.1 List of RENESAS TOOL NEWS	
5.2 Cautions Details	7
5.2.1 RENESAS TOOL NEWS Document No. R20TS0196F I0100	7

Chapter 1. Target Devices

Below is a list of devices supported by the CS+ for CC Code Generator Common V1.13.00

- RL78 Family
- RX Family https://www.renesas.com/cg_p

Please refer to https://www.renesas.com/jeg_p-about details of a support device.

Chapter 2. User's Manuals

Please read the following user's manuals together with this document.

Manual Name	Document Number	
CS+ Code Generator Peripheral Function Operation	R20UT3104EJ0100	
CS+ Code Generator Pin View	R20UT3105EJ0100	
CS+ RL78 Pin Configurator	R20UT3106EJ0100	
CS+ Code Generator RL78 API Reference	R20UT3102EJ0104	
CS+ V6.00.00 Message (CS+ for CC)	R20UT4023EJ0100	
CubeSuite+ V2.02.00 Message (CS+ for CA,CX)	R20UT2871EJ0100	

Chapter 3. Uninstallation

There are two ways to uninstall this product.

- Use the integrated uninstaller from Renesas (uninstalls all CS+ components)
- Use the Windows uninstaller (only uninstalls this product only)

To use the Windows uninstaller, select "CS+ for CC Code Generator Common" from "Programs and Features" of the control panel.



Chapter 4. Changes

This chapter describes the changes in Code Generator Common (CS+ for CC) V1.13.00.

4.1 Details Changes

4.1.1 Removal of the Notes for Using Projects Created by the Previous Version of the Code Generator in CS+ for CC V6.00.00 (RL78 Family)

Summary 1 of the Revision History in the Chapter 5. Notes was changed.

See the following URL for further details.

https://www.renesas.com/search/keyword-search.html#genre=document&q=r20ts0196

Target devices:RL78/G1A, RL78/G12, RL78/G13, RL78/G14, RL78/I1A, RL78/F12, RL78/F13, RL78/F14, RL78/F15, and RL78/L12


This change has been made to match the creation destination folder for the code generation with CS+ for CC V5.00.00.

CS+ Version number	Source creation destination folder
CS+ for CC V5.00.00	<pre><pre><pre><pre><pre><pre><pre><pre></pre></pre></pre></pre></pre></pre></pre></pre>
CS+ for CC V6.00.00	<pre>< project-folder >\cg_src</pre>
CS+ for CC V6.00.00	< project-folder>
+ CS+ for CC Code Generator Common V1.13.00	

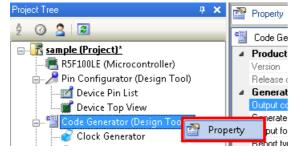
When loading the project created in the CS+ for CC V5.00.00 or earlier with this version, there is no change in the creation destination folder. You can use it without any change.

When loading the project created in the CS+ for CC V6.00.00 with this version, change the output folder of the code generation according to the following procedures before generating the code.

Examples: When using the "C:\prj\RL78G13\sample" project in this version

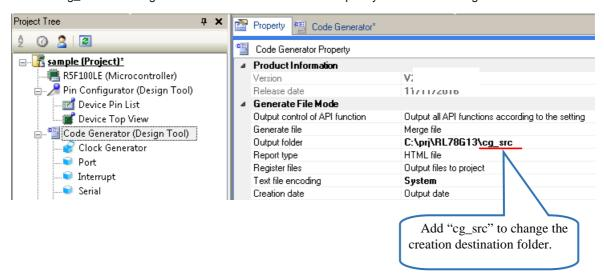


1. Click on [Code Generator (Design Tool)] then, [Property].



2. In the "Output folder" setting, specify the folder including the source file in the current project.

Add the "cg_src" according to the folder with the source file output by the current code generation.



4.1.2 Removal of the Notes for Changing the Creation Destination Folder of Source Files by the Code Generator Tool

Summary 3 of the Revision History in the Chapter 5. Notes was changed.

See the following URL for further details.

https://www.renesas.com/search/keyword-search.html#genre=document&q=r20ts0196

Target devices:

 $RL78/G1A,\,RL78/G12,\,RL78/G13,\,RL78/G14,\,RL78/I1A,\,RL78/F12,\,RL78/F13,\,RL78/F14,\,RL78/F15,\,and\,RL78/L12$

Chapter 5. Correction History

This section describes correction history of RENESAS TOOL NEWS.

5.1 List of RENESAS TOOL NEWS

Issue Date	Document No.	Description	Device Concerned	Fixed version
Aug 22, 2017	R20TS0196EJ 0100	1. When Using Projects Created by the Previous Version of the Code Generator in V6.00.00 of CS+ for CC and V6.0.0 of e2 studio (RL78 Family)	RL78/G1A, RL78/G12, RL78/G13, RL78/G14, RL78/I1A, RL78/F12, RL78/F13, RL78/F14, RL78/F15, RL78/L12	V1.13.00
		3. When Changing the Creation Destination Folder of Source Files by the Code Generator Tool	RL78/G1A, RL78/G12, RL78/G13, RL78/G14, RL78/I1A, RL78/F12, RL78/F13, RL78/F14, RL78/F15, RL78/L12	V1.13.00

5.2 Cautions Details

5.2.1 RENESAS TOOL NEWS Document No. R20TS0196EJ0100

This issue has been corrected in CS+ for CC Code Generator Common V1.13.00.

1. When Using Projects Created by the Previous Version of the Code Generator in V6.00.00 of CS+ for CC and V6.0.0 of e2 studio (RL78 Family.

Target devices:

 $RL78/G1A,\ RL78/G12,\ RL78/G13,\ RL78/G14,\ RL78/I1A,\ RL78/F12,\ RL78/F13,\ RL78/F14,\ RL78/F15,\ and\ RL78/L12$

3. When Changing the Creation Destination Folder of Source Files by the Code Generator Tool. Target devices :

RL78/G1A, RL78/G12, RL78/G13, RL78/G14, RL78/I1A, RL78/F12, RL78/F13, RL78/F14, RL78/F15, and RL78/L12

For details of the problem, refer to the URL below.

https://www.renesas.com/search/keyword-search.html#genre=document&q=r20ts0196

Notice

- 1. Descriptions of circuits, software and other related information in this document are provided only to illustrate the operation of semiconductor products and application examples. You are fully responsible for the incorporation or any other use of the circuits, software, and information in the design of your product or system. Renesas Electronics disclaims any and all liability for any losses and damages incurred by you or third parties arising from the use of these circuits, software, or information
- 2. Renesas Electronics hereby expressly disclaims any warranties against and liability for infringement or any other disputes involving patents, copyrights, or other intellectual property rights of third parties, by or arising from the use of Renesas Electronics products or technical information described in this document, including but not limited to, the product data, drawing, chart, program, algorithm, application
- 3. No license, express, implied or otherwise, is granted hereby under any patents, copyrights or other intellectual property rights of Renesas Electronics or others.
- 4. You shall not alter, modify, copy, or otherwise misappropriate any Renesas Electronics product, whether in whole or in part. Renesas Electronics disclaims any and all liability for any losses or damages incurred by you or third parties arising from such alteration, modification, copy or otherwise misappropriation of Renesas Electronics products.
- 5. Renesas Electronics products are classified according to the following two quality grades: "Standard" and "High Quality". The intended applications for each Renesas Electronics product depends on the product's quality grade, as indicated below
 - "Standard": Computers; office equipment; communications equipment; test and measurement equipment; audio and visual equipment; home electronic appliances; machine tools; personal electronic equipment; and industrial robots etc.

"High Quality": Transportation equipment (automobiles, trains, ships, etc.); traffic control (traffic lights); large-scale communication equipment; key financial terminal systems; safety control equipment; etc Renesas Electronics products are neither intended nor authorized for use in products or systems that may pose a direct threat to human life or bodily injury (artificial life support devices or systems, surgical implantations etc.), or may cause serious property damages (space and undersea repeaters; nuclear power control systems; aircraft control systems; key plant systems; military equipment; etc.). Renesas Electronics disclaims any and all liability for any damages or losses incurred by you or third parties arising from the use of any Renesas Electronics product for which the product is not intended by Renesas

- 6. When using the Renesas Electronics products, refer to the latest product information (data sheets, user's manuals, application notes, "General Notes for Handling and Using Semiconductor Devices" in the reliability handbook, etc.), and ensure that usage conditions are within the ranges specified by Renesas Electronics with respect to maximum ratings, operating power supply voltage range, heat radiation characteristics, installation, etc. Renesas Electronics disclaims any and all liability for any malfunctions or failure or accident arising out of the use of Renesas Electronics products beyond such specified
- 7. Although Renesas Electronics endeavors to improve the quality and reliability of Renesas Electronics products, semiconductor products have specific characteristics such as the occurrence of failure at a certain rate and malfunctions under certain use conditions. Further, Renesas Electronics products are not subject to radiation resistance design. Please ensure to implement safety measures to guard them against the possibility of bodily injury, injury or damage caused by fire, and social damage in the event of failure or malfunction of Renesas Electronics products, such as safety design for hardware and software including but not limited to redundancy, fire control and malfunction prevention, appropriate treatment for aging degradation or any other appropriate measures by your own responsibility as warranty for your products/system. Because the evaluation of microcomputer software alone is very difficult and not practical, please evaluate the safety of the final products or systems manufactured by you.
- 8. Please contact a Renesas Electronics sales office for details as to environmental matters such as the environmental compatibility of each Renesas Electronics product. Please investigate applicable laws and regulations that regulate the inclusion or use of controlled substances, including without limitation, the EU RoHS Directive carefully and sufficiently and use Renesas Electronics products in compliance with all these applicable laws and regulations. Renesas Electronics disclaims any and all liability for damages or losses occurring as a result of your noncompliance with applicable laws and regulations
- 9. Renesas Electronics products and technologies shall not be used for or incorporated into any products or systems whose manufacture, use, or sale is prohibited under any applicable domestic or foreign laws or regulations. You shall not use Renesas Electronics products or technologies for (1) any purpose relating to the development, design, manufacture, use, stockpiling, etc., of weapons of mass destruction, such as nuclear weapons, chemical weapons, or biological weapons, or missiles (including unmanned aerial vehicles (UAVs)) for delivering such weapons, (2) any purpose relating to the development, design, manufacture, or use of conventional weapons, or (3) any other purpose of disturbing international peace and security, and you shall not sell, export, lease, transfer, or release Renesas Electronics products or technologies to any third party whether directly or indirectly with knowledge or reason to know that the third party or any other party will engage in the activities described above. When exporting, selling, transferring, etc., Renesas Electronics products or technologies, you shall comply with any applicable export control laws and regulations promulgated and administered by the governments of the
- 10. Please acknowledge and agree that you shall bear all the losses and damages which are incurred from the misuse or violation of the terms and conditions described in this document, including this notice, and hold Renesas Electronics harmless, if such misuse or violation results from your resale or making Renesas Electronics products available any third party.
- 11. This document shall not be reprinted, reproduced or duplicated in any form, in whole or in part, without prior written consent of Renesas Electronics
- 12. Please contact a Renesas Electronics sales office if you have any questions regarding the information contained in this document or Renesas Electronics products.
- (Note 1) "Renesas Electronics" as used in this document means Renesas Electronics Corporation and also includes its majority-owned subsidiaries
- (Note 2) "Renesas Electronics product(s)" means any product developed or manufactured by or for Renesas Electronics.

(Rev.3.0-1 November 2016)



SALES OFFICES

Renesas Electronics Corporation

http://www.renesas.com

Refer to "http://www.renesas.com/" for the latest and detailed information

Renesas Electronics America Inc. 2801 Scott Boulevard Santa Clara, CA 95050-2549, U.S.A. Tel: +1-408-588-6000, Fax: +1-408-588-6130

Renesas Electronics Canada Limited 9251 Yonge Street, Suite 8309 Richmond Hill, Ontario Canada L4C 9T3 Tel: +1-905-237-2004

Renesas Electronics Europe Limited
Dukes Meadow, Millboard Road, Bourne End, Buckinghamshire, SL8 5FH, U.K
Tel: +44-1628-585-100, Fax: +44-1628-585-900

Renesas Electronics Europe GmbH

Arcadiastrasse 10, 40472 Düsseldorf, Germany Tel: +49-211-6503-0, Fax: +49-211-6503-1327

Renesas Electronics (China) Co., Ltd.
Room 1709, Quantum Plaza, No.27 ZhiChunLu Haidian District, Beijing 100191, P.R.China Tel: +86-10-8235-1155, Fax: +86-10-8235-7679

Renesas Electronics (Shanghai) Co., Ltd.

Unit 301, Tower A, Central Towers, 555 Langao Road, Putuo District, Shanghai, P. R. China 200333 Tel: +86-21-2226-0888, Fax: +86-21-2226-0999

Renesas Electronics Hong Kong Limited Unit 1601-1611, 16/F., Tower 2, Grand Century Place, 193 Prince Edward Road West, Mongkok, Kowloon, Hong Kong Tel: +852-2265-6688, Fax: +852 2886-9022

Renesas Electronics Taiwan Co., Ltd. 13F, No. 363, Fu Shing North Road, Taipei 10543, Taiwan Tel: +886-2-8175-9600, Fax: +886 2-8175-9670

Renesas Electronics Singapore Pte. Ltd. 80 Bendemeer Road, Unit #06-02 Hyflux Innovation Centre, Singapore 339949 Tel: +65-6213-0200, Fax: +65-6213-0300

Renesas Electronics Malaysia Sdn.Bhd. Unit 1207, Block B, Menara Amcorp, Amcorp Tel: +60-3-7955-9390, Fax: +60-3-7955-9510

p Trade Centre, No. 18, Jln Persiaran Barat, 46050 Petaling Jaya, Selangor Darul Ehsan, Malaysia

Renesas Electronics India Pvt. Ltd. No.777C, 100 Feet Road, HAL II Stage, Indiranagar, Bangalore, India Tel: +91-80-67208700, Fax: +91-80-67208777

Renesas Electronics Korea Co., Ltd. 12F., 234 Teheran-ro, Gangnam-Gu, Seoul, 135-080, Korea Tel: +82-2-558-3737, Fax: +82-2-558-5141