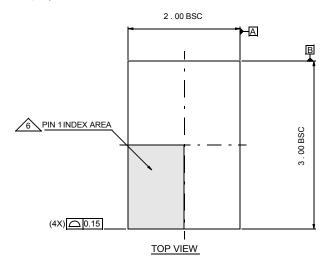
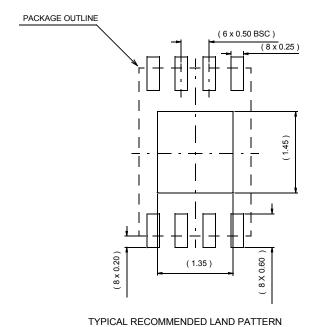
Package Outline Drawing

L8.2x3B

8 LEAD EXTREME THIN DUAL FLAT NO-LEAD PLASTIC PACKAGE (XDFN) Rev 2, 05/15



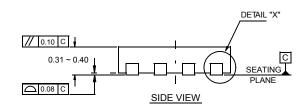


0.50 BSC

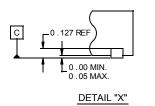
4

PIN 1 INDEX AREA

PIN 1 35+0.1/-0.15



BOTTOM VIEW



NOTES:

- Dimensions are in millimeters.
 Dimensions in () for Reference Only.
- 2. Dimensioning and tolerancing conform to ASME Y14.5m-1994.
- 3. Unless otherwise specified, tolerance : Decimal ± 0.05
- 4. Dimension b applies to the metallized terminal and is measured between 0.18mm and 0.30mm from the terminal tip.
- 5. Tiebar shown (if present) is a non-functional feature and may be located on any of the 4 sides (or ends).
- The configuration of the pin #1 identifier is optional, but must be located within the zone indicated. The pin #1 identifier may be either a mold or mark feature.
- Package thickness does not include any sawing burr as part of thickness measurement.

