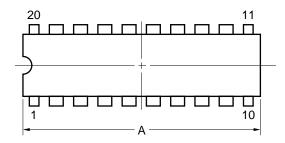
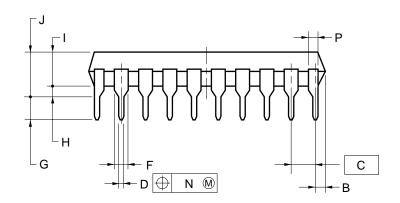
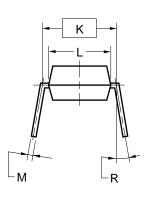
20-PIN PLASTIC DIP (7.62mm(300))







NOTES

- Each lead centerline is located within 0.25 mm of its true position (T.P.) at maximum material condition.
- 2. Item "K" indicates the distance between the centter locations of PCB hole rows.

The distance between the center of leads when formed parallel is 8.0 mm TYP. .

ITEM	MILLIMETERS
Α	25.40 MAX.
В	1.27 MAX.
С	2.54 (T.P.)
D	0.50±0.10
F	1.2 MIN.
G	3.2±0.3
Н	0.51 MIN.
ı	4.31 MAX.
J	5.08 MAX.
K	7.62 (T.P.)
L	7.35
М	$0.25^{+0.10}_{-0.05}$
N	0.25
P	1.0 MIN.
R	0~15°

P20C-100-300WA-2