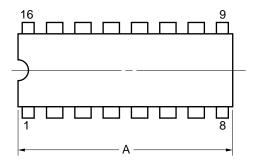
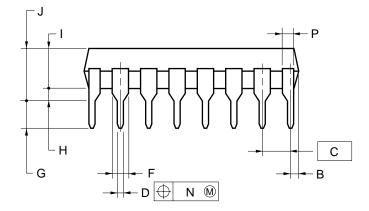
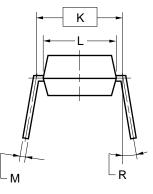
## 16-PIN PLASTIC DIP (7.62mm(300))







## NOTES

- 1. Each lead centerline is located within 0.25 mm of its true position (T.P.) at maximum material condition.
- Item "K" indicates the distance between the center locations of PCB hole rows.
  The distance between the center of leads when formed parallel is 8.0 mm TYP. .

ITEM	MILLIMETERS
А	20.32 MAX.
В	1.27 MAX.
С	2.54 (T.P.)
D	0.50±0.10
F	1.2 MIN.
G	3.2±0.3
Н	0.51 MIN.
I	4.31 MAX.
J	5.08 MAX.
К	7.62 (T.P.)
L	7.35
М	$0.25\substack{+0.10 \\ -0.05}$
Ν	0.25
Р	1.0 MIN.
R	0~15°
P16C-100-300WA-2	