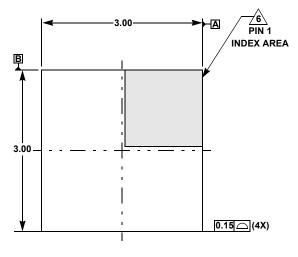
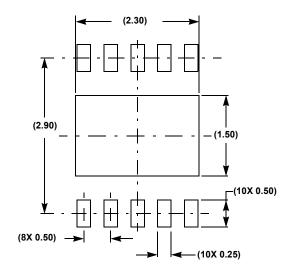
Package Outline Drawing

L10.3x3A

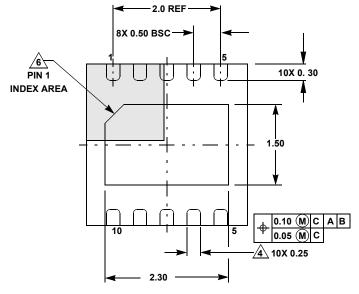
10 LEAD THIN DUAL FLAT NO-LEAD PLASTIC PACKAGE Rev 7, 1/17



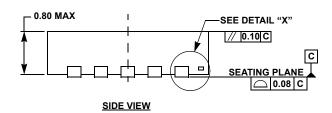
TOP VIEW

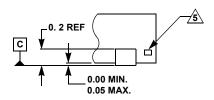


TYPICAL RECOMMENDED LAND PATTERN



BOTTOM VIEW





DETAIL "X"

NOTES:

- Dimensions are in millimeters.
 Dimensions in () for Reference Only.
- 2. Dimensioning and tolerancing conform to ASME Y14.5m-1994.
- 3. Unless otherwise specified, tolerance: Decimal ± 0.05 Angular $\pm 2.50^{\circ}$.
- Dimension applies to the metallized terminal and is measured between 0.15mm and 0.30mm from the terminal tip.
- <u>5</u> Tiebar shown (if present) is a non-functional feature and may be located on any of the 4 sides (or ends).
- The configuration of the pin #1 identifier is optional, but must be located within the zone indicated. The pin #1 identifier may be either a mold or mark feature.