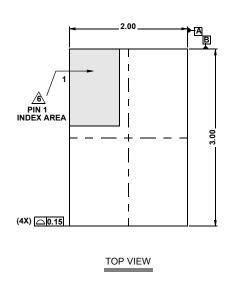
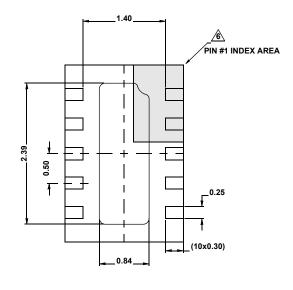
Package Outline Drawing

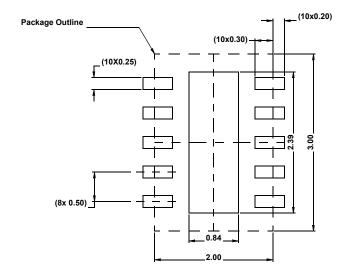
L10.3x2

10 LEAD THIN DUAL FLAT NO-LEAD PLASTIC PACKAGE WITH E-PAD (TDFN) Rev 1, 4/15

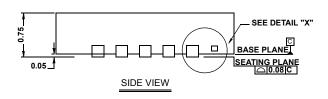


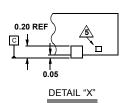


BOTTOM VIEW



TYPICAL RECOMMENDED LAND PATTERN





NOTES:

- Dimensions are in mm. Dimensions in () for reference only.
 Dimensioning and tolerancing conform to AMSEY14.5m-1994.
- 3. Unless otherwise specified, tolerance : Decimal ± 0.05
- 4. Dimension b applies to the metalized terminal and is measured between 0.18mm and 0.30mm from the terminal tip.
- Tiebar shown (if present) is a non-functional feature and may be located on any of the 4 sides (or ends).
- The configuration of the pin #1 identifier is optional, but must be located within the zone indicated. The pin #1 identifier may be either a mold or