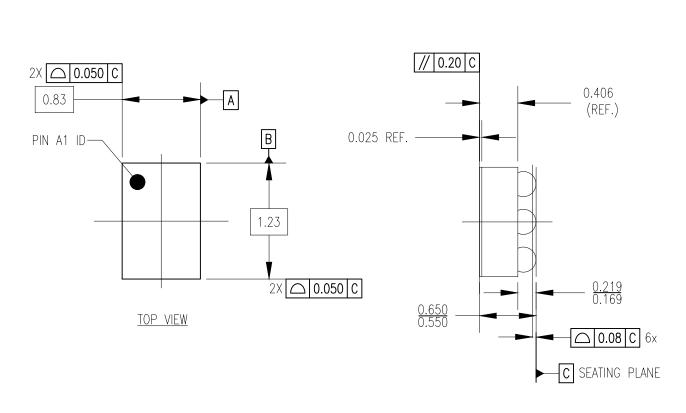
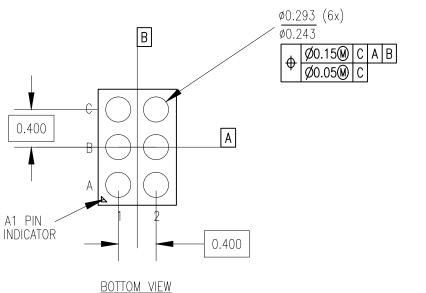


6-DSBGA Package Outline Drawing

SIDE VIEW

0.83 x 1.23 mm Body,0.4mm Pitch AHG6D1, PSC-4734-01, Rev 00, Page 1





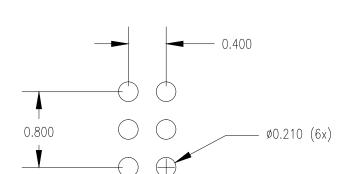
NOTES:

- 1. ALL DIMENSIONS AND TOLERANCES ARE PER ASME Y14.5M-1994.
- 2. ALL DIMENSIONS ARE IN MILLIMETERS.



6-DSBGA Package Outline Drawing 0.83 x 1.23 mm Body,0.4mm Pitch

AHG6D1, PSC-4734-01, Rev 00, Page 2



RECOMMENDED LAND PATTERN DIMENSION

NOTES:

- 1. ALL DIMENSIONS AND TOLERANCES ARE PER ASME Y14.5M-1994.
- 2. ALL DIMENSIONS ARE IN MILLIMETERS.
- 3. LAND PATTERN RECOMMENDATION PER IPC-7351B GENERIC REQUIREMENT FOR SURFACE MOUNT DESIGN AND LAND PATTERN.

| Package Revision History | | | |
|--------------------------|--------|---------|-----------------|
| Date C | reated | Rev No. | Description |
| | | | |
| Nov 14 | , 2017 | Rev 00 | Initial Release |