

Integrated Device Technology

89HP0508P Repeater Evaluation Board

89KTP0508P kit for 5Gbps, 16-lane PCIe 2.1 Applications

POWER MANAGEMENT: | ANALOGIA RE | INTERFACE & CONNECTIVITY | CLOCKS & TIMING | MEMORY & LOGIC | TOUCH & USER INTERFACE | VIDEO & DISPLAY | AUDIO

FEATURES

- Contains four 89HP0508P Repeaters that compensates for PCB trace attenuation and ISI jitter
- 16-lane PCle adapter card with full PCle protocol support
- Configurable via USB or I²C interfaces using IDT Windows GUI
- EEPROM supports automatic download of configuration data to all four P0508P repeaters
- Enables individual channel configurations of ten parameters including: receiver equalization and threshold voltage, transmit swing and de-emphasis, etc.
- · LEDs indicate active lanes
- Switches allow disabling individual lanes
- Multiple power connection options
- Card format: 7.5" x 4.75", non-standard size. Use requires an open chassis
- Works with passive trace cards to extend FR4 traces, also available from IDT (6", 12", 24").

Benefits


- Quick, convenient evaluation of IDT's 89HP0508P repeater operation
- Extends trace length by increasing signal eye opening in terms of voltage and timing margins
- Minimizes BER, improving system performance and reliability
- Can speed design time and reduce risk by eliminating signal integrity issues

Kit Contents

- 1-89HP0508P 16-lane, PCle 2.1 Repeater Evaluation Board
- 1- CD with Windows GUI software and design documentation
- 1-89HP0508P Evaluation Board User's Guide document
- Order Number: 89KTP0508P

System Requirements

- PC or Server with x16-lane PCle slot
- Desktop or notebook PC with Windows NT, Win7 or Vista to use IDT configuration GUI
- USB cable to connect PC for GUI
- Target add-in cards for system tests



Device Overview

The 89HP0508P Repeater Evaluation Board is designed to enable quick in-system testing of IDT's 8-channel, 5Gbps, PCle 2.1 Repeater IC product.

The Board features a full 16-lane connection from host through the repeater to an end-point device installed in the PCle slot. Any width adapter card, from a 1-lane SATA card to a 16-lane graphics accelerator, can be plugged into the top-edge PCle slot. There is a USB to I²C bridge circuit which allows convenient connection to a PC for accessing the Repeaters via IDT's Repeater Configuration Utility (GUI). An I²C connection is also provided for the same control capability when using an external USB to I²C adapter and IDT's Repeater GUI. The receiver, transmitter, and other device configuration parameters can be adjusted to provide optimum operating margins by using the GUI.

The Eval Board is used by inserting it into a desktop PC or server, and then plugging an end point card (SATA, Ethernet, USB3, etc.) into the 16-lane slot on top, as shown in the example diagram and photo on the following page. Passive trace cards can be used to extend the data signal to emulate a planned system design. Note that the resulting card stack will require an open chassis test environment. IDT's Technical Applications Support team can provide configuration information for different channel lengths and system architectures.

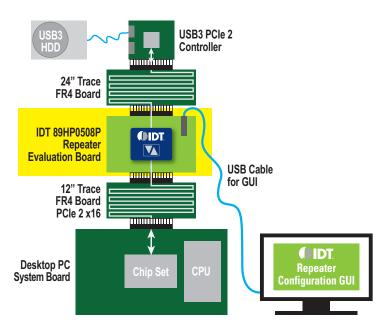
IDT | THE ANALOG + DIGITAL COMPANY 89HP0508P PRODUCT BRIEF 1

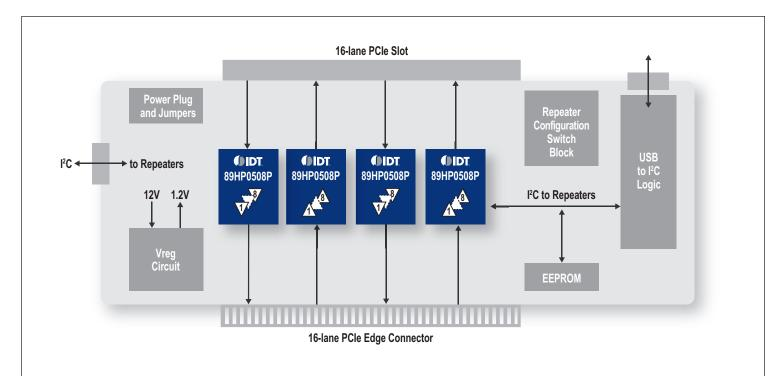
DWER MANAGEMENT | ANALOG & RF | INTERFACE & CONNECTIVITY | CLOCKS & TIMING | MEMORY & LOGIC | TOUCH & USER INTERFACE | VIDEO & DISPLAY | AUDIO



Example Use

This simple example shows the 89HP0508P Evaluation Board used to extend 5Gbps signals across a 24-inch passive trace card to a USB3 controller and over another 12-inch extender card between the host system.





Block Diagram

A block diagram of the 89HP0508P Repeater Evaluation Board is shown above. The board design includes four 8-channel 89HP0508P Repeaters implemented in a unidirectional architecture.

Discover what IDT know-how can do for you: www.IDT.com/go/SIP

DISCLAMER Integrated Device Technology, Inc. (IDT) and its subsidiaries reserve the right to modify the products and/or specifications described herein at any time and at IDT's sole discretion. All information in this document, including descriptions of product features and performs of the described products are determined in the insulgangeniest state and are not guaranteed to partition the same way when installed in customer products. The information contained herein is provided without representation or warranty of any kind, whether express or implical, including variance of the inflience of

PB_89HP0508P_REVA0612