

RI600PX

Real-Time Operating System

User's Manual: Coding

Target Device RX Family with MPU (Memory Protection Unit)

All information contained in these materials, including products and product specifications, represents information on the product at the time of publication and is subject to change by Renesas Electronics Corp. without notice. Please review the latest information published by Renesas Electronics Corp. through various means, including the Renesas Electronics Corp. website (http://www.renesas.com).

Notice

- Descriptions of circuits, software and other related information in this document are provided only to illustrate the operation of semiconductor products and application examples. You are fully responsible for the incorporation of these circuits, software, and information in the design of your equipment. Renesas Electronics assumes no responsibility for any losses incurred by you or third parties arising from the use of these circuits, software, or information.
- Renesas Electronics has used reasonable care in preparing the information included in this document, but Renesas Electronics
 does not warrant that such information is error free. Renesas Electronics assumes no liability whatsoever for any damages
 incurred by you resulting from errors in or omissions from the information included herein.
- 3. Renesas Electronics does not assume any liability for infringement of patents, copyrights, or other intellectual property rights of third parties by or arising from the use of Renesas Electronics products or technical information described in this document. No license, express, implied or otherwise, is granted hereby under any patents, copyrights or other intellectual property rights of Renesas Electronics or others.
- 4. You should not alter, modify, copy, or otherwise misappropriate any Renesas Electronics product, whether in whole or in part. Renesas Electronics assumes no responsibility for any losses incurred by you or third parties arising from such alteration, modification, copy or otherwise misappropriation of Renesas Electronics product.
- 5. Renesas Electronics products are classified according to the following two quality grades: "Standard" and "High Quality". The recommended applications for each Renesas Electronics product depends on the product's quality grade, as indicated below.
 - "Standard": Computers; office equipment; communications equipment; test and measurement equipment; audio and visual equipment; home electronic appliances; machine tools; personal electronic equipment; and industrial robots etc.
 - "High Quality": Transportation equipment (automobiles, trains, ships, etc.); traffic control systems; anti-disaster systems; anti-crime systems; and safety equipment etc.

Renesas Electronics products are neither intended nor authorized for use in products or systems that may pose a direct threat to human life or bodily injury (artificial life support devices or systems, surgical implantations etc.), or may cause serious property damages (nuclear reactor control systems, military equipment etc.). You must check the quality grade of each Renesas Electronics product before using it in a particular application. You may not use any Renesas Electronics product for any application for which it is not intended. Renesas Electronics shall not be in any way liable for any damages or losses incurred by you or third parties arising from the use of any Renesas Electronics product for which the product is not intended by Renesas Electronics.

- 6. You should use the Renesas Electronics products described in this document within the range specified by Renesas Electronics, especially with respect to the maximum rating, operating supply voltage range, movement power voltage range, heat radiation characteristics, installation and other product characteristics. Renesas Electronics shall have no liability for malfunctions or damages arising out of the use of Renesas Electronics products beyond such specified ranges.
- 7. Although Renesas Electronics endeavors to improve the quality and reliability of its products, semiconductor products have specific characteristics such as the occurrence of failure at a certain rate and malfunctions under certain use conditions. Further, Renesas Electronics products are not subject to radiation resistance design. Please be sure to implement safety measures to guard them against the possibility of physical injury, and injury or damage caused by fire in the event of the failure of a Renesas Electronics product, such as safety design for hardware and software including but not limited to redundancy, fire control and malfunction prevention, appropriate treatment for aging degradation or any other appropriate measures. Because the evaluation of microcomputer software alone is very difficult, please evaluate the safety of the final products or systems manufactured by you.
- 8. Please contact a Renesas Electronics sales office for details as to environmental matters such as the environmental compatibility of each Renesas Electronics product. Please use Renesas Electronics products in compliance with all applicable laws and regulations that regulate the inclusion or use of controlled substances, including without limitation, the EU RoHS Directive. Renesas Electronics assumes no liability for damages or losses occurring as a result of your noncompliance with applicable laws and regulations.
- 9. Renesas Electronics products and technology may not be used for or incorporated into any products or systems whose manufacture, use, or sale is prohibited under any applicable domestic or foreign laws or regulations. You should not use Renesas Electronics products or technology described in this document for any purpose relating to military applications or use by the military, including but not limited to the development of weapons of mass destruction. When exporting the Renesas Electronics products or technology described in this document, you should comply with the applicable export control laws and regulations and follow the procedures required by such laws and regulations.
- 10. It is the responsibility of the buyer or distributor of Renesas Electronics products, who distributes, disposes of, or otherwise places the product with a third party, to notify such third party in advance of the contents and conditions set forth in this document, Renesas Electronics assumes no responsibility for any losses incurred by you or third parties as a result of unauthorized use of Renesas Electronics products.
- 11. This document may not be reproduced or duplicated in any form, in whole or in part, without prior written consent of Renesas Electronics.
- 12. Please contact a Renesas Electronics sales office if you have any questions regarding the information contained in this document or Renesas Electronics products, or if you have any other inquiries.
- (Note 1) "Renesas Electronics" as used in this document means Renesas Electronics Corporation and also includes its majority-owned subsidiaries.
- (Note 2) "Renesas Electronics product(s)" means any product developed or manufactured by or for Renesas Electronics.

How to Use This Manual

Readers This manual is intended for users who design and develop application system using RX

MCU family.

This manual is intended for users to understand the functions of real-time OS "RI600PX" **Purpose**

manufactured by Renesas Electronics, described the organaization listed below.

Organization This manual can be broadly divided into the following units.

CHAPTER 1 OVERVIEW

CHAPTER 2 SYSTEM BUILDING

CHAPTER 3 MEMORY PROTECTION FUNCTIONS CHAPTER 4 TASK MANAGEMENT FUNCTIONS

CHAPTER 5 TASK DEPENDENT SYNCHRONIZATION FUNCTIONS

CHAPTER 6 TASK EXCEPTION HANDLING FUNCTIONS

CHAPTER 7 SYNCHRONIZATION AND COMMUNICATION FUNCTIONS

CHAPTER 8 EXTENDED SYNCHRONIZATION AND COMMUNICATION FUNCTIONS

CHAPTER 9 MEMORY POOL MANAGEMENT FUNCTIONS

CHAPTER 10 TIME MANAGEMENT FUNCTIONS

CHAPTER 11 SYSTEM STATE MANAGEMENT FUNCTIONS CHAPTER 12 INTERRUPT MANAGEMENT FUNCTIONS

CHAPTER 13 SYSTEM CONFIGURATION MANAGEMENT FUNCTIONS

CHAPTER 14 OBJECT RESET FUNCTIONS

CHAPTER 15 SYSTEM DOWN

CHAPTER 16 SCHEDULING FUNCTION CHAPTER 17 SYSTEM INITIALIZATION CHAPTER 18 DATA TYPES AND MACROS

CHAPTER 19 SERVICE CALLS

CHAPTER 20 SYSTEM CONFIGURATION FILE CHAPTER 21 CONFIGURATOR cfg600px

CHAPTER 22 TABLE GENARATION UTILITY mkritblpx

APPENDIX A WINDOW REFERENCE

APPENDIX B FLOATING-POINT OPERATION FUNCTION

APPENDIX C DSP FUNCTION

APPENDIX D STACK SIZE ESTIMATION

How to Read This Manual It is assumed that the readers of this manual have general knowledge in the fields of electrical engineering, logic circuits, microcomputers, C language, and assemblers.

To understand the hardware functions of the RX MCU

-> Refer to the User's Manual of each product.

Conventions Data significance: Higher digits on the left and lower digits on the right

Note: Footnote for item marked with Note in the text
Caution: Information requiring particular attention

Remark: Supplementary information

Numeric representation: Decimal ... XXXX

Hexadecimal ... 0xXXXX

Prefixes indicating power of 2 (address space and memory capacity):

K (kilo) 2^{10} - = 1024 M (mega) 2^{20} = 1024²

up4(data): A value in which data is rounded up to the multiple of 4.

down(*data*): A integer part of *data*.

Related Documents

The related documents indicated in this publication may include preliminary versions. However, preliminary versions are not marked as such.

. iono roi, promininally roisions are not mainted as each				
Document Name		Document No.		
RI Series	Start	R20UT0751E		
N Selies	Message	R20UT0756E		
RI600PX	Coding	This document		
KIOOOFX	Debug	R20UT0950E		

Caution The related documents listed above are subject to change without notice. Be sure to use the latest edition of each document when designing.

All trademarks or registered trademarks in this document are the property of their respective owners.

TABLE OF CONTENTS

CHAPTER 1 OVERVIEW 14
1.1 Outline 14
1.1.1 Real-time OS 14
1.1.2 Multi-task OS 14
1.1.3 Memory protection function 14
CHAPTER 2 SYSTEM BUILDING 15
2.1 Outline 15
2.2 Coding Processing Programs 16
2.3 Coding System Configuration File 16
2.4 Coding User-Own Coding Module 17
2.5 Creating Load Module 18
2.6 Build Options 23
2.6.1 Service call information files and "-ri600_preinit_mrc" compiler option 2
2.6.2 Compiler option for the boot processing file 24
2.6.3 Kernel library 25
2.6.4 Arrangement of section 26
2.6.5 Initialized data section 29
CHAPTER 3 MEMORY PROTECTION FUNCTIONS 30
3.1 Outline 30
3.2 Domain, Memory object, Access permission vector 30
3.3 Restriction in the Number of Memory Objects 32
3.4 Trusted Domain 32
3.5 Change Access Permission 32
3.6 Protection of User Stack 32
3.7 Check Access Permission 33
3.8 Processor Mode 33
3.9 Enable MPU (Memory Protection Unit) 33
3.10 Access Exception Handler (_RI_sys_access_exception()) 34
3.10.1 User-Own Coding Module 34
3.11 Design of Memory Map 36
3.11.1 The Restrictions regarding the Address of Memory Objects 36
3.11.2 Area That Should Be the Inside of Memory Objects 36
3.11.3 Area That Should Be the Outside of Memory Objects 37
CHAPTER 4 TASK MANAGEMENT FUNCTIONS 38
4.1 Outline 38
4.2 Tasks 38
4.2.1 Task state 38
4.2.2 Task priority 40

4.2.3 Basic form of tasks 41
4.2.4 Internal processing of task 42
4.2.5 Processor mode of task 42
4.3 Create Task 43
4.4 Delete Task 45
4.5 Activate Task 46
4.5.1 Activate task with queuing 46
4.5.2 Activate task without queuing 47
4.6 Cancel Task Activation Requests 48
4.7 Terminate Task 49
4.7.1 Terminate invoking task 49
4.7.2 Terminate Another task 50
4.8 Change Task Priority 51
4.9 Reference Task Priority 52
4.10 Reference Task State 53
4.10.1 Reference task state 53
4.10.2 Reference task state (simplified version) 54
CHAPTER 5 TASK DEPENDENT SYNCHRONIZATION FUNCTIONS 55
5.1 Outline 55
5.2 Put Task to Sleep 55
5.2.1 Waiting forever 55
5.2.2 With time-out 56
5.3 Wake-up Task 57
5.4 Cancel Task Wake-up Requests 58
5.5 Forcibly Release Task from Waiting 59
5.6 Suspend Task 60
5.7 Resume Suspended Task 61
5.7.1 Resume suspended task 61
5.7.2 Forcibly resume suspended task 62
5.8 Delay Task 63
5.9 Differences Between Sleep with Time-out and Delay 64
CHAPTER 6 TASK EXCEPTION HANDLING FUNCTIONS 65
6.1 Outline 65
6.2 Task Exception Handling Routines 66
6.2.1 Basic form of task exception handling routines 66
6.2.2 Internal processing of task exception handling routine 67
6.2.3 The starting conditions of task exception handling routines 68
6.3 Define Task Exception Handling Routine 69
6.4 Cancel a Definition of Task Exception Handling Routine 70
6.5 Request Task Exception 71
6.6 Disable and Enable Task Exception 72
6.7 Reference Task Exception Disabled State 73
6.8 Reference Task Exception State 74
CHAPTER 7 SYNCHRONIZATION AND COMMUNICATION FUNCTIONS 75

	tline 75
	maphores 75
	.2.1 Create semaphore 76
	.2.2 Delete semaphore 77
	.2.3 Acquire semaphore resource 78
	.2.4 Release semaphore resource 81
7	.2.5 Reference semaphore state 82
Eventflag	
	.3.1 Create eventflag 84
	.3.2 Delete Eventflag 85
	.3.3 Set eventflag 86
	.3.4 Clear eventflag 87
	.3.5 Check bit pattern 88
	.3.6 Reference eventflag state 93
Data Queu	
	.4.1 Create data queue 95
	.4.2 Delete data queue 96
	.4.3 Send to data queue 97
	.4.4 Forced send to data queue 102
	.4.5 Receive from data queue 103
	.4.6 Reference data queue state 108
Mailboxes	
	.5.1 Messages 109
	.5.2 Create mailbox 111
	.5.3 Delete mailbox 112
	.5.4 Send to mailbox 113
	.5.5 Receive from mailbox 114
,	.5.6 Reference mailbox state 117
CHARTE	R 8 EXTENDED SYNCHRONIZATION AND COMMUNICATION FUNCTIONS.
	118
8.1 Ou	tline 118
8.2 Mu	texes 118
8	.2.1 Priority inversion problem 119
8	.2.2 Current priority and base priority 119
8	.2.3 Simplified priority ceiling protocol 119
8	.2.4 Differences from semaphores 120
8	.2.5 Create mutex 121
8	.2.6 Delete mutex 122
8	.2.7 Lock mutex 123
8	.2.8 Unlock mutex 128
8	.2.9 Reference mutex state 129
Message E	Suffers 130
	.3.1 Create message buffer 131
	.3.2 Delete message buffer 132
	.3.3 Send to message buffer 133
	.3.4 Receive from message buffer 138
8	.3.5 Reference message buffer state 143

CHAPTER 9 MEMORY POOL MANAGEMENT FUNCTIONS ... 144

9.1 Outline 144
Fixed-Sized Memory Pools 145
9.2.1 Create fixed-sized memory pool 145
9.2.2 Delete fixed-sized memory pool 147
9.2.3 Acquire fixed-sized memory block 148
9.2.4 Release fixed-sized memory block 153
9.2.5 Reference fixed-sized memory pool state 154
Variable-Sized Memory Pools 155
9.3.1 Size of Variable-sized memory block 155
9.3.2 Create variable-sized memory pool 156
9.3.3 Delete variable-sized memory pool 157
9.3.4 Acquire variable-sized memory block 158
9.3.5 Release variable-sized memory block 163
9.3.6 Reference variable-sized memory pool state 164
CHAPTER 10 TIME MANAGEMENT FUNCTIONS 165
10.1 Outline 165
10.2 System Time 165
10.2.1 Base clock timer interrupt 165
10.2.2 Base clock interval 165
10.3 Timer Operations 166
10.4 Delay Task 166
10.5 Time-out 166
10.6 Cyclic Handlers 167
10.6.1 Basic form of cyclic handler 167
10.6.2 Processing in cyclic handler 168
10.6.3 Create cyclic handler 169
10.6.4 Delete cyclic handler 170
10.6.5 Start cyclic handler operation 171
10.6.6 Stop cyclic handler operation 173
10.6.7 Reference cyclic handler state 174
10.7 Alarm Handlers 175
10.7.1 Basic form of alarm handler 175
10.7.2 Processing in alarm handler 176
10.7.3 Create alarm handler 177
10.7.4 Delete alarm handler 178
10.7.5 Start alarm handler operation 179
10.7.6 Stop alarm handler operation 180
10.7.7 Reference Alarm Handler State 181
10.8 System Time 182
10.8.1 Set system time 182
10.8.2 Reference system time 183
10.9 Base Clock Timer Initialization Routine (_RI_init_cmt_knl()) 184
10.9.1 User-own cording module 184

CHAPTER 11 SYSTEM STATE MANAGEMENT FUNCTIONS ... 186

11.1	Outline 186
11.2	Rotate Task Precedence 186
11.3	Reference Task ID in the RUNNING State 188
11.4	Lock and Unlock the CPU 189
11.5	Reference CPU Locked State 191
	Disable and Enable Dispatching 192
	Reference Dispatching Disabled State 193
	Reference Context Type 194
11.9	Reference Dispatch Pending State 195
CHAPTE	ER 12 INTERRUPT MANAGEMENT FUNCTIONS 196
12 1	Interrupt Type 196
	Fast Interrupt of the RX-MCU 196
	•
	CPU Exception 196
	Base Clock Timer Interrupt 197
	Multiple Interrupts 197
12.6	Interrupt Handlers 198
	12.6.1 Basic form of interrupt handlers 198
	12.6.2 Register interrupt handler 199
12.7	Maskable Interrupt Acknowledgement Status in Processing Programs 199
12.8	Prohibit Maskable Interrupts 200
	12.8.1 Move to the CPU locked state by using loc_cpu, iloc_cpu 200
	12.8.2 Change PSW.IPL by using chg_ims, ichg_ims 200
	12.8.3 Change PSW.I and PSW.IPL directly (only for handlers) 200
CHAPTE	ER 13 SYSTEM CONFIGURATION MANAGEMENT FUNCTIONS 201
_	Outline 201
13.2	Reference Version Information 201
CHAPTE	ER 14 OBJECT RESET FUNCTIONS 202
14.1	Outline 202
	Reset Data Queue 202
	Reset Mailbox 203
	Reset Message Buffer 204
	•
	Reset Fixed-sized Memory Pool 205
14.6	Reset Variable-sized Memory Pool 206
CHAPTE	ER 15 SYSTEM DOWN 207
15 1	Outline 207
_	User-Own Coding Module 207
13.4	_
	15.2.1 System down routine (_RI_sys_dwn()) 207
	15.2.2 Parameters of system down routine 208
CHAPTE	ER 16 SCHEDULING FUNCTION 212

16.1	Outline 212
16.2	Processing Unit and Precedence 212
16.3	Task Drive Method 212
16.4	Task Scheduling Method 213
	16.4.1 Ready queue 213
16.5	Task Scheduling Lock Function 214
	Idling 215
	Task Scheduling in Non-Tasks 215
CHAPT	ER 17 SYSTEM INITIALIZATION 216
17.1	Outline 216
17.2	Boot Processing File (User-Own Coding Module) 217
	17.2.1 Boot processing function (PowerON_Reset_PC()) 217
	17.2.2 Include kernel_ram.h and kernel_rom.h 218
	17.2.3 Compiler option for boot processing file 218
	17.2.4 Example of the boot processing file 219
17.3	Kernel Initialization Module (vsta_knl, ivsta_knl) 221
	Section Initialization Function (_INITSCT()) 222
17.4	17.4.1 Section information file (User-Own Coding Module) 223
17.5	Registers in Fixed Vector Table / Exception Vector Table 225
17.0	Registers in Fixed vector rubie / Exception vector rubie 220
CHAPT	ER 18 DATA TYPES AND MACROS 226
18.1	Data Types 226
	Constant macros 227
18.3	Function Macros 232
	18.3.1 Macros for Error Code 232
	18.3.2 Macros for Data Queue 232
	18.3.3 Macros for Fixed-sized Memory Pool 232
	18.3.4 Macros for Domain 232
	18.3.5 Access permission 233
	10.3.3 Access permission 233
CHAPT	ER 19 SERVICE CALLS 234
19.1	Outline 234
	19.1.1 Method for calling service calls 235
19.2	Explanation of Service Call 236
Task ma	nagement functions 238
Task de	pendent synchronization functions 262
	ception handling functions 280
Task ex	
	•
Synchro	nization and communication functions (semaphores) 290
Synchron Synchron	nization and communication functions (semaphores) 290 nization and communication functions (eventflags) 303
Synchron Synchron Synchron	nization and communication functions (semaphores) 290 nization and communication functions (eventflags) 303 nization and communication functions (data queues) 319
Synchron Synchron Synchron	nization and communication functions (semaphores) 290 nization and communication functions (eventflags) 303 nization and communication functions (data queues) 319 nization and communication functions (mailboxes) 339
Synchron Synchron Synchron Extended	nization and communication functions (semaphores) 290 nization and communication functions (eventflags) 303 nization and communication functions (data queues) 319 nization and communication functions (mailboxes) 339 d synchronization and communication functions (mutexes) 353
Synchron Synchron Synchron Extended Extended	nization and communication functions (semaphores) 290 nization and communication functions (eventflags) 303 nization and communication functions (data queues) 319 nization and communication functions (mailboxes) 339 d synchronization and communication functions (mutexes) 353 d synchronization and communication functions (message buffers) 368
Synchron Synchron Synchron Extende Extende Memory	nization and communication functions (semaphores) 290 nization and communication functions (eventflags) 303 nization and communication functions (data queues) 319 nization and communication functions (mailboxes) 339 d synchronization and communication functions (mutexes) 353

Time management functions 419
System state management functions 440
Interrupt management functions 457
System configuration management functions 461
Object reset functions 464
Memory object management functions 470

CHAPTER 20 SYSTEM CONFIGURATION FILE ... 481

20.1 Outline ... 481
20.2 Default System Configuration File ... 482
20.2 Configuration Information (static ARI)

20.3 Configuration Information (static API) ... 482

System Information (system) 483

Note Concerning system. context 486

20.5.1 Note concerning FPU and DSP ... 486

20.5.2 Relationship with the compiler options "fint_register", "base" and "pid" ... 488

Base Clock Interrupt Information (clock) 489

Maximum ID (maxdefine) 491

Domain Definition (domain[]) 497

Memory Object Definition (memory_object[]) 498

Task Information (task[]) 500

Semaphore Information (semaphore[]) 504

Eventflag Information (flag[]) 506

Data Queue Information (dataqueue[]) 508

Mailbox Information (mailbox[]) 510

Mutex Information (mutex[]) 512

Message Buffer Information (message_buffer[]) 513

Fixed-sized Memory Pool Information (memorypool[]) 515

Variable-sized Memory Pool Information (variable_memorypool[]) 517

Cyclic Handler Information (cyclic_hand[]) 519

Alarm Handler Information (alarm_hand1[]) 522

Relocatable Vector Information (interrupt_vector[]) 524

Fixed Vector/Exception Vector Information (interrupt_fvector[]) 527

RAM Capacity Estimation 530

20.23.1 BRI_RAM and RRI_RAM section ... 530

20.23.2 BURI_HEAP section ... 533

20.23.3 SURI_STACK section ... 533

20.23.4 SI section ... 533

Description Examples 534

CHAPTER 21 CONFIGURATOR cfg600px ... 539

21.1 Outline ... 539

21.2 Start cfg600px ... 540

21.2.1 Start cfg600px from command line ... 540

21.2.2 Start cfg600px from CubeSuite+ ... 540

CHAPTER 22 TABLE GENARATION UTILITY mkritblpx ... 541

- 22.1 Outline ... 541
 22.2 Start mkritblpx ... 542
 22.2.1 Start mkritblpx from command line ... 542
 22.2.2 Start mkritblpx from CubeSuite+ ... 542
- 22.3 Notes ... 542

APPENDIX A WINDOW REFERENCE ... 543

A.1 Description ... 543

APPENDIX B FLOATING-POINT OPERATION FUNCTION ... 557

- **B.1 When Using Floating-point Arithmetic Instructions in Tasks and Task Exception Handling**Routines ... 557
- **B.2 When Using Floating-point Arithmetic Instructions in Handlers ... 557**

APPENDIX C DSP FUNCTION ... 558

- C.1 When Using DSP Instructions in Tasks and Task Exception Handling Routines ... 558
- C.2 When Using DSP Instructions in Handlers ... 558

APPENDIX D STACK SIZE ESTIMATION ... 559

- D.1 Types of Stack ... 559
- D.2 Call Walker ... 559
- D.3 User Stack Size Estimation ... 560
- D.4 System Stack Size Estimation ... 561

CHAPTER 1 OVERVIEW

1.1 Outline

The RI600PX is a built-in real-time, multi-task OS that provides a highly efficient real-time, multi-task environment to increases the application range of processor control units.

The RI600PX is a high-speed, compact OS capable of being stored in and run from the ROM of a target system.

The RI600PX is based on the μ ITRON4.0 specification. Furthermore, the RI600PX supports the memory protection function specified by μ ITRON4.0 protection extension.

1.1.1 Real-time OS

Control equipment demands systems that can rapidly respond to events occurring both internal and external to the equipment. Conventional systems have utilized simple interrupt handling as a means of satisfying this demand. As control equipment has become more powerful, however, it has proved difficult for systems to satisfy these requirements by means of simple interrupt handling alone.

In other words, the task of managing the order in which internal and external events are processed has become increasingly difficult as systems have increased in complexity and programs have become larger.

Real-time OS has been designed to overcome this problem.

The main purpose of a real-time OS is to respond to internal and external events rapidly and execute programs in the optimum order.

1.1.2 Multi-task OS

A "task" is the minimum unit in which a program can be executed by an OS. "Multi-task" is the name given to the mode of operation in which a single processor processes multiple tasks concurrently.

Actually, the processor can handle no more than one program (instruction) at a time. But, by switching the processor's attention to individual tasks on a regular basis (at a certain timing) it appears that the tasks are being processed simultaneously.

A multi-task OS enables the parallel processing of tasks by switching the tasks to be executed as determined by the system

One important purpose of a multi-task OS is to improve the throughput of the overall system through the parallel processing of multiple tasks.

1.1.3 Memory protection function

1) High-reliability system

To reduce a possibility of being unable to detect program glitches when debugging the program and causing a trouble in the market after the system has been shipped from the factory, this OS assures the system of high reliability.

If memory data destruction occurs especially in a memory area in which the OS, etc. are stored, the system may produce a dangerous condition by, for example, operating erratically. However, since this OS is free of memory data corruptions, the system can continue operating normally, and is therefore assured of high system reliability.

2) Debug assistance

In systems without memory protection, a corruption of memory content by an illegal pointer behavior, etc. generally is not noticed until it actually comes to the surface as a trouble symptom. The cause of the trouble can only be identified by analyzing emulator's trace data, which requires a large amount of time. The RI600PX can detect a bug when an illegal memory access is committed, enabling the debugging efficiency to be greatly increased.



CHAPTER 2 SYSTEM BUILDING

This chapter describes how to build a system (load module) that uses the functions provided by the RI600PX.

2.1 Outline

System building consists in the creation of a load module using the files (kernel library, etc.) installed on the user development environment (host machine) from the RI600PX's supply media.

Figure 2-1 shows the procedure of system building.

Library Files
- Kernel Library SYSTEM CONFIGURATION User-own **Processing Programs** Coding Module FILE Standard Library Runtime Library CONFIGURATOR cfg600px Information Files C Compiler / Assembler Service call Information Files Object Files TABLE GENARATION **UTILITY** mkritblpx Table File Linker Load Module

Figure 2-1 Example of System Building

The RI600PX provides a sample program with the files necessary for generating a load module. The sample programs are stored in the following folder. The source files are stored in "appli" sub-folder.

<ri_sample> = <CubeSuite+_root>\SampleProjects\RX\device_name_RI600PX

- <CubeSuite+_root>
 Indicates the installation folder of CubeSuite+.
 The default folder is "C:\Program Files\Renesas Electronics\CubeSuite+\".



- SampleProjects

Indicates the sample project folder of CubeSuite+.

- RX

Indicates the sample project folder of RX MCU.

- device_name RI600PX

Indicates the sample project folder of the RI600PX. The project file is stored in this folder.

device name: Indicates the device name which the sample is provided.

2.2 Coding Processing Programs

Code the processing that should be implemented in the system.

In the RI600PX, the processing program is classified into the following five types, in accordance with the types and purposes of the processing that should be implemented.

- Tasks

A task is processing program that is not executed unless it is explicitly manipulated via service calls provided by the RI600PX, unlike other processing programs (interrupt handler, cyclic handler and alarm handler).

- Task Exception Handling Routines

When task exception is requested to a task, the task exception handling routine defined for the task is invoked. The requested exception code is passed to the task exception handling routine.

Cyclic Handlers

The cyclic handler is a routine started for every specified cycle time.

The RI600PX handles the cyclic handler as a "non-task (module independent from tasks)". Therefore, even if a task with the highest priority in the system is being executed, the processing is suspended when a specified activation cycle has come, and the control is passed to the cyclic handler.

- Alarm Handlers

The alarm handler is a routine started only once after the specified time.

The RI600PX handles the alarm handler as a "non-task (module independent from tasks)". Therefore, even if a task with the highest priority in the system is being executed, the processing is suspended when a specified activation cycle has come, and the control is passed to the cyclic handler.

- Interrupt Handlers

The interrupt handler is a routine started when an interrupt occurs.

The RI600PX handles the interrupt handler as a "non-task (module independent from tasks)". Therefore, even if a task with the highest priority in the system is being executed, the processing is suspended when an interrupt occurs, and the control is passed to the interrupt handler.

Note For details about the processing programs, refer to "CHAPTER 4 TASK MANAGEMENT FUNCTIONS", "CHAPTER 6 TASK EXCEPTION HANDLING FUNCTIONS", "CHAPTER 10 TIME MANAGEMENT FUNCTIONS", "CHAPTER 12 INTERRUPT MANAGEMENT FUNCTIONS".

2.3 Coding System Configuration File

Code the SYSTEM CONFIGURATION FILE required for creating information files that contain data to be provided for the RI600PX.

Note For details about the system configuration file, refer to "CHAPTER 20 SYSTEM CONFIGURATION FILE".



2.4 Coding User-Own Coding Module

- MEMORY PROTECTION FUNCTIONS

- Access Exception Handler (_RI_sys_access_exception())

The access exception handler will be invoked when a task or task exception handling routine accesses the memory that has not been permitted.

- TIME MANAGEMENT FUNCTIONS

Base Clock Timer Initialization Routine (_RI_init_cmt_knl())
 The base clock timer initialization routine is called at starting the RI600PX.

- SYSTEM DOWN

- System down routine (_RI_sys_dwn__())

The system down routine is called when the system down occurs.

- SYSTEM INITIALIZATION

- Boot processing file For details, refer to "17.2 Boot Processing File (User-Own Coding Module)".

Section information file (User-Own Coding Module)
 Informations for uninitialized data sections and initialized data sections are defined in the section information file.

2.5 Creating Load Module

Run a build on CubeSuite+ for files created in sections from "2.2 Coding Processing Programs" to "2.4 Coding User-Own Coding Module", and library files provided by the RI600PX and C compiler package, to create a load module.

1) Create or load a project

Create a new project, or load an existing one.

Note

See "RI Series Real-Time Operating System User's Manual: Start", "CubeSuite+ Integrated Development Environment User's Manual: Start" and the Release Notes of this product for details about creating a new project or loading an existing one.

2) Set a build target project

When making settings for or running a build, set the active project. If there is no subproject, the project is always active.

Note See "CubeSuite+ Integrated Development Environment User's Manual: RX Build" for details about setting the active project.

3) Confirm the version

Select the Realtime OS node on the project tree to open the Property panel.

Confirm the version of RI600PX to be used in the [Kernel version] property on the [RI600PX] tab.

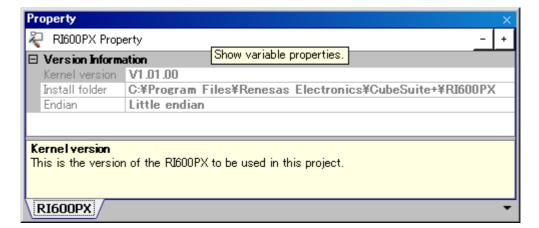


Figure 2-2 Property Panel: [RI600PX] Tab

4) Set build target files

For the project, add or remove build target files and update the dependencies.

Note See "CubeSuite+ Integrated Development Environment User's Manual: RX Build" for details about adding or removing build target files for the project and updating the dependencies.

The following lists the files required for creating a load module.

- Source files created in "2.2 Coding Processing Programs"
 - Processing programs (tasks, cyclic handlers, alarm handlers, interrupt handlers)
- System configuration file created in "2.3 Coding System Configuration File"
 - SYSTEM CONFIGURATION FILE

Note Specify "cfg" as the extension of the system configuration file name. If the extension is different, "cfg" is automatically added (for example, if you designate "aaa.c" as a file name, the file is named as "aaa.c.cfg").

- Source files created in "2.4 Coding User-Own Coding Module"
 - User-own coding module (system down routine, boot processing)
- Library files provided by the RI600PX
 - Kernel library (refer to "2.6.3 Kernel library")
- Library files provided by the C compiler package
 - Standard library, runtime library, etc.
- Note 1 If the system configuration file is added to the Project Tree panel, the Realtime OS generated files node is appeared.

The following information files are appeared under the Realtime OS generated files node. However, these files are not generated at this point in time.

- System information header file (kernel id.h)
- Service call definition file (kernel_sysint.h)
- ROM definition file (kernel_rom.h)
- RAM definition file (kernel_ram.h)
- System definition file (ri600.inc)
- CMT timer definition file (ri_cmt.h)
- Table file (ritable.src)

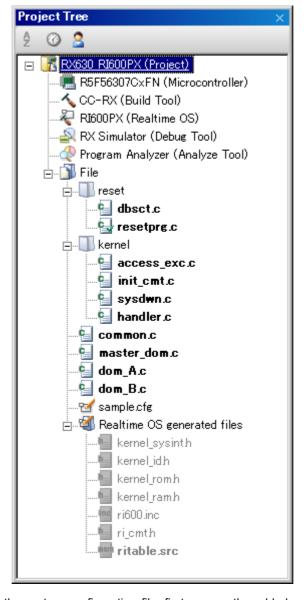


Figure 2-3 Project Tree Panel

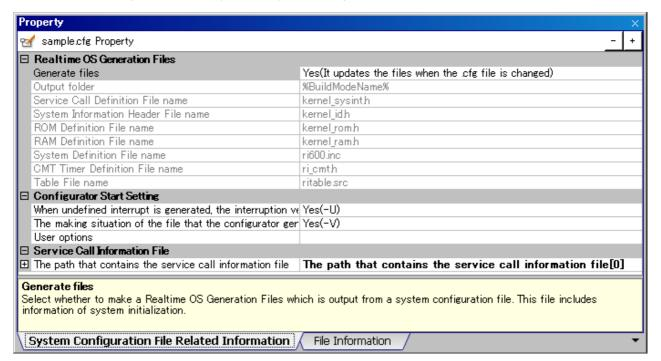
- Note 2 When replacing the system configuration file, first remove the added system configuration file from the project, then add another one again.
- Note 3 Although it is possible to add more than one system configuration files to a project, only the first file added is enabled. Note that if you remove the enabled file from the project, the remaining additional files will not be enabled; you must therefore add them again.

5) Set the output of Realtime OS generation files

Select the system configuration file on the project tree to open the Property panel.

On the [System Configuration File Related Information] tab, set the output of realtime OS generation files, etc.

Figure 2-4 Property Panel: [System Configuration File Related Information] Tab



6) Specify the output of a load module file

Set the output of a load module file as the product of the build.

Note See "CubeSuite+ Integrated Development Environment User's Manual: RX Build" for details about specifying the output of a load module file.

7) Set build options

Set the options for the compiler, assembler, linker, and the like.

Please be sure to refer to "2.6 Build Options".

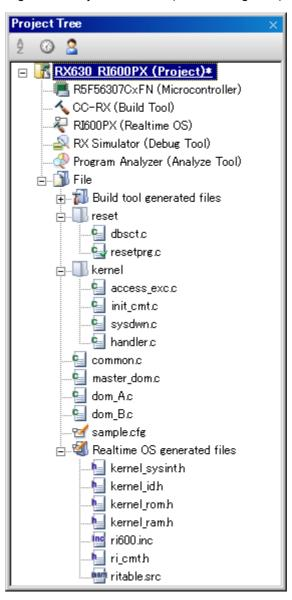
Note See "CubeSuite+ Integrated Development Environment User's Manual: RX Build" for details about setting build options.

8) Run a build

Run a build to create a load module.

Note See "CubeSuite+ Integrated Development Environment User's Manual: RX Build" for details about running a build.

Figure 2-5 Project Tree Panel (After Running Build)



9) Save the project

Save the setting information of the project to the project file.

Note See "CubeSuite+ Integrated Development Environment User's Manual: Start" for details about saving the project.

2.6 Build Options

This section explains the build options that should be especially noted.

2.6.1 Service call information files and "-ri600_preinit_mrc" compiler option

The service call information file (mrc files) are generated to the same folder as object files at compilation of the source files that includes kernel.h file.

The name of service calls used in the source files are outputted in the mrc files. It is necessary to input all files to the table generation utility mkritblpx. If there is a leaking in the input file, service call modules that application uses might not be linked. In this case, the system down will occur when the service call is issued.

On the other hand, if the mrc files which are generated in the past and which is invalid in now are input to the mkritblpx, the service call modules that are not used in the application may be linked. In this case, there is no problem in the operation of the RI600PX but the module size uselessly grows.

Specify "-ri600_preinit_mrc" compiler option for the source file that includes kernel.h file even if this option is not specified, there is no problem in the operation of the RI600PX but the service call module that is not used in the application may be linked

When application libraries are used, the mrc files that is generated at compilation of the library source should be inputted to the mkritblpx. If this way is difficult for you, make mrc file where name of using service calls is described (see belows), and input the mrc file to the mkritblpx.

Note, the system down will occur when the service call that is not linked is called.

-4-1-		
<pre>sta_tsk snd_mbx rcv mbx</pre>		
and mb		
SIIQ_IIIDX		
rati mhy		
prcv mbx		
PICV_MDX		

2.6.2 Compiler option for the boot processing file

It is necessary to set "-nostuff" option for the boot processing file ("resetprg.c" in the sample project) like a mention in "17.2.3 Compiler option for boot processing file". If not, the RI600PX does not work correctly.

To set "-nostuff" option only for the boot processing file, please set any of the following in the [Individual Compile Options] tab of [Property] panel for the boot processing file. To set "-nostuff" option for all, please set any of the following in the [Compiler Options] tab of [Property] panel for [CC-RX (Build Tool)].

1) Set in the [Object] category

Like Figure 2-6, set "Yes" in [Allocates uninitialized variables to 4-byte boundary alignment sections], [Allocates initialized variables to 4-byte boundary alignment sections] and [Allocates const qualified variables to 4-byte boundary alignment sections].

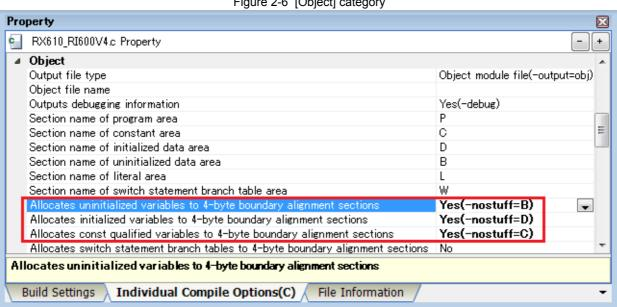
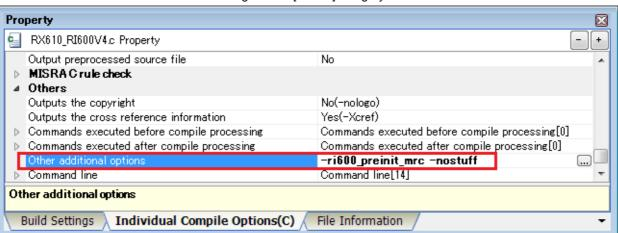


Figure 2-6 [Object] category

2) Set in the [Others] category

Like Figure 2-7, add "-nostuff" to [Other additional options].



RENESAS

Figure 2-7 [Others] category

2.6.3 Kernel library

The kernel libraries are stored in the folders described in Table 2-1. Note, CubeSuite+ links the appropriate kernel library automatically, you need not consider the kernel libraries.

Table 2-1 Kernel libraries

	Folder	Compiler version corresponding to the library	Corresponding CPU core	File name	Description
1	<ri root="">\library\rxv1</ri>	V1.02.01 or later	RXv1 architecture	ri600lit.lib	For little endian
1 TI_TOOL WISHLINGTON	V 1.02.0 1 01 later	To the anomicolar o	ri600big.lib	For big endian	
2	2 <ri_root>\library\rxv2</ri_root>	V2.01.00 or later	RXv1 architecture and RXv2 architecture	ri600lit.lib	For little endian
_				ri600big.lib	For big endian

- Note 1 <ri_root> indicates the installation folder of RI600PX.
 The default folder is "C:\Program Files\Renesas Electronics\CubeSuite+\RI600PX".
- Note 2 The kernel described in item-2 of Table 2-1 is linked when compiler V2.01.00 or later is used. In the case of others, the kernel library described in item-1 of Table 2-1 is linked.

2.6.4 Arrangement of section

- 1) Naming convention of sections
 - In order to arrange sections to suitable memory objects, defining the naming convention of sections like the following examples is recommended.
 - The 1st character : Section type
 - P: Program area
 - C: Constant area
 - B: Uninitialized data area
 - D : Initialized data area (ROM)
 - R: Variables area for initialized data (RAM) (generated by linker)
 - W : Switch statement branch table area (generated by compiler)
 - L: Literal area (generated by compiler)
 - The 2nd character or subsequent ones
 - RI*: Reserved by the RI600PX
 This area is never accessed from user mode (= task context).
 - U*: Memory object or user stack
 This area is accessed from user mode (= task context).
 - S*: Excluding the above-mentioned
 This area is never accessed from user mode (= task context).

2) RI600PX sections

Table 2-2 shows RI600PX sections.

The application must not use the RI600PX except SURI_STACK and BURI_HEAP.

Table 2-2 RI600PX sections

Section name	Attribute	Boundary alignment	ROM/RAM	Description
PRI_KERNEL	CODE	1	ROM/RAM	RI600PX program
CRI_ROM	ROMDATA	4	ROM/RAM	RI600PX constant
DRI_ROM	ROMDATA	4	ROM/RAM	RI600PX initialized data (ROM)
FIX_INTERRUPT_VECTOR	ROMDATA	4	ROM	Fixed vector table/Exception vector table Refer to "FIX_INTERRUPT_VECTOR section"
INTERRUPT_VECTOR	ROMDATA	4	ROM/RAM	Relocatable vector table (1kB)
SI	DATA	4	RAM	System stack
SURI_STACK	DATA	4	RAM	Default section for user stack area
BRI_RAM	DATA	4	RAM	 RI600PX variable Data queue area created by the system configuration file Message buffer area created by the system configuration file (when the section is omitted)
RRI_RAM	DATA	4	RAM	RI600PX initialized data (RAM)
BURI_HEAP	DATA	4	RAM	- Fixed-sized memory pool area created by the system configuration file (when the section is omitted) - variable-sized memory pool area created by the system configuration file (when the section is omitted) Usually, this section should be arranged to memory object.

3) FIX_INTERRUPT_VECTOR section

The configurator cfg600px generates fixed vector table/exception vector table as FIX_INTERRUPT_VECTOR section according to the contents of definitions of "interrupt fvector||" in the system configuration file.

- At the time of RXv1 architecture use

In the RXv1 architecture, fixed vector table is being fixed to address 0xFFFFF80. It is necessary to arrange the FIX INTERRUPT VECTOR section at address 0xFFFFF80.

When the FIX_INTERRUPT_VECTOR section is not arranged to address 0xFFFFF80, RI600PX does not operate correctly.

- At the time of RXv2 architecture use

In the RXv2 architecture, the name of fixed vector table is changed into exception vector table, and can set up the start address by EXTB register. The initial value of EXTB register at the time of reset is 0xFFFFF80, it is same as fixed interrupt vector table in RXv1 architecture.

Usually, please arrange the FIX_INTERRUPT_VECTOR section to address 0xFFFFFF80.

When the FIX_INTERRUPT_VECTOR section is not arranged to address 0xFFFFFF80, "interrupt_fvector[31]" (reset vector) in the system configuration file is ignored. Please generate the reset vector (address 0xFFFFFFC) by the user side. And initialize EXTB register to the start address of FIX_INTERRUPT_VECTOR section in Boot processing function (PowerON_Reset_PC())

4) "aligned_section" linker option

The "aligned section" linker option must be specified for following sections.

- The section specified as "memory object[].start address" in the system configuration file
- The section specified as "task[].stack section" in the system configuration file
- SURI STACK section

5) Attention concerning L and W section

The L section is literal area, and the W section is switch statement branch table area. These section are generated by the compiler.

The name of these section cannot be changed by using "#pragma section" directive.

Please note it as follows when a function executes as a task and the L and W section may be generated by compiling the source file.

- A) All functions in the source file executes only as tasks which belong to same domain Especially, there are no points of concern. The L and W section should be a memory object to be able to read from the domain.
- B) Functions in the source file executes as tasks which belong to separate domains

 Because a different name cannot be given to literal area and switch table area of each function, it is
 impossible to divide these area to separate memory object. Therefore, separate functions in order to the
 domain at running to individual source file and apply (A), or the L and W section should be a memory object
 to be able to read from all domain.



2.6.5 Initialized data section

About sections described in DTBL of the Section information file (User-Own Coding Module), it is necessary to perform setting to map sections placed on ROM to sections placed on RAM by using "-rom" linker option. Set [Link Options] tab of [Property] panel for [CC-RX (Build Tool)] like Figure 2-8.

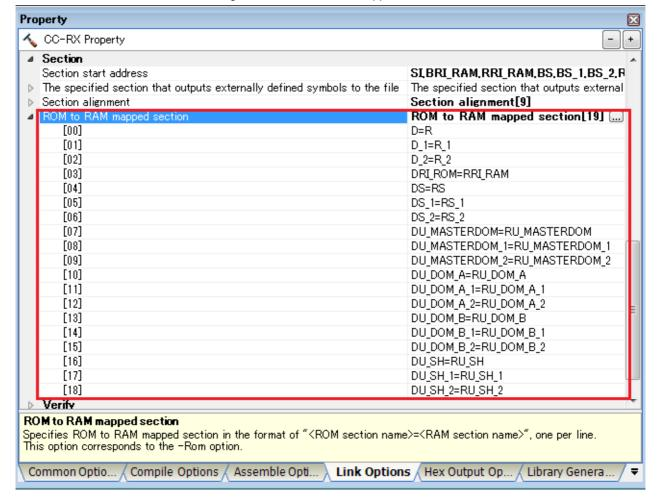


Figure 2-8 ROM to RAM mapped section

Note In sample projects provided by RI600PX, it is already set up that the "DRI_ROM" section of RI600PX is mapped to "RRI_RAM" section.

CHAPTER 3 MEMORY PROTECTION FUNCTIONS

This chapter describes the memory protection functions performed by the RI600PX.

3.1 Outline

The RI600PX achieves following memory access protection function by using MPU (Memory Protection Unit) found in MCU. Note, handlers can access all address space.

- 1) Detection of illegal access by tasks and task exception handling routines
 Tasks and task exception handling routines can access only permitted memory objects. The access exception
 handler will be invoked if a task or task exception handling routine access the area that has not been permitted.
- 2) Protection of user stack area The user stack area of each task is inaccessible from other tasks. The access exception handler will be invoked if an user stack overflows or a task accesses an user stack for another task.
- 3) Detection of illegal access by the RI600PX Some service calls receives pointers as argument. The RI600PX inspects whether the invoking task can access to the area indicated by the pointer. The service call returns E MACV error when the invoking task does not have the

And some service calls saves the context registers of the invoking task. If the user stack will overflow at the time, the service call returns E MACV error.

This feature is available only for service calls issued from task context.

3.2 Domain, Memory object, Access permission vector

The memory protection function is achieved by controlling the following.

- Who
- To where
- What access is permitted

access permission to the area.

The one that corresponds to "Who" is domain. Tasks and task exception handling routines belong to either of domain without fail. Domains are distinguished by domain ID with the value from 1 to 15. Domains is generated statically by the system configuration file.

The one that corresponds to "To where" is memory object, and the one that corresponds to "What access is permitted" is access permission vector.

Usually, memory objects are registered statically by the system configuration file. Memory objects can be registered dynamically by using ata_mem service call and unregistered by using det_mem service call. The start address of a memory object must be 16-bytes boundary, and the size must be multiple of 16.

Access permission vector represents whether tasks that belong to each domain can access (operand-read, operand-write, execution access) to the memory object.

The access exception handler will be invoked if a task accesses to the memory object that has not been permitted, or a task accesses other than memory objects and user stack for itself.

On the other hand, in handlers (interrupt handlers, cyclic handlers, alarm handlers and access exception handler), there is no concept of belonging domain. Handlers can access all address space.



Non memory object

Task-X that Task-Y that Task-Z that belongs to belongs to belongs to Kernel, domain #1 domain #1 domain #2 handlers Address space permission vector Memory object A Permitted Permitted Prohibited =Only the domain #1 is permitted. Access permission vector Memory object B Permitted =Only the domain Prohibited #2 is permitted. Prohibited User stack Permitted for task-X Prohibited Permitted User stack Permitted for task-Y User stack Permitted for task-Z Prohibited Prohibited Code and data for kernel and Prohibited handlers, I/O area, etc.

Figure 3-1 Summary of Memory Protection

Table 3-1 shows the operation concerning memory objects.

Table 3-1 The operation concerning memory objects

Operation	Static (system configuration file)	Dynamic (service call)
Registration	memory_object[]	ata_mem
Unregistration	-	det_mem
Change access permission	-	sac_mem
Check access permission (Other than memory object can be checked.)	-	vprb_mem
Refer to state	-	ref_mem

3.3 Restriction in the Number of Memory Objects

The number of memory objects to which either of access (operand-read, operand-write and execution access) has been permitted by a certain domain is seven or less. Please design memory map with careful attention to this. The E_OACV error is detected when this restriction are no longer filled by ata_mem or sac_mem.

3.4 Trusted Domain

In the system which does not support protection mechanism other than memory protection, for example, the possibility of the following illegal accesses can be considered.

- 1) The task-A with malice does not have access permission for the memory object-M.
- 2) The coder wrote the source code for Task-A to create and start the task-B that belongs to the domain which has access permission for the memory object-M.
- 3) The illegal access is not detected if the task-B accesses the memory object-M.

To prevent such illegal access, the RI600PX supports "trusted domain". The following service calls that gives the change to the composition of software can be called only from tasks that belongs to trusted domain. The E_OACV error is detected when a tasks that does not belong to trusted domain calls either of these service calls.

- cre ???, acre ???, del ???, def tex, ata mem, det mem, sac mem

3.5 Change Access Permission

The access permission for a memory object can be changed dynamically by using sac_mem. For instance, the following example showcases the requirement to change the access permission.

In this example, it is required download application into memory that belongs to another domain and execute the application as a task .

- 1) Register the area for downloading as a memory object (ata_mem). At this time, specify to permit access the memory object from the domain-A that the task to download belongs to. Afterwards, download to the memory object area.
- 2) After downloading, set to be able to access the memory object from the domain-B (sac_mem). And create and start the downloaded code as the task that belongs to the domain-B.

3.6 Protection of User Stack

The user stack of each task can be accessed only by the task. The access exception handler will be invoked if the user stack overflows or a task accesses the user stack for another task.

When service call invoked from task uses user stack, the RI600PX inspects whether stack pointer points in the range of the user stack for invoking task. If not, the error E MACV is returned.



3.7 Check Access Permission

In the program called from two or more domains, there is a scene that the program wants to judge whether the program can access the memory. In such a case, vprb_mem inspects whether the specified task can do the specified access to the specified memory area.

3.8 Processor Mode

The memory protection by MPU (Memory Protection Unit) is effective only at user mode. In the RI600PX system, task context executes in user mode, and non-task context executes in supervisor mode.

3.9 Enable MPU (Memory Protection Unit)

The RI600PX enables MPU at initiation (vsta_knl, ivsta_knl). Do not disable MPU after the RI600PX has been initialized. If the MPU is disabled, the system operation cannot be guaranteed.



3.10 Access Exception Handler (_RI_sys_access_exception())

The access exception handler will be invoked when a task or task exception handling routine accesses the memory that has not been permitted. For such situation, the access exception handler can either remove the factor of illegal access and return to normal program execution or be used for debug purposes.

3.10.1 User-Own Coding Module

The access exception handler must be implemented as user-own coding module.

Note The source file for the access exception handler provided by the RI600PX as a sample file is "access exc.c".

Basic form of access exception handler
 The following shows the basic form of access exception handler.

Note The function name of access exception handler is "RI sys access exception".

- Parameters

I/O	Parameters	Register	Description
I	UW pc;	R1	The instruction address that causes access exception
I	UW psw;	R2	The PSW value at access exception
I	UW sts;	R3	Factor of access exception Value of MPESTS register in the MPU (Memory Protection Unit)) is passed.
I	UW addr,	R4	In the case of operand access error, the accessed address (= Value of MPDEA register in the MPU) is passed. In the case of execution access error, the <i>addr</i> is indeterminate.

- Stack

The access exception handler uses the system stack.

- Service call

The access exception handler can issue service calls whose "Useful range" is "Non-task".



- PSW register when processing is started

Table 3-2 PSW Register When Access Exception Handler is Started

Bit	Value	Note
I	0	All interrupts are masked.
IPL	Same before exception	Do not lower IPL more than the start of processing.
PM	0	Supervisor mode
U	0	System stack
C, Z, S, O	Undefined	
Others	0	

3.11 Design of Memory Map

This section explains information required for a design of memory map.

3.11.1 The Restrictions regarding the Address of Memory Objects

The start address of memory objects must be 16-bytes boundary, and the size must be multiple of 16.

When a memory object is registered by the static API "memory_object[]" in the system configuration file, the start address can be specified by absolute address value or section name.

To specify I/O register area, absolute address value should be used.

When specifying section name, the start section and end section of the memory object should be specified. In this case, the sections must be arranged as assumption at linking. For example, specify "aligned_section" linker-option for the section specified for "start of memory object" (memory_object[].start_address) because the start address of memory object must be 16-bytes boundary.

And the size of memory objects must be multiple of 16. In other words, the termination address of memory object must be multiple of 16 + 15. But, the end section (specified for memory_object[].end_address) does not necessary become just like that. When the termination address of the end section is not multiple of 16 + 15, the area from the termination address + 1 to next multiple of 16 + 15 is also treated with a part of the memory object. Therefore, don't arrange any sections in the range from the termination address + 1 to next multiple of 16 + 15.

- Example

When specifying "CU_DOM1" for "memory_object[].end_address" and the termination address of CU_DOM1 section is 0xFFFF1003, do not arrange any sections from 0xFFFF1004 to 0xFFFF100F. To achieve this requirement, specify "aligned section" linker option to the section which follows "CU_DOM1".

3.11.2 Area That Should Be the Inside of Memory Objects

1) Area that is accessed by tasks

Tasks can access only memory objects to which the permission is appropriately set except it's own user stack. Therefore, it is necessary that program sections, constant sections, uninitialized data sections and initialized data sections accessed by tasks should be allocated to the inside of memory objects. Moreover, when the task accesses I/O area, the I/O area should be the inside of memory objects.

- 2) Message area handled by mailbox
 - The message must be generated in the memory objects that both transmitting task and receiving task can access. However, the management table exists in the top of message area. The system operation cannot be guaranteed if the management table is destroyed. For this reason, data queue or message buffer is recommended for message communication.
- 3) Fixed-sized and variable-sized memory pool area
 - The memory pool area should be the inside of memory object which can be accessed by tasks that use memory

However, the RI600PX generates management tables in the memory pool area. The system operation cannot be guaranteed if the management table is destroyed.

- A fixed-sized memory pool is created by the system configuration file

 The fixed-sized memory pool area is generated in the section indicated by "memorypool[].section". When
 "memorypool[].section" is omitted, the fixed-sized memory pool area is generated in the "BURI_HEAP" section.
- A fixed-sized memory pool is created by cre_mpf or acre_mpf
 Application should acquire the fixed-sized memory pool area, and specify the start address for cre_mpf or acre_mpf.
- A variable-sized memory pool is created by the system configuration file

 The variable-sized memory pool area is generated in the section indicated by

 "variable_memorypool[].mpl_section". When "variable_memorypool[].mpl_section" is omitted, the variable-sized

 memory pool area is generated in the "BURI HEAP" section.
- A variable-sized memory pool is created by cre_mpl or acre_mpl
 Application should acquire the variable-sized memory pool area, and specify the start address for cre_mpl or acre_mpl.



3.11.3 Area That Should Be the Outside of Memory Objects

1) All the RI600PX sections except BURI HEAP

The RI600PX sections except BURI_HEAP should be allocated to the outside of memory objects because these sections are accessed only by the RI600PX. Refer to "2.6.4" Arrangement of section" for the RI600PX sections.

2) User stack area for tasks

The user stack area for tasks should be outside of memory objects. The correct system operation cannot be guaranteed if the user stack area overwraps with either all user stacks and memory objects.

- A task is created by the system configuration file

 The user stack area is generated in the section indicated by "task[].stack_section". When "task[].stack_section" is omitted, the user stack area is generated in the "SURI_STACK" section.
- A task is created by cre_tsk or acre_tsk
 Application should acquire the user stack area, and specify the start address for cre_tsk or acre_tsk.
- 3) Data queue area

The data queue area should be outside of memory objects. The correct system operation cannot be guaranteed if the data queue area overwraps with either all user stacks and memory objects.

- A data queue is created by the system configuration file
 The data queue area is generated in the "BRI_RAM" section of the RI600PX.
- A data queue is created by cre_dtq or acre_dtq
 Application should acquire the data queue area, and specify the start address for cre_dtq or acre_dtq.
- 4) Message buffer area

The message buffer area should be outside of memory objects. The correct system operation cannot be guaranteed if the message buffer area overwraps with either all user stacks and memory objects.

- A message buffer is created by the system configuration file
 The message buffer area is generated in the "BRI_RAM" section of the RI600PX.
- A message buffer is created by cre_mbf or acre_mbf

 Application should acquire the message buffer area, and specify the start address for cre_mbf or acre_mbf.
- 5) Fixed-sized memory pool management area

The fixed-sized memory pool management area should be outside of memory objects. The correct system operation cannot be guaranteed if the fixed-sized memory pool management area overwraps with either all user stacks and memory objects.

- A fixed-sized memory pool is created by the system configuration file The data queue area is generated in the "BRI RAM" section of the RI600PX.
- A fixed-sized memory pool is created by cre_mpf or acre_mpf
 Application should acquire the fixed-sized memory pool management area, and specify the start address for cre_mpf or acre_mpf.



CHAPTER 4 TASK MANAGEMENT FUNCTIONS

This chapter describes the task management functions performed by the RI600PX.

4.1 Outline

The task management functions provided by the RI600PX include a function to reference task statuses such as priorities and detailed task information, in addition to a function to manipulate task statuses such as generation, activation and termination of tasks.

4.2 Tasks

A task is processing program that is not executed unless it is explicitly manipulated via service calls provided by the RI600PX, unlike other processing programs (interrupt handler, cyclic handler and alarm handler), and is called from the scheduler.

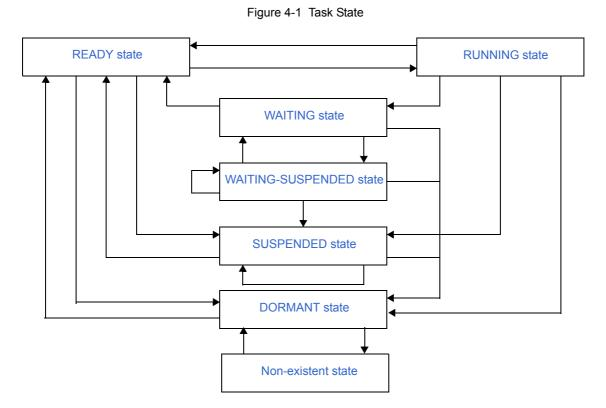
Note

The execution environment information required for a task's execution is called "task context". During task execution switching, the task context of the task currently under execution by the RI600PX is saved and the task context of the next task to be executed is loaded.

4.2.1 Task state

Tasks enter various states according to the acquisition status for the OS resources required for task execution and the occurrence/non-occurrence of various events. In this process, the current state of each task must be checked and managed by the RI600PX.

The RI600PX classifies task states into the following seven types.



1) Non-existent state

The task has not been registered in the RI600PX. This is a virtual state.

2) DORMANT state

State of a task that is not active, or the state entered by a task whose processing has ended. A task in the DORMANT state, while being under management of the RI600PX, is not subject to RI600PX scheduling.

3) READY state

State of a task for which the preparations required for processing execution have been completed, but since another task with a higher priority level or a task with the same priority level is currently being processed, the task is waiting to be given the CPU's use right.

4) RUNNING state

State of a task that has acquired the CPU use right and is currently being processed. Only one task can be in the running state at one time in the entire system.

5) WAITING state

State in which processing execution has been suspended because conditions required for execution are not satisfied.

Resumption of processing from the WAITING state starts from the point where the processing execution was suspended. The value of information required for resumption (such as task context) immediately before suspension is therefore restored.

In the RI600PX, the WAITING state is classified into the following 12 types according to their required conditions and managed.

WAITING State	Service Calls
Sleeping state	slp_tsk or tslp_tsk
Delayed state	dly_tsk.
WAITING state for a semaphore resource	wai_sem or twai_sem
WAITING state for an eventflag	wai_flg or twai_flg
Sending WAITING state for a data queue	snd_dtq or tsnd_dtq
Receiving WAITING state for a data queue	rcv_dtq or trcv_dtq.
Receiving WAITING state for a mailbox	rcv_mbx or trcv_mbx.
WAITING state for a mutex	loc_mtx or tloc_mtx.
Sending WAITING state for a message buffer	snd_mbf or tsnd_mbf
Receiving WAITING state for a message buffer	rcv_mbf or trcv_mbf
WAITING state for a fixed-sized memory block	get_mpf or tget_mpf.
WAITING state for a variable-sized memory block	get_mpl or tget_mpl.

Table 4-1 WAITING State

6) SUSPENDED state

State in which processing execution has been suspended forcibly.

Resumption of processing from the SUSPENDED state starts from the point where the processing execution was suspended. The value of information required for resumption (such as task context) immediately before suspension is therefore restored.

7) WAITING-SUSPENDED state

State in which the WAITING and SUSPENDED states are combined.

A task enters the SUSPENDED state when the WAITING state is cancelled, or enters the WAITING state when the SUSPENDED state is cancelled.



4.2.2 Task priority

A priority level that determines the order in which that task will be processed in relation to the other tasks is assigned to each task.

As a result, in the RI600PX, the task that has the highest priority level of all the tasks that have entered an executable state (RUNNING state or READY state) is selected and given the CPU use right.

In the RI600PX, the following two types of priorities are used for management purposes.

Current priority

The RI600PX performs the following processing according to current priority.

- Task scheduling (Refer to "16.4 Task Scheduling Method")
- Queuing tasks to a wait queue in the order of priority

Note The current priority immediately after it moves from the DORMANT state to the READY state is specified at creating the task.

- Base priority

Unless mutex is used, the base priority is the same as the current priority. When using mutex, refer to "8.2.2 Current priority and base priority".

- Note 1 In the RI600PX, a task having a smaller priority number is given a higher priority.
- Note 2 The priority range that can be specified in a system can be defined by Maximum task priority (priority) in System Information (system)) when creating a system configuration file.

4.2.3 Basic form of tasks

The following shows the basic form of tasks.

Note 1 The following information is passed to exinf.

How to activate	exinf	
TA_ACT attribute is specified at the task creation	Extended information specified at the task cre-	
act_tsk or iact_tsk	ation.	
sta_tsk or ista_tsk	Start code (stacd) specified by sta_tsk or ista_tsk	

- Note 2 When the return instruction is issued in a task, the same processing as ext_tsk is performed.
- Note 3 For details about the extended information, refer to "4.5 Activate Task".
- Note 4 These statements are unnecessary for the task which is created by the system configuration file because the cfg600px generates these statement into the "kernel_id.h".

4.2.4 Internal processing of task

In the RI600PX, original dispatch processing (task scheduling) is executed during task switching. Therefore, note the following points when coding tasks.

- Stack
 - Tasks use user stacks that are defined in Task Information (task[]), cre tsk or acre tsk.
- Service call

Tasks can issue service calls whose "Useful range" is "Task".

- PSW register when processing is started

Table 4-2 PSW Register When Task Processing is Started

Bit	Value	Note
1	1	All interrupts are acceptable.
IPL	0	7 ii iiici apto are acceptable.
PM	1	User mode
U	1	User stack
C, Z, S, O	Undefined	
Others	0	

- FPSW register when processing is started
When setting of Task context register (context) in System Information (system) includes "FPSW", the FPSW when processing is started is shown in Table 4-3. The FPSW when processing is undefined in other cases.

Table 4-3 FPSW Register When Task Processing is Started

Compiler options		Value
-round	-denormalize	value
nearest (default)	off (default)	0x00000100 (Only DN bit is 1.)
ricarest (deladit)	on	0
zero	off (default)	0x00000101 (Only DN bit and RM bit are 1.)
2010	on	1 (Only RM bit is 1.)

4.2.5 Processor mode of task

The processor mode at the time of task execution is always user mode. It is impossible to execute a task in the supervisor mode.

Processing to execute in the supervisor mode should be implemented as an interrupt handler for INT instruction.

For example, the WAIT instruction, that changes the CPU to the power saving mode, is privilege instruction. The WAIT instruction should execute in the supervisor mode.

Note, INT #1 to #8 are reserved by the RI600PX, application cannot use INT #1 to #8.



4.3 Create Task

Tasks are created by one of the following methods.

1) Creation by the system configuration file
The static API "task[]" described in the system configuration file creates a task.
Refer to "20.10 Task Information (task[])" for the details of "task[]".

2) Creation by cre tsk or acre tsk

The cre_tsk creates a task with task ID indicated by parameter *tskid* according to the content of parameter *pk_ctsk*. The acre_tsk creates a task according to the content of parameter *pk_ctsk*, and returns the created task ID. The information specified is shown below.

- Task attribute (tskatr)
 - The following informations are specified as tskatr.
 - The domain to which the task belongs
 Refer to "3.2 Domain, Memory object, Access permission vector" for the details of the domain.
 - Specification started after creation (TA_ACT attribute)
 When the TA_ACT attribute is specified, the created task makes a transition to the READY state. When the TA_ACT attribute is not specified, the created task makes a transition to the DORMANT state.
- Extended information (exinf)
- Task start address (task)
- Task initial priority (itskpri)
- User stack size (*stksz*), Start address of user stack (*stk*) The user stack area must satisfy the following.
 - The start address must be 16-bytes boundary.
 - The size must be multiple of 16.
 - The user stack area must not overwrap with either all user stacks and all memory objects.

These service calls can be called from tasks that belong to Trusted Domain.

The following describes an example for coding acre tsk as a representative.



```
#include "kernel.h"
                                  /*Standard header file definition*/
         "kernel_id.h"
#include
                                   /*Header file generated by cfg600px*/
extern void Task2 (VP INT exinf);
#pragma section B SU_STACK2
                                   /*Section for user stack area*/
                                   /*It is necessary to locate 16-byte boundary*/
                                   /*address at linking.*/
#define STKSZ2 256
                                   /*The user stack size must be multiple of 16.*/
static UW Stack2[STKSZ2/sizeof(UW)]; /*User stack area*/
#pragma section
#pragma task Task1
                                   /*Refer to note*/
                                  /*Refer to note*/
void Task1 (VP INT exinf);
void Task1 (VP_INT exinf)
   ER ID tskid;
                                  /*Declares variable*/
   T_CTSK pk_ctsk = {
    TA_DOM(1) | TA_ACT,
                                  /*Declares and initializes variable*/
                                      /*Task attribute (tskatr)*/
       Ο,
                                       /*Extended information (exinf)*/
                                       /*Task start address (task)*/
       (FP) Task2,
                                       /*Task initial priority (itskpri)*/
       1,
       STKSZ2,
                                       /*User stack size (stksz)*/
        (VP) Stack2
                                       /*Start address of user stack (stk) */
    };
/* .....*/
    tskid = acre tsk ( &pk ctsk ); /*Creates task*/
    /* ..... */
```

4.4 Delete Task

Tasks are deleted by one of the following methods.

1) Delete invoking task by exd_tsk

The exd_tsk terminates the invoking task normally and deletes the task.

The following describes an example for coding this service call.

- Note 1 When the invoking task has locked mutexes, the locked state are released at the same time (processing equivalent to unl_mtx).
- Note 2 These statements are unnecessary for the task which is created by the system configuration file because the cfg600px generates these statement into the "kernel_id.h".
- 2) Delete another task by del_tsk

The del_tsk deletes the task in the DORMANT state indicated by parameter tskid.

This service call can be called from tasks that belong to Trusted Domain.

The following describes an example for coding this service call.

```
"kerne...
"kernel_id.h"
#include
                                   /*Standard header file definition*/
#include
                                    /*Header file generated by cfg600px*/
#pragma task Task1
                                    /*Refer to note*/
void Task1 (VP INT exinf);
                                    /*Refer to note*/
void Task1 (VP_INT exinf)
    ID
          tskid = 8;
                                   /*Declares and initializes variable*/
    /* ..... */
    del tsk ( tskid );
                                    /*Delete other task*/
```

4.5 Activate Task

The RI600PX provides two types of interfaces for task activation: queuing an activation request queuing and not queuing an activation request.

4.5.1 Activate task with queuing

A task (queuing an activation request) is activated by issuing the following service call from the processing program.

- act_tsk, iact_tsk

These service calls move the task specified by parameter *tskid* from the DORMANT state to the READY state. As a result, the target task is queued at the end on the ready queue corresponding to the initial priority and becomes subject to scheduling by the RI600PX.

If the target task has been moved to a state other than the DORMANT state when this service call is issued, this service call does not move the state but increments the activation request counter (by added 1 to the activation request counter).

The following describes an example for coding these service calls.

```
#include
           "kernel.h"
                              /*Standard header file definition*/
#include "kernel id.h"
                              /*Header file generated by cfg600px*/
#pragma task Task1
                                  /*Refer to note 3*/
void Task1 (VP INT exinf);
                                  /*Refer to note 3*/
void Task1 (VP INT exinf)
   ΤD
          tskid = 8;
                               /*Declares and initializes variable*/
    /* ..... */
                               /*Activate task (queues an activation request) */
   act tsk (tskid);
    /* ..... */
}
```

- Note 1 The activation request counter managed by the RI600PX is configured in 8-bit widths. If the number of activation requests exceeds the maximum count value 255 as a result of issuing this service call, the counter manipulation processing is therefore not performed but "E_QOVR" is returned.
- Note 2 Extended information specified at creating the task is passed to the task activated by issuing these service calls.
- Note 3 These statements are unnecessary for the task which is created by the system configuration file because the cfg600px generates these statement into the "kernel_id.h".

4.5.2 Activate task without queuing

A task (not gueuing an activation request) is activated by issuing the following service call from the processing program.

- sta tsk ista tsk

These service calls move the task specified by parameter *tskid* from the DORMANT state to the READY state. As a result, the target task is queued at the end on the ready queue corresponding to the initial priority and becomes subject to scheduling by the RI600PX.

This service call does not perform queuing of activation requests. If the target task is in a state other than the DORMANT state, the status manipulation processing for the target task is therefore not performed but "E_OBJ" is returned.

Specify for parameter *stacd* the extended information transferred to the target task.

The following describes an example for coding these service calls.

```
/*Standard header file definition*/
/*Header file generated
#include "kernel.h"
#include "kernel_id.h"
                                  /*Header file generated by cfg600px*/
#pragma task Task1
                                  /*Refer to note*/
void Task1 (VP_INT exinf);
                                  /*Refer to note*/
void Task1 (VP INT exinf)
                             /*Declares and initializes variable*/
          tskid = 8;
   ID
   /*Declares and initializes variable*/
    /* ..... */
    sta tsk (tskid, stacd); /*Activate task (does not queue an activation */
                               /*request)*/
    /* ..... */
}
```

4.6 Cancel Task Activation Requests

An activation request is cancelled by issuing the following service call from the processing program.

- can_act, ican_act

This service call cancels all of the activation requests queued to the task specified by parameter *tskid* (sets the activation request counter to 0).

When this service call is terminated normally, the number of cancelled activation requests is returned. The following describes an example for coding these service calls.

```
#include "kernel.h"
#include "kernel_id.h"
                       /*Standard header file definition*/
                             /*Header file generated by cfg600px*/
#pragma task Task1
                             /*Refer to note 2*/
void Task1 (VP INT exinf);
                             /*Refer to note 2*/
void Task1 (VP_INT exinf)
   ER UINT ercd;
                             /*Declares variable*/
   ID tskid = 8;
                             /*Declares and initializes variable*/
   /* ..... */
   if (ercd >= 0) {
                             /*Normal termination processing*/
      /* .....*/
   /* ..... */
```

- Note 1 This service call does not perform status manipulation processing but performs the setting of activation request counter. Therefore, the task does not move from a state such as the READY state to the DORMANT state.
- Note 2 These statements are unnecessary for the task which is created by the system configuration file because the cfg600px generates these statement into the "kernel_id.h".

4.7 Terminate Task

4.7.1 Terminate invoking task

The invoking task is terminated by issuing the following service call from the processing program.

- ext tsk

This service call moves the invoking task from the RUNNING state to the DORMANT state.

As a result, the invoking task is unlinked from the ready queue and excluded from the RI600PX scheduling subject. If an activation request has been queued to the invoking task (the activation request counter > 0) when this service call is issued, this service call moves the task from the RUNNING state to the DORMANT state, decrements the wake-up request counter (by subtracting 1 from the activation request counter), and then moves the task from the DORMANT state to the READY state.

The following describes an example for coding this service call.

- Note 1 When the invoking task has locked mutexes, the locked state are released at the same time (processing equivalent to unl_mtx).
- Note 2 When the return instruction is issued in a task, the same processing as ext_tsk is performed.
- Note 3 These statements are unnecessary for the task which is created by the system configuration file because the cfg600px generates these statement into the "kernel id.h".

4.7.2 Terminate Another task

- ter tsk

This service call forcibly moves the task specified by parameter *tskid* to the DORMANT state.

As a result, the target task is excluded from the RI600PX scheduling subject.

If an activation request has been queued to the target task (the activation request counter > 0) when this service call is issued, this service call moves the task to the DORMANT state, decrements the activation request counter (by subtracting 1 from the wake-up request counter), and then moves the task from the DORMANT state to the READY state.

The following describes an example for coding this service call.

```
#include
            "kernel.h"
                                    /*Standard header file definition*/
#include "kernel id.h"
                                 /*Header file generated by cfg600px*/
/*Refer to note 2*/
#pragma task Task1
                                   /*Refer to note 2*/
void Task1 (VP INT exinf);
void Task1 (VP INT exinf)
          tskid = 8;
                                   /*Declares and initializes variable*/
    TD
    /* ..... */
    ter tsk (tskid);
                                   /*Terminate task*/
    /* .....*/
```

- Note 1 When the target task has locked mutexes, the locked state are released at the same time (processing equivalent to unl mtx).
- Note 2 These statements are unnecessary for the task which is created by the system configuration file because the cfg600px generates these statement into the "kernel_id.h".

4.8 Change Task Priority

The priority is changed by issuing the following service call from the processing program.

- chg_pri, ichg_pri

This service call changes the base priority of the task specified by parameter *tskid* to a value specified by parameter *tskpri*.

The changed base priority is effective until the task terminates or this servie call is issued. When next the task is activated, the base priority is the initial priority which is specified at the task creation.

This service call also changes the current priority of the target task to a value specified by parameter *tskpri*. However, the current priority is not changed when the target task has locked mutexes.

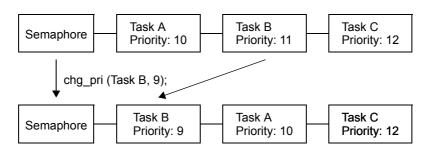
If the target task has locked mutexes or is waiting for mutex to be locked and if *tskpri* is higher than the ceiling priority of either of the mutexes, this service call returns "E_ILUSE".

When the current priority is changed, the following state variations are generated.

- When the target task is in the RUNNING or READY state.
 This service call re-queues the task at the end of the ready queue corresponding to the priority specified by parameter tskpri.
 - 2) When the target task is queued to a wait queue of the object with TA_TPRI or TA_CEILING attribute. This service call re-queues the task to the wait queue corresponding to the priority specified by parameter *tskpri*. When two or more tasks of same current priority as this service call re-queues the target task at the end among their tasks.

Example

When three tasks (task A: priority level 10, task B: priority level 11, task C: priority level 12) are queued to the semaphore wait queue in the order of priority, and the priority level of task B is changed from 11 to 9, the wait order will be changed as follows.



The following describes an example for coding these service calls.

```
#include
            "kernel.h"
                                    /*Standard header file definition*/
            "kernel id.h"
#include
                                    /*Header file generated by cfg600px*/
#pragma task Task1
                                    /*Refer to note 2*/
void Task1 (VP INT exinf);
                                    /*Refer to note 2*/
void Task1 (VP_INT exinf)
    ΙD
            tskid = 8:
                                    /*Declares and initializes variable*/
    PRI
            tskpri = 9;
                                    /*Declares and initializes variable*/
    /* ..... */
    chg pri (tskid, tskpri);
                                   /*Change task priority*/
    /* ..... */
```

- Note 1 For current priority and base priority, refer to "8.2.2 Current priority and base priority".
- Note 2 These statements are unnecessary for the task which is created by the system configuration file because the cfg600px generates these statement into the "kernel_id.h".



4.9 Reference Task Priority

A task priority is referenced by issuing the following service call from the processing program.

- get_pri, iget_pri

Stores current priority of the task specified by parameter tskid in the area specified by parameter p_tskpri . The following describes an example for coding these service calls.

- Note 1 For current priority and base priority, refer to "8.2.2 Current priority and base priority".
- Note 2 These statements are unnecessary for the task which is created by the system configuration file because the cfg600px generates these statement into the "kernel id.h".

4.10 Reference Task State

4.10.1 Reference task state

A task status is referenced by issuing the following service call from the processing program.

- ref tsk, iref tsk

Stores task state packet (current state, current priority, etc.) of the task specified by parameter *tskid* in the area specified by parameter *pk_rtsk*.

The following describes an example for coding these service calls.

```
#include "kernel.h"
                      /*Standard header file definition*/
                           /*Header file generated by cfg600px*/
#include "kernel_id.h"
#pragma task Task1
                             /*Refer to note 2*/
void Task1 (VP INT exinf);
                             /*Refer to note 2*/
void Task1 (VP INT exinf)
                             /*Declares and initializes variable*/
   ΙD
         tskid = 8;
   T_RTSK pk_rtsk;
                             /*Declares data structure*/
   STAT tskstat;
                            /*Declares variable*/
   PRI tskpri;
                            /*Declares variable*/
                           /*Declares variable*/
/*Declares variable*/
/*Declares variable*/
/*Declares variable*/
   PRI
        tskbpri;
   STAT tskwait;
       wobjid;
   ID
   TMO
         lefttmo;
   UINT actcnt;
                            /*Declares variable*/
   UINT wupcnt;
UINT suscnt;
                              /*Declares variable*/
                              /*Declares variable*/
   /* ..... */
   ref tsk (tskid, &pk rtsk);
                             /*Reference task state*/
   /*Reference object ID number for which the */
                             /*task is waiting*/
   /*Reference remaining time until time-out*/
   /* ..... */
}
```

- Note 1 For details about the task state packet, refer to "[Task state packet: T RTSK]".
- Note 2 These statements are unnecessary for the task which is created by the system configuration file because the cfg600px generates these statement into the "kernel id.h".



4.10.2 Reference task state (simplified version)

A task status (simplified version) is referenced by issuing the following service call from the processing program.

- ref tst, iref tst

Stores task state packet (current state, reason for waiting) of the task specified by parameter *tskid* in the area specified by parameter *pk_rtst*.

Used for referencing only the current state and reason for wait among task information.

Response becomes faster than using ref tsk or iref tsk because only a few information items are acquired.

The following describes an example for coding these service calls.

```
#include
           "kernel.h"
                                  /*Standard header file definition*/
          "kernel id.h"
#include
                                  /*Header file generated by cfg600px*/
#pragma task Task1
                                  /*Refer to note 2*/
void Task1 (VP INT exinf);
                                  /*Refer to note 2*/
void Task1 (VP INT exinf)
   ID
           tskid = 8;
                                  /*Declares and initializes variable*/
   T RTST pk rtst;
                                  /*Declares data structure*/
   STAT
                                  /*Declares variable*/
           tskstat;
         tskwait;
                                  /*Declares variable*/
   STAT
   /* ..... */
   ref tst (tskid, &pk rtst);
                                  /*Reference task state (simplified version)*/
   tskstat = pk rtst.tskstat;
                                  /*Reference current state*/
    tskwait = pk rtst.tskwait;
                                  /*Reference reason for waiting*/
    /* ..... */
```

- Note 1 For details about the task state packet (simplified version), refer to " [Task state packet (simplified version): T_RTST]".
- Note 2 These statements are unnecessary for the task which is created by the system configuration file because the cfg600px generates these statement into the "kernel id.h".



CHAPTER 5 TASK DEPENDENT SYNCHRONIZATION FUNCTIONS

This chapter describes the task dependent synchronization functions performed by the RI600PX.

5.1 Outline

The RI600PX provides several task-dependent synchronization functions.

5.2 Put Task to Sleep

5.2.1 Waiting forever

A task is moved to the sleeping state (waiting forever) by issuing the following service call from the processing program.

- slp_tsk

This service call moves the invoking task from the RUNNING state to the WAITING state (sleeping state). If a wake-up request has been queued to the target task (the wake-up request counter > 0) when this service call is issued, this service call does not move the state but decrements the wake-up request counter (by subtracting 1 from the wake-up request counter).

The sleeping state is cancelled in the following cases.

Sleeping State Cancel Operation	Return Value
A wake-up request was issued as a result of issuing wup_tsk.	E_OK
A wake-up request was issued as a result of issuing iwup_tsk.	E_OK
Forced release from waiting (accept rel_wai while waiting).	E_RLWAI
Forced release from waiting (accept irel_wai while waiting).	E_RLWAI

The following describes an example for coding this service call.

```
"kernel.h"
#include
                                  /*Standard header file definition*/
#include "kernel_id.h"
                                  /*Header file generated by cfg600px*/
                                  /*Refer to note*/
#pragma task Task1
void Task1 (VP_INT exinf);
                                  /*Refer to note*/
void Task1 (VP INT exinf)
{
         ercd;
                                  /*Declares variable*/
   /* ..... */
   ercd = slp tsk ();
                                  /*Put task to sleep*/
   if (ercd == E_OK) {
       /* ..... */
                                  /*Normal termination processing*/
   } else if (ercd == E_RLWAI) {
       /* .....*/
                                  /*Forced termination processing*/
    /* .... */
```



Note

These statements are unnecessary for the task which is created by the system configuration file because the cfg600px generates these statement into the "kernel id.h".

5.2.2 With time-out

A task is moved to the sleeping state (with time-out) by issuing the following service call from the processing program.

- tslp tsk

This service call moves the invoking task from the RUNNING state to the WAITING state with time-out(sleeping state).

As a result, the invoking task is unlinked from the ready queue and excluded from the RI600PX scheduling subject. If a wake-up request has been queued to the target task (the wake-up request counter > 0) when this service call is issued, this service call does not move the state but decrements the wake-up request counter (by subtracting 1 from the wake-up request counter).

The sleeping state is cancelled in the following cases.

Sleeping State Cancel Operation	Return Value
A wake-up request was issued as a result of issuing wup_tsk.	E_OK
A wake-up request was issued as a result of issuing iwup_tsk.	E_OK
Forced release from waiting (accept rel_wai while waiting).	E_RLWAI
Forced release from waiting (accept irel_wai while waiting).	E_RLWAI
The time specified by <i>tmout</i> has elapsed.	E_TMOUT

The following describes an example for coding this service call.

```
#include
          "kernel.h"
                                 /*Standard header file definition*/
#include
         "kernel_id.h"
                                /*Header file generated by cfg600px*/
                                /*Refer to note 2*/
#pragma task Task1
void Task1 (VP_INT exinf);
                                 /*Refer to note 2*/
void Task1 (VP INT exinf)
{
   ER
          ercd;
                             /*Declares variable*/
          tmout = 3600;
                             /*Declares and initializes variable*/
   TMO
   /* ..... */
   ercd = tslp tsk (tmout);
                            /*Put task to sleep*/
   if (ercd == E_OK) {
       /* .....*/
                             /*Normal termination processing*/
   } else if (ercd == E_RLWAI) {
       /* .....*/
                            /*Forced termination processing*/
   } else if (ercd == E_TMOUT) {
       /* .... */
                            /*Time-out processing*/
   /* ..... */
}
```

- Note 1 When TMO_FEVR is specified for wait time tmout, processing equivalent to slp_tsk will be executed.
- Note 2 These statements are unnecessary for the task which is created by the system configuration file because the cfg600px generates these statement into the "kernel_id.h".



5.3 Wake-up Task

A task is woken up by issuing the following service call from the processing program.

- wup_tsk, iwup_tsk

These service calls cancel the WAITING state (sleeping state) of the task specified by parameter *tskid*. As a result, the target task is moved from the sleeping state to the READY state, or from the WAITING-SUSPENDED state to the SUSPENDED state.

If the target task is in a state other than the sleeping state when this service call is issued, this service call does not move the state but increments the wake-up request counter (by added 1 to the wake-up request counter). The following describes an example for coding these service calls.

```
#include "kernel.h"
                                 /*Standard header file definition*/
         "kernel_id.h"
#include
                                 /*Header file generated by cfg600px*/
#pragma task Task1
                                 /*Refer to note 2*/
void Task1 (VP INT exinf);
                                 /*Refer to note 2*/
void Task1 (VP INT exinf)
         tskid = 8;
                                 /*Declares and initializes variable*/
   ΙD
   /* .....*/
   wup tsk (tskid);
                                 /*Wake-up task*/
    /* ..... */
```

- Note 1 The wake-up request counter managed by the RI600PX is configured in 8-bit widths. If the number of wake-up requests exceeds the maximum count value 255 as a result of issuing this service call, the counter manipulation processing is therefore not performed but "E QOVR" is returned.
- Note 2 These statements are unnecessary for the task which is created by the system configuration file because the cfg600px generates these statement into the "kernel_id.h".

5.4 Cancel Task Wake-up Requests

A wake-up request is cancelled by issuing the following service call from the processing program.

- can_wup, ican_wup

These service calls cancel all of the wake-up requests queued to the task specified by parameter *tskid* (the wake-up request counter is set to 0).

When this service call is terminated normally, the number of cancelled wake-up requests is returned.

The following describes an example for coding these service calls.

```
#include "kernel.h"
#include "kernel_id.h"
                                   /*Standard header file definition*/
                                   /*Header file generated by cfg600px*/
#pragma task Task1
                                   /*Refer to note*/
void Task1 (VP INT exinf);
                                   /*Refer to note*/
void Task1 (VP_INT exinf)
   ER UINT ercd;
                                   /*Declares variable*/
   TD
       tskid = 8;
                                   /*Declares and initializes variable*/
   /* ..... */
   ercd = can wup (tskid);
                                  /*Cancel task wake-up requests*/
    if (ercd >= 0) {
                                  /*Normal termination processing*/
       /* ..... */
    /* ..... */
```

5.5 Forcibly Release Task from Waiting

The WAITING state is forcibly cancelled by issuing the following service call from the processing program.

- rel_wai, irel_wai

These service calls forcibly cancel the WAITING state of the task specified by parameter tskid.

As a result, the target task unlinked from the wait queue and is moved from the WAITING state to the READY state, or from the WAITING-SUSPENDED state to the SUSPENDED state.

"E_RLWAI" is returned from the service call that triggered the move to the WAITING state (slp_tsk, wai_sem, or the like) to the task whose WAITING state is cancelled by this service call.

The following describes an example for coding these service calls.

```
#include "kernel.h"
                                  /*Standard header file definition*/
          "kernel id.h"
#include
                                  /*Header file generated by cfg600px*/
#pragma task Task1
                                  /*Refer to note 3*/
void Task1 (VP INT exinf);
                                  /*Refer to note 3*/
void Task1 (VP INT exinf)
          tskid = 8;
                                  /*Declares and initializes variable*/
   ΙD
    /* ..... */
    rel wai (tskid);
                                  /*Release task from waiting*/
    /* ..... */
```

- Note 1 This service call does not perform queuing of forced cancellation requests. If the target task is in a state other than the WAITING or WAITING-SUSPENDED state, "E OBJ" is returned.
- Note 2 The SUSPENDED state is not cancelled by these service calls.
- Note 3 These statements are unnecessary for the task which is created by the system configuration file because the cfg600px generates these statement into the "kernel_id.h".

5.6 Suspend Task

A task is moved to the SUSPENDED state by issuing the following service call from the processing program.

- sus_tsk, isus_tsk

These service calls move the target task specified by parameter *tskid* from the RUNNING state to the SUSPENDED state, from the READY state to the SUSPENDED state, or from the WAITING state to the WAITING-SUSPENDED state.

If the target task has moved to the SUSPENDED or WAITING-SUSPENDED state when this service call is issued, these service calls return E_QOVR.

The following describes an example for coding these service calls.

```
#include "kernel.h"
                                  /*Standard header file definition*/
         "kernel_id.h"
                                  /*Header file generated by cfg600px*/
#include
#pragma task Task1
                                  /*Refer to note*/
void Task1 (VP INT exinf);
                                  /*Refer to note*/
void Task1 (VP_INT exinf)
          tskid = 8;
                                  /*Declares and initializes variable*/
   ΙD
   /* .....*/
   sus tsk (tskid);
                                  /*Suspend task*/
    /* ..... */
```

5.7 Resume Suspended Task

5.7.1 Resume suspended task

The SUSPENDED state is cancelled by issuing the following service call from the processing program.

- rsm tsk, irsm tsk

These service calls move the target task specified by parameter *tskid* from the SUSPENDED state to the READY state, or from the WAITING-SUSPENDED state to the WAITING state.

The following describes an example for coding these service calls.

```
#include
           "kernel.h"
                                  /*Standard header file definition*/
#include "kernel_id.h"
                                  /*Header file generated by cfg600px*/
#pragma task Task1
                                  /*Refer to note 3*/
void Task1 (VP INT exinf);
                                  /*Refer to note 3*/
void Task1 (VP INT exinf)
                                  /*Declares and initializes variable*/
          tskid = 8;
   ID
    /* ..... */
    rsm tsk (tskid);
                                  /*Resume suspended task*/
    /* ..... */
```

- Note 1 This service call does not perform queuing of cancellation requests. If the target task is in a state other than the SUSPENDED or WAITING-SUSPENDED state, "E_OBJ" is therefore returned.
- Note 2 The RI600PX does not support queing of suspend request. The behavior of the frsm_tsk and ifrsm_tsk, that can release from the SUSPENDED state even if suspend request has been queued, are same as rsm_tsk and irsm_tsk.
- Note 3 These statements are unnecessary for the task which is created by the system configuration file because the cfg600px generates these statement into the "kernel_id.h".

5.7.2 Forcibly resume suspended task

The SUSPENDED state is forcibly cancelled by issuing the following service calls from the processing program.

- frsm tsk ifrsm tsk

These service calls move the target task specified by parameter *tskid* from the SUSPENDED state to the READY state, or from the WAITING-SUSPENDED state to the WAITING state.

The following describes an example for coding these service calls.

```
#include
           "kernel.h"
                                  /*Standard header file definition*/
#include
          "kernel id.h"
                                  /*Header file generated by cfg600px*/
#pragma task Task1
                                  /*Refer to note 3*/
void Task1 (VP_INT exinf);
                                  /*Refer to note 3*/
void Task1 (VP INT exinf)
          tskid = 8;
                                  /*Declares and initializes variable*/
   /* ..... */
   frsm tsk (tskid);
                                   /*Forcibly resume suspended task*/
   /* .....*/
```

- Note 1 This service call does not perform queuing of cancellation requests. If the target task is in a state other than the SUSPENDED or WAITING-SUSPENDED state, "E_OBJ" is returned.
- Note 2 The RI600PX does not support queing of suspend request. Therefore, the behavior of these service calls are same as rsm_tsk and irsm_tsk.
- Note 3 These statements are unnecessary for the task which is created by the system configuration file because the cfg600px generates these statement into the "kernel id.h".

5.8 Delay Task

A task is moved to the delayed state by issuing the following service call from the processing program.

- dly tsk

This service call moves the invoking task from the RUNNING state to the WAITING state (delayed state). As a result, the invoking task is unlinked from the ready queue and excluded from the RI600PX scheduling subject. The delayed state is cancelled in the following cases.

Delayed State Cancel Operation	Return Value
Delay time specified by parameter <i>dlytim</i> has elapsed.	E_OK
Forced release from waiting (accept rel_wai while waiting).	E_RLWAI
Forced release from waiting (accept irel_wai while waiting).	E_RLWAI

The following describes an example for coding this service call.

```
#include "kernel.h"
                                  /*Standard header file definition*/
         "kernel id.h"
#include
                                  /*Header file generated by cfg600px*/
#pragma task Task1
                                  /*Refer to note 2*/
void Task1 (VP_INT exinf);
                                  /*Refer to note 2*/
void Task1 (VP INT exinf)
                                  /*Declares variable*/
          ercd;
   RELTIM dlytim = 3600;
                                  /*Declares and initializes variable*/
   /* .....*/
   ercd = dly tsk (dlytim);
                                  /*Delay task*/
   if (ercd == E OK) {
       /* .....*/
                                  /*Normal termination processing*/
   } else if (ercd == E RLWAI) {
                                  /*Forced termination processing*/
       /* .... */
    /* ..... */
```

- Note 1 When 0 is specified as *dlytim*, the delay time is up to next base clock interrupt generation.
- Note 2 These statements are unnecessary for the task which is created by the system configuration file because the cfg600px generates these statement into the "kernel_id.h".



5.9 Differences Between Sleep with Time-out and Delay

There are diffrences between "Sleep with time-out (5.2.2 With time-out)" and "Delay (5.8 Delay Task)" as shown in Table 5-1.

Table 5-1 Differences Between "Sleep with time-out" and "Delay"

	Sleep with time-out	Delay
Service call that causes status change	tslp_tsk	dly_tsk
Return value when time has elapsed	E_TMOUT	E_OK
Operation when wup_tsk or iwup_tsk is issued	Wake-up	Queues the wake-up request (time elapse wait is not cancelled).

CHAPTER 6 TASK EXCEPTION HANDLING FUNCTIONS

This chapter describes the task exception handling functions performed by the RI600PX.

6.1 Outline

When task exception is requested to a task, the task exception handling routine defined for the task is invoked. The requested exception code is passed to the task exception handling routine.

By this function, exception handling in a task can be implemented easily.

The following shows the service calls as the task exception handling functions.

Table 6-1 Task Exception Handling Functions

Service Call	Function Useful Range	
def_tex	Define task exception handling routine	Task
ras_tex	Raise task exception	Task
iras_tex	Raise task exception Non-task	
dis_tex	Disable task exception Task	
ena_tex	Enable task exception Task	
sns_tex	Reference task exception disabled state	Task, Non-task
ref_tex	Reference task exception state	Task
iref_tex	Reference task exception state	Non-task

6.2 Task Exception Handling Routines

Exception handling according to the requested exception code should be implemented in a task exception handling routine.

6.2.1 Basic form of task exception handling routines

The following shows the basic form of ask exception handling routines.

- Note 1 The accepted exception code is passed to texptn.
- Note 2 The extend information defined at creating the task is passed to exinf.
- Note 3 These statements are unnecessary for the task exception handling routine which is created by the system configuration file because the cfg600px generates these statement into the "kernel_id.h".

6.2.2 Internal processing of task exception handling routine

- Stack

Task exception handling routines use user stacks for the task.

- Service call

Tasks can issue service calls whose "Useful range" is "task".

- PSW register when processing is started

Table 6-2 PSW Register When Task Exception Handling Routine Processing is Started

Bit	Value Note	
1	1	
IPL	Same as IPL in the task just before the task exception handling routine starts.	
PM	1	User mode
U	1	User stack
C, Z, S, O	Undefined	
Others	0	

- FPSW register when processing is started
When setting of Task context register (context) in System Information (system) includes "FPSW", the FPSW when processing is started is shown in Table 6-3. The FPSW when processing is undefined in other cases.

Table 6-3 FPSW Register When Task Processing is Started

Compiler options		Value
-round	-denormalize	value
nearest (default)	off (default)	0x00000100 (Only DN bit is 1.)
nearest (default)	on	0
zero	off (default)	0x00000101 (Only DN bit and RM bit are 1.)
2010	on	1 (Only RM bit is 1.)

6.2.3 The starting conditions of task exception handling routines

When all the following conditions are fulfilled about a task which is scheduled according to "16.4 Task Scheduling Method", the RI600PX starts the task exception handling routine in stead of the task itself. When the task exception handling routine is finished, execution of the task itself is resumed.

Table 6-4 The Starting Conditions of Task Exception Handling Routines

No.	Value
1	The task is in the task exception enabled state.
2	The pending exception code of the task is not 0.

The exception code is represented by TEXPTN type bit pattern.

When task exception is requested by ras_tex or iras_tex, the pending exception code for the corresponded task is renewed to the logical add with specified exception code.

Tasks are in one of the state of task exception disabled state or task exception enabled state. Immediately after starting tasks, the task is in task exception disabled state. And the task is in task exception disabled state while the task exception handling routine is not defined. When ena_tex is called, the invoking task enters in task exception enabled state. When dis_tex is called, the invoking task enters in task exception disabled state.

When the task exception handling routine is started, the task enters in task exception disabled state. When the task exception handling routine is finished, the task enters in task exception enabled state.

Table 6-5 Operations to Disable Task Exception

No.	Operating	Target task
1	Activate Task	Activated task
2	dis_tex	Invoking task
3	Starting of task exception handling routine	Concerned task
4	Cancel a Definition of Task Exception Handling Routine	Concerned task

Table 6-6 Operations to Enable Task Exception

No.	Operating	Target task
1	ena_tex	Invoking task
2	Finishing of task exception handling routine	Concerned task

6.3 Define Task Exception Handling Routine

Task exception handling routines are defined by one of the following methods.

1) Definition by the system configuration file

The task exception handling routine can be defined by the static API "task[]", which creates a task, described in the system configuration file.

Refer to "20.10 Task Information (task[])" for the details of "task[]".

2) Definition by def tex

The def_tex defines a task exception handling routine for the task indicated by parameter *tskid* according to the content of parameter *pk dtex*.

The information specified is shown below.

- Task exception handling routine attribute (texatr)
 Only TA_HLNG can be specified as texatr.
- Task exception handling routine start address (texrtn)

This service call can be called from tasks that belong to Trusted Domain.

The following describes an example for coding def tex.

```
#include
         "kernel.h"
                           /*Standard header file definition*/
        "kernel id.h"
#include
                           /*Header file generated by cfg600px*/
extern void Texrtn1 ( TEXPTN texptn, VP INT exinf );
#pragma task Task1
                            /*Refer to note*/
                           /*Refer to note*/
void Task1 (VP INT exinf);
void Task1 (VP_INT exinf)
  };
/* .....*/
   ercd = def tex ( tskid, &pk dtex ); /*Define task exception handling routine*/
   /* ..... */
```



6.4 Cancel a Definition of Task Exception Handling Routine

When NULL is specified as parameter pk_dtex in the def_tex, the def_tex cancels a definition of the task exception handling routine for the task indicated by parameter tskid.

The def_tex can be called from tasks that belong to Trusted Domain.

The following describes an example for coding to cancel the a definition of the task exception handling routine by using def_tex.

```
#include "kernel.h"
                           /*Standard header file definition*/
#include "kernel_id.h"
                                 /*Header file generated by cfg600px*/
#pragma task Task1
                                 /*Refer to note*/
void Task1 (VP INT exinf);
                                 /*Refer to note*/
void Task1 (VP_INT exinf)
                                /*Declares variable*/
   ER
        ercd;
   ID tskid = TSK SELF;
                                /*Declares and initializes variable*/
   /* ..... */
   ercd = def tex ( tskid, (T DTEX *)NULL ); /*Cancel a definition*/
    /* ..... */
```

6.5 Request Task Exception

- ras_tex, iras_tex

These service calls requests task exception handling for the task indicated by parameter *tskid*. The task pending exception code for the task is ORed with the value indicated by parameter *rasptn*.

When all the conditions described in "6.2.3 The starting conditions of task exception handling routines" are fulfilled by this service call, the RI600PX starts the task exception handling routine.

The following describes an example for coding this service call.

6.6 Disable and Enable Task Exception

The dis_tex disables task exception for the invoking task, and the ena_tex enables task exception for the invoking task. The following describes an example for coding this service call.

```
#include
          "kernel.h"
                                  /*Standard header file definition*/
#include "kernel_id.h"
                                  /*Header file generated by cfg600px*/
#pragma task Task1
                                  /*Refer to note*/
void Task1 (VP INT exinf);
                                  /*Refer to note*/
void Task1 (VP INT exinf)
   /* ..... */
   ena tex ();
                                  /*Disable task exception*/
   /* ..... */
                                  /*Task exception enabled state*/
                                  /*Enable task exception*/
   dis tex ();
   /* ..... */
```

6.7 Reference Task Exception Disabled State

It may be necessary to refer to task exception disabled state for the task of a calling agency in functions that are called from two or more tasks and handlers. In this case, sns_tex is useful.

- sns tex

This service call returns TRUE when the task in the RUNNING state is in the task exception disabled state, and when other, this service call returns FALSE.

```
#include
           "kernel.h"
                                  /*Standard header file definition*/
#include
           "kernel id.h"
                                  /*Header file generated by cfg600px*/
void CommonFunc ( void );
void CommonFunc ( void )
   BOOL ctx;
                                  /*Declares variable*/
   BOOL tex;
                                  /*Declares variable*/
   /* ..... */
   ctx = sns ctx ();
                                  /*Reference context type*/
   if (ctx == TRUE) {
       /* .....*/
                                  /*Processing for non-task context*/
       /* ..... */
   \} else if ( ctx == FALSE ) {
       /* .....*/
                                  /*Processing for task context*/
       /* .....*/
       tex = sns tex ();
                                  /*Reference task exception disabled state*/
       if ( tex == TRUE) {
           /* ..... */
                                  /*The invoking task is in the task*/
           /* .....*/
                                  /*exception disabled state.*/
       } else if ( tex == FALSE) {
           /* ..... */
                                  /*The invoking task is in the task*/
           /* .....*/
                                  /*exception enabled state.*/
   /* .....*/
```

6.8 Reference Task Exception State

- ref_tex, iref_tex

Stores task exception state packet of the task specified by parameter *tskid* in the area specified by parameter *pk_rtex*. The following describes an example for coding these service calls.

```
#include "kernel.h"
                                 /*Standard header file definition*/
         "kernel id.h"
                                 /*Header file generated by cfg600px*/
#include
#pragma task Task1
                                 /*Refer to note 2*/
void Task1 (VP_INT exinf);
                                 /*Refer to note 2*/
void Task1 (VP_INT exinf)
                                 /*Declares and initializes variable*/
   ID
          tskid = 8;
   T RTEX pk rtex;
                                 /*Declares data structure*/
   STAT texstat;
                                 /*Declares variable*/
   TEXPTN texptn;
                                 /*Declares variable*/
   /* ..... */
   ref_tex (tskid, &pk_rtex); /*Reference task exception state*/
   texstat = pk_rtex.texstat; /*Reference task exception handling state*/
   texptn = pk_rtex.texptn;
                                 /*Reference pending exception code*/
    /* ..... */
```

- Note 1 For details about the task exception state packet, refer to "[Task exception state packet: T RTEX]".
- Note 2 These statements are unnecessary for the task which is created by the system configuration file because the cfg600px generates these statement into the "kernel_id.h".

CHAPTER 7 SYNCHRONIZATION AND COMMUNICA-**TION FUNCTIONS**

This chapter describes the synchronization and communication functions performed by the RI600PX.

7.1 **Outline**

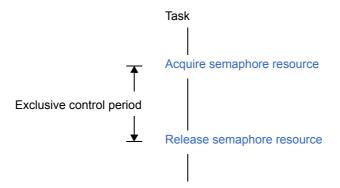
The synchronization and communication functions of the RI600PX consist of Semaphores, Eventflags, Data Queues, and Mailboxes that are provided as means for realizing exclusive control, gueuing, and communication among tasks.

7.2 **Semaphores**

In the RI600PX, non-negative number counting semaphores are provided as a means (exclusive control function) for preventing contention for limited resources (hardware devices, library function, etc.) arising from the required conditions of simultaneously running tasks.

The following shows a processing flow when using a semaphore.

Figure 7-1 Processing Flow (Semaphore)



7.2.1 Create semaphore

Semaphores are created by one of the following methods.

1) Creation by the system configuration file

The static API "semaphore]" described in the system configuration file creates a semaphore. Refer to "20.11 Semaphore Information (semaphore]" for the details of "semaphore]".

2) Creation by cre_sem or acre_sem

The cre_sem creates a semaphore with semaphore ID indicated by parameter *semid* according to the content of parameter *pk_csem*.

The acre_sem creates a semaphore according to the content of parameter pk_csem , and returns the created semaphore ID.

The information specified is shown below.

- Semaphore attribute (sematr)
 - The following informations are specified as sematr.
 - The order of task wait queue (FIFO order or task current priority order)
- Initial semaphore count (isemcnt)
- Maximum semaphore count (maxsem)

These service calls can be called from tasks that belong to Trusted Domain.

The following describes an example for coding acre_sem as a representative.

```
#include "kernel.h" /*Standard header file definition*/
#include "kernel_id.h"
                         /*Header file generated by cfg600px*/
                            /*Refer to note*/
#pragma task Task1
void Task1 (VP INT exinf);
                            /*Refer to note*/
void Task1 (VP INT exinf)
   1,
                            /*Initial semaphore count (isemcnt) */
                            /*Maximum semaphore count (maxsem) */
      Ω
   };
   /* ..... */
   semid = acre sem ( &pk csem ); /*Create semaphore/
   /* ..... */
}
```

7.2.2 Delete semaphore

- del sem

This service call deletes the semaphore specified by parameter semid.

When there are waiting tasks for the target semaphore by using wai_sem or twai_sem, this service call cancels the WAITING state of the tasks and returns E_DLT as a return value of the wai_sem or twai_sem.

This service call can be called from tasks that belong to Trusted Domain.

The following describes an example for coding this service call.

```
"kernel.h"
#include
                                  /*Standard header file definition*/
                                 /*Header file generated by cfg600px*/
          "kernel_id.h"
#include
                                 /*Refer to note*/
#pragma task Task1
void Task1 (VP_INT exinf);
void Task1 (VP_INT exinf)
                                  /*Refer to note*/
{
                      /*Declares and initializes variable*/
   ID
         semid = 8;
    /* ..... */
    ercd = del sem ( semid );  /*Delete semaphore*/
    /* ..... */
```

7.2.3 Acquire semaphore resource

A resource is acquired (waiting forever, polling, or with time-out) by issuing the following service call from the processing program.

- wai sem (Wait)
- pol_sem, ipol_sem (Polling)
- twai sem (Wait with time-out)
- wai sem (Wait)

This service call acquires a resource from the semaphore specified by parameter *semid* (subtracts 1 from the semaphore counter).

When no resources are acquired from the target semaphore when this service call is issued (no available resources exist), this service call does not acquire resources but queues the invoking task to the target semaphore wait queue and moves it from the RUNNING state to the WAITING state (resource acquisition wait state).

The WAITING state for a semaphore resource is cancelled in the following cases.

WAITING State for a Semaphore Resource Cancel Operation	Return Value
The resource was released to the target semaphore as a result of issuing sig_sem.	E_OK
The resource was released to the target semaphore as a result of issuing isig_sem.	E_OK
Forced release from waiting (accept rel_wai while waiting).	E_RLWAI
Forced release from waiting (accept irel_wai while waiting).	E_RLWAI
Forced release from waiting (accept del_sem while waiting).	E_DLT

```
#include
           "kernel.h"
                                 /*Standard header file definition*/
#include "kernel_id.h"
                                 /*Header file generated by cfg600px*/
#pragma task Task1
                                 /*Refer to note 2*/
void Task1 (VP INT exinf);
                                 /*Refer to note 2*/
void Task1 (VP_INT exinf)
   ER
         ercd;
                            /*Declares variable*/
          semid = 1;
                             /*Declares and initializes variable*/
   TD
   /* ..... */
   ercd = wai sem (semid );
                            /*Acquire semaphore resource*/
   if (ercd == E OK) {
       /* .....*/
                             /*Normal termination processing*/
       sig sem ( semid );
                             /*Release semaphore resource*/
   } else if (ercd == E_RLWAI) {
       /* .....*/
                             /*Forced termination processing*/
   /* ..... */
```

- Note 1 Invoking tasks are queued to the target semaphore wait queue in the order defined at creating the semaphore (FIFO order or current priority order).
- Note 2 These statements are unnecessary for the task which is created by the system configuration file because the cfg600px generates these statement into the "kernel_id.h".



- pol_sem, ipol_sem (Polling)

These service calls acquire a resource from the semaphore specified by parameter *semid* (subtracts 1 from the semaphore counter).

If a resource could not be acquired from the target semaphore (semaphore counter is set to 0) when these service calls are issued, the counter manipulation processing is not performed but "E_TMOUT" is returned.

The following describes an example for coding these service calls.

```
#include
          "kernel.h"
                                 /*Standard header file definition*/
#include "kernel_id.h"
                                 /*Header file generated by cfg600px*/
#pragma task Task1
                                 /*Refer to note*/
void Task1 (VP INT exinf);
                                 /*Refer to note*/
void Task1 (VP INT exinf)
        ercd;
   ER
                                 /*Declares variable*/
   ID
          semid = 1;
                                 /*Declares and initializes variable*/
   /* .....*/
   ercd = pol sem (semid);
                                 /*Acquire semaphore resource*/
   if (ercd == E OK) {
                                 /*Polling success processing*/
       /* ..... */
                                 /*Release semaphore resource*/
       sig sem ( semid );
   } else if (ercd == E TMOUT) {
      /* ..... */
                                 /*Polling failure processing*/
   /* ..... */
```

- twai_sem (Wait with time-out)

This service call acquires a resource from the semaphore specified by parameter *semid* (subtracts 1 from the semaphore counter).

If no resources are acquired from the target semaphore when service call is issued this (no available resources exist), this service call does not acquire resources but queues the invoking task to the target semaphore wait queue and moves it from the RUNNING state to the WAITING state with time-out (resource acquisition wait state).

The WAITING state for a semaphore resource is cancelled in the following cases.

WAITING State for a Semaphore Resource Cancel Operation	Return Value
The resource was released to the target semaphore as a result of issuing sig_sem.	E_OK
The resource was released to the target semaphore as a result of issuing isig_sem.	E_OK
Forced release from waiting (accept rel_wai while waiting).	E_RLWAI
Forced release from waiting (accept irel_wai while waiting).	E_RLWAI
The time specified by tmout has elapsed.	E_TMOUT
Forced release from waiting (accept del_sem while waiting).	E_DLT

```
"kernel.h"
                                  /*Standard header file definition*/
#include
          "kernel_id.h"
#include
                                 /*Header file generated by cfg600px*/
#pragma task Task1
                                 /*Refer to note 3*/
void Task1 (VP INT exinf);
                                  /*Refer to note 3*/
void Task1 (VP_INT exinf)
   ER
          ercd;
                                  /*Declares variable*/
          semid = 1;
tmout = 3600;
   TD
                                  /*Declares and initializes variable*/
   TMO
                                  /*Declares and initializes variable*/
   /* .... */
   ercd = twai sem (semid, tmout); /*Acquire semaphore resource*/
   if (ercd == E OK) {
                                  /*Normal termination processing*/
       /* ..... */
       sig_sem ( semid );
                                  /*Release semaphore resource*/
   } else if (ercd == E_RLWAI) {
       /* ..... */
                                  /*Forced termination processing*/
   } else if (ercd == E_TMOUT) {
       /* ..... */
                                  /*Time-out processing*/
    /* ..... */
```

- Note 1 Invoking tasks are queued to the target semaphore wait queue in the order defined at creating the semaphore (FIFO order or current priority order).
- Note 2 TMO_FEVR is specified for wait time *tmout*, processing equivalent to <u>wai_sem</u> will be executed. When TMO_POL is specified, processing equivalent to <u>pol_sem</u> will be executed.
- Note 3 These statements are unnecessary for the task which is created by the system configuration file because the cfg600px generates these statement into the "kernel_id.h".



7.2.4 Release semaphore resource

A resource is released by issuing the following service call from the processing program.

- sig sem isig sem

These service calls releases the resource to the semaphore specified by parameter *semid* (adds 1 to the semaphore counter).

If a task is queued in the wait queue of the target semaphore when this service call is issued, the counter manipulation processing is not performed but the resource is passed to the relevant task (first task of wait queue). As a result, the relevant task is unlinked from the wait queue and is moved from the WAITING state (WAITING state for a semaphore resource) to the READY state, or from the WAITING-SUSPENDED state to the SUSPENDED state. The following describes an example for coding these service calls.

```
#include
          "kernel.h"
                            /*Standard header file definition*/
         "kernel id.h"
#include
                             /*Header file generated by cfg600px*/
#pragma task Task1
                             /*Refer to note 2*/
void Task1 (VP INT exinf);
                             /*Refer to note 2*/
void Task1 (VP INT exinf)
                             /*Declares variable*/
   ER
          ercd;
          semid = 1;
                             /*Declares and initializes variable*/
   ID
   /* ..... */
   ercd = wai sem (semid);
                            /*Acquire semaphore resource*/
   if (ercd == E OK) {
       /* ..... */
                            /*Normal termination processing*/
       sig sem ( semid );
                            /*Release semaphore resource*/
   } else if (ercd == E RLWAI) {
       /* ..... */ /*Forced termination processing*/
   /* ..... */
}
```

- Note 1 With the RI600PX, the maximum possible number of semaphore resources (maximum resource count) is defined during configuration. If the number of resources exceeds the specified maximum resource count, this service call therefore does not release the acquired resources (addition to the semaphore counter value) but returns E QOVR.
- Note 2 These statements are unnecessary for the task which is created by the system configuration file because the cfg600px generates these statement into the "kernel id.h".

7.2.5 Reference semaphore state

A semaphore status is referenced by issuing the following service call from the processing program.

- ref sem, iref sem

Stores semaphore state packet (ID number of the task at the head of the wait queue, current resource count, etc.) of the semaphore specified by parameter *semid* in the area specified by parameter *pk_rsem*. The following describes an example for coding these service calls.

```
#include
           "kernel.h"
                                /*Standard header file definition*/
          "kernel_id.h"
#include
                                /*Header file generated by cfg600px*/
#pragma task Task1
                                /*Refer to note 2*/
void Task1 (VP INT exinf);
                                /*Refer to note 2*/
void Task1 (VP INT exinf)
   ID      semid = 1;
T_RSEM      pk_rsem;
                                 /*Declares and initializes variable*/
                                 /*Declares variable*/
                                /*Declares variable*/
   ID
           wtskid;
   UINT
                                /*Declares variable*/
           semcnt;
   /* ..... */
   ref sem ( semid, &pk rsem ); /*Reference semaphore state*/
   wtskid = pk rsem.wtskid;
                                /*Reference ID number of the task at the */
                                /*head of the wait queue*/
                                /*Reference current resource count*/
   semcnt = pk rsem.semcnt;
    /* ..... */
```

- Note 1 For details about the semaphore state packet, refer to "[Semaphore state packet: T RSEM]".
- Note 2 These statements are unnecessary for the task which is created by the system configuration file because the cfq600px generates these statement into the "kernel id.h".

7.3 Eventflags

The RI600PX provides 32-bit eventflags as a queuing function for tasks, such as keeping the tasks waiting for execution, until the results of the execution of a given processing program are output.

The following shows a processing flow when using an eventflag.

Figure 7-2 Processing Flow (Eventflag)



7.3.1 Create eventflag

Eventflags are created by one of the following methods.

1) Creation by the system configuration file

The static API "flag[]" described in the system configuration file creates a eventflag. Refer to "20.12 Eventflag Information (flag[])" for the details of "flag[]".

2) Creation by cre_flg or acre_flg

The cre_flg creates a eventflag with eventflag ID indicated by parameter *flgid* according to the content of parameter *pk_cflg*.

The acre_flg creates a eventflag according to the content of parameter *pk_cflg*, and returns the created eventflag ID.

The information specified is shown below.

- Eventflag attribute (flgatr)

The following informations are specified as flgatr.

- The order of task wait queue (FIFO order or task current priority order)
- Whether multiple task can wait on the event flag.
- Whether the bit pattern of the event flag is cleared to 0 when a task is released from the WAITING state,
- Initial bit pattern (iflgptn)

These service calls can be called from tasks that belong to Trusted Domain. The following describes an example for coding acre flg as a representative.

```
/*Standard header file definition*/
/*Header file generated by cfg600px*/
#include "kernel.h"
#include "kernel_id.h"
                                    /*Refer to note*/
#pragma task Task1
void Task1 (VP INT exinf);
                                    /*Refer to note*/
void Task1 (VP INT exinf)
                               /*Declares variable*/
           flgid;
   ER
   T_CFLG pk\_cflg = \{ /*Declares variable*/
       TA_TFIFO|TA_WSGL|TA_CLR, /*Eventflag attribute (flgatr)*/
                                   /*Initial bit pattern (iflgptn)*/
    };
    /* .... */
    flgid = acre flg ( &pk cflg ); /*Create eventflag/
    /* .... */
}
```

7.3.2 Delete Eventflag

- del flg

This service call deletes the eventflag specified by parameter flgid.

When there are waiting tasks for the target eventflag by using wai_flg or twai_flg, this service call cancels the WAIT-ING state of the tasks and returns E_DLT as a return value of the wai_flg or twai_flg.

This service call can be called from tasks that belong to Trusted Domain.

The following describes an example for coding this service call.

```
#include
           "kernel.h"
                                /*Standard header file definition*/
                               /*Header file generated by cfg600px*/
         "kernel id.h"
#include
                                /*Refer to note*/
#pragma task Task1
void Task1 (VP INT exinf);
                                /*Refer to note*/
void Task1 (VP INT exinf)
{
                     /*Declares and initializes variable*/
   ID
        flgid = 8;
   /* ..... */
   ercd = del flg ( flgid );  /*Delete semaphore*/
   /* ..... */
```

7.3.3 Set eventflag

A bit pattern is set by issuing the following service call from the processing program.

- set flg, iset flg

These service calls set the result of ORing the bit pattern of the eventflag specified by parameter flgid and the bit pattern specified by parameter setptn as the bit pattern of the target eventflag.

After that, these service calls evaluate whether the wait condition of the tasks in the wait queue is satisfied. This evaluation is done in order of the wait queue. If the wait condition is satisfied, the relevant task is unlinked from the wait queue at the same time as bit pattern setting processing. As a result, the relevant task is moved from the WAITING state (WAITING state for an eventflag) to the READY state, or from the WAITING-SUSPENDED state to the SUSPENDED state. At this time, the bit pattern of the target event flag is cleared to 0 and this service call finishes processing if the TA CLR attribute is specified for the target eventflag.

```
#include
           "kernel.h"
                                  /*Standard header file definition*/
          "kernel id.h"
#include
                                  /*Header file generated by cfg600px*/
#pragma task Task1
                                  /*Refer to note*/
void Task1 (VP INT exinf);
                                  /*Refer to note*/
void Task1 (VP INT exinf)
                                  /*Declares and initializes variable*/
           flgid = 1;
   FLGPTN setptn = 0x00000001UL; /*Declares and initializes variable*/
   /* ..... */
   set flg (flgid, setptn);
                                  /*Set eventflag*/
    /* ..... */
```

7.3.4 Clear eventflag

A bit pattern is cleared by issuing the following service call from the processing program.

- clr_flg, iclr_flg

This service call sets the result of ANDing the bit pattern set to the eventflag specified by parameter *flgid* and the bit pattern specified by parameter *clrptn* as the bit pattern of the target eventflag. The following describes an example for coding these service calls.

7.3.5 Check bit pattern

A bit pattern is checked (waiting forever, polling, or with time-out) by issuing the following service call from the processing program.

- wai flg (Wait)
- pol_flg, ipol_flg (Polling)
- twai_flg (Wait with time-out)
- wai flg (Wait)

This service call checks whether the bit pattern specified by parameter *waiptn* and the bit pattern that satisfies the required condition specified by parameter *wfmode* are set to the eventflag specified by parameter *flgid*.

If a bit pattern that satisfies the required condition has been set for the target eventflag, the bit pattern of the target eventflag is stored in the area specified by parameter *p_flgptn*.

If the bit pattern of the target eventflag does not satisfy the required condition when this service call is issued, the invoking task is queued to the target eventflag wait queue.

As a result, the invoking task is unlinked from the ready queue and is moved from the RUNNING state to the WAITING state (WAITING state for an eventflag).

The WAITING state for an eventflag is cancelled in the following cases.

WAITING State for an Eventflag Cancel Operation	Return Value
A bit pattern that satisfies the required condition was set to the target eventflag as a result of issuing set_flg.	E_OK
A bit pattern that satisfies the required condition was set to the target eventflag as a result of issuing iset_flg.	E_OK
Forced release from waiting (accept rel_wai while waiting).	E_RLWAI
Forced release from waiting (accept irel_wai while waiting).	E_RLWAI
Forced release from waiting (accept del_flg while waiting).	E_DLT

The following shows the specification format of required condition *wfmode*.

- wfmode = TWF_ANDW
 Checks whether all of the bits to which 1 is set by parameter waiptn are set as the target eventflag.
- wfmode = TWF_ORW
 Checks which bit, among bits to which 1 is set by parameter waiptn, is set as the target eventflag.



```
#include "kernel.h"
#include "kernel_id.h"
                                            /*Standard header file definition*/
                                            /*Header file generated by cfg600px*/
#pragma task Task1
                                            /*Refer to note 4*/
void Task1 (VP_INT exinf);
                                            /*Refer to note 4*/
void Task1 (VP_INT exinf)
    ER ercd; / Declares ...

ID flgid = 1; /*Declares and initializes variable*/

FLGPTN waiptn = 14; /*Declares and initializes variable*/

MODE wfmode = TWF_ANDW; /*Declares and initializes variable*/

/*Declares variable*/
    ER
             ercd;
                                            /*Declares variable*/
    /* ..... */
                                             /*Wait for eventflag*/
     ercd = wai flg (flgid, waiptn, wfmode, &p flgptn);
    if (ercd == E_OK) {
                                           /*Normal termination processing*/
         /* ..... */
     } else if (ercd == E_RLWAI) {
         /* ..... */
                                            /*Forced termination processing*/
     /* ..... */
}
```

- Note 1 When a task has already waited on the eventflag which has been created with TA_WSGL attribute (only one task is allowed to be in the WAITING state for the eventflag), this service call returns E_ILUSE error.
- Note 2 Invoking tasks are queued to the target event flag (TA_WMUL attribute) wait queue in the order defined at creating the eventflag (FIFO order or current priority order).

 However, when the TA_CLR attribute is not specified, the wait queue is managed in the FIFO order even if the priority order is specified. This behavior falls outside µITRON4.0 specification.
- Note 3 The RI600PX performs bit pattern clear processing (0 setting) when the required condition of the target eventflag (TA CLR attribute) is satisfied.
- Note 4 These statements are unnecessary for the task which is created by the system configuration file because the cfg600px generates these statement into the "kernel id.h".

- pol_flg, ipol_flg (Polling)

This service call checks whether the bit pattern specified by parameter *waiptn* and the bit pattern that satisfies the required condition specified by parameter *wfmode* are set to the eventflag specified by parameter *flgid*.

If the bit pattern that satisfies the required condition has been set to the target eventflag, the bit pattern of the target eventflag is stored in the area specified by parameter p_f flaptn.

If the bit pattern of the target eventflag does not satisfy the required condition when this service call is issued, "E TMOUT" is returned.

The following shows the specification format of required condition wfmode.

- wfmode = TWF_ANDW
 Checks whether all of the bits to which 1 is set by parameter waiptn are set as the target eventflag.
- wfmode = TWF_ORW
 Checks which bit, among bits to which 1 is set by parameter waiptn, is set as the target eventflag.

```
#include "kernel.h"
                                   /*Standard header file definition*/
         "kernel id.h"
                                   /*Header file generated by cfg600px*/
#include
                                   /*Refer to note 3*/
#pragma task Task1
void Task1 (VP_INT exinf);
                                   /*Refer to note 3*/
void Task1 (VP INT exinf)
   ER ercd;
ID flgid = 1;
FLGPTN waiptn = 14;
MODE wfmode = TWF_ANDW;
           ercd;
                                   /*Declares variable*/
   ER
                                   /*Declares and initializes variable*/
                                   /*Declares and initializes variable*/
                                  /*Declares and initializes variable*/
   FLGPTN p flgptn;
                                   /*Declares variable*/
    /* .....*/
                                    /*Wait for eventflag*/
    ercd = pol flg (flgid, waiptn, wfmode, &p_flgptn);
    if (ercd == E OK) {
       /* .....*/
                                   /*Polling success processing*/
    } else if (ercd == E_TMOUT) {
       /* ..... */
                                   /*Polling failure processing*/
    /* ..... */
```

- Note 1 When a task has already waited on the eventflag which has been created with TA_WSGL attribute (only one task is allowed to be in the WAITING state for the eventflag), this service call returns E_ILUSE error.
- Note 2 The RI600PX performs bit pattern clear processing (0 setting) when the required condition of the target eventflag (TA CLR attribute) is satisfied.
- Note 3 These statements are unnecessary for the task which is created by the system configuration file because the cfg600px generates these statement into the "kernel id.h".

- twai_flg (Wait with time-out)

This service call checks whether the bit pattern specified by parameter *waiptn* and the bit pattern that satisfies the required condition specified by parameter *wfmode* are set to the eventflag specified by parameter *flgid*.

If a bit pattern that satisfies the required condition has been set for the target eventflag, the bit pattern of the target eventflag is stored in the area specified by parameter $p_f lgptn$.

If the bit pattern of the target eventflag does not satisfy the required condition when this service call is issued, the invoking task is queued to the target eventflag wait queue.

As a result, the invoking task is unlinked from the ready queue and is moved from the RUNNING state to the WAITING state (WAITING state for an eventflag).

The WAITING state for an eventflag is cancelled in the following cases.

WAITING State for an Eventflag Cancel Operation	Return Value
A bit pattern that satisfies the required condition was set to the target eventflag as a result of issuing set_flg.	E_OK
A bit pattern that satisfies the required condition was set to the target eventflag as a result of issuing iset_flg.	E_OK
Forced release from waiting (accept rel_wai while waiting).	E_RLWAI
Forced release from waiting (accept irel_wai while waiting).	E_RLWAI
The time specified by tmout has elapsed.	E_TMOUT
Forced release from waiting (accept del_flg while waiting).	E_DLT

The following shows the specification format of required condition *wfmode*.

- wfmode = TWF_ANDW
 Checks whether all of the bits to which 1 is set by parameter waiptn are set as the target eventflag.
- wfmode = TWF_ORW
 Checks which bit, among bits to which 1 is set by parameter waiptn, is set as the target eventflag.



```
#include "kernel.h"
#include "kernel_id.h"
                                      /*Standard header file definition*/
                                      /*Header file generated by cfg600px*/
#pragma task Task1
                                     /*Refer to note 5*/
void Task1 (VP INT exinf);
                                     /*Refer to note 5*/
void Task1 (VP_INT exinf)
   ER
                                     /*Declares variable*/
           ercd:
           flgid = 1;
                                     /*Declares and initializes variable*/
   ID flgid = 1;

FLGPTN waiptn = 14;

MODE wfmode = TWF_ANDW;
                                   /*Declares and initializes variable*/
/*Declares and initializes variable*/
   FLGPTN p flgptn;
                                     /*Declares variable*/
   TMO tmout = 3600;
                                     /*Declares and initializes variable*/
    /* ..... */
                                      /*Wait for eventflag*/
   ercd = twai_flg (flgid, waiptn, wfmode, &p_flgptn, tmout);
   if (ercd == E_OK) {
        /* ..... */
                                      /*Normal termination processing*/
    } else if (ercd == E_RLWAI) {
       /* .....*/
                                     /*Forced termination processing*/
    } else if (ercd == E_TMOUT) {
       /* ..... */
                                     /*Time-out processing*/
    /* ..... */
```

- Note 1 When a task has already waited on the eventflag which has been created with TA_WSGL attribute (only one task is allowed to be in the WAITING state for the eventflag), this service call returns E_ILUSE error.
- Note 2 Invoking tasks are queued to the target event flag (TA_WMUL attribute) wait queue in the order defined at creating the eventflag (FIFO order or current priority order).

 However, when the TA_CLR attribute is not specified, the wait queue is managed in the FIFO order even if the priority order is specified. This behavior falls outside µITRON4.0 specification.
- Note 3 The RI600PX performs bit pattern clear processing (0 setting) when the required condition of the target eventflag (TA_CLR attribute) is satisfied.
- Note 4 TMO_FEVR is specified for wait time *tmout*, processing equivalent to wai_flg will be executed. When TMO_POL is specified, processing equivalent to pol_flg will be executed.
- Note 5 These statements are unnecessary for the task which is created by the system configuration file because the cfg600px generates these statement into the "kernel_id.h".

7.3.6 Reference eventflag state

An eventflag status is referenced by issuing the following service call from the processing program.

- ref_flg, iref_flg

Stores eventflag state packet (ID number of the task at the head of the wait queue, current bit pattern, etc.) of the eventflag specified by parameter *flgid* in the area specified by parameter *pk_rflg*. The following describes an example for coding these service calls.

```
#include
           "kernel.h"
                                   /*Standard header file definition*/
          "kernel_id.h"
#include
                                   /*Header file generated by cfg600px*/
#pragma task Task1
                                   /*Refer to note 2*/
void Task1 (VP_INT exinf);
                                   /*Refer to note 2*/
void Task1 (VP INT exinf)
   ID flgid = 1;
T_RFLG pk_rflg;
                                   /*Declares and initializes variable*/
                                   /*Declares data structure*/
                                   /*Declares variable*/
   ID
           wtskid;
   FLGPTN flgptn;
                                   /*Declares variable*/
    /* ..... */
   ref flg (flgid, &pk rflg);
                                   /*Reference eventflag state*/
    wtskid = pk rflg.wtskid;
                                   /*Reference ID number of the task at the */
                                   /*head of the wait queue*/
    flgptn = pk rflg.flgptn;
                                   /*Reference current bit pattern*/
    /* ..... */
```

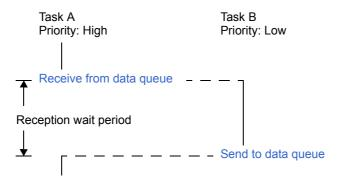
- Note 1 For details about the eventflag state packet, refer to "[Eventflag state packet: T RFLG]".
- Note 2 These statements are unnecessary for the task which is created by the system configuration file because the cfg600px generates these statement into the "kernel id.h".

7.4 Data Queues

Multitask processing requires the inter-task communication function (data transfer function) that reports the processing result of a task to another task. The RI600PX therefore provides the data queues for transferring the prescribed size of data.

The following shows a processing flow when using a data queue.

Figure 7-3 Processing Flow (Data Queue)



Note Data units of 4 bytes are transmitted or received at a time.

7.4.1 Create data queue

Data queues are created by one of the following methods.

1) Creation by the system configuration file

The static API "data_queue[]" described in the system configuration file creates a data queue. Refer to "20.13 Data Queue Information (dataqueue[])" for the details of "data_queue[]".

2) Creation by cre dtq or acre dtq

The cre_dtq creates a data queue with data queue ID indicated by parameter dtqid according to the content of parameter pk cdtq.

The acre_dtq creates a data queue according to the content of parameter *pk_cdtq*, and returns the created data queue ID.

The information specified is shown below.

- Data queue attribute (dtqatr)
 The following informations are specified as dtqatr.
 - The order of task wait queue for sending (FIFO order or task current priority order)
- Capacity of the data queue area (dtqcnt), Start address of the data queue area (dtq)
 The TSZ_DTQ(dtqcnt) bytes area from the address indicated by parameter dtq is used for the data queue area. Refer to "18.3.2 Macros for Data Queue" for details of TSZ_DTQ macro.

The data queue area should be generated to the area other than memory objects and user stacks.

These service calls can be called from tasks that belong to Trusted Domain. The following describes an example for coding acre_dtq as a representative.

```
"kernel.h"
                                 /*Standard header file definition*/
#include
          "kernel_id.h"
#include
                                 /*Header file generated by cfg600px*/
                                 /*Capacity of the data queue area*/
#define DTQCNT 10
                                  /*(the number of data elements)*/
#pragma section B BRI RAM
                                 /*Section for the data queue area*/
static UW dtq area[ TSZ DTQ(dtqcnt)/sizeof(UW)]; /*Data queue area*/
#pragma section
#pragma task Task1
                                 /*Refer to note*/
void Task1 (VP INT exinf);
                                 /*Refer to note*/
void Task1 (VP INT exinf)
                            /*Declares variable*/
          dtqid;
   T_CDTQ pk_cdtq = {
                            /*Declares and initializes variable*/
      TA_TFIFO,
                             /*Data queue attribute (dtqatr)*/
       DTQCNT,
                                /*Capacity of the data queue area (dtqcnt)*/
                                /*Start address of the data queue area (dtq)*/
       (VP)dtq area
   };
   /* ..... */
   dtqid = acre dtq ( &pk cdtq ); /*Create data queue/
   /* ..... */
}
```

7.4.2 Delete data queue

- del dta

This service call deletes the data queue specified by parameter dtqid.

When there are waiting tasks for the target data queue by using snd_dtq, tsnd_dtq, rcv_dtq or trcv_dtq, this service call cancels the WAITING state of the tasks and returns E_DLT as a return value of the snd_dtq, tsnd_dtq, rcv_dtq or trcv_dtq.

This service call can be called from tasks that belong to Trusted Domain.

The following describes an example for coding this service call.

7.4.3 Send to data queue

A data is transmitted by issuing the following service call from the processing program.

- snd_dtq (Wait)
- psnd_dtq, ipsnd_dtq (Polling)
- tsnd_dtq (Wait with time-out)
- snd_dtq (Wait)

This service call processes as follows according to the situation of the data queue specified by the parameter dtgid.

- There is a task in the reception wait queue.
 - This service call transfers the data specified by parameter *data* to the task in the top of the reception wait queue. As a result, the task is unlinked from the reception wait queue and moves from the WAITING state (data reception wait state) to the READY state, or from the WAITING-SUSPENDED state to the SUSPENDED state.
- There is no task neither in the reception wait queue and transmission wait queue and there is available space in the data queue.
 - This service call stores the data specified by parameter data to the data queue.
- There is no task neither in the reception wait queue and transmission wait queue and there is no available space in the data queue, or there is a task in the transmission wait queue.
 - This service call queues the invoking task to the transmission wait queue of the target data queue and moves it from the RUNNING state to the WAITING state (data transmission wait state).

The sending WAITING state for a data queue is cancelled in the following cases.

Sending WAITING State for a Data Queue Cancel Operation	Return Value
Available space was secured in the data queue area as a result of issuing rcv_dtq.	E_OK
Available space was secured in the data queue area as a result of issuing prcv_dtq.	E_OK
Available space was secured in the data queue area as a result of issuing iprcv_dtq.	E_OK
Available space was secured in the data queue area as a result of issuing trcv_dtq.	E_OK
Forced release from waiting (accept rel_wai while waiting).	E_RLWAI
Forced release from waiting (accept irel_wai while waiting).	E_RLWAI
The data queue is reset as a result of issuing vrst_dtq.	EV_RST
Forced release from waiting (accept del_dtq while waiting).	E_DLT



```
#include "kernel.h"
#include "kernel_id.h"
                                   /*Standard header file definition*/
                                   /*Header file generated by cfg600px*/
#pragma task Task1
                                   /*Refer to note 3*/
void Task1 (VP INT exinf);
                                   /*Refer to note 3*/
void Task1 (VP_INT exinf)
   ER
          ercd;
                                   /*Declares variable*/
   ID dtqid = 1;
VP_INT data = 123;
                                   /*Declares and initializes variable*/
   ID
                                   /*Declares and initializes variable*/
    /* .....*/
    ercd = snd dtq (dtqid, data);
                                   /*Send to data queue*/
    if (ercd == E_OK) {
       /* ..... */
                                   /*Normal termination processing*/
    } else if (ercd == E_RLWAI) {
       /* ..... */
                                   /*Forced termination processing*/
    /* ..... */
}
```

- Note 1 Data is written to the data queue area in the order of the data transmission request.
- Note 2 Invoking tasks are queued to the transmission wait queue of the target data queue in the order defined at creating the data queue (FIFO order or current priority order).
- Note 3 These statements are unnecessary for the task which is created by the system configuration file because the cfg600px generates these statement into the "kernel_id.h".

- psnd_dtq, ipsnd_dtq (Polling)

These service calls process as follows according to the situation of the data queue specified by the parameter dtgid.

- There is a task in the reception wait queue.
 - These service calls transfer the data specified by parameter *data* to the task in the top of the reception wait queue. As a result, the task is unlinked from the reception wait queue and moves from the WAITING state (data reception wait state) to the READY state, or from the WAITING-SUSPENDED state to the SUSPENDED state.
- There is no task neither in the reception wait queue and transmission wait queue and there is available space in the data queue.
 - These service calls store the data specified by parameter data to the data queue.
- There is no task neither in the reception wait queue and transmission wait queue and there is no available space in the data queue, or there is a task in the transmission wait queue.

 These service calls return "E TMOUT".

```
"kernel.h"
#include
                                  /*Standard header file definition*/
          "kernel id.h"
                                  /*Header file generated by cfg600px*/
#include
#pragma task Task1
                                  /*Refer to note 2*/
void Task1 (VP INT exinf);
                                  /*Refer to note 2*/
void Task1 (VP INT exinf)
                                  /*Declares variable*/
   ER
          ercd;
   ID dtqid = 1;
                                  /*Declares and initializes variable*/
   VP INT data = 123;
                                  /*Declares and initializes variable*/
   /* ..... */
   ercd = psnd dtq (dtqid, data); /*Send to data queue*
   if (ercd == E OK) {
       /* ..... */
                                  /*Polling success processing*/
   } else if (ercd == E TMOUT) {
       /* ..... */
                                  /*Polling failure processing*/
    /* ..... */
```

- Note 1 Data is written to the data queue area in the order of the data transmission request.
- Note 2 These statements are unnecessary for the task which is created by the system configuration file because the cfg600px generates these statement into the "kernel_id.h".



- tsnd dtg (Wait with time-out)
 - This service call processes as follows according to the situation of the data queue specified by the parameter dtgid.
 - There is a task in the reception wait gueue.
 - This service call transfers the data specified by parameter *data* to the task in the top of the reception wait queue. As a result, the task is unlinked from the reception wait queue and moves from the WAITING state (data reception wait state) to the READY state, or from the WAITING-SUSPENDED state to the SUSPENDED state.
 - There is no task neither in the reception wait queue and transmission wait queue and there is available space in the data queue.
 - This service call stores the data specified by parameter data to the data queue.
 - There is no task neither in the reception wait queue and transmission wait queue and there is no available space in the data queue, or there is a task in the transmission wait queue.
 - This service call queues the invoking task to the transmission wait queue of the target data queue and moves it from the RUNNING state to the WAITING state with time (data transmission wait state).
 - The sending WAITING state for a data queue is cancelled in the following cases.

Sending WAITING State for a Data Queue Cancel Operation	Return Value
Available space was secured in the data queue area as a result of issuing rcv_dtq.	E_OK
Available space was secured in the data queue area as a result of issuing prcv_dtq.	E_OK
Available space was secured in the data queue area as a result of issuing iprcv_dtq.	E_OK
Available space was secured in the data queue area as a result of issuing trcv_dtq.	E_OK
Forced release from waiting (accept rel_wai while waiting).	E_RLWAI
Forced release from waiting (accept irel_wai while waiting).	E_RLWAI
The data queue is reset as a result of issuing vrst_dtq.	EV_RST
The time specified by tmout has elapsed.	E_TMOUT
Forced release from waiting (accept del_dtq while waiting).	E_DLT

```
#include "kernel.h"
#include "kernel_id.h"
                                 /*Standard header file definition*/
                                 /*Header file generated by cfg600px*/
#pragma task Task1
                                 /*Refer to note 4*/
void Task1 (VP INT exinf);
                                 /*Refer to note 4*/
void Task1 (VP_INT exinf)
          ercd;
   ER
                                 /*Declares variable*/
   /*Declares and initializes variable*/
                                /*Declares and initializes variable*/
                                /*Declares and initializes variable*/
   /* ..... */
                                  /*Send to data queue*/
   ercd = tsnd_dtq (dtqid, data, tmout);
   if (ercd == E_OK) {
       /* .....*/
                                 /*Normal termination processing*/
   } else if (ercd == E_RLWAI) {
       /* .....*/
                                 /*Forced termination processing*/
   } else if (ercd == E_TMOUT) {
       /* ..... */
                                 /*Time-out processing*/
    /* ..... */
```

- Note 1 Data is written to the data queue area in the order of the data transmission request.
- Note 2 Invoking tasks are queued to the transmission wait queue of the target data queue in the order defined at creating the data queue (FIFO order or current priority order).
- Note 3 TMO_FEVR is specified for wait time *tmout*, processing equivalent to snd_dtq will be executed. When TMO POL is specified, processing equivalent to psnd_dtq will be executed.
- Note 4 These statements are unnecessary for the task which is created by the system configuration file because the cfg600px generates these statement into the "kernel_id.h".

7.4.4 Forced send to data queue

Data is forcibly transmitted by issuing the following service call from the processing program.

- fsnd dtg, ifsnd dtg

This service call processes as follows according to the situation of the data queue specified by the parameter dtqid.

- There is a task in the reception wait queue.
 - This service call transfers the data specified by parameter *data* to the task in the top of the reception wait queue. As a result, the task is unlinked from the reception wait queue and moves from the WAITING state (data reception wait state) to the READY state, or from the WAITING-SUSPENDED state to the SUSPENDED state.
- There is no task neither in the reception wait queue and transmission wait queue.
 This service call stores the data specified by parameter *data* to the data queue.
 If there is no available space in the data queue, this service call deletes the oldest data in the data queue before storing the data specified by *data* to the data queue.

```
#include
           "kernel.h"
                                 /*Standard header file definition*/
#include "kernel_id.h"
                                /*Header file generated by cfg600px*/
#pragma task Task1
                                 /*Refer to note 2*/
void Task1 (VP INT exinf);
                                 /*Refer to note 2*/
void Task1 (VP INT exinf)
          dtqid = 1;
                                 /*Declares and initializes variable*/
   VP INT data = 123;
                                 /*Declares and initializes variable*/
   /* ..... */
   fsnd dtq (dtqid, data);
                                 /*Forced send to data queue*/
   /* ..... */
```

- Note 1 Data is written to the data queue area in the order of the data transmission request.
- Note 2 These statements are unnecessary for the task which is created by the system configuration file because the cfg600px generates these statement into the "kernel_id.h".

7.4.5 Receive from data queue

A data is received (waiting forever, polling, or with time-out) by issuing the following service call from the processing program.

- rcv dtq (Wait)
- prcv_dtq, iprcv_dtq (Polling)
- trcv dtg (Wait with time-out)
- rcv dtq (Wait)

This service call processes as follows according to the situation of the data queue specified by the parameter dtqid.

- There is a data in the data queue.
 - This service call takes out the oldest data from the data queue and stores the data to the area specified by p_{data} .
 - When there is a task in the transmission wait queue, this service call stores the data sent by the task in the top of the transmission wait queue and moves it from the WAITING state (data transmission wait state) to the READY state.
- There is no data in the data queue and there is a task in the transmission wait queue. This service call stores the data specified by the task in the top of the transmission wait queue to the area specified by p_data. As a result, the task is unlinked from the transmission wait queue and moves from the WAITING state (data transmission wait state) to the READY state, or from the WAITING-SUSPENDED state to the SUSPENDED state.
 - Note, this situation is caused only when the capacity of the data queue is 0.
- There is no data in the data queue and there is no task in the transmission wait queue.
 This service call queues the invoking task to the reception wait queue of the target data queue and moves it from the RUNNING state to the WAITING state (data reception wait state).
 The receiving WAITING state for a data queue is cancelled in the following cases.

Receiving WAITING State for a Data Queue Cancel Operation	Return Value
Data was sent to the data queue area as a result of issuing snd_dtq.	E_OK
Data was sent to the data queue area as a result of issuing psnd_dtq.	E_OK
Data was sent to the data queue area as a result of issuing ipsnd_dtq.	E_OK
Data was sent to the data queue area as a result of issuing tsnd_dtq.	E_OK
Data was sent to the data queue area as a result of issuing fsnd_dtq.	E_OK
Data was sent to the data queue area as a result of issuing ifsnd_dtq.	E_OK
Forced release from waiting (accept rel_wai while waiting).	E_RLWAI
Forced release from waiting (accept irel_wai while waiting).	E_RLWAI
Forced release from waiting (accept del_dtq while waiting).	E_DLT



```
#include "kernel.h"
#include "kernel_id.h"
                                  /*Standard header file definition*/
                                  /*Header file generated by cfg600px*/
#pragma task Task1
                                  /*Refer to note 2*/
void Task1 (VP_INT exinf);
                                  /*Refer to note 2*/
void Task1 (VP_INT exinf)
          ercd;
   ER
                                  /*Declares variable*/
   ER erca;

ID dtqid = 1;
                                  /*Declares and initializes variable*/
   VP_INT p_data;
                                  /*Declares variable*/
    /* ..... */
                                   /*Receive from data queue*/
   ercd = rcv_dtq (dtqid, &p_data);
   if (ercd == E_OK) {
       /* ..... */
                                /*Normal termination processing*/
   } else if (ercd == E_RLWAI) {
       /* .....*/
                                  /*Forced termination processing*/
    /* ..... */
}
```

- Note 1 Invoking tasks are queued to the reception wait queue of the target data queue in the order of the data reception request.
- Note 2 These statements are unnecessary for the task which is created by the system configuration file because the cfg600px generates these statement into the "kernel_id.h".

prcv_dtq, iprcv_dtq (Polling)

These service calls process as follows according to the situation of the data queue specified by the parameter dtgid.

- There is a data in the data queue.

This service call takes out the oldest data from the data queue and stores the data to the area specified by *p data*.

When there is a task in the transmission wait queue, this service call stores the data sent by the task in the top of the transmission wait queue and moves it from the WAITING state (data transmission wait state) to the READY state.

- There is no data in the data queue and there is a task in the transmission wait queue.

These service calls store the data specified by the task in the top of the transmission wait queue to the area specified by p_data . As a result, the task is unlinked from the transmission wait queue and moves from the WAITING state (data transmission wait state) to the READY state, or from the WAITING-SUSPENDED state to the SUSPENDED state.

Note, this situation is caused only when the capacity of the data queue is 0.

- There is no data in the data queue and there is no task in the transmission wait queue. These service calls return "E_TMOUT".

The following describes an example for coding these service calls.

```
"kernel.h"
#include
                                  /*Standard header file definition*/
#include "kernel id.h"
                                 /*Header file generated by cfg600px*/
#pragma task Task1
                                 /*Refer to note*/
void Task1 (VP INT exinf);
                                  /*Refer to note*/
void Task1 (VP INT exinf)
{
   ER
          ercd;
                                 /*Declares variable*/
   ID dtqid = 1;
                                 /*Declares and initializes variable*/
   VP_INT p_data;
                                  /*Declares variable*/
   /* .... */
                                  /*Receive from data queue*/
   ercd = prcv dtq (dtqid, &p data);
   if (ercd == E OK) {
       /* ..... */
                                  /*Polling success processing*/
   } else if (ercd == E_TMOUT) {
       /* .....*/
                                  /*Polling failure processing*/
   /* ..... */
```

- trcv dtg (Wait with time-out)
 - This service call processes as follows according to the situation of the data queue specified by the parameter dtgid.
 - There is a data in the data queue.
 - This service call takes out the oldest data from the data queue and stores the data to the area specified by p data.
 - When there is a task in the transmission wait queue, this service call stores the data sent by the task in the top of the transmission wait queue and moves it from the WAITING state (data transmission wait state) to the READY state.
 - There is no data in the data queue and there is a task in the transmission wait queue.
 - This service call stores the data specified by the task in the top of the transmission wait queue to the area specified by p_data . As a result, the task is unlinked from the transmission wait queue and moves from the WAITING state (data transmission wait state) to the READY state, or from the WAITING-SUSPENDED state to the SUSPENDED state.
 - Note, this situation is caused only when the capacity of the data queue is 0.
 - There is no data in the data queue and there is no task in the transmission wait queue.
 This service call queues the invoking task to the reception wait queue of the target data queue and moves it from the RUNNING state to the WAITING state with time (data reception wait state).
 The receiving WAITING state for a data queue is cancelled in the following cases.

Receiving WAITING State for a Data Queue Cancel Operation	Return Value
Data was sent to the data queue area as a result of issuing snd_dtq.	E_OK
Data was sent to the data queue area as a result of issuing psnd_dtq.	E_OK
Data was sent to the data queue area as a result of issuing ipsnd_dtq.	E_OK
Data was sent to the data queue area as a result of issuing tsnd_dtq.	E_OK
Data was sent to the data queue area as a result of issuing fsnd_dtq.	E_OK
Data was sent to the data queue area as a result of issuing ifsnd_dtq.	E_OK
Forced release from waiting (accept rel_wai while waiting).	E_RLWAI
Forced release from waiting (accept irel_wai while waiting).	E_RLWAI
The time specified by <i>tmout</i> has elapsed.	E_TMOUT
Forced release from waiting (accept del_dtq while waiting).	E_DLT



```
#include "kernel.h"
#include "kernel_id.h"
                                   /*Standard header file definition*/
                                   /*Header file generated by cfg600px*/
                                   /*Refer to note 3*/
#pragma task Task1
void Task1 (VP INT exinf);
                                   /*Refer to note 3*/
void Task1 (VP_INT exinf)
   ER
                                   /*Declares variable*/
          ercd;
   ID dtqid = 1;
VP_INT p_data;
                                  /*Declares and initializes variable*/
                                  /*Declares variable*/
          tmout = 3600;
   TMO
                                  /*Declares and initializes variable*/
    /* ..... */
                                   /*Receive from data queue*/
   ercd = trcv_dtq (dtqid, &p_data, tmout);
   if (ercd == E_OK) {
           /* ..... */
                                  /*Normal termination processing*/
    } else if (ercd == E_RLWAI) {
           /* .....*/
                                  /*Forced termination processing*/
    } else if (ercd == E_TMOUT) {
                                  /*Time-out processing*/
          /* ..... */
    /* ..... */
```

- Note 1 Invoking tasks are queued to the reception wait queue of the target data queue in the order of the data reception request.
- Note 2 TMO_FEVR is specified for wait time *tmout*, processing equivalent to rcv_dtq will be executed. When TMO_POL is specified, processing equivalent to prcv_dtq will be executed.
- Note 3 These statements are unnecessary for the task which is created by the system configuration file because the cfg600px generates these statement into the "kernel id.h".

7.4.6 Reference data queue state

A data queue status is referenced by issuing the following service call from the processing program.

- ref_dtq, iref_dtq

These service calls store the detailed information of the data queue (existence of waiting tasks, number of data elements in the data queue, etc.) specified by parameter *dtqid* into the area specified by parameter *pk_rdtq*. The following describes an example for coding these service calls.

```
#include
           "kernel.h"
                                   /*Standard header file definition*/
#include
           "kernel id.h"
                                   /*Header file generated by cfg600px*/
#pragma task Task1
                                   /*Refer to note 2*/
void Task1 (VP INT exinf);
                                   /*Refer to note 2*/
void Task1 (VP INT exinf)
   ID dtqid = 1;
T_RDTQ pk_rdtq;
                                   /*Declares and initializes variable*/
                                   /*Declares data structure*/
                                   /*Declares variable*/
   ID
           stskid;
                                   /*Declares variable*/
   ID
           rtskid;
   UINT
                                   /*Declares variable*/
           sdtqcnt;
   /* .....*/
   ref dtq (dtqid, &pk rdtq);
                                   /*Reference data queue state*/
   stskid = pk rdtq.stskid;
                                   /*Acquires existence of tasks waiting for */
                                   /*data transmission*/
   rtskid = pk rdtq.rtskid;
                                   /*Acquires existence of tasks waiting for */
                                   /*data reception*/
    sdtgcnt = pk rdtq.sdtqcnt;
                                   /*Reference the number of data elements in */
                                   /*data queue*/
    /* ..... */
}
```

- Note 1 For details about the data queue state packet, refer to "[Data queue state packet: T_RDTQ]".
- Note 2 These statements are unnecessary for the task which is created by the system configuration file because the cfg600px generates these statement into the "kernel id.h".

7.5 Mailboxes

Multitask processing requires the inter-task communication function (message transfer function) that reports the processing result of a task to another task. The RI600PX therefore provides the mailbox for transferring the start address of a message written in the shared memory area.

The following shows a processing flow when using a mailbox.

Figure 7-4 Processing Flow (Mailbox)



7.5.1 Messages

The information exchanged among processing programs via the mailbox is called "messages".

Messages can be transmitted to any processing program via the mailbox, but it should be noted that, in the case of the synchronization and communication functions of the RI600PX, only the start address of the message is handed over to the receiving processing program, but the message contents are not copied to a separate area.

- Message area

The message must be generated in the memory objects that both transmitting task and receiving task can access. However, the management table exists in the top of message area. The system operation cannot be guaranteed if the management table is destroyed. For this reason, data queue or message buffer is recommended for message communication.

- Basic form of messages

In the RI600PX, the message contents and length are prescribed as follows, according to the attributes of the mailbox to be used

- When using a mailbox with the TA_MFIFO attribute

The message must be started from the T_MSG structure. This area is used by the kernel. The use message should be arranged following the T_MSG structure.

The length of the message is prescribed among the processing programs that exchange data using the mailbox. The following shows the basic form of coding TA_MFIFO attribute messages.

[Message packet for TA_MFIFO attribute]

- When using a mailbox with the TA_MPRI attribute

The message must be started from the T_MSG_PRI structure. The T_MSG_PRI.msgque is used by the kernel. The message priority should be set to T_MSG_PRI.msgpri.

The length of the message is prescribed among the processing programs that exchange data using the mailbox. The following shows the basic form of coding TA_MPRI attribute messages.

[Message packet for TA MPRI attribute]

- Note 1 In the RI600PX, a message having a smaller priority number is given a higher priority.
- Note 2 Values that can be specified as the message priority level are limited to the range defined by Maximum message priority (max_pri) in Mailbox Information (mailbox[])) when the system configuration file is created.



7.5.2 Create mailbox

Mailboxes are created by one of the following methods.

1) Creation by the system configuration file

The static API "mailbox[]" described in the system configuration file creates a mailbox. Refer to "20.14 Mailbox Information (mailbox[])" for the details of "mailbox[]".

2) Creation by cre_mbx or acre_mbx

The cre_mbx creates a mailbox with mailbox ID indicated by parameter *mbxid* according to the content of parameter *pk_cmbx*.

The acre_mbx creates a mailbox according to the content of parameter *pk_cmbx*, and returns the created mailbox ID.

The information specified is shown below.

- Mailbox attribute (mbxatr)

The following informations are specified as *mbxatr*.

- The order of task wait queue (FIFO order or task current priority order)
- The order of message queue (FIFO order or message priority order)
- Maximum message priority (maxmpri)

These service calls can be called from tasks that belong to Trusted Domain.

The following describes an example for coding acre mbx as a representative.

```
#include
         "kernel.h"
                             /*Standard header file definition*/
        "kernel_id.h"
#include
                             /*Header file generated by cfg600px*/
#pragma task Task1
                             /*Refer to note*/
void Task1 (VP_INT exinf);
                             /*Refer to note*/
void Task1 (VP_INT exinf)
{
   /*Maximum message priority (maxmpri)*/
      1,
      0
                             /*Reserved (mprihd)*/
   };
   /* ..... */
   mbxid = acre mbx ( &pk cmbx ); /*Create mailbox/
   /* ..... */
```

Note These statements are unnecessary for the task which is created by the system configuration file because the cfg600px generates these statement into the "kernel_id.h".

7.5.3 Delete mailbox

- del mbx

This service call deletes the mailbox specified by parameter mbxid.

When there are waiting tasks for the target mailbox by using rcv_mbx or trcv_mbx, this service call cancels the WAIT-ING state of the tasks and returns E_DLT as a return value of the rcv_mbx or trcv_mbx.

This service call can be called from tasks that belong to Trusted Domain.

The following describes an example for coding this service call.

```
"kernel.h"
#include
                                   /*Standard header file definition*/
                                 /*Header file generated by cfg600px*/
          "kernel_id.h"
#include
                                   /*Refer to note*/
#pragma task Task1
void Task1 (VP_INT exinf);
void Task1 (VP_INT exinf)
                                   /*Refer to note*/
{
                       /*Declares and initializes variable*/
   ID
         mbxid = 8;
    /* ..... */
    ercd = del_mbx ( mbxid );    /*Delete semaphore*/
    /* ..... */
```

Note These statements are unnecessary for the task which is created by the system configuration file because the cfg600px generates these statement into the "kernel id.h".

7.5.4 Send to mailbox

A message is transmitted by issuing the following service call from the processing program.

- snd mbx, isnd mbx

This service call transmits the message specified by parameter pk_msg to the mailbox specified by parameter mbxid (queues the message in the wait queue).

If a task is queued to the target mailbox wait queue when this service call is issued, the message is not queued but handed over to the relevant task (first task of the wait queue).

As a result, the relevant task is unlinked from the wait queue and is moved from the WAITING state (receiving WAITING state for a mailbox) to the READY state, or from the WAITING-SUSPENDED state to the SUSPENDED state.

```
#include
           "kernel.h"
                                  /*Standard header file definition*/
         "kernei...
"kernel_id.h"
#include
                                  /*Header file generated by cfg600px*/
#pragma task Task1
                                  /*Refer to note 3*/
void Task1 (VP INT exinf);
                                  /*Refer to note 3*/
void Task1 (VP INT exinf)
                                  /*Declares and initializes variable*/
   ID
          mbxid = 1;
   T MSG PRI *pk msg;
                                  /*Declares data structure*/
   /* ..... */
   /* ..... */
                                  /*Secures memory area (for message) */
   pk msg = ...
                                  /* and set the pointer to pk msg*/
   /* ..... */
                                  /*Creates message (contents)*/
   pk msg->msgpri = 8;
                                  /*Initializes data structure*/
                                  /*Send to mailbox*/
   snd mbx (mbxid, (T MSG *) pk msg);
    /* ..... */
```

- Note 1 Messages are queued to the target mailbox in the order defined by queuing method during configuration (FIFO order or message priority order).
- Note 2 For details about the message packet T_MSG and T_MSG_PRI, refer to "7.5.1 Messages".
- Note 3 These statements are unnecessary for the task which is created by the system configuration file because the cfg600px generates these statement into the "kernel_id.h".

7.5.5 Receive from mailbox

A message is received (infinite wait, polling, or with time-out) by issuing the following service call from the processing program.

- rcv mbx (Wait)
- prcv_mbx, iprcv_mbx (Polling)
- trcv mbx (Wait with time-out)
- rcv mbx (Wait)

This service call receives a message from the mailbox specified by parameter *mbxid*, and stores its start address in the area specified by parameter *ppk_msg*.

If no message could be received from the target mailbox (no messages were queued to the wait queue) when this service call is issued, this service call does not receive messages but queues the invoking task to the target mailbox wait queue and moves it from the RUNNING state to the WAITING state (message reception wait state).

The receiving WAITING state for a mailbox is cancelled in the following cases.

Receiving WAITING State for a Mailbox Cancel Operation	Return Value
A message was transmitted to the target mailbox as a result of issuing snd_mbx.	E_OK
A message was transmitted to the target mailbox as a result of issuing isnd_mbx.	E_OK
Forced release from waiting (accept rel_wai while waiting).	E_RLWAI
Forced release from waiting (accept irel_wai while waiting).	E_RLWAI
Forced release from waiting (accept del_mbx while waiting).	E_DLT

```
#include
           "kernel.h"
                                  /*Standard header file definition*/
#include "kernel id.h"
                                 /*Header file generated by cfg600px*/
#pragma task Task1
                                 /*Refer to note 3*/
void Task1 (VP INT exinf);
                                 /*Refer to note 3*/
void Task1 (VP_INT exinf)
                                  /*Declares variable*/
   ER
         ercd;
          mbxid = 1;
   TD
                                  /*Declares and initializes variable*/
   T_MSG *ppk_msg;
                                  /*Declares data structure*/
   /* ..... */
                                  /*Receive from mailbox*/
   ercd = rcv mbx (mbxid, &ppk msg);
   if (ercd == E OK) {
       /* .....*/
                                  /*Normal termination processing*/
   } else if (ercd == E_RLWAI) {
       /* .....*/
                                  /*Forced termination processing*/
   /* ..... */
```

- Note 1 Invoking tasks are queued to the target mailbox wait queue in the order defined at creating the mailbox (FIFO order or current priority order).
- Note 2 For details about the message packet T_MSG and T_MSG_PRI, refer to "7.5.1 Messages".
- Note 3 These statements are unnecessary for the task which is created by the system configuration file because the cfg600px generates these statement into the "kernel_id.h".



- prcv_mbx, iprcv_mbx (Polling)

This service call receives a message from the mailbox specified by parameter *mbxid*, and stores its start address in the area specified by parameter *ppk_msg*.

If the message could not be received from the target mailbox (no messages were queued in the wait queue) when this service call is issued, message reception processing is not executed but "E_TMOUT" is returned.

```
#include
          "kernel.h"
                                 /*Standard header file definition*/
#include "kernel_id.h"
                                 /*Header file generated by cfg600px*/
#pragma task Task1
                                 /*Refer to note 2*/
void Task1 (VP INT exinf);
                                 /*Refer to note 2*/
void Task1 (VP INT exinf)
   ER
         ercd;
                                 /*Declares variable*/
          mbxid = 1;
   ID
                                 /*Declares and initializes variable*/
   T MSG *ppk_msg;
                                 /*Declares data structure*/
   /* ..... */
                                 /*Receive from mailbox*/
   ercd = prcv mbx (mbxid, &ppk msg);
   if (ercd == E OK) {
      /* ..... */
                                 /*Polling success processing*/
   } else if (ercd == E TMOUT) {
       /* ..... */
                                 /*Polling failure processing*/
   /* ..... */
```

- Note 1 For details about the message packet T_MSG and T_MSG_PRI, refer to "7.5.1 Messages".
- Note 2 These statements are unnecessary for the task which is created by the system configuration file because the cfg600px generates these statement into the "kernel id.h".

- trcv_mbx (Wait with time-out)

This service call receives a message from the mailbox specified by parameter *mbxid*, and stores its start address in the area specified by parameter *ppk_msg*.

If no message could be received from the target mailbox (no messages were queued to the wait queue) when this service call is issued, this service call does not receive messages but queues the invoking task to the target mailbox wait queue and moves it from the RUNNING state to the WAITING state with time-out (message reception wait state). The receiving WAITING state for a mailbox is cancelled in the following cases.

Receiving WAITING State for a Mailbox Cancel Operation	Return Value
A message was transmitted to the target mailbox as a result of issuing snd_mbx.	E_OK
A message was transmitted to the target mailbox as a result of issuing isnd_mbx.	E_OK
Forced release from waiting (accept rel_wai while waiting).	E_RLWAI
Forced release from waiting (accept irel_wai while waiting).	E_RLWAI
The time specified by tmout has elapsed.	E_TMOUT
Forced release from waiting (accept del_mbx while waiting).	E_DLT

```
"kernel.h"
                                 /*Standard header file definition*/
#include
#include "kernel_id.h"
                                 /*Header file generated by cfg600px*/
#pragma task Task1
                                 /*Refer to note 4*/
void Task1 (VP INT exinf);
                                 /*Refer to note 4*/
void Task1 (VP_INT exinf)
        ercd;
   ER
                                 /*Declares variable*/
          erca;
mbxid = 1;
   ID
                                 /*Declares and initializes variable*/
   T_MSG *ppk_msg;
                                 /*Declares data structure*/
   TMO
          tmout = 3600;
                                 /*Declares and initializes variable*/
   /* ..... */
                                  /*Receive from mailbox*/
   ercd = trcv_mbx (mbxid, &ppk_msg, tmout);
   if (ercd == E_OK) {
       /* ..... */
                                 /*Normal termination processing*/
   } else if (ercd == E_RLWAI) {
       /* ..... */
                                 /*Forced termination processing*/
   } else if (ercd == E_TMOUT) {
       /* ..... */
                                 /*Time-out processing*/
    /* ..... */
```

- Note 1 Invoking tasks are queued to the target mailbox wait queue in the order defined at creating the mailbox (FIFO order or current priority order).
- Note 2 TMO_FEVR is specified for wait time *tmout*, processing equivalent to rcv_mbx will be executed. When TMO_POL is specified, processing equivalent to prcv_mbx will be executed.
- Note 3 For details about the message packet T_MSG and T_MSG_PRI, refer to "7.5.1 Messages".
- Note 4 These statements are unnecessary for the task which is created by the system configuration file because the cfg600px generates these statement into the "kernel id.h".



7.5.6 Reference mailbox state

A mailbox status is referenced by issuing the following service call from the processing program.

- ref mbx, iref mbx

Stores mailbox state packet (ID number of the task at the head of the wait queue, start address of the message packet at the head of the wait queue) of the mailbox specified by parameter *mbxid* in the area specified by parameter *pk_rmbx*.

```
#include "kernel.h"
#include "kernel_id.h"
                                   /*Standard header file definition*/
                                   /*Header file generated by cfg600px*/
#pragma task Task1
                                   /*Refer to note 2*/
void Task1 (VP INT exinf);
                                   /*Refer to note 2*/
void Task1 (VP INT exinf)
           mbxid = 1;
                                   /*Declares and initializes variable*/
   T RMBX pk_rmbx;
                                   /*Declares data structure*/
                                   /*Declares variable*/
   ID
           wtskid;
   T MSG *pk msg;
                                   /*Declares data structure*/
    /* ..... */
   ref mbx (mbxid, &pk rmbx);
                                   /*Reference mailbox state*/
    wtskid = pk rmbx.wtskid;
                                   /*Reference ID number of the task at the */
                                   /*head of the wait queue*/
                                   /*Reference start address of the message */
   pk msg = pk rmbx.pk msg;
                                   /*packet at the head of the wait queue*/
    /* ..... */
}
```

- Note 1 For details about the mailbox state packet, refer to "[Mailbox state packet: T_RMBX]".
- Note 2 These statements are unnecessary for the task which is created by the system configuration file because the cfg600px generates these statement into the "kernel id.h".

CHAPTER 8 EXTENDED SYNCHRONIZATION AND COMMUNICATION FUNCTIONS

This chapter describes the extended synchronization and communication functions performed by the RI600PX.

8.1 Outline

The extended synchronization and communication function of the RI600PX provides Mutexes for implementing exclusive control between tasks, and Message Buffers for transferring messages of he arbitrary size by copying the message.

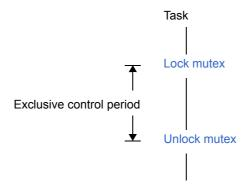
8.2 Mutexes

Multitask processing requires the function to prevent contentions on using the limited number of resources (A/D converter, coprocessor, files, or the like) simultaneously by tasks operating in parallel (exclusive control function). To resolve such problems, the RI600PX therefore provides "mutexes".

The following shows a processing flow when using a mutex.

The mutexes provided in the RI600PX supports the priority ceiling protocol.

Figure 8-1 Processing Flow (Mutex)



8.2.1 Priority inversion problem

When a semaphore is used for exclusive control of a resource, a problem called priority inversion may arise. This refers to the situation where a task that is not using a resource delays the execution of a task requesting the resource.

Figure 8-2 illustrates this problem. In this figure, tasks A and C are using the same resource, which task B does not use. Task A attempts to acquire a semaphore so that it can use the resource but enters the WAITING state because task C is already using the resource. Task B has a priority higher than task C and lower than task A. Thus, if task B is executed before task C has released the semaphore, release of the semaphore is delayed by the execution of task B. This also delays acquisition of the semaphore by task A. From the viewpoint of task A, a lower-priority task that is not even competing for the resource gets priority over task A.

To avoid this problem, use a mutex instead of a semaphore.

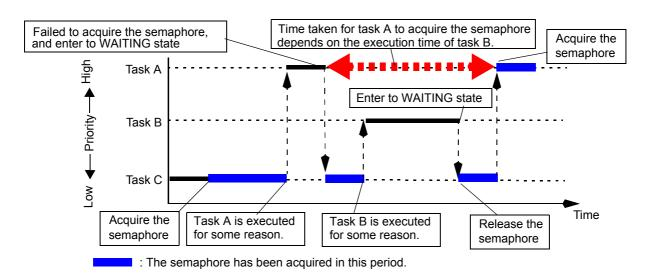


Figure 8-2 Priority Inversion Problem

8.2.2 Current priority and base priority

A task has two priority levels: base priority and current priority. Tasks are scheduled according to current priority.

While a task does not have a mutex locked, its current priority is always the same as its base priority.

When a task locks a mutex, only its current priority is raised to the ceiling priority of the mutex.

When priority-changing service call chg_pri or ichg_pri is issued, both the base priority and current priority are changed if the specified task does not have a mutex locked. When the specified task locks a mutex, only the base priority is changed. When the specified task has a mutex locked or is waiting to lock a mutex, these service calls returns "E_ILUSE" if a priority higher than the ceiling priority of the mutex is specified.

The current priority can be checked through service call get_pri or iget_pri. And both the current priority and base priority can be referred by ref_tsk or iref_tsk.

8.2.3 Simplified priority ceiling protocol

Original behavior of the priority ceiling protocol is to make the current priority of the task to the highest ceiling priority of mutexes which are locked by the task. This behavior is achieved by controlling the current priority of the task as follows.

- When a task locks a mutex, changes the current priority of the task to the highest ceiling priority of mutexes which are locked by the task.
- When a task unlocks a mutex, changes the current priority of the task to the highest ceiling priority of mutexes which continues to be locked by the task. When there is no mutex locked by the task after unlock, returns the current priority of the task to the base priority.

However, the RI600PX adopts simplified priority ceiling protocol because of reducing overhead. Therefore, the underlined part is not processed.



8.2.4 Differences from semaphores

The mutex operates similarly to semaphores (binary semaphore) whose the maximum resource count is 1, but they differ in the following points.

- The current priority of the task which locks a mutex raises to the ceiling priority of the mutex until the task unlocks the mutex. As a result, the priority inversion problem is evaded.
 - --> The current priority is not changed by using semaphore.
- A locked mutex can be unlocked (equivalent to returning of resources) only by the task that locked the mutex
 - --> Semaphores can return resources via any task and handler.
- Unlocking is automatically performed when a task that locked the mutex is terminated (ext_tsk or ter_tsk)
 - --> Semaphores do not return resources automatically, so they end with resources acquired.
- Semaphores can manage multiple resources (the maximum resource count can be assigned), but the maximum number of resources assigned to a mutex is fixed to 1.

8.2.5 Create mutex

Mutexes are created by one of the following methods.

1) Creation by the system configuration file

The static API "mutex[]" described in the system configuration file creates a mutex.

Refer to "20.15 Mutex Information (mutex[])" for the details of "mutex[]".

2) Creation by cre_mtx or acre_mtx

The cre_mtx creates a mutex with mutex ID indicated by parameter mtxid according to the content of parameter pk_cmtx .

The acre_mtx creates a mutex according to the content of parameter *pk_cmtx*, and returns the created mutex ID. The information specified is shown below.

- Mutex attribute (*mtxatr*)
 Only TA_CEILING (Priority ceiling protocol) can be specified for *mtxatr*.
 Note, task wait queue is managed in task current priority order.
- Ceiling priority (ceilpri)

These service calls can be called from tasks that belong to Trusted Domain.

The following describes an example for coding acre_mtx as a representative.

Note These statements are unnecessary for the task which is created by the system configuration file because the cfg600px generates these statement into the "kernel id.h".

8.2.6 Delete mutex

- del mtx

This service call deletes the mutex specified by parameter mtxid.

When either of task locks the target mutex, the lock by the task is cancelled. As a result, the current task priority of the task is returned to the base priority when there is no mutex being locked by the task. The task is not notified that the mutex has been deleted. If an attempt is later made to unlock the mutex by using unl_mtx, an error E_NOEXS is returned.

When there are waiting tasks for the target mutex by using loc_mtx or tloc_mtx, this service call cancels the WAITING state of the tasks and returns E_DLT as a return value of the loc_mtx or tloc_mtx.

This service call can be called from tasks that belong to Trusted Domain.

The following describes an example for coding this service call.

```
#include
           "kernel.h"
                                  /*Standard header file definition*/
          "kernel_id.h"
                                /*Header file generated by cfg600px*/
/*Refer to note*/
#include
#pragma task Task1
void Task1 (VP INT exinf);
                                 /*Refer to note*/
void Task1 (VP_INT exinf)
{
         mtxid = 8;
                      /*Declares and initializes variable*/
   ID
    /* .... */
    ercd = del mtx ( mtxid ); /*Delete semaphore*/
    /* ..... */
```

Note These statements are unnecessary for the task which is created by the system configuration file because the cfg600px generates these statement into the "kernel_id.h".

8.2.7 Lock mutex

Mutexes can be locked by issuing the following service call from the processing program.

- loc mtx (Wait)
- ploc_mtx (Polling)
- tloc mtx (Wait with time-out)
- loc mtx (Wait)

This service call locks the mutex specified by parameter *mtxid*.

If the target mutex could not be locked (another task has been locked) when this service call is issued, this service call queues the invoking task to the target mutex wait queue and moves it from the RUNNING state to the WAITING state (mutex wait state).

The WAITING state for a mutex is cancelled in the following cases.

WAITING State for a Mutex Cancel Operation	Return Value
The locked state of the target mutex was cancelled as a result of issuing unl_mtx.	E_OK
The locked state of the target mutex was cancelled as a result of issuing ext_tsk.	E_OK
The locked state of the target mutex was cancelled as a result of issuing exd_tsk.	E_OK
The locked state of the target mutex was cancelled as a result of issuing ter_tsk.	E_OK
Forced release from waiting (accept rel_wai while waiting).	E_RLWAI
Forced release from waiting (accept irel_wai while waiting).	E_RLWAI
Forced release from waiting (accept del_mtx while waiting).	E_DLT

When the mutex is locked, this service call changes the current priority of the invoking task to the ceiling priority of the target mutex. However, this service call does not change the current priority when the invoking task has locked other mutexes and the ceiling priority of the target mutex is lower than or equal to the ceiling priority of the locked mutexes. The following describes an example for coding this service call.

```
#include
           "kernel.h"
                                 /*Standard header file definition*/
#include "kernel_id.h"
                                 /*Header file generated by cfg600px*/
#pragma task Task1
                                 /*Refer to note 3*/
void Task1 (VP INT exinf);
                                 /*Refer to note 3*/
void Task1 (VP_INT exinf)
                                 /*Declares variable*/
   ER
         ercd;
   TD
          mtxid = 8;
                                  /*Declares and initializes variable*/
   /* ..... */
   ercd = loc_mtx (mtxid);
                                 /*Lock mutex*/
   if (ercd == E OK) {
       /* ..... */
                                 /*Locked state*/
       unl mtx (mtxid);
                                 /*Unlock mutex*/
   } else if (ercd == E_RLWAI) {
       /* ..... */
                                 /*Forced termination processing*/
   /* ..... */
```

- Invoking tasks are queued to the target mutex wait queue in the priority order. Among tasks with the same Note 1 priority, they are queued in FIFO order.
- This service call returns "E_ILUSE" if this service call is re-issued for the mutex that has been locked by the Note 2 invoking task (multiple-locking of mutex).
- Note 3 These statements are unnecessary for the task which is created by the system configuration file because the cfg600px generates these statement into the "kernel_id.h".

- ploc mtx (Polling)

This service call locks the mutex specified by parameter *mtxid*.

If the target mutex could not be locked (another task has been locked) when this service call is issued but "E_TMOUT" is returned.

When the mutex is locked, this service call changes the current priority of the invoking task to the ceiling priority of the target mutex. However, the this service call does not change the current priority when the invoking task has locked other mutexes and the ceiling priority of the target mutex is lower than or equal to the ceiling priority of the locked mutexes.

```
#include
           "kernel.h"
                                  /*Standard header file definition*/
#include
          "kernel_id.h"
                                  /*Header file generated by cfg600px*/
#pragma task Task1
                                  /*Refer to note 2*/
void Task1 (VP_INT exinf);
                                  /*Refer to note 2*/
void Task1 (VP INT exinf)
           ercd;
                                  /*Declares variable*/
   ΙD
           mtxid = 8;
                                  /*Declares and initializes variable*/
   /* .....*/
   ercd = ploc mtx (mtxid);
                                  /*Lock mutex*/
   if (ercd == E OK) {
       /* ..... */
                                  /*Polling success processing*/
       unl mtx (mtxid);
                                  /*Unlock mutex*/
   } else if (ercd == E_TMOUT) {
       /* ..... */
                                  /*Polling failure processing*/
    /* ..... */
```

- Note 1 This service call returns "E_ILUSE" if this service call is re-issued for the mutex that has been locked by the invoking task (multiple-locking of mutex).
- Note 2 These statements are unnecessary for the task which is created by the system configuration file because the cfg600px generates these statement into the "kernel_id.h".

- tloc_mtx (Wait with time-out)

This service call locks the mutex specified by parameter *mtxid*.

If the target mutex could not be locked (another task has been locked) when this service call is issued, this service call queues the invoking task to the target mutex wait queue and moves it from the RUNNING state to the WAITING state with time-out (mutex wait state).

The WAITING state for a mutex is cancelled in the following cases.

WAITING State for a Mutex Cancel Operation	Return Value
The locked state of the target mutex was cancelled as a result of issuing unl_mtx.	E_OK
The locked state of the target mutex was cancelled as a result of issuing ext_tsk.	E_OK
The locked state of the target mutex was cancelled as a result of issuing exd_tsk.	E_OK
The locked state of the target mutex was cancelled as a result of issuing ter_tsk.	E_OK
Forced release from waiting (accept rel_wai while waiting).	E_RLWAI
Forced release from waiting (accept irel_wai while waiting).	E_RLWAI
The time specified by tmout has elapsed.	E_TMOUT
Forced release from waiting (accept del_mtx while waiting).	E_DLT

When the mutex is locked, this service call changes the current priority of the invoking task to the ceiling priority of the target mutex. However, the this service call does not change the current priority when the invoking task has locked other mutexes and the ceiling priority of the target mutex is lower than or equal to the ceiling priority of the locked mutexes.

```
#include
          "kernel.h"
                                 /*Standard header file definition*/
#include "kernel_id.h"
                                /*Header file generated by cfg600px*/
                                /*Refer to note 4*/
#pragma task Task1
void Task1 (VP_INT exinf);
                                 /*Refer to note 4*/
void Task1 (VP_INT exinf)
{
   ER
          ercd;
                                 /*Declares variable*/
          mtxid = 8;
tmout = 3600;
   ID
                                 /*Declares and initializes variable*/
   TMO
                                 /*Declares and initializes variable*/
   /* .....*/
   ercd = tloc mtx (mtxid, tmout); /*Lock mutex*/
   if (ercd == E_OK) {
                                 /*Locked state*/
       /* .....*/
      unl_mtx (mtxid);
                                /*Unlock mutex*/
   } else if (ercd == E_RLWAI) {
      /* ..... */
                                /*Forced termination processing*/
   } else if (ercd == E_TMOUT) {
      /* .....*/
                                 /*Time-out processing*/
   /* ..... */
```

- Note 1 Invoking tasks are queued to the target mutex wait queue in the priority order. Among tasks with the same priority, they are queued in FIFO order.
- Note 2 This service call returns "E_ILUSE" if this service call is re-issued for the mutex that has been locked by the invoking task (multiple-locking of mutex).
- Note 3 TMO_FEVR is specified for wait time *tmout*, processing equivalent to loc_mtx will be executed. When TMO POL is specified, processing equivalent to ploc mtx will be executed.



Note 4 These statements are unnecessary for the task which is created by the system configuration file because the cfg600px generates these statement into the "kernel_id.h".

8.2.8 Unlock mutex

The mutex locked state can be cancelled by issuing the following service call from the processing program.

- unl mtx

This service call unlocks the locked mutex specified by parameter *mtxid*.

If a task has been queued to the target mutex wait queue when this service call is issued, mutex lock processing is performed by the task (the first task in the wait queue) immediately after mutex unlock processing.

As a result, the task is unlinked from the wait queue and moves from the WAITING state (mutex wait state) to the READY state, or from the WAITING-SUSPENDED state to the SUSPENDED state. And this service call changes the current priority of the task to the ceiling priority of the target mutex. However, this service call does not change the current priority when the task has locked other mutexes and the ceiling priority of the target mutex is lower than or equal to the ceiling priority of the locked mutexes.

```
#include "kernel.h"

"kernel_id.h"
                                   /*Standard header file definition*/
                                   /*Header file generated by cfg600px*/
#pragma task Task1
                                   /*Refer to note 3*/
void Task1 (VP INT exinf);
                                  /*Refer to note 3*/
void Task1 (VP_INT exinf)
                                   /*Declares variable*/
   ER
           ercd;
          mtxid = 8;
                                   /*Declares and initializes variable*/
   ΙD
   /* .....*/
    ercd = loc mtx (mtxid);
                                   /*Lock mutex*/
    if (ercd == E OK) {
       /* .....*/
                                   /*Locked state*/
                                   /*Unlock mutex*/
       unl mtx (mtxid);
    } else if (ercd == E RLWAI) {
       /* .....*/
                                   /*Forced termination processing*/
    /* ..... */
}
```

- Note 1 A locked mutex can be unlocked only by the task that locked the mutex.

 If this service call is issued for a mutex that was not locked by the invoking task, no processing is performed but "E ILUSE" is returned.
- Note 2 When terminating a task, the mutexes which are locked by the terminated task are unlocked.
- Note 3 These statements are unnecessary for the task which is created by the system configuration file because the cfg600px generates these statement into the "kernel id.h".

8.2.9 Reference mutex state

A mutex status is referenced by issuing the following service call from the processing program.

- ref mtx.

This service call stores the detailed information of the mutex specified by parameter *mtxid* (existence of locked mutexes, waiting tasks, etc.) into the area specified by parameter *pk_rmtx*. The following describes an example for coding this service call.

```
#include
           "kernel.h"
                                  /*Standard header file definition*/
          "kernel_id.h"
#include
                                  /*Header file generated by cfg600px*/
#pragma task Task1
                                  /*Refer to note 2*/
void Task1 (VP INT exinf);
                                  /*Refer to note 2*/
void Task1 (VP INT exinf)
          mtxid = 1;
                                  /*Declares and initializes variable*/
   T_RMTX pk_rmtx;
                                  /*Declares data structure*/
                                  /*Declares variable*/
   ID
           htskid;
                                  /*Declares variable*/
   ΙD
          wtskid;
   /* ..... */
   ref mtx (mbxid, &pk rmtx);
                                  /*Reference mutex state*/
   htskid = pk rmtx.htskid;
                                  /*Acquires existence of locked mutexes*/
   wtskid = pk_rmtx.wtskid;
                                  /*Reference ID number of the task at the */
                                  /*head of the wait queue*/
    /* ..... */
}
```

- Note 1 For details about the mutex state packet, refer to "[Mutex state packet: T RMTX]".
- Note 2 These statements are unnecessary for the task which is created by the system configuration file because the cfg600px generates these statement into the "kernel id.h".

8.3 Message Buffers

Multitask processing requires the inter-task communication function (message transfer function) that reports the processing result of a task to another task. The RI600PX therefore provides the message buffers for copying and transferring the arbitrary size of message.

The following shows a processing flow when using a message buffer.

Figure 8-3 Processing Flow (Message buffer)



8.3.1 Create message buffer

Message buffers are created by one of the following methods.

1) Creation by the system configuration file

The static API "message_buffer[]" described in the system configuration file creates a message buffer. Refer to "20.16 Message Buffer Information (message_buffer[])" for the details of "message_buffer[]".

2) Creation by cre_mbf or acre_mbf

The cre_mbf creates a message buffer with message buffer ID indicated by parameter *mbfid* according to the content of parameter *pk cmbf*.

The acre_mbf creates a message buffer according to the content of parameter *pk_cmbf*, and returns the created message buffer ID.

The information specified is shown below.

- Message buffer attribute (mbfatr)
 Only TA_TFIFO (the order of task wait queue for sending is managed by FIFO order.) can be specified for mbfatr.
- Maximum message size (maxmsz)
- Size of the message buffer area (*mbfsz*), Start address of the message buffer area (*mbf*)

 The message buffer area should be generated to the area other than memory objects and user stacks.

These service calls can be called from tasks that belong to Trusted Domain.

The following describes an example for coding acre_mbf as a representative.

```
"kernel.h"
#include
                              /*Standard header file definition*/
         "kernel_id.h"
#include
                              /*Header file generated by cfg600px*/
                             /*Maximum message size (in bytes)*/
#define MAX MSGSZ 64
#define MBFSZ 256
                              /*Size of the message buffer area (in bytes)*/
static UW mbf area[MBFSZ/sizeof(UW)]; /*Message buffer area*/
#pragma section
#pragma task Task1
                              /*Refer to note*/
void Task1 (VP_INT exinf);
                              /*Refer to note*/
void Task1 (VP INT exinf)
                  /*Declares variable*/
         mbfid;
   T_CMBF pk\_cmbf = { /*Declares and initializes variable*/}
      TA_TFIFO, /*Message buffer attribute (mbfatr)*/
      MAX MSGSZ,
                       /*Maximum message size (in bytes)(maxmsz)*/
                        /*Size of the message buffer area (in bytes) (mbfsz)*/
      MBFSZ,
      (VP) mbf_area
                       /*Start address of the message buffer area (mbf)*/
   };
   /* ..... */
   mbfid = acre mbf ( &pk cmbf ); /*Create message buffer/
   /* ..... */
```

Note These statements are unnecessary for the task which is created by the system configuration file because the cfg600px generates these statement into the "kernel_id.h".

8.3.2 Delete message buffer

- del mbf

This service call deletes the message buffer specified by parameter *mbfid*.

When there are waiting tasks for the target message buffer by using snd_mbf, tsnd_mbf, rcv_mbf or trcv_mbf, this service call cancels the WAITING state of the tasks and returns E_DLT as a return value of the snd_mbf, tsnd_mbf, rcv_mbf or trcv_mbf.

This service call can be called from tasks that belong to Trusted Domain.

The following describes an example for coding this service call.

```
#include
           "kernel.h"
                                  /*Standard header file definition*/
          "kernel_id.h"
                                 /*Header file generated by cfg600px*/
#include
#pragma task Task1
                                 /*Refer to note*/
void Task1 (VP INT exinf);
                                 /*Refer to note*/
void Task1 (VP INT exinf)
         mbfid = 8;
                            /*Declares and initializes variable*/
   ID
   /* ..... */
   ercd = del_mbf ( mbfid );    /*Delete data queue*/
    /* ..... */
```

Note These statements are unnecessary for the task which is created by the system configuration file because the cfg600px generates these statement into the "kernel id.h".

8.3.3 Send to message buffer

A message is transmitted by issuing the following service call from the processing program.

- snd mbf (Wait)
- psnd mbf, ipsnd mbf (Polling)
- tsnd mbf (Wait with time-out)
- snd mbf (Wait)

This service call processes as follows according to the situation of the message buffer specified by the parameter *mbfid*.

- There is a task in the reception wait queue.
 - This service call transfers the message specified by parameter *msg* to the task in the top of the reception wait queue. As a result, the task is unlinked from the reception wait queue and moves from the WAITING state (message reception wait state) to the READY state, or from the WAITING-SUSPENDED state to the SUSPENDED state.
- There is no task neither in the reception wait queue and transmission wait queue and there is available space in the message buffer.
 - This service call stores the message specified by parameter *msg* to the message buffer. As a result, the size of available space in the target message buffer decreases by the amount calculated by the following expression.

The amount of decrease = up4(msgsz) + VTSZ MBFTBL

- There is no task neither in the reception wait queue and transmission wait queue and there is no available space in the message buffer, or there is a task in the transmission wait queue.

This service call queues the invoking task to the transmission wait queue of the target message buffer and moves it from the RUNNING state to the WAITING state (message transmission wait state).

The sending WAITING state for a message buffer is cancelled in the following cases.

Sending WAITING State for a Message Buffer Cancel Operation	Return Value
Available space was secured in the message buffer area as a result of issuing rcv_mbf.	E_OK
Available space was secured in the message buffer area as a result of issuing prcv_mbf.	E_OK
Available space was secured in the message buffer area as a result of issuing trcv_mbf.	E_OK
The task at the top of the transmission wait queue was forcedly released from waiting by following either.	E_OK
- Forced release from waiting (accept rel_wai while waiting).	
- Forced release from waiting (accept irel_wai while waiting).	
 Forced release from waiting (accept ter_tsk while waiting). 	
- The time specified by <i>tmout</i> for tsnd_mbf has elapsed.	
Forced release from waiting (accept rel_wai while waiting).	E_RLWAI
Forced release from waiting (accept irel_wai while waiting).	E_RLWAI
The message buffer is reset as a result of issuing vrst_mbf.	EV_RST
Forced release from waiting (accept del_mbf while waiting).	E_DLT

```
#include "kernel.h"
#include "kernel_id.h"
                            /*Standard header file definition*/
                          /*Header file generated by cfg600px*/
/*Refer to note 3*/
/*Refer to note 3*/
#pragma task Task1
void Task1 (VP_INT exinf);
void Task1 (VP_INT exinf)
  ER
        ercd;
                            /*Declares variable*/
        ID
   В
   /* .... */
   ercd = snd_mbf (mbfid, (VP)msg, msgsz); /*Send to message buffer*/
   if (ercd == E OK) {
                            /*Normal termination processing*/
      /* ..... */
   } else if (ercd == E_RLWAI) {
      /* .....*/
                            /*Forced termination processing*/
   /* ..... */
}
```

- Note 1 Message is written to the message buffer area in the order of the message transmission request.
- Note 2 Invoking tasks are queued to the transmission wait queue of the target message buffer in the FIFO order.
- Note 3 These statements are unnecessary for the task which is created by the system configuration file because the cfg600px generates these statement into the "kernel_id.h".

- psnd mbf, ipsnd mbf (Polling)
 - This service call processes as follows according to the situation of the message buffer specified by the parameter *mbfid*.
 - There is a task in the reception wait queue.
 - This service call transfers the message specified by parameter *msg* to the task in the top of the reception wait queue. As a result, the task is unlinked from the reception wait queue and moves from the WAITING state (message reception wait state) to the READY state, or from the WAITING-SUSPENDED state to the SUSPENDED state.
 - There is no task neither in the reception wait queue and transmission wait queue and there is available space in the message buffer.
 - This service call stores the message specified by parameter *msg* to the message buffer. As a result, the size of available space in the target message buffer decreases by the amount calculated by the following expression.
 - The amount of decrease = up4(msgsz) + VTSZ MBFTBL
 - There is no task neither in the reception wait queue and transmission wait queue and there is no available space in the message buffer, or there is a task in the transmission wait queue.

 This service call returns "E_TMOUT".

```
#include "kernel.h"
                             /*Standard header file definition*/
#include "kernel id.h"
                            /*Header file generated by cfg600px*/
                             /*Refer to note 2*/
#pragma task Task1
void Task1 (VP_INT exinf);
                             /*Refer to note 2*/
void Task1 (VP INT exinf)
   ER
        ercd;
                             /*Declares variable*/
        ID
   UINT msqsz = sizeof( msq ); /*Declares and initializes variable*/
   /* ..... */
   ercd = psnd mbf (mbfid, (VP) msq, msqsz); /*Send to message buffer*/
   if (ercd == E OK) {
      /* .....*/
                             /*Polling success processing*/
   } else if (ercd == E_TMOUT) {
      /* ..... */
                             /*Polling failure processing*/
   /* ..... */
```

- Note 1 Message is written to the message buffer area in the order of the message transmission request.
- Note 2 These statements are unnecessary for the task which is created by the system configuration file because the cfg600px generates these statement into the "kernel_id.h".

- tsnd mbf (Wait with time-out)
 - This service call processes as follows according to the situation of the message buffer specified by the parameter *mbfid*.
 - There is a task in the reception wait queue.
 - This service call transfers the message specified by parameter *msg* to the task in the top of the reception wait queue. As a result, the task is unlinked from the reception wait queue and moves from the WAITING state (message reception wait state) to the READY state, or from the WAITING-SUSPENDED state to the SUSPENDED state.
 - There is no task neither in the reception wait queue and transmission wait queue and there is available space in the message buffer.
 - This service call stores the message specified by parameter *msg* to the message buffer. As a result, the size of available space in the target message buffer decreases by the amount calculated by the following expression.

The amount of decrease = up4(msgsz) + VTSZ MBFTBL

- There is no task neither in the reception wait queue and transmission wait queue and there is no available space in the message buffer, or there is a task in the transmission wait queue.
This service call queues the invoking task to the transmission wait queue of the target message buffer and moves it from the RUNNING state to the WAITING state with time (message transmission wait state).
The sending WAITING state for a message buffer is cancelled in the following cases.

Sending WAITING State for a Message Buffer Cancel Operation	Return Value
Available space was secured in the message buffer area as a result of issuing rcv_mbf.	E_OK
Available space was secured in the message buffer area as a result of issuing prcv_mbf.	E_OK
Available space was secured in the message buffer area as a result of issuing trcv_mbf.	E_OK
The task at the top of the transmission wait queue was forcedly released from waiting by following either.	E_OK
- Forced release from waiting (accept rel_wai while waiting).	
- Forced release from waiting (accept irel_wai while waiting).	
- Forced release from waiting (accept ter_tsk while waiting).	
- The time specified by <i>tmout</i> for tsnd_mbf has elapsed.	
Forced release from waiting (accept rel_wai while waiting).	E_RLWAI
Forced release from waiting (accept irel_wai while waiting).	E_RLWAI
The message buffer is reset as a result of issuing vrst_mbf.	EV_RST
The time specified by <i>tmout</i> has elapsed.	E_TMOUT
Forced release from waiting (accept del_mbf while waiting).	E_DLT

```
#include "kernel.h"
#include "kernel_id.h"
                                  /*Standard header file definition*/
                                  /*Header file generated by cfg600px*/
#pragma task Task1
                                  /*Refer to note 4*/
void Task1 (VP INT exinf);
                                  /*Refer to note 4*/
void Task1 (VP_INT exinf)
   ER
          ercd;
                                  /*Declares variable*/
          mbfid = 1;
                                  /*Declares and initializes variable*/
   ID
          msg[] = \{1,2,3\};
                                  /*Declares and initializes variable*/
   В
          tmout = 3600;
                                  /*Declares and initializes variable*/
   /* ..... */
   ercd = tsnd\_mbf \ (mbfid, \ (VP) msg, \ msgsz, \ tmout); \ /*Send to message buffer*/
    if (ercd == E OK) {
       /* .... */
                                  /*Normal termination processing*/
    } else if (ercd == E_RLWAI) {
       /* ..... */
                                  /*Forced termination processing*/
    } else if (ercd == E_TMOUT) {
       /* .....*/
                                  /*Time-out processing*/
    /* ..... */
}
```

- Note 1 Message is written to the message buffer area in the order of the message transmission request.
- Note 2 Invoking tasks are queued to the transmission wait queue of the target message buffer in the FIFO order.
- Note 3 TMO_FEVR is specified for wait time *tmout*, processing equivalent to snd_mbf will be executed. When TMO_POL is specified, processing equivalent to psnd_mbf will be executed.
- Note 4 These statements are unnecessary for the task which is created by the system configuration file because the cfg600px generates these statement into the "kernel_id.h".

8.3.4 Receive from message buffer

A message is received (waiting forever, polling, or with time-out) by issuing the following service call from the processing program.

- rcv mbf (Wait)
- prcv_mbf (Polling)
- trcv mbf (Wait with time-out)
- rcv mbf (Wait)

This service call processes as follows according to the situation of the message buffer specified by the parameter *mbfid*.

- There is a message in the message buffer.

This service call takes out the oldest message from the message buffer and stores the message to the area specified by *msg* and return the size of the message. As a result, the size of available space in the target message buffer increases by the amount calculated by the following expression.

The amount of increase = up4(Return value) + VTSZ_MBFTBL

In addition, this service call repeats the following processing until task in the transmission wait queue is lost or it becomes impossible to store the message in the message buffer.

- When there is a task in the transmission wait queue and there is available space in the message buffer for the message specified by the task in the top of the transmission wait queue, the task is unlinked from the transmission wait queue and moves from the WAITING state (message transmission wait state) to the READY state, or from the WAITING-SUSPENDED state to the SUSPENDED state. As a result, the size of available space in the target message buffer decreases by the amount calculated by the following expression.

The amount of decrease =up4(The message size sent by the task) + VTSZ MBFTBL

- There is no message in the message buffer and there is a task in the transmission wait queue. This service call stores the message specified by the task in the top of the transmission wait queue to the area pointed by the parameter *msg*. As a result, the task is unlinked from the transmission wait queue and moves from the WAITING state (message transmission wait state) to the READY state, or from the WAITING-SUSPENDED state to the SUSPENDED state.

Note, this situation is caused only when the size of the message buffer is 0.

There is no message in the message buffer and there is no task in the transmission wait queue.

This service call queues the invoking task to the reception wait queue of the target message buffer and moves it from the RUNNING state to the WAITING state (message reception wait state).

The receiving WAITING state for a message buffer is cancelled in the following cases.

Receiving WAITING State for a Message Buffer Cancel Operation	Return Value
Message was sent to the message buffer area as a result of issuing snd_mbf.	E_OK
Message was sent to the message buffer area as a result of issuing psnd_mbf.	E_OK
Message was sent to the message buffer area as a result of issuing ipsnd_mbf.	E_OK
Message was sent to the message buffer area as a result of issuing tsnd_mbf.	E_OK
Forced release from waiting (accept rel_wai while waiting).	E_RLWAI
Forced release from waiting (accept irel_wai while waiting).	E_RLWAI
Forced release from waiting (accept del_mbf while waiting).	E_DLT



```
#include "kernel.h"
#include "kernel_id.h"
                                  /*Standard header file definition*/
                                  /*Header file generated by cfg600px*/
#pragma task Task1
                                  /*Refer to note 3*/
void Task1 (VP_INT exinf);
                                  /*Refer to note 3*/
void Task1 (VP_INT exinf)
   ER
                                  /*Declares variable*/
          ercd;
         mbfid = 1;
                                  /*Declares and initializes variable*/
   ID
                                  /*Declares variable (maximum message size)*/
          msg[16];
   /* ..... */
    ercd = rcv_mbf (mbfid, (VP) msg); /*Receive from message buffer */
    if (ercd == E_OK) {
       /* ..... */
                                  /*Normal termination processing*/
    } else if (ercd == E_RLWAI) {
       /* ..... */
                                  /*Forced termination processing*/
    /* ..... */
```

- Note 1 The maximum message size is defined at creating the message buffer. The size of the area pointed by *msg* requires at least the maximum message size.
- Note 2 Invoking tasks are queued to the reception wait queue of the target message buffer in the order of the message reception request.
- Note 3 These statements are unnecessary for the task which is created by the system configuration file because the cfg600px generates these statement into the "kernel_id.h".

- prcv mbf (Polling)

This service call processes as follows according to the situation of the message buffer specified by the parameter mbfid

- There is a message in the message buffer.

This service call takes out the oldest message from the message buffer and stores the message to the area specified by *msg* and return the size of the message. As a result, the size of available space in the target message buffer increases by the amount calculated by the following expression.

The amount of increase = up4(Return value) + VTSZ_MBFTBL

In addition, this service call repeats the following processing until task in the transmission wait queue is lost or it becomes impossible to store the message in the message buffer.

- When there is a task in the transmission wait queue and there is available space in the message buffer for the message specified by the task in the top of the transmission wait queue, the task is unlinked from the transmission wait queue and moves from the WAITING state (message transmission wait state) to the READY state, or from the WAITING-SUSPENDED state to the SUSPENDED state. As a result, the size of available space in the target message buffer decreases by the amount calculated by the following expression.

The amount of decrease =up4(The message size sent by the task) + VTSZ MBFTBL

- There is no message in the message buffer and there is a task in the transmission wait queue.

This service call stores the message specified by the task in the top of the transmission wait queue to the area pointed by the parameter *msg*. As a result, the task is unlinked from the transmission wait queue and moves from the WAITING state (message transmission wait state) to the READY state, or from the WAITING-SUSPENDED state to the SUSPENDED state.

Note, this situation is caused only when the size of the message buffer is 0.

- There is no message in the message buffer and there is no task in the transmission wait queue. This service call returns "E_TMOUT".

```
#include "kernel.h"
                                /*Standard header file definition*/
#include "kernel_id.h"
                                /*Header file generated by cfg600px*/
#pragma task Task1
                                /*Refer to note 2*/
void Task1 (VP INT exinf);
                                /*Refer to note 2*/
void Task1 (VP INT exinf)
   ER ercd;
ID mbfid = 1;
                               /*Declares variable*/
                                /*Declares and initializes variable*/
                                /*Declares variable (maximum message size)*/
   В
         msg[16];
   /* ..... */
   ercd = prcv mbf (mbfid, (VP) msq); /*Receive from message buffer */
   if (ercd == E OK) {
       /* ..... */
                                /*Polling success processing*/
   } else if (ercd == E TMOUT) {
       /* .....*/
                                /*Polling failure processing*/
   }
   /* ..... */
```

- Note 1 The maximum message size is defined at creating the message buffer. The size of the area pointed by *msg* requires at least the maximum message size.
- Note 2 These statements are unnecessary for the task which is created by the system configuration file because the cfg600px generates these statement into the "kernel_id.h".



- trcv mbf (Wait with time-out)

This service call processes as follows according to the situation of the message buffer specified by the parameter *mbfid*.

- There is a message in the message buffer.

This service call takes out the oldest message from the message buffer and stores the message to the area specified by *msg* and return the size of the message. As a result, the size of available space in the target message buffer increases by the amount calculated by the following expression.

The amount of increase = up4(Return value) + VTSZ_MBFTBL

In addition, this service call repeats the following processing until task in the transmission wait queue is lost or it becomes impossible to store the message in the message buffer.

- When there is a task in the transmission wait queue and there is available space in the message buffer for the message specified by the task in the top of the transmission wait queue, the task is unlinked from the transmission wait queue and moves from the WAITING state (message transmission wait state) to the READY state, or from the WAITING-SUSPENDED state to the SUSPENDED state. As a result, the size of available space in the target message buffer decreases by the amount calculated by the following expression.

The amount of decrease =up4(The message size sent by the task) + VTSZ MBFTBL

- There is no message in the message buffer and there is a task in the transmission wait queue.

This service call stores the message specified by the task in the top of the transmission wait queue to the area pointed by the parameter *msg*. As a result, the task is unlinked from the transmission wait queue and moves from the WAITING state (message transmission wait state) to the READY state, or from the WAITING-SUSPENDED state to the SUSPENDED state.

Note, this situation is caused only when the size of the message buffer is 0.

There is no message in the message buffer and there is no task in the transmission wait queue.
 This service call queues the invoking task to the reception wait queue of the target message buffer and moves it from the RUNNING state to the WAITING state with time (message reception wait state).
 The receiving WAITING state for a message buffer is cancelled in the following cases.

Receiving WAITING State for a Message Buffer Cancel Operation	Return Value
Message was sent to the message buffer area as a result of issuing snd_mbf.	E_OK
Message was sent to the message buffer area as a result of issuing psnd_mbf.	E_OK
Message was sent to the message buffer area as a result of issuing ipsnd_mbf.	E_OK
Message was sent to the message buffer area as a result of issuing tsnd_mbf.	E_OK
Forced release from waiting (accept rel_wai while waiting).	E_RLWAI
Forced release from waiting (accept irel_wai while waiting).	E_RLWAI
The time specified by tmout has elapsed.	E_TMOUT
Forced release from waiting (accept del_mbf while waiting).	E_DLT

```
#include "kernel.h"
#include "kernel_id.h"
                                  /*Standard header file definition*/
                                  /*Header file generated by cfg600px*/
#pragma task Task1
                                  /*Refer to note 4*/
void Task1 (VP INT exinf);
                                  /*Refer to note 4*/
void Task1 (VP_INT exinf)
   ER
          ercd;
                                  /*Declares variable*/
         mbfid = 1;
msg[16];
   ID
                                  /*Declares and initializes variable*/
                                 /*Declares variable (maximum message size)*/
   В
          tmout = 3600;
                                 /*Declares and initializes variable*/
   /* ..... */
    ercd = trcv mbf (mbfid, (VP) msg, tmout ); /*Receive from message buffer */
    if (ercd == E OK) {
           /* ..... */ /*Normal termination processing*/
    } else if (ercd == E_RLWAI) {
                                  /*Forced termination processing*/
           /* ..... */
    } else if (ercd == E_TMOUT) {
          /* ..... */
                                  /*Time-out processing*/
    /* ..... */
}
```

- Note 1 The maximum message size is defined at creating the message buffer. The size of the area pointed by *msg* requires at least the maximum message size.
- Note 2 Invoking tasks are queued to the reception wait queue of the target message buffer in the order of the message reception request.
- Note 3 TMO_FEVR is specified for wait time *tmout*, processing equivalent to rcv_mbf will be executed. When TMO POL is specified, processing equivalent to prov mbf will be executed.
- Note 4 These statements are unnecessary for the task which is created by the system configuration file because the cfg600px generates these statement into the "kernel id.h".

8.3.5 Reference message buffer state

A message buffer status is referenced by issuing the following service call from the processing program.

- ref mbf, iref mbf

These service calls store the detailed information of the message buffer (existence of waiting tasks, available buffer size, etc.) specified by parameter *mbfid* into the area specified by parameter *pk_rmbf*. The following describes an example for coding this service call.

```
#include
           "kernel.h"
                                   /*Standard header file definition*/
#include
          "kernel id.h"
                                   /*Header file generated by cfg600px*/
#pragma task Task1
                                   /*Refer to note 2*/
void Task1 (VP INT exinf);
                                   /*Refer to note 2*/
void Task1 (VP INT exinf)
   ID     mbfid = 1;
T_RMBF     pk_rmbf;
                                   /*Declares and initializes variable*/
                                   /*Declares message structure*/
   ID
           stskid;
                                   /*Declares variable*/
                                   /*Declares variable*/
   ID
           rtskid;
   UINT
           smsgcnt;
                                   /*Declares variable*/
   SIZE fmbfsz;
                                   /*Declares variable*/
   /* ..... */
   ref mbf (mbfid, &pk rmbf);
                                   /*Reference message buffer state*/
   stskid = pk rmbf.stskid;
                                   /*Acquires existence of tasks waiting for */
                                   /*message transmission*/
   rtskid = pk rmbf.rtskid;
                                   /*Acquires existence of tasks waiting for */
                                   /*message reception*/
    smsgcnt = pk rmbf.smsgcnt;
                                   /*Acquires the number of message in */
                                   /*message buffer*/
    fmbfsz = pk rmbf.fmbfsz;
                                   /*Acquires the available buffer size */
    /* ..... */
}
```

- Note 1 For details about the message buffer state packet, refer to "[Message buffer state packet: T RMBF]".
- Note 2 These statements are unnecessary for the task which is created by the system configuration file because the cfg600px generates these statement into the "kernel id.h".

CHAPTER 9 MEMORY POOL MANAGEMENT FUNC-TIONS

This chapter describes the memory pool management functions performed by the RI600PX.

9.1 **Outline**

The RI600PX provides "Fixed-Sized Memory Pools" and "Variable-Sized Memory Pools" as dynamic memory allocation

In the fixed-sized memory pool, the size of memory that can use is fixation, but the over-head to acquire/release memory is short.

On the other hand, in the variable-sized memory pool, memory of the arbitrary size can be used, but the over-head to acquire/release memory is longer than the fixed-sized memory pool. And fragmentation of the memory pool area may occur.

RENESAS

9.2 Fixed-Sized Memory Pools

When a dynamic memory manipulation request is issued from a processing program in the RI600PX, the fixed-sized memory pool is provided as a usable memory area.

Dynamic memory manipulation of the fixed-size memory pool is executed in fixed size memory block units.

9.2.1 Create fixed-sized memory pool

Fixed-sized memory pools are created by one of the following methods.

- 1) Creation by the system configuration file
 The static API "memorypool[]" described in the system configuration file creates a fixed-sized memory pool.
 Refer to "20.17 Fixed-sized Memory Pool Information (memorypool[])" for the details of "memorypool[]".
- 2) Creation by cre mpf or acre mpf

The cre_mpf creates a fixed-sized memory pool with fixed-sized memory pool ID indicated by parameter *mpfid* according to the content of parameter *pk_cmpf*.

The acre_mpf creates a fixed-sized memory pool according to the content of parameter *pk_cmpf*, and returns the created fixed-sized memory pool ID.

The information specified is shown below.

- Fixed-sized memory pool attribute (mpfatr)
 The following informations are specified as mpfatr.
 - The order of task wait queue (FIFO order or task current priority order)
- Total number of memory blocks (*blkcnt*), memory block size (*blksz*), Start address of the fixed-sized memory pool area (*mpf*)

The TSZ_MPF(*blkcnt*, *blksz*) bytes area from the address indicated by parameter *mpf* is used for the fixed-sized memory pool area. Refer to "18.3.3 Macros for Fixed-sized Memory Pool" for details of TSZ_MPF macro.

The fixed-sized memory pool area should be in the memory object to be able to access by tasks which uses memory blocks.

- Start address of the fixed-sized memory pool management area (*mpfmb*)

The TSZ_MPFMB(*blkcnt*, *blksz*) bytes area from the address indicated by parameter *mpfmb* is used for the fixed-sized memory pool management area. Refer to "18.3.3 Macros for Fixed-sized Memory Pool" for details of TVSZ MPFMB macro.

The fixed-sized memory pool management area should be generated to the area other than memory objects and user stacks.

These service calls can be called from tasks that belong to Trusted Domain.

The following describes an example for coding acre mpf as a representative.



```
#include "kernel.h"
#include "kernel_id.h"
                                          /*Standard header file definition*/
                                          /*Header file generated by cfg600px*/
#define BLKCNT 32
                                         /*Total number of memory blocks*/
#define BLKSZ
                                          /*Memory block size (in bytes)*/
                   16
                                      /*Section for the fixed-sized memory pool area*/
#pragma section B BU SH
                                            /*Fixed-sized memory pool area*/
static UW mpf area[ TSZ MPF(BLKCNT, BLKSZ)/sizeof(UW) ];
                          /* Section for the fixed-sized memory pool management area*/
#pragma section B BRI RAM
                                         /*Fixed-sized memory pool management area*/
static UW mpfmb area[ TSZ MPFMB(BLKCNT, BLKSZ)/sizeof(UW) ];
#pragma section
                                        /*Refer to note*/
#pragma task Task1
void Task1 (VP_INT exinf);
                                        /*Refer to note*/
void Task1 (VP_INT exinf)
    ER mpfid; /*Declares variable*/
T_CMPF pk\_cmpf = \{ /*Declares and initializes variable*/
        TA_TFIFO, /*Fixed-sized memory pool attribute (mpfatr)*/
BLKCNT, /*Total number of memory blocks (blkcnt)*/
BLKSZ, /*Memory block size (in bytes) (blksz)*/
(VP) mpf_area, /*Start address of the fixed-sized memory pool area (mpf)*/
            /*Start address of the fixed-sized memory pool management area (mpfmb)*/
         (VP) mpfmb area
    };
    /* .... */
    mpfid = acre_mpf ( &pk_cmpf ); /*Create fixed-sized memory pool/
    /* ..... */
```

9.2.2 Delete fixed-sized memory pool

- del mpf

This service call deletes the fixed-sized memory pool specified by parameter mpfid.

When there are waiting tasks for the target fixed-sized memory pool by using <code>get_mpf</code> or <code>tget_mpf</code>, this service call cancels the WAITING state of the tasks and returns <code>E_DLT</code> as a return value of the <code>get_mpf</code> or <code>tget_mpf</code>.

This service call can be called from tasks that belong to Trusted Domain.

The following describes an example for coding this service call.

```
#include
           "kernel.h"
                                /*Standard header file definition*/
                               /*Header file generated by cfg600px*/
         "kernel_id.h"
#include
                               /*Refer to note*/
#pragma task Task1
void Task1 (VP INT exinf);
                                /*Refer to note*/
void Task1 (VP INT exinf)
                     /*Declares and initializes variable*/
   ID
        mpfid = 8;
   /* ..... */
   ercd = del mpf ( mpfid );  /*Delete fixed-sized memory pool*/
   /* .... */
```

9.2.3 Acquire fixed-sized memory block

A fixed-sized memory block is acquired (waiting forever, polling, or with time-out) by issuing the following service call from the processing program.

- get mpf (Wait)
- pget_mpf, ipget_mpf (Polling)
- tget_mpf (Wait with time-out)

The RI600PX does not perform memory clear processing when a fixed-sized memory block is acquired. The contents of the acquired fixed-size memory block are therefore undefined.

get mpf (Wait)

This service call acquires the fixed-sized memory block from the fixed-sized memory pool specified by parameter mpfid and stores the start address in the area specified by parameter p_blk .

If no fixed-size memory blocks could be acquired from the target fixed-size memory pool (no available fixed-size memory blocks exist) when this service call is issued, this service call does not acquire the fixed-size memory block but queues the invoking task to the target fixed-size memory pool wait queue and moves it from the RUNNING state to the WAITING state (fixed-size memory block acquisition wait state).

The WAITING state for a fixed-sized memory block is cancelled in the following cases.

WAITING State for a Fixed-sized Memory Block Cancel Operation	Return Value
A fixed-sized memory block was returned to the target fixed-sized memory pool as a result of issuing rel_mpf.	E_OK
A fixed-sized memory block was returned to the target fixed-sized memory pool as a result of issuing irel_mpf.	E_OK
Forced release from waiting (accept rel_wai while waiting).	E_RLWAI
Forced release from waiting (accept irel_wai while waiting).	E_RLWAI
The fixed-sized memory pool is reset as a result of issuing vrst_mpf.	EV_RST
Forced release from waiting (accept del_mpf while waiting).	E_DLT

```
#include "kernel.h"
#include "kernel_id.h"
                                   /*Standard header file definition*/
                                   /*Header file generated by cfg600px*/
                                   /*Refer to note 4*/
#pragma task Task1
void Task1 (VP INT exinf);
                                   /*Refer to note 4*/
void Task1 (VP_INT exinf)
   ER
                                   /*Declares variable*/
           ercd:
                                   /*Declares and initializes variable*/
          mpfid = 1;
   ID
   VP
           p_blk;
                                   /*Declares variable*/
    /* .... */
    ercd = get mpf (mpfid, &p blk); /*Acquire fixed-sized memory block */
    if (ercd == E OK) {
        /* .....*/
                                   /*Normal termination processing*/
       rel_mpf (mpfid, p_blk);
                                   /*Release fixed-sized memory block*/
    } else if (ercd == E_RLWAI) {
       /* ..... */
                                   /*Forced termination processing*/
    /* ..... */
}
```

- Invoking tasks are queued to the target fixed-size memory pool wait queue in the order defined at creating Note 1 the fixed-sized memory pool (FIFO order or current priority order).
- Note 2 The contents of the block are undefined.
- Note 3 The alignment number of memory block is 1. Please perform the following, in order to enlarge the alignment number of memory blocks.
 - Specify the memory block size to a multiple of the desired alignment number at creating the fixed-sized memory pool.
 - Make the start address of the fixed-sized memory pool area into the address of the desired alignment number.
- Note 4 These statements are unnecessary for the task which is created by the system configuration file because the cfg600px generates these statement into the "kernel id.h".

- pget_mpf, ipget_mpf (Polling)

This service call acquires the fixed-sized memory block from the fixed-sized memory pool specified by parameter *mpfid* and stores the start address in the area specified by parameter *p_blk*.

If a fixed-sized memory block could not be acquired from the target fixed-sized memory pool (no available fixed-sized memory blocks exist) when this service call is issued, fixed-sized memory block acquisition processing is not performed but "E_TMOUT" is returned.

```
#include
          "kernel.h"
                                 /*Standard header file definition*/
#include "kernel_id.h"
                                 /*Header file generated by cfg600px*/
#pragma task Task1
                                 /*Refer to note 3*/
void Task1 (VP INT exinf);
                                 /*Refer to note 3*/
void Task1 (VP INT exinf)
   ER
          ercd;
                                 /*Declares variable*/
      mpfid = 1;
   ID
                                 /*Declares and initializes variable*/
   VP
          p blk;
                                 /*Declares variable*/
   /* .....*/
                                 /*Acquire fixed-sized memory block */
   ercd = pget mpf (mpfid, &p blk);
   if (ercd == E OK) {
       /* .....*/
                                 /*Polling success processing*/
       rel mpf (mpfid, p blk);
                                /*Release fixed-sized memory block*/
   } else if (ercd == E_TMOUT) {
       /* .....*/
                                 /*Polling failure processing*/
   /* ..... */
```

- Note 1 The contents of the block are undefined.
- Note 2 The alignment number of memory block is 1. Please perform the following, in order to enlarge the alignment number of memory blocks.
 - Specify the memory block size to a multiple of the desired alignment number at creating the fixed-sized memory pool.
 - Make the start address of the fixed-sized memory pool area into the address of the desired alignment number.
- Note 3 These statements are unnecessary for the task which is created by the system configuration file because the cfg600px generates these statement into the "kernel_id.h".

- tget_mpf (Wait with time-out)

This service call acquires the fixed-sized memory block from the fixed-sized memory pool specified by parameter *mpfid* and stores the start address in the area specified by parameter *p_blk*.

If no fixed-size memory blocks could be acquired from the target fixed-size memory pool (no available fixed-size memory blocks exist) when this service call is issued, this service call does not acquire the fixed-size memory block but queues the invoking task to the target fixed-size memory pool wait queue and moves it from the RUNNING state to the WAITING state with time-out (fixed-size memory block acquisition wait state).

The WAITING state for a fixed-sized memory block is cancelled in the following cases.

WAITING State for a Fixed-sized Memory Block Cancel Operation	Return Value
A fixed-sized memory block was returned to the target fixed-sized memory pool as a result of issuing rel_mpf.	E_OK
A fixed-sized memory block was returned to the target fixed-sized memory pool as a result of issuing irel_mpf.	E_OK
Forced release from waiting (accept rel_wai while waiting).	E_RLWAI
Forced release from waiting (accept irel_wai while waiting).	E_RLWAI
The fixed-sized memory pool is reset as a result of issuing vrst_mpf.	EV_RST
The time specified by tmout has elapsed.	E_TMOUT
Forced release from waiting (accept del_mpf while waiting).	E_DLT

```
"kernel.h"
#include
                                 /*Standard header file definition*/
#include "kernel_id.h"
                              /*Header file generated by cfg600px*/
                                 /*Refer to note 5*/
#pragma task Task1
void Task1 (VP_INT exinf);
                                 /*Refer to note 5*/
void Task1 (VP_INT exinf)
{
   ER ercd;
ID mpfid = 1;
VP p blk:
                                /*Declares variable*/
/*Declares and initializes variable*/
         p_blk;
tmout = 3600;
                                  /*Declares variable*/
   TMO
                                  /*Declares and initializes variable*/
   /* ..... */
                                   /*Acquire fixed-sized memory block*/
   ercd = tget_mpf (mpfid, &p_blk, tmout);
   if (ercd == E OK) {
       /* .....*/
                                  /*Normal termination processing*/
       rel mpf (mpfid, p blk);
                                  /*Release fixed-sized memory block*/
    } else if (ercd == E RLWAI) {
       /* .....*/
                                   /*Forced termination processing*/
    } else if (ercd == E TMOUT) {
       /* .....*/
                                   /*Time-out processing*/
    /* ..... */
```

- Note 1 Invoking tasks are queued to the target fixed-size memory pool wait queue in the order defined at creating the fixed-sized memory pool (FIFO order or current priority order).
- Note 2 The contents of the block are undefined.



- Note 3 The alignment number of memory block is 1. Please perform the following, in order to enlarge the alignment number of memory blocks.
 - Specify the memory block size to a multiple of the desired alignment number at creating the fixed-sized memory pool.
 - Make the start address of the fixed-sized memory pool area into the address of the desired alignment number.
- Note 4 TMO_FEVR is specified for wait time *tmout*, processing equivalent to get_mpf will be executed. When TMO_POL is specified, processing equivalent to pget_mpf will be executed.
- Note 5 These statements are unnecessary for the task which is created by the system configuration file because the cfg600px generates these statement into the "kernel_id.h".

9.2.4 Release fixed-sized memory block

A fixed-sized memory block is returned by issuing the following service call from the processing program.

- rel mpf, irel mpf

This service call returns the fixed-sized memory block specified by parameter *blk* to the fixed-sized memory pool specified by parameter *mpfid*.

If a task is queued to the target fixed-sized memory pool wait queue when this service call is issued, fixed-sized memory block return processing is not performed but fixed-sized memory blocks are returned to the relevant task (first task of wait queue).

As a result, the relevant task is unlinked from the wait queue and is moved from the WAITING state (WAITING state for a fixed-sized memory block) to the READY state, or from the WAITING-SUSPENDED state to the SUSPENDED state.

The following describes an example for coding these service calls.

```
#include
          "kernel.h"
                                  /*Standard header file definition*/
         "kernel id.h"
#include
                                  /*Header file generated by cfg600px*/
#pragma task Task1
                                  /*Refer to note*/
void Task1 (VP INT exinf);
                                  /*Refer to note*/
void Task1 (VP INT exinf)
   ER
          ercd;
                                  /*Declares variable*/
         mpfid = 1;
                                  /*Declares and initializes variable*/
   ID
   VP
          blk;
                                  /*Declares variable*/
   /* .....*/
   ercd = get mpf (mpfid, &blk);
                                  /*Acquire fixed-sized memory block */
                                  /*(waiting forever)*/
   if (ercd == E OK) {
                                  /*Normal termination processing*/
       /* .....*/
       rel mpf (mpfid, blk);
                                 /*Release fixed-sized memory block*/
   } else if (ercd == E_RLWAI) {
       /* ..... */
                                  /*Forced termination processing*/
   /* ..... */
}
```

9.2.5 Reference fixed-sized memory pool state

A fixed-sized memory pool status is referenced by issuing the following service call from the processing program.

- ref mpf, iref mpf

Stores fixed-sized memory pool state packet (ID number of the task at the head of the wait queue, number of free memory blocks, etc.) of the fixed-sized memory pool specified by parameter *mpfid* in the area specified by parameter *pk_rmpf*.

```
#include "kernel.h"
#include "kernel_id.h"
                                   /*Standard header file definition*/
                                   /*Header file generated by cfg600px*/
#pragma task Task1
                                   /*Refer to note 2*/
void Task1 (VP INT exinf);
                                   /*Refer to note 2*/
void Task1 (VP INT exinf)
           mpfid = 1;
                                   /*Declares and initializes variable*/
   T_RMPF pk_rmpf;
                                   /*Declares data structure*/
                                   /*Declares variable*/
   TD
           wtskid;
   UINT
                                   /*Declares variable*/
           fblkcnt;
    /* .....*/
   ref mpf (mpfid, &pk rmpf);
                                   /*Reference fixed-sized memory pool state*/
    wtskid = pk rmpf.wtskid;
                                   /*Reference ID number of the task at the */
                                   /*head of the wait queue*/
    fblkcnt = pk rmpf.fblkcnt;
                                   /*Reference number of free memory blocks*/
    /* ..... */
```

- Note 1 For details about the fixed-sized memory pool state packet, refer to "[Fixed-sized memory pool state packet: T_RMPF]".
- Note 2 These statements are unnecessary for the task which is created by the system configuration file because the cfg600px generates these statement into the "kernel id.h".

9.3 Variable-Sized Memory Pools

When a dynamic memory manipulation request is issued from a processing program in the RI600PX, the variable-sized memory pool is provided as a usable memory area.

Dynamic memory manipulation for variable-size memory pools is performed in the units of the specified variable-size memory block size.

9.3.1 Size of Variable-sized memory block

In the current implementation of the RI600PX, the size of the variable-sized memory block to be acquired is selected from 12 (in maximum) kinds of variations. This variations are selected from 24 kinds of inside decided beforehand according to the maximum memory block size that is defined at creating the variable-sized memory pool. Table 9-1 shows variation of memory block size. Note, this behavior may be changed in the future version.

Table 9-1 Variation of memory block size

No,	Size of memory block (Hexadecimal)	Example-1 max_memsize = 0x100	Example-1 max_memsize = 0x20000
1	12 (0xC)	Used	-
2	36 (0x24)	Used	-
3	84 (0x54)	Used	Used
4	180 (0xB4)	Used	Used
5	372 (0x174)	-	Used
6	756 (0x2F4)	-	Used
7	1524 (0x5F4)	-	Used
8	3060 (0xBF4)	-	Used
9	6132 (0x17F4)	-	Used
10	12276 (0x2FF4)	-	Used
11	24564 (0x5FF4)	-	Used
12	49140 (0xBFF4)	-	Used
13	98292 (0x17FF4)	-	Used
14	196596 (0x2FFF4)	-	Used
15	393204 (0x5FFF4)	-	-
16	786420 (0xBFFF4)	-	-
17	1572852 (0x17FFF4)	-	-
18	3145716 (0x2FFFF4)	-	-
19	6291444 (0x5FFFF4)	-	-
20	12582900 (0xBFFFF4)	-	-
21	25165812 (0x17FFFF4)	-	-
22	50331636 (0x2FFFFF4)	-	-
23	100663284 (0x5FFFFF4)	-	-
24	201326580 (0xBFFFFF4)	-	-

9.3.2 Create variable-sized memory pool

Variable-sized memory pools are created by one of the following methods.

1) Creation by the system configuration file

The static API "variable_memorypool[]" described in the system configuration file creates a variable-sized memory pool.

Refer to "20.18 Variable-sized Memory Pool Information (variable_memorypool[])" for the details of "variable memorypool[]".

2) Creation by cre_mpl or acre_mpl

The cre_mpl creates a variable-sized memory pool with variable-sized memory pool ID indicated by parameter *mplid* according to the content of parameter *pk cmpl*.

The acre_mpl creates a variable-sized memory pool according to the content of parameter pk_cmpl , and returns the created variable-sized memory pool ID.

The information specified is shown below.

- Variable-sized memory pool attribute (*mplatr*)
 Only TA_TFIFO (the order of task wait queue is managed by FIFO order.) can be specified for *mplatr*.
- Size of variable-sized memory pool area (*mplsz*), Start address of the variable-sized memory pool area (*mpl*)
 The start address of the variable-sized memory pool area must be 4-bytes boundary.
 The variable-sized memory pool area should be in the memory object to be able to access by tasks which uses memory blocks.
- Maximum memory block size (maxblksz)
 Specify the maximum memory block size for maxblksz. For details, refer to "9.3.1 Size of Variable-sized memory block".

These service calls can be called from tasks that belong to Trusted Domain.

The following describes an example for coding acre mpl as a representative.

```
#include
          "kernel.h"
                               /*Standard header file definition*/
#include "kernel id.h"
                               /*Header file generated by cfg600px*/
#pragma section B BU SH /*Section for the variable-sized memory pool area*/
static UW mpl area[ MPLSZ/sizeof(UW) ]; /*Variable-sized memory pool area*/
#pragma section
                               /*Refer to note*/
#pragma task Task1
void Task1 (VP_INT exinf);
                               /*Refer to note*/
void Task1 (VP_INT exinf)
                     /*Declares variable*/
         mplid;
   T_CMPF pk_cmpl = { /*Declares and initializes variable*/
      TA_TFIFO, /*Variable-sized memory pool attribute (mplatr)*/
                /*Size of variable-sized memory pool area (in bytes) (mplsz) */
      (VP) mpl area, /*Start address of the variable-sized memory pool area (mpl)*/
      MAXBLKLSZ /*Maximum memory block size (in bytes) (maxblksz)*/
   };
   /* .....*/
   mplid = acre_mpl ( &pk_cmpf ); /*Create variable-sized memory pool/
   /* ..... */
```



9.3.3 Delete variable-sized memory pool

- del mpl

This service call deletes the variable-sized memory pool specified by parameter mplid.

When there are waiting tasks for the target variable-sized memory pool by using <code>get_mpl</code> or <code>tget_mpl</code>, this service call cancels the WAITING state of the tasks and returns <code>E_DLT</code> as a return value of the <code>get_mpl</code> or <code>tget_mpl</code>.

This service call can be called from tasks that belong to Trusted Domain.

The following describes an example for coding this service call.

```
#include
           "kernel.h"
                                 /*Standard header file definition*/
                               /*Header file generated by cfg600px*/
         "kernel_id.h"
#include
                                /*Refer to note*/
#pragma task Task1
void Task1 (VP INT exinf);
                                /*Refer to note*/
void Task1 (VP INT exinf)
                     /*Declares and initializes variable*/
   ID
        mplid = 8;
   /* ..... */
   ercd = del mpl ( mplid );    /*Delete variable-sized memory pool*/
    /* ..... */
```

9.3.4 Acquire variable-sized memory block

A variable-sized memory block is acquired (waiting forever, polling, or with time-out) by issuing the following service call from the processing program.

- get mpl (Wait)
- pget_mpl, ipget_mpl (Polling)
- tget_mpl (Wait with time-out)

The RI600PX does not perform memory clear processing when a variable-sized memory block is acquired. The contents of the acquired variable-size memory block are therefore undefined.

- get_mpl (Wait)

This service call acquires a variable-size memory block of the size specified by parameter blksz from the variable-size memory pool specified by parameter mplid, and stores its start address into the area specified by parameter p_blk . If no variable-size memory blocks could be acquired from the target variable-size memory pool (no successive areas equivalent to the requested size were available) when this service call is issued, this service call does not acquire variable-size memory blocks but queues the invoking task to the target variable-size memory pool wait queue and moves it from the RUNNING state to the WAITING state (variable-size memory block acquisition wait state). The WAITING state for a variable-sized memory block is cancelled in the following cases.

WAITING State for a Variable-sized Memory Block Cancel Operation	Return Value
The variable-size memory block that satisfies the requested size was returned to the target variable-size memory pool as a result of issuing rel_mpl.	E_OK
The task at the top of the transmission wait queue was forcedly released from waiting by following either.	
- Forced release from waiting (accept rel_wai while waiting).	F OK
- Forced release from waiting (accept irel_wai while waiting).	
- Forced release from waiting (accept ter_tsk while waiting).	
- The time specified by <i>tmout</i> for tget_mpl has elapsed.	
Forced release from waiting (accept rel_wai while waiting).	E_RLWAI
Forced release from waiting (accept irel_wai while waiting).	E_RLWAI
The variable-sized memory pool is reset as a result of issuing vrst_mpl.	EV_RST
Forced release from waiting (accept del_mpl while waiting).	E_DLT

```
#include "kernel.h"
#include "kernel_id.h"
                                  /*Standard header file definition*/
                                  /*Header file generated by cfg600px*/
#pragma task Task1
                                  /*Refer to note 5*/
void Task1 (VP INT exinf);
                                  /*Refer to note 5*/
void Task1 (VP_INT exinf)
   ER
          ercd;
                                  /*Declares variable*/
          mplid = 1;
                                  /*Declares and initializes variable*/
   UINT blksz = 256;
                                  /*Declares and initializes variable*/
                                  /*Declares variable*/
          p_blk;
   /* ..... */
                                  /*Acquire variable-sized memory block */
   ercd = get_mpl (mplid, blksz, &p_blk);
   if (ercd == E OK) {
       /* ..... */
                                  /*Normal termination processing*/
       rel_mpl (mplid, p_blk); /*Release variable-sized memory block*/
   } else if (ercd == E_RLWAI) {
       /* ..... */
                                  /*Forced termination processing*/
    /* .... */
}
```

- Note 1 For the size of the memory block, refer to "9.3.1 Size of Variable-sized memory block".
- Note 2 Invoking tasks are gueued to the target variable-size memory pool wait gueue in the FIFO order.
- Note 3 The contents of the block are undefined.
- Note 4 The alignment number of memory blocks changes with creation method of the variable-sized memory pool.
 - Created by system configuration file

 The alignment number is 1. To enlarge the alignment number to 4, specify unique section to Section name assigned to the memory pool area (mpl_section) in Variable-sized Memory Pool Information (variable_memorypool[]) and locate the section to 4-bytes boundary address when linking.
 - Created by cre_mpl or acre_mpl The alignment number is 4.
- Note 5 These statements are unnecessary for the task which is created by the system configuration file because the cfg600px generates these statement into the "kernel_id.h".

- pget_mpl, ipget_mpl (Polling)

This service call acquires a variable-size memory block of the size specified by parameter blksz from the variable-size memory pool specified by parameter mplid, and stores its start address into the area specified by parameter p_blk . If no variable-size memory blocks could be acquired from the target variable-size memory pool (no successive areas equivalent to the requested size were available) when this service call is issued, this service call does not acquire variable-size memory block but returns "E_TMOUT".

```
#include
          "kernel.h"
                                 /*Standard header file definition*/
#include "kernel id.h"
                                 /*Header file generated by cfg600px*/
                                 /*Refer to note 4*/
#pragma task Task1
void Task1 (VP INT exinf);
                                 /*Refer to note 4*/
void Task1 (VP INT exinf)
   ER
          ercd;
                                 /*Declares variable*/
          mplid = 1;
   ID
                                 /*Declares and initializes variable*/
   UINT
          blksz = 256;
                                 /*Declares and initializes variable*/
          p_blk;
   VP
                                 /*Declares variable*/
   /* .....*/
                                 /*Acquire variable-sized memory block*/
   ercd = pget mpl (mplid, blksz, &p blk);
   if (ercd == E OK) {
       /* ..... */
                                 /*Polling success processing*/
       rel_mpl (mplid, p_blk);
                                 /*Release variable-sized memory block*/
   } else if (ercd == E TMOUT) {
       /* ..... */
                                 /*Polling failure processing*/
   /* ..... */
}
```

- Note 1 For the size of the memory block, refer to "9.3.1 Size of Variable-sized memory block".
- Note 2 The contents of the block are undefined.
- Note 3 The alignment number of memory blocks changes with creation method of the variable-sized memory pool.
 - Created by system configuration file

 The alignment number is 1. To enlarge the alignment number to 4, specify unique section to Section name assigned to the memory pool area (mpl_section) in Variable-sized Memory Pool Information (variable memorypool[]) and locate the section to 4-bytes boundary address when linking.
 - Created by cre_mpl or acre_mpl
 The alignment number is 4.
- Note 4 These statements are unnecessary for the task which is created by the system configuration file because the cfg600px generates these statement into the "kernel id.h".

- tget_mpl (Wait with time-out)

This service call acquires a variable-size memory block of the size specified by parameter blksz from the variable-size memory pool specified by parameter mplid, and stores its start address into the area specified by parameter p_blk . If no variable-size memory blocks could be acquired from the target variable-size memory pool (no successive areas equivalent to the requested size were available) when this service call is issued, this service call does not acquire variable-size memory blocks but queues the invoking task to the target variable-size memory pool wait queue and moves it from the RUNNING state to the WAITING state with time-out (variable-size memory block acquisition wait state).

The WAITING state for a variable-sized memory block is cancelled in the following cases.

WAITING State for a Variable-sized Memory Block Cancel Operation	Return Value
The variable-size memory block that satisfies the requested size was returned to the target variable-size memory pool as a result of issuing rel_mpl.	E_OK
The task at the top of the transmission wait queue was forcedly released from waiting by following either.	
- Forced release from waiting (accept rel_wai while waiting).	E OK
- Forced release from waiting (accept irel_wai while waiting).	E_OK
- Forced release from waiting (accept ter_tsk while waiting).	
- The time specified by <i>tmout</i> for tget_mpl has elapsed.	
Forced release from waiting (accept rel_wai while waiting).	E_RLWAI
Forced release from waiting (accept irel_wai while waiting).	E_RLWAI
The variable-sized memory pool is reset as a result of issuing vrst_mpl.	EV_RST
The time specified by <i>tmout</i> has elapsed.	E_TMOUT
Forced release from waiting (accept del_mpl while waiting).	E_DLT

```
#include "kernel.h"
#include "kernel_id.h"
                                  /*Standard header file definition*/
                                  /*Header file generated by cfg600px*/
#pragma task Task1
                                  /*Refer to note 4*/
void Task1 (VP INT exinf);
                                  /*Refer to note 4*/
void Task1 (VP_INT exinf)
   ER
          ercd;
                                  /*Declares variable*/
         mplid = 1;
   TD
                                 /*Declares and initializes variable*/
                                 /*Declares and initializes variable*/
   UINT blksz = 256;
          p blk;
                                 /*Declares variable*/
   TMO
          tmout = 3600;
                                  /*Declares and initializes variable*/
   /* ..... */
                                  /*Acquire variable-sized memory block*/
   ercd = tget mpl (mplid, blksz, &p_blk, tmout);
   if (ercd == E_OK) {
       /* ..... */
                                  /*Normal termination processing*/
       rel_mpl (mplid, p_blk ;
                                 /*Release variable-sized memory block*/
   } else if (ercd == E_RLWAI) {
       /* .....*/
                                  /*Forced termination processing*/
   } else if (ercd == E_TMOUT) {
                                  /*Time-out processing*/
       /* ..... */
    /* .....*/
}
```

- Note 1 For the size of the memory block, refer to "9.3.1 Size of Variable-sized memory block".
- Note 2 Invoking tasks are queued to the target variable-size memory pool wait queue in the FIFO order.
- Note 3 The contents of the block are undefined.
- Note 4 The alignment number of memory blocks changes with creation method of the variable-sized memory pool.
 - Created by system configuration file

 The alignment number is 1. To enlarge the alignment number to 4, specify unique section to Section name assigned to the memory pool area (mpl_section) in Variable-sized Memory Pool Information (variable memorypool[]) and locate the section to 4-bytes boundary address when linking.
 - Created by cre_mpl or acre_mpl
 The alignment number is 4.
- Note 5 TMO_FEVR is specified for wait time *tmout*, processing equivalent to get_mpl will be executed. When TMO POL is specified, processing equivalent to pget_mpl will be executed.
- Note 6 These statements are unnecessary for the task which is created by the system configuration file because the cfg600px generates these statement into the "kernel_id.h".

9.3.5 Release variable-sized memory block

A variable-sized memory block is returned by issuing the following service call from the processing program.

- rel mpl

This service call returns the variable-sized memory block specified by parameter *blk* to the variable-sized memory pool specified by parameter *mplid*.

After returning the variable-size memory blocks, these service calls check the tasks queued to the target variable-size memory pool wait queue from the top, and assigns the memory if the size of memory requested by the wait queue is available. This operation continues until no tasks queued to the wait queue remain or no memory space is available. As a result, the task that acquired the memory is unlinked from the queue and moved from the WAITING state (variable-size memory block acquisition wait state) to the READY state, or from the WAITING-SUSPENDED state to the SUSPENDED state.

```
#include "kernel.h"
                                  /*Standard header file definition*/
         "kernel id.h"
#include
                                  /*Header file generated by cfg600px*/
#pragma task Task1
                                  /*Refer to note 2*/
void Task1 (VP INT exinf);
                                 /*Refer to note 2*/
void Task1 (VP_INT exinf)
   ER
                                 /*Declares variable*/
          ercd;
          mplid = 1;
                                 /*Declares and initializes variable*/
   ID
   UINT blksz = 256;
                                 /*Declares and initializes variable*/
   VΡ
          blk;
                                 /*Declares variable*/
   /* ..... */
                                  /*Acquire variable-sized memory block*/
   ercd = get mpl (mplid, blksz, &blk);
   if (ercd == E OK) {
       /* ..... */
                                  /*Normal termination processing*/
       rel_mpl (mplid, blk);
                                 /*Release variable-sized memory block*/
   } else if (ercd == E_RLWAI) {
       /* .....*/
                                 /*Forced termination processing*/
   /* ..... */
```

- Note 1 The RI600PX do only simple error detection for *blk*. If *blk* is illegal and the error is not detected, the operation is not guaranteed after that.
- Note 2 These statements are unnecessary for the task which is created by the system configuration file because the cfg600px generates these statement into the "kernel id.h".

9.3.6 Reference variable-sized memory pool state

A variable-sized memory pool status is referenced by issuing the following service call from the processing program.

- ref mpl, iref mpl

These service calls store the detailed information (ID number of the task at the head of the wait queue, total size of free memory blocks, etc.) of the variable-size memory pool specified by parameter *mplid* into the area specified by parameter *pk_rmpl*.

```
#include "kernel.h"
#include "kernel_id.h"
                                   /*Standard header file definition*/
                                   /*Header file generated by cfg600px*/
#pragma task Task1
                                   /*Refer to note 2*/
void Task1 (VP INT exinf);
                                   /*Refer to note 2*/
void Task1 (VP INT exinf)
           mplid = 1;
                                   /*Declares and initializes variable*/
   T_RMPL pk_rmpl;
                                   /*Declares data structure*/
                                   /*Declares variable*/
   ID
           wtskid;
   SIZE
                                   /*Declares variable*/
           fmplsz;
   UINT fblksz;
                                   /*Declares variable*/
   /* ..... */
   ref mpl (mplid, &pk rmpl);
                                   /*Reference variable-sized memory pool state*/
    wtskid = pk rmpl.wtskid;
                                   /*Reference ID number of the task at the */
                                   /*head of the wait queue*/
    fmplsz = pk rmpl.fmplsz;
                                   /*Reference total size of free memory blocks*/
    fblksz = pk rmpl.fblksz;
                                   /*Reference maximum memory block size*/
    /* ..... */
```

- Note 1 For details about the variable-sized memory pool state packet, refer to "[Variable-sized memory pool state packet: T_RMPL]".
- Note 2 These statements are unnecessary for the task which is created by the system configuration file because the cfg600px generates these statement into the "kernel_id.h".

CHAPTER 10 TIME MANAGEMENT FUNCTIONS

This chapter describes the time management functions performed by the RI600PX.

10.1 Outline

The RI600PX's time management function provides methods to implement time-related processing (Timer Operations: Delay Task, Time-out, Cyclic Handlers, Alarm Handlers and System Time) by using base clock timer interrupts that occur at constant intervals, as well as a function to manipulate and reference the system time.

10.2 System Time

The system time is a time used by the RI600PX for performing time management (in millisecond).

After initialization to 0 by the Kernel Initialization Module (vsta_knl, ivsta_knl), the system time is updated based on the base clock interval defined by Denominator of base clock interval time (tic_deno) and Denominator of base clock interval time (tic_deno) in System Information (system) when creating a system configuration file.

10.2.1 Base clock timer interrupt

To realize the time management function, the RI600PX uses interrupts that occur at constant intervals (base clock timer interrupts).

When a base clock timer interrupt occurs, processing related to the RI600PX time (system time update, task time-out/delay, cyclic handler activation, alarm handler activation, etc.) is executed.

Basically, either of channel 0-3 of the compare match timer (CMT) implemented in the MCU is used for base clock time. The channel number is specified by Selection of timer channel for base clock (timer)in Base Clock Interrupt Information (clock). in the system configuration file.

The hardware initialization to generate base clock timer interrupt is separated as user-own coding module. For details, refer to "10.9 Base Clock Timer Initialization Routine (RI init cmt knl())"

10.2.2 Base clock interval

In the RI600PX, service call parameters for time specification are specified in msec units.

It is desirable to set 1 msec for the occurrence interval of base clock timer interrupts, but it may be difficult depending on the target system performance (processing capability, required time resolution, or the like).

In such a case, the occurrence interval of base clock timer interrupt can be specified by Denominator of base clock interval time (tic_deno) and Denominator of base clock interval time (tic_deno) in System Information (system) when creating a system configuration file.

By specifying the base clock interval, processing regards that the time equivalent to the base clock interval elapses during a base clock timer interrupt.



10.3 Timer Operations

The RI600PX's timer operation function provides Delay Task, Time-out, Cyclic Handlers, Alarm Handlers and System Time, as the method for realizing time-dependent processing.

10.4 Delay Task

Delayed task that makes the invoking task transit from the RUNNING state to the WAITING state during the interval until a given length of time has elapsed, and makes that task move from the WAITING state to the READY state once the given length of time has elapsed.

Delayed wake-up is implemented by issuing the following service call from the processing program.

dly_tsk

10.5 Time-out

Time-out is the operation that makes the target task move from the RUNNING state to the WAITING state during the interval until a given length of time has elapsed if the required condition issued from a task is not immediately satisfied, and makes that task move from the WAITING state to the READY state regardless of whether the required condition is satisfied once the given length of time has elapsed.

A time-out is implemented by issuing the following service call from the processing program.

tslp tsk, twai sem, twai flg, tsnd dtq, trcv dtq, trcv mbx, tloc mtx, tsnd mbf, trcv mbf, tget mpl, tget mpl

10.6 Cyclic Handlers

The cyclic handler is a routine dedicated to cycle processing that is activated periodically at a constant interval (activation cycle).

The RI600PX handles the cyclic handler as a "non-task (module independent from tasks)". Therefore, even if a task with the highest priority in the system is being executed, the processing is suspended when a specified activation cycle has come, and the control is passed to the cyclic handler.

10.6.1 Basic form of cyclic handler

The following shows the basic form of cyclic handlers. The extended information defined at creating the cyclic handler is passed to the *exinf*.

10.6.2 Processing in cyclic handler

- Stack

A cyclic handler uses the system stack.

- Service call

The RI600PX handles the cyclic handler as a "non-task".

The cyclic handler can issue service calls whose "Useful range" is "Non-task".

Note

If a service call (isig_sem, iset_flg, etc.) which causes dispatch processing (task scheduling processing) is issued in order to quickly complete the processing in the cyclic handler during the interval until the processing in the cyclic handler ends, the RI600PX executes only processing such as queue manipulation, counter manipulation, etc., and the actual dispatch processing is delayed until a return instruction is issued by the cyclic handler, upon which the actual dispatch processing is performed in batch.

- PSW register when processing is started

Table 10-1 PSW Register When Cyclic Handler is Started

Bit	Value	Note
I	1	
IPL	Base clock interrupt priority level (IPL)	Do not lower IPL more than the start of processing.
PM	0	Supervisor mode
U	0	System stack
C, Z, S, O	Undefined	
Others	0	

10.6.3 Create cyclic handler

Cyclic handlers are created by one of the following methods.

1) Creation by the system configuration file

The static API "cyclic_hand[]" described in the system configuration file creates a cyclic handler. Refer to "20.19 Cyclic Handler Information (cyclic_hand[])" for the details of "cyclic_hand[]".

2) Creation by cre_cyc or acre_cyc

The cre_cyc creates a cyclic handler with cyclic handler ID indicated by parameter *cycid* according to the content of parameter *pk_ccyc*.

The acre_cyc creates a cyclic handler according to the content of parameter *pk_ccyc*, and returns the created cyclic handler ID.

The information specified is shown below.

- Cyclic handler attribute (cycatr)
 - The following informations are specified as cycatr.
 - Whether the cyclic handler is in the operational state. (TA_STA attribute)
 - Whether the activation phase is saved. (TA PHS attribute)
- Extended information (exinf)
- Cyclic handler start address (cychdr)
- Activation cycle (cyctim)
- Activation phase (cycphs)

These service calls can be called from tasks that belong to Trusted Domain.

The following describes an example for coding acre_cyc as a representative.

```
#include "kernel.h"
                                   /*Standard header file definition*/
#include "kernel_id.h"
                                   /*Header file generated by cfg600px*/
extern void Cychdr1(VP_INT exinf);
#pragma task Task1
                                   /*Refer to note*/
void Task1 (VP INT exinf);
                                   /*Refer to note*/
void Task1 (VP INT exinf)
                              /*Declares variable*/
   ER
          cycid;
   ER cycid; /*Declares variable*/

T_CCYC pk_ccyc = { /*Declares and initializes variable*/
       TA_STA,
                                 /*Cyclic handler attribute (cycatr)*/
                                   /*Extended information (exinf)*/
       Ο,
       (FP) Cychdr1,
                                  /*Start address (cychdr)*/
       10,
                                   /*Activation cycle (cyctim)*/
                                   /*Activation phase (cycphs)*/
    };
    /* ..... */
    cycid = acre_cyc ( &pk_ccyc ); /*Create cyclic handler/
    /* ..... */
```



10.6.4 Delete cyclic handler

- del cyc

This service call deletes the cyclic handler specified by parameter *cycid*. This service call can be called from tasks that belong to Trusted Domain. The following describes an example for coding this service call.

```
#include
           "kernel.h"
                                 /*Standard header file definition*/
#include "kernel_id.h"
                                /*Header file generated by cfg600px*/
#pragma task Task1
                                 /*Refer to note*/
void Task1 (VP_INT exinf);
                                 /*Refer to note*/
void Task1 (VP_INT exinf)
{
         cycid = 8;
                       /*Declares and initializes variable*/
   ID
   /* ..... */
   ercd = del_cyc ( cycid );    /*Delete cyclic handler*/
    /* ..... */
```

10.6.5 Start cyclic handler operation

Moving to the operational state (STA state) is implemented by issuing the following service call from the processing program.

- sta cyc, ista cyc

This service call moves the cyclic handler specified by parameter *cycid* from the non-operational state (STP state) to operational state (STA state).

As a result, the target cyclic handler is handled as an activation target of the RI600PX.

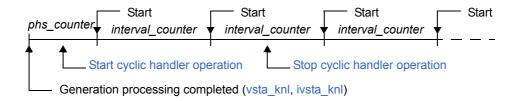
The relative interval from when either of this service call is issued until the first activation request is issued varies depending on whether the TA PHS attribute (phsatr) is specified for the target cyclic handler during configuration.

- If the TA PHS attribute is specified

The target cyclic handler activation timing is set up based on the activation phases and activation cycle. If the target cyclic handler has already been in operational state, however, no processing is performed even if this service call is issued, but it is not handled as an error.

The following shows a cyclic handler activation timing image.

Figure 10-1 TA_PHS Attribute: Specified



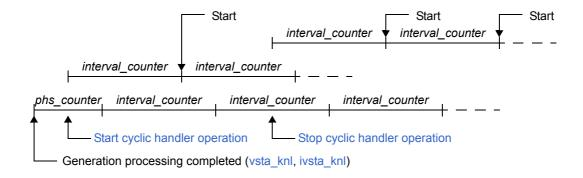
- If the TA PHS attribute is not specified

The target cyclic handler activation timing is set up according to the activation cycle on the basis of the call time of this service call.

This setting is performed regardless of the operating status of the target cyclic handler.

The following shows a cyclic handler activation timing image.

Figure 10-2 TA PHS Attribute: Not Specified



The following describes an example for coding these service calls.

```
"kernel.h"
                                  /*Standard header file definition*/
#include
#include "kernel_id.h"
                                  /*Header file generated by cfg600px*/
#pragma task Task1
                                 /*Refer to note*/
void Task1 (VP_INT exinf);
                                 /*Refer to note*/
void Task1 (VP_INT exinf)
         cycid = 1;
                                  /*Declares and initializes variable*/
   ΙD
   /* ..... */
   sta_cyc (cycid);
                                  /*Start cyclic handler operation*/
    /* ..... */
```

10.6.6 Stop cyclic handler operation

Moving to the non-operational state (STP state) is implemented by issuing the following service call from the processing program.

- stp_cyc, istp_cyc

This service call moves the cyclic handler specified by parameter *cycid* from the operational state (STA state) to non-operational state (STP state).

As a result, the target cyclic handler is excluded from activation targets of the RI600PX until issuance of sta_cyc or ista_cyc.

```
#include
            "kernel.h"
                                     /*Standard header file definition*/
#include "kernel.h"
#include "kernel_id.h"
                                     /*Header file generated by cfg600px*/
#pragma task Task1
                                     /*Refer to note 2*/
void Task1 (VP INT exinf);
                                     /*Refer to note 2*/
void Task1 (VP INT exinf)
           cycid = 1;
                                     /*Declares and initializes variable*/
    ΙD
    /* .....*/
    stp cyc (cycid);
                                     /*Stop cyclic handler operation*/
    /* ..... */
```

- Note 1 This service call does not perform queuing of stop requests. If the target cyclic handler has been moved to the non-operational state (STP state), therefore, no processing is performed but it is not handled as an error.
- Note 2 These statements are unnecessary for the task which is created by the system configuration file because the cfg600px generates these statement into the "kernel id.h".

10.6.7 Reference cyclic handler state

A cyclic handler status by issuing the following service call from the processing program.

- ref_cyc, iref_cyc

Stores cyclic handler state packet (current state, time until the next activation, etc.) of the cyclic handler specified by parameter *cycid* in the area specified by parameter *pk_rcyc*.

```
#include
           "kernel.h"
                                   /*Standard header file definition*/
          "kernel_id.h"
#include
                                   /*Header file generated by cfg600px*/
#pragma task Task1
                                   /*Refer to note 2*/
void Task1 (VP_INT exinf);
                                   /*Refer to note 2*/
void Task1 (VP INT exinf)
   ID cycid = 1;
T_RCYC pk_rcyc;
                                   /*Declares and initializes variable*/
                                   /*Declares data structure*/
                                  /*Declares variable*/
   STAT
           cycstat;
   RELTIM lefttim;
                                   /*Declares variable*/
   /* ..... */
   ref cyc (cycid, &pk rcyc);
                                   /*Reference cyclic handler state*/
   cycstat = pk rcyc.cycstat;
                                  /*Reference current state*/
   lefttim = pk rcyc.lefttim;
                                  /*Reference time left before the next */
                                   /*activation*/
   /* ..... */
}
```

- Note 1 For details about the cyclic handler state packet, refer to "[Cyclic handler state packet: T RCYC]".
- Note 2 These statements are unnecessary for the task which is created by the system configuration file because the cfq600px generates these statement into the "kernel id.h".

10.7 Alarm Handlers

The alarm handler is a routine started when the specified time passes.

The RI600PX handles the alarm handler as a "non-task (module independent from tasks)". Therefore, even if a task with the highest priority in the system is being executed, the processing is suspended when a specified time has elapsed, and the control is passed to the alarm handler.

10.7.1 Basic form of alarm handler

The following shows the basic form of alarm handlers. The extended information defined at creating the alarm handler is passed to the *exinf*.

10.7.2 Processing in alarm handler

- Stack

A alarm handler uses the system stack.

- Service call

The RI600PX handles the alarm handler as a "non-task".

The alarm handler can issue service calls whose "Useful range" is "Non-task".

Note

If a service call (isig_sem, iset_flg, etc.) which causes dispatch processing (task scheduling processing) is issued in order to quickly complete the processing in the alarm handler during the interval until the processing in the alarm handler ends, the RI600PX executes only processing such as queue manipulation, counter manipulation, etc., and the actual dispatch processing is delayed until a return instruction is issued by the alarm handler, upon which the actual dispatch processing is performed in batch.

- PSW register when processing is started

Table 10-2 PSW Register When Alarm Handler is Started)

Bit	Value	Note
1	1	
IPL	Base clock interrupt priority level (IPL)	Do not lower IPL more than the start of processing.
PM	0	Supervisor mode
U	0	System stack
C, Z, S, O	Undefined	
Others	0	

10.7.3 Create alarm handler

Cyclic handlers are created by one of the following methods.

1) Creation by the system configuration file

The static API "alarm_hand[]" described in the system configuration file creates a cyclic handler. Refer to "20.20 Alarm Handler Information (alarm handl[])" for the details of "alarm handl[]".

2) Creation by cre_alm or acre_alm

The cre_alm creates a cyclic handler with alarm handler ID indicated by parameter *almid* according to the content of parameter *pk_calm*.

The acre_cyc creates a alarm handler according to the content of parameter *pk_calm*, and returns the created alarm handler ID.

The information specified is shown below.

- Alarm handler attribute (almatr)
 Only TA_HLNG can be specified for almatr.
- Extended information (exinf)
- Alarm handler start address (almhdr)

These service calls can be called from tasks that belong to Trusted Domain.

The following describes an example for coding acre_alm as a representative.

```
#include
            "kernel.h"
                                      /*Standard header file definition*/
           "kernel id.h"
#include
                                      /*Header file generated by cfg600px*/
extern void Almhdr1(VP_INT exinf);
#pragma task Task1
                                      /*Refer to note*/
                                     /*Refer to note*/
void Task1 (VP INT exinf);
void Task1 (VP INT exinf)
    ER
           almid;
                                /*Declares variable*/
    ER almid; /*Declares variable*/

T_CALM pk_calm = { /*Declares and initializes variable*/

TA HING /*Alarm handler attribute (cycatr
                                 /*Alarm handler attribute (cycatr)*/
        TA HLNG,
                                     /*Extended information (exinf)*/
        (FP) Almhdr1
                                     /*Start address (almhdr)*/
    /* ..... */
    almid = acre_alm ( &pk_calm ); /*Create alarm handler/
    /* ..... */
```

10.7.4 Delete alarm handler

- del alm

This service call deletes the alarm handler specified by parameter *almid*. This service call can be called from tasks that belong to Trusted Domain. The following describes an example for coding this service call.

```
#include
           "kernel.h"
                                  /*Standard header file definition*/
          "kernel_id.h"
                                /*Header file generated by cfg600px*/
#include
#pragma task Task1
                                  /*Refer to note*/
void Task1 (VP_INT exinf);
                                  /*Refer to note*/
void Task1 (VP_INT exinf)
{
         almid = 8;
                            /*Declares and initializes variable*/
   ID
   /* ..... */
   ercd = del_alm ( almid );    /*Delete alarm handler*/
    /* ..... */
```

10.7.5 Start alarm handler operation

Moving to the operational state (STA state) is implemented by issuing the following service call from the processing program.

- sta alm, ista alm

This service call sets the activation time of the alarm handler specified by *almid* in *almtim* (msec), and moves the alarm handler from the non-operational state (STP state) to operational state (STA state).

As a result, the target alarm handler is handled as an activation target of the RI600PX.

```
#include
           "kernel.h"
                                   /*Standard header file definition*/
          "kernel_id.h"
#include
                                   /*Header file generated by cfg600px*/
#pragma task Task1
                                   /*Refer to note 3*/
void Task1 (VP INT exinf);
                                   /*Refer to note 3*/
void Task1 (VP INT exinf)
                                   /*Declares and initializes variable*/
          almid = 1;
   ΙD
   /* .....*/
   sta_alm (almid);
                                   /*Start alarm handler operation*/
    /* .....*/
```

- Note 1 When 0 is specified for almtim, the alarm handler will start at the next base clock interruption.
- Note 2 When the target alarm handler has already started (STA state), this service call sets the activation time of the target alarm handler in *almtim* (msec) after canceling the activation time.
- Note 3 These statements are unnecessary for the task which is created by the system configuration file because the cfg600px generates these statement into the "kernel_id.h".

10.7.6 Stop alarm handler operation

Moving to the non-operational state (STP state) is implemented by issuing the following service call from the processing program.

- stp alm, istp alm

This service call moves the alarm handler specified by parameter *cycid* from the operational state (STA state) to non-operational state (STP state).

As a result, the target alarm handler is excluded from activation targets of the RI600PX until issuance of sta_alm or ista_alm.

```
#include
            "kernel.h"
                                    /*Standard header file definition*/
#include "kernel.h"
#include "kernel_id.h"
                                    /*Header file generated by cfg600px*/
#pragma task Task1
                                    /*Refer to note 2*/
void Task1 (VP INT exinf);
                                    /*Refer to note 2*/
void Task1 (VP INT exinf)
           almid = 1;
                                    /*Declares and initializes variable*/
    ΙD
    /* .....*/
    stp alm (almid);
                                    /*Stop alarm handler operation*/
    /* .....*/
```

- Note 1 This service call does not perform queuing of stop requests. If the target alarm handler has been moved to the non-operational state (STP state), therefore, no processing is performed but it is not handled as an error.
- Note 2 These statements are unnecessary for the task which is created by the system configuration file because the cfg600px generates these statement into the "kernel id.h".

10.7.7 Reference Alarm Handler State

A alarm handler status by issuing the following service call from the processing program.

- ref alm, iref alm

Stores alarm handler state packet (current state, time until the next activation, etc.) of the alarm handler specified by parameter *cycid* in the area specified by parameter *pk_rcyc*.

```
#include
           "kernel.h"
                                 /*Standard header file definition*/
          "kernel id.h"
#include
                                 /*Header file generated by cfg600px*/
#pragma task Task1
                                 /*Refer to note 2*/
void Task1 (VP INT exinf);
                                 /*Refer to note 2*/
void Task1 (VP INT exinf)
          almid = 1;
                                 /*Declares and initializes variable*/
   T_RALM pk_ralm;
                                 /*Declares data structure*/
   STAT
                                 /*Declares variable*/
           almstat;
   RELTIM lefttim;
                                 /*Declares variable*/
   /* ..... */
   ref alm (almid, &pk ralm);
                                 /*Reference alarm handler state*/
   almstat = pk ralm.almstat;
                                 /*Reference current state*/
   lefttim = pk ralm.lefttim;
                                 /*Reference time left */
   /* ..... */
```

- Note 1 For details about the alarm handler state packet, refer to "[Alarm handler state packet: T_RALM]".
- Note 2 These statements are unnecessary for the task which is created by the system configuration file because the cfg600px generates these statement into the "kernel id.h".

10.8 System Time

10.8.1 Set system time

The system time can be set by issuing the following service call from the processing program. Note that even if the system time is changed, the actual time at which the time management requests made before that (e.g., task time-outs, task delay by dly_tsk, cyclic handlers, and alarm handlers) are generated will not change.

- set_tim, iset_tim

These service calls change the system time (unit: msec) to the time specified by parameter p_systim . The following describes an example for coding these service calls.

```
"kernel.h"
#include
                                   /*Standard header file definition*/
#include "kernel id.h"
                                   /*Header file generated by cfg600px*/
#pragma task Task1
                                   /*Refer to note 2*/
                                   /*Refer to note 2*/
void Task1 (VP INT exinf);
void Task1 (VP INT exinf)
                                   /*Declares data structure*/
   SYSTIM p_systim;
   p_systim.ltime = 3600;
                                   /*Initializes data structure*/
   p systim.utime = 0;
                                   /*Initializes data structure*/
    /* ..... */
    set tim (&p systim);
                                   /*Set system time*/
    /* ..... */
```

- Note 1 For details about the system time packet SYSTIM, refer to "[System time packet: SYSTIM]".
- Note 2 These statements are unnecessary for the task which is created by the system configuration file because the cfg600px generates these statement into the "kernel id.h".

10.8.2 Reference system time

The system time can be referenced by issuing the following service call from the processing program.

- get_tim, iget_tim

These service calls store the system time (unit: msec) into the area specified by parameter p_systim . The following describes an example for coding these service calls.

```
#include
           "kernel.h"
                                  /*Standard header file definition*/
          "kernel_id.h"
#include
                                  /*Header file generated by cfg600px*/
#pragma task Task1
                                  /*Refer to note 2*/
void Task1 (VP_INT exinf);
                                  /*Refer to note 2*/
void Task1 (VP INT exinf)
   SYSTIM p_systim;
                                  /*Declares data structure*/
   UW ltime;
UH utime;
                                  /*Declares variable*/
                                  /*Declares variable*/
   /* .....*/
   get tim (&p systim);
                                  /*Reference System Time*/
                                  /*Acquirer system time (lower 32 bits)*/
   ltime = p systim.ltime;
   utime = p systim.utime;
                                  /*Acquirer system time (higher 16 bits)*/
   /* ..... */
```

- Note 1 For details about the system time packet SYSTIM, refer to "[System time packet: SYSTIM]".
- Note 2 These statements are unnecessary for the task which is created by the system configuration file because the cfg600px generates these statement into the "kernel id.h".

10.9 Base Clock Timer Initialization Routine (_RI_init_cmt_knl())

10.9.1 User-own cording module

The base clock timer initialization routine must be implemented as user-own coding module.

Note The source file for the base clock timer initialization routine provided by the RI600PX as a sample file is "init cmt.c".

- Basic form of base clock timer initialization routine
The following shows the basic form of base clock timer initialization routine.

```
#include
          "kernel.h"
                                 // Provided by RI600PX
#include
         "kernel id.h"
                                 // Generated by cfg600px
\#if (((RI\_CLOCK\_TIMER) >= 0) \&\& ((RI\_CLOCK\_TIMER) <= 3))
#include
         "ri cmt.h"
#endif
// Timer initialize call-back
void _RI_init_cmt_knl(void);
void _RI_init_cmt_knl(void)
#if ((( RI CLOCK TIMER) \geq=0) && (( RI CLOCK TIMER) \leq= 3))
   _RI_init_cmt();
#endif
}
```

Note The function name of the base clock timer initialization routine is "_RI_init_cmt_knl".

- Description

The base clock timer initialization routine is called by vsta knl and ivsta knl.

The "_RI_CLOCK_TIMER" is macro generated in "kernel_id.h" by the cfg600px. The definition value for "_RI_CLOCK_TIMER" is depend on Selection of timer channel for base clock (timer) in the system configuration file. Details are shown below.

clock.timer	"_RI_CLOCK_TIMER" definition value
"CMT0"	0
"CMT1"	1
"CMT2"	2
"CMT3"	3
"OTHER"	0x7FFFFFF
"NOTIMER"	-1

When "CMT0", "CMT1", "CMT2" or "CMT3" is specified for "clock.timer", the cfg600px generates the inline-function "void _RI_init_cmt(void)" for initializing the base clock timer. The _RI_init_cmt_knl() should be implemented only to call _RI_init_cmt().

When "OTHER" is specified for "clock.timer", the application must implement _RI_init_cmt_knl().



When "NOTIMER" is specified for "clock.timer", the _RI_init_cmt_knl() should be implemented so that nothing may be processed.

- Stack

The base clock timer initialization routine uses the system stack.

- Service call

The base clock timer initialization routine can issue service calls whose "Useful range" is "Non-task".

- PSW register when processing is started

Table 10-3 PSW Register When Base Clock Timer Initialization Routine is Started

Bit	Value	Note
I	1	
IPL	Kernel interrupt mask level (system_IPL)	Do not lower IPL more than the start of processing.
PM	0	Supervisor mode
U	0	System stack
C, Z, S, O	Undefined	
Others	0	

CHAPTER 11 SYSTEM STATE MANAGEMENT FUNC-TIONS

This chapter describes the system management functions performed by the RI600PX.

11.1 Outline

The RI600PX's system status management function provides functions for referencing the system status such as the context type and CPU lock status, as well as functions for manipulating the system status such as ready queue rotation, scheduler activation, or the like.

Note, refer to "CHAPTER 15 SYSTEM DOWN" for system down (vsys_dwn, ivsys_dwn) and refer to "CHAPTER 17 SYSTEM INITIALIZATION" for starting of the RI600PX (vsta_knl, ivsta_knl).

11.2 Rotate Task Precedence

Task precedence is rotated by issuing the following service call from the processing program.

- rot_rdq, irot_rdq

This service call re-queues the first task of the ready queue corresponding to the priority specified by parameter *tskpri* to the end of the queue to change the task execution order explicitly.

The following shows the status transition when this service call is used.

Ready queue tskpri - 1 Task C Task A Task B tskpri **RUNNING** state **READY state READY state** tskpri + 1 TMAX TPRI Rotate task precedence Ready queue 1 tskpri - 1 Task A Task B Task C tskpri **READY** state **READY state RUNNING** state tskpri + 1

Figure 11-1 Rotate Task Precedence

TMAX TPRI

```
"kernel.h"
#include
                                   /*Standard header file definition*/
           "kernel id.h"
                                  /*Header file generated by cfg600px*/
#include
#pragma cychandler Cychdr1
                                  /*refer to note 5*/
void Cychdr1 (VP_INT exinf);
                                  /*refer to note 5*/
void Cychdr1 (VP_INT exinf)
                                   /*Cyclic handler*/
          tskpri = 8;
                                   /*Declares and initializes variable*/
   /* ..... */
   irot rdq (tskpri);
                                   /*Rotate task precedence*/
    /* ..... */
                                   /*Terminate cyclic handler*/
   return;
```

- Note 1 This service call does not perform queuing of rotation requests. If no task is queued to the ready queue corresponding to the relevant priority, therefore, no processing is performed but it is not handled as an error.
- Note 2 Round-robin scheduling can be implemented by issuing this service call via a cyclic handler in a constant cycle.
- Note 3 The ready queue is a hash table that uses priority as the key, and tasks that have entered an executable state (READY state or RUNNING state) are queued in FIFO order.

 Therefore, the scheduler realizes the RI600PX's scheduling system by executing task detection processing from the highest priority level of the ready queue upon activation, and upon detection of queued tasks, giving the CPU use right to the first task of the proper priority level.
- Note 4 When TPRI_SELF is specified as *tskpri*, the base priority of the invoking task is applied as the target priority of this service call.

 As for a task which has locked mutexes, the current priority might be different from the base priority. In this case, even if the task issues this service call specifying TPRI_SELF as parameter *tskpri*, the ready queue of the current priority that the invoking task belongs cannot be changed.
- Note 5 These statements are unnecessary for the cyclic handler which is created by the system configuration file because the cfg600px generates these statement into the "kernel id.h".

11.3 Reference Task ID in the RUNNING State

A RUNNING-state task is referenced by issuing the following service call from the processing program.

- get_tid, iget_tid

These service calls store the ID of a task in the RUNNING state in the area specified by parameter p_tskid . The following describes an example for coding these service calls.

```
"kernel.h"
#include
                                  /*Standard header file definition*/
#include
           "kernel id.h"
                                   /*Header file generated by cfg600px*/
void Inthdr (void)
                                   /*Interrupt handler*/
         p tskid;
                                   /*Declares variable*/
   ID
    /* .....*/
                                  /*Reference task ID in the RUNNING state*/
    iget tid (&p tskid);
    /* .....*/
                                  /*Terminate interrupt handler*/
    return;
```

Note This service call stores TSK_NONE in the area specified by parameter *p_tskid* if no tasks that have entered the RUNNING state exist.

11.4 Lock and Unlock the CPU

In the CPU locked state, the task scheduling is prohibited, and kernel interrupts are masked. Therefore, exclusive processing can be achieved for all processing programs except non-kernel interrupt handlers.

The following service calls moves to the CPU locked state.

- loc_cpu, iloc_cpu

These service calls transit the system to the CPU locked state.

The service calls that can be issued in the CPU locked state are limited to the one listed below.

Service Call that can be issued	Function
ext_tsk	Terminate invoking task. (This service call transit the system to the CPU unlocked state.)
exd_tsk	Terminate and delete invoking task. (This service call transit the system to the CPU unlocked state.)
sns_tex	Reference task exception disabled state
loc_cpu, iloc_cpu	Lock the CPU.
unl_cpu, iunl_cpu	Unlock the CPU.
sns_loc	Reference CPU state.
sns_dsp	Reference dispatching state.
sns_ctx	Reference contexts.
sns_dpn	Reference dispatch pending state.
vsys_dwn, ivsys_dwn	System down

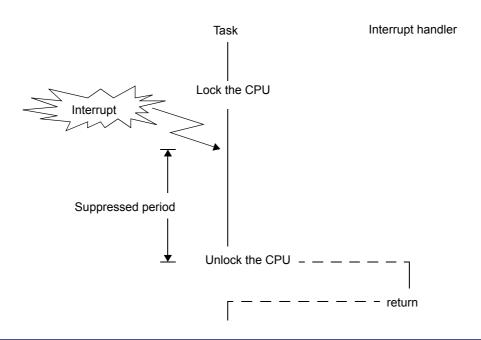
The following service calls and ext_tsk and exd_tsk release from the CPU locked state.

- unl_cpu, iunl_cpu

These service calls transit the system to the CPU unlocked state.

The following shows a processing flow when using the CPU locked state.

Figure 11-2 Lock the CPU



The following describes an example for coding "lock the CPU" and "unlock the CPU".

```
#include "kernel.h"
#include "kernel_id.h"
                                    /*Standard header file definition*/
                                    /*Header file generated by cfg600px*/
                                    /*Refer to note 7*/
#pragma task Task1
void Task1 (VP_INT exinf);
                                    /*Refer to note 7*/
void Task1 (VP_INT exinf)
    /* ..... */
   loc_cpu ();
                                    /*Lock the CPU*/
    /* ..... */
                                    /*CPU locked state*/
   unl_cpu ();
                                    /*Unlock the CPU*/
    /* ..... */
}
```

- Note 1 The CPU locked state changed by issuing loc_cpu or iloc_cpu must be cancelled before the processing program that issued this service call ends.
- Note 2 The loc_cpu and iloc_cpu do not perform queuing of lock requests. If the system is in the CPU locked state, therefore, no processing is performed but it is not handled as an error.
- Note 3 The unl_cpu and iunl_cpu do not perform queuing of unlock requests. If the system is in the CPU unlocked state, therefore, no processing is performed but it is not handled as an error
- Note 4 The unl cpu and iunl cpu do not cancel the dispatching disabled state that was set by issuing dis dsp.
- Note 5 The base clock interrupt is masked during the CPU locked state. Therefore, time handled by the TIME MANAGEMENT FUNCTIONS may be delayed if the period of the CPU locked state becomes long.
- Note 6 For kernel interrupts, refer to "12.1 Interrupt Type".
- Note 7 These statements are unnecessary for the task which is created by the system configuration file because the cfg600px generates these statement into the "kernel_id.h".

11.5 Reference CPU Locked State

It may be necessary to refer to current CPU locked state in functions that are called from two or more tasks and handlers. In this case, sns_loc is useful.

- sns loc

This service call examines whether the system is in the CPU locked state or not. This service call returns TRUE when the system is in the CPU locked state, and return FALSE when the system is in the CPU unlocked state. The following describes an example for coding this service call.

```
"kernel.h"
#include
                                   /*Standard header file definition*/
           "kernel id.h"
#include
                                   /*Header file generated by cfg600px*/
void CommonFunc ( void );
void CommonFunc ( void )
   BOOL ercd;
                                   /*Declares variable*/
    /* ..... */
   ercd = sns loc ();
                                  /*Reference CPU state*/
   if (ercd == TRUE) {
       /* .....*/
                                  /*CPU locked state*/
    } else if (ercd == FALSE) {
       /* .....*/
                                  /*CPU unlocked state*/
    /* ..... */
```

11.6 Disable and Enable Dispatching

In the dispatching disabled state, the task scheduling is prohibited. Therefore, exclusive processing can be achieved for all tasks.

The following service call moves to the dispatching disabled state. And also when PSW.IPL is changed to other than 0 by using chg_ims, the system shifts to the dispatching disabled state.

- dis_dsp

This service call transits the system to the dispatching disabled state.

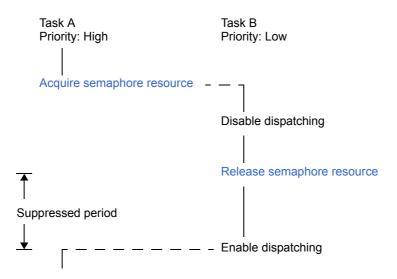
The dispatching disabled state is cancelled by the following service call, ext_tsk, exd_tsk and chg_ims that changes PSW.IPL to 0.

- ena dsp

This service call transits the system to the dispatching enabled state.

The following shows a processing flow when using the dispatching disabled state.

Figure 11-3 Disable Dispatching



```
"kernel.h"
                                   /*Standard header file definition*/
#include
           "kernel_id.h"
                                   /*Header file generated by cfg600px*/
#include
#pragma task Task1
                                   /*Refer to note 5*/
void Task1 (VP INT exinf);
                                   /*Refer to note 5*/
void Task1 (VP INT exinf)
{
    /* ..... */
                                   /*Disable dispatching*/
   dis dsp ();
    /* ..... */
                                   /*Dispatching disabled state*/
   ena_dsp ();
                                   /*Enable dispatching*/
    /* .....*/
```

Note 1 The dispatching disabled state must be cancelled before the task that issued dis_dsp moves to the DORMANT state.



- Note 2 The dis_dsp does not perform queuing of lock requests. If the system is in the dispatching disabled state, therefore, no processing is performed but it is not handled as an error.
- Note 3 The ena_dsp does not perform queuing of unlock requests. If the system is in the dispatching enabled state, therefore, no processing is performed but it is not handled as an error
- Note 4 If a service call (such as wai_sem, wai_flg) that may move the status of the invoking task is issued while the dispatching disabled state, that service call returns E_CTX regardless of whether the required condition is immediately satisfied.
- Note 5 These statements are unnecessary for the task which is created by the system configuration file because the cfg600px generates these statement into the "kernel_id.h".

11.7 Reference Dispatching Disabled State

It may be necessary to refer to current dispatching disabled state in functions that are called from two or more tasks . In this case, sns_dsp is useful.

- sns dsp

This service call examines whether the system is in the dispatching disabled state or not. This service call returns TRUE when the system is in the dispatching disabled state, and return FALSE when the system is in the dispatching enabled state.

```
#include
           "kernel.h"
                                   /*Standard header file definition*/
                                   /*Header file generated by cfg600px*/
#include
           "kernel id.h"
void CommonFunc ( void );
void CommonFunc ( void )
                                   /*Declares variable*/
   BOOL ercd;
   /* ..... */
   ercd = sns dsp ();
                                   /*Reference dispatching state*/
   if (ercd == TRUE) {
                                   /*Dispatching disabled state*/
       /* .....*/
   } else if (ercd == FALSE) {
       /* ..... */
                                   /*Dispatching enabled state*/
    /* ..... */
```

11.8 Reference Context Type

It may be necessary to refer to current context type in functions that are called from two or more tasks and handlers. In this case, sns_ctx is useful.

- sns_ctx

This service call examines the context type of the processing program that issues this service call. This service call returns TRUE when the processing program is non-task context, and return FALSE when the processing program is task context.

```
#include
           "kernel.h"
                                  /*Standard header file definition*/
          "kernel_id.h"
#include
                                  /*Header file generated by cfg600px*/
void CommonFunc ( void );
void CommonFunc ( void )
   BOOL ercd;
                                  /*Declares variable*/
   /* ..... */
   ercd = sns ctx ();
                                 /*Reference context type*/
   if (ercd == TRUE) {
                                 /*Non-task contexts*/
       /* ..... */
   } else if (ercd == FALSE) {
       /* .....*/
                                  /*Task contexts*/
   /* .....*/
```

11.9 Reference Dispatch Pending State

The state to fill either the following is called dispatch pending state.

- Dispatching disabled state
- CPU locked state
- PSW.IPL > 0, such as handlers

It may be necessary to refer to current dispatch pending state in functions that are called from two or more tasks and handlers. In this case, sns_dpn is useful.

- sns_dpn

This service call examines whether the system is in the dispatch pending state or not. This service call returns TRUE when the system is in the dispatch pending state, and return FALSE when the system is not in the dispatch pending state.

```
"kernel.h"
#include
                                   /*Standard header file definition*/
#include
           "kernel id.h"
                                   /*Header file generated by cfg600px*/
void CommonFunc ( void );
void CommonFunc ( void )
   BOOL ercd;
                                   /*Declares variable*/
   /* ..... */
   ercd = sns dpn ();
                                  /*Reference dispatch pending state*/
   if (ercd == TRUE) {
       /* .....*/
                                  /*Dispatch pending state*/
   } else if (ercd == FALSE) {
       /* .....*/
                                  /*Other state*/
   /* ..... */
```

CHAPTER 12 INTERRUPT MANAGEMENT FUNCTIONS

This chapter describes the interrupt management functions performed by the RI600PX.

12.1 Interrupt Type

Interrupts are classified into kernel interrupt and non-kernel interrupt.

- Kernel interrupt

An interrupt whose interrupt priority level is lower than or equal to the kernel interrupt mask level is called the kernel interrupt.

A kernel interrupt handler can issue service calls.

Note, however, that handling of kernel interrupts generated during kernel processing may be delayed until the interrupts become acceptable.

Non-kernel interrupt

An interrupt whose interrupt priority level is higher than the kernel interrupt mask level is called the non-kernel interrupt. The non-maskable interrupt is classified into non-kernel interrupt.

A non-kernel interrupt handler must not issue service calls.

Non-kernel interrupts generated during service-call processing are immediately accepted whether or not kernel processing is in progress.

Note The kernel interrupt mask level id defined by Kernel interrupt mask level (system_IPL) in System Information (system).

12.2 Fast Interrupt of the RX-MCU

The RX-MCU supports the "fast interrupt" function. Only one interrupt source can be made the fast interrupt. The fast interrupt is handled as the one that has interrupt priority level 15. To use the fast interrupt function, make sure there is only one interrupt source that is assigned interrupt priority level 15.

For the fast interrupt function to be used in the RI600PX, it is necessary that the interrupt concerned be handled as an non-kernel interrupt. In other words, the kernel interrupt mask level must be set to 14 or below.

And "os_int = NO;" and "pragma_switch = F;" are required for interrupt_vector[] definition.

And the FINTV register of the RX-MCU must be initialized to the start address of the handler in the Boot processing function (PowerON_Reset_PC()).

12.3 CPU Exception

The following CPU exceptions are handled as non-kernel interrupt.

- Unconditional trap (INT, BRK instruction)
 Note, INT #1 to #8 are reserved by the RI600PX.
- Undefined instruction exception
- Privileged instruction exception
- Floating-point exception

On the other hand, the access exception handler is handled as kernel interrupt.



12.4 Base Clock Timer Interrupt

The TIME MANAGEMENT FUNCTIONS is realized by using base clock timer interrupts that occur at constant intervals. When the base clock timer interrupt occurs, The RI600PX's time management interrupt handler is activated and executes time-related processing (system time update, delayed wake-up/time-out of task, cyclic handler activation, etc.).

12.5 Multiple Interrupts

In the RI600PX, occurrence of an interrupt in an interrupt handler is called "multiple interrupts". It can be set whether each interrupt handler for relocatable vector permits multiple interrupts. For details, refer to "20.21 Relocatable Vector Information (interrupt_vector[])".

12.6 Interrupt Handlers

The interrupt handler is a routine dedicated to interrupt servicing that is activated when an interrupt occurs.

The RI600PX handles the interrupt handler as a non-task (module independent from tasks). Therefore, even if a task with the highest priority in the system is being executed, the processing is suspended when an interrupt occurs, and the control is passed to the interrupt handler.

12.6.1 Basic form of interrupt handlers

The following shows the basic form of interrupt handlers.

Note The cfg600px outputs the prototype declaration and #pragma interrupt directive for the handler function to kernel id.h.

- Stack

A interrupt handler uses the system stack.

- Service call

The RI600PX handles the interrupt handler as a "non-task".

The kernel interrupt handler can issue service calls whose "Useful range" is "Non-task".

No service call can be issued in non-kernel interrupt handler.

Note

If a service call (isig_sem, iset_flg, etc.) which causes dispatch processing (task scheduling processing) is issued in order to quickly complete the processing in the interrupt handler during the interval until the processing in the interrupt handler ends, the RI600PX executes only processing such as queue manipulation, counter manipulation, etc., and the actual dispatch processing is delayed until a return instruction is issued by the interrupt handler, upon which the actual dispatch processing is performed in batch.

- PSW register when processing is started

Table 12-1 PSW Register When Interrupt Handler is Started

Bit	Value	Note
I	- "pragma_switch = E": 1 - Other cases: 0	
IPL	- Interrupt: Interrupt priority level - CPU exception: Same before exception	Do not lower IPL more than the start of processing.
PM	0	Supervisor mode
U	0	System stack
C, Z, S, O	Undefined	
Others	0	



12.6.2 Register interrupt handler

The RI600PX supports the static registration of interrupt handlers only. They cannot be registered dynamically by issuing a service call from the processing program.

Static interrupt handler registration means defining of interrupt handlers using static API "interrupt_vector[]" (relocatable vector) and "interrupt fvector[]" (fixed vector/exception vector) in the system configuration file.

For details about the static API "interrupt_vector[]", refer to "20.21 Relocatable Vector Information (interrupt_vector[])", and for details about the static API "interrupt_fvector[]", refer to "20.22 Fixed Vector/Exception Vector Information (interrupt_fvector[])".

12.7 Maskable Interrupt Acknowledgement Status in Processing Programs

The maskable interrupt acknowledgement status of RX-MCU depends on the values of PSW.I and PSW.IPL. See the hardware manual for details.

The initial status is determined separately for each processing program. See Table 12-2 for details.

Table 12-2 Maskable Interrupt Acknowledgement Status upon Processing Program Startup

Processing Program	PSW.I	PSW.IPL
Task	1	0
Task exception handling routine	1	Same as IPL in the task just before the task exception handling routine starts.
Cyclic handler, Alarm handler	1	Base clock interrupt priority level (IPL)
Interrupt Handler	- "pragma_switch = E": 1	- Interrupt: Interrupt priority level
interrupt Flandier	- Other cases: 0	- CPU exception: Same before exception

12.8 Prohibit Maskable Interrupts

There is the following as a method of prohibiting maskable interrupts.

- Move to the CPU locked state by using loc cpu, iloc cpu
- Change PSW.IPL by using chg ims, ichg ims
- Change PSW.I and PSW.IPL directly (only for handlers)

12.8.1 Move to the CPU locked state by using loc_cpu, iloc_cpu

In the CPU locked state, PSW.IPL is changed to the Kernel interrupt mask level (system_IPL). Therefore, only kernel interrupts are prohibited in the CPU locked state.

Note, in the CPU locked state, service call issuance is restricted. For details, refer to "11.4 Lock and Unlock the CPU".

12.8.2 Change PSW.IPL by using chg_ims, ichg_ims

The PSW.IPL can be changed to arbitrary value by using chg ims, ichg ims.

When a task changes PSW.IPL to other than 0 by using chg_ims, the system is moved to the dispatching disabled state. When a task returns PSW.IPL to 0, the system returns to the dispatching enabled state.

Do not issue ena_dsp while a task changes PSW.IPL to other than 0 by using chg_ims. If issuing ena_dsp, the system moves to the dispatching enabled state. If task dispatching occurs, PSW is changed for the dispatched task. Therefore PSW.IPL may be lowered without intending it.

The handlers must not lower PSW.IPL more than it starts.

12.8.3 Change PSW.I and PSW.IPL directly (only for handlers)

The handlers can change PSW.I and PSW.IPL directly. This method is faster than ichg_ims.

The handlers must not lower PSW.IPL more than it starts.

Note, the compiler provides following intrinsic functions for operating PSW. See CubeSuite+ RX Build User's Manual for details about intrinsic functions.

- set_ipl(): Change PSW.IPL
- get_ipl(): Refer to PSW.IPL
- set_psw(): Change PSW
- get psw(): Refer to PSW

CHAPTER 13 SYSTEM CONFIGURATION MANAGE-MENT FUNCTIONS

This chapter describes the system configuration management functions performed by the RI600PX.

13.1 Outline

The RI600PX's system configuration management function provides the function to reference the version information.

13.2 Reference Version Information

The version information can be referenced by issuing the following service call from the processing program.

- ref_ver, iref_ver

These service calls store the version information into the area specified by parameter *pk_rver*. The following describes an example for coding these service calls.

```
#include "kernel.h"
                                   /*Standard header file definition*/
          "kernel_id.h"
                                   /*Header file generated by cfg600px*/
#include
#pragma task Task1
                                   /*Refer to note 2*/
void Task1 (VP INT exinf);
                                   /*Refer to note 2*/
void Task1 (VP INT exinf)
   T RVER pk rver;
                                   /*Declares data structure*/
   UH
          maker;
                                   /*Declares variable*/
           prid;
                                   /*Declares variable*/
    /* ..... */
   ref ver (&pk rver);
                                   /*Reference version information/
   maker = pk rver.maker;
                                   /*Acquirer system time (lower 32 bits)*/
   prid = pk_rver.prid;
                                   /*Acquirer system time (higher 16 bits)*/
    /* ..... */
```

- Note 1 For details about the version information packet T_RVER, refer to "[Version information packet: T_RVER]".
- Note 2 These statements are unnecessary for the task which is created by the system configuration file because the cfg600px generates these statement into the "kernel_id.h".

CHAPTER 14 OBJECT RESET FUNCTIONS

This chapter describes the object reset functions performed by the RI600PX.

14.1 Outline

The object reset function returns Data Queues, Mailboxes, Message Buffers, Fixed-Sized Memory Pools and Variable-Sized Memory Pools to the initial state. The object reset function falls outside µITRON4.0 specification.

14.2 Reset Data Queue

A data queue is reset by issuing the following service call from the processing program.

vrst_dtq

This service call reset the data queue specified by parameter dtqid.

The data having been accumulated by the data queue area are annulled. The tasks to wait to send data to the target data queue are released from the WAITING state, and EV_RST is returned as a return value for the tasks. The following describes an example for coding this service call.

```
#include "kernel.h"
                                 /*Standard header file definition*/
         "kernel_id.h"
#include
                                  /*Header file generated by cfg600px*/
                                  /*Refer to note 2*/
#pragma task Task1
void Task1 (VP_INT exinf);
                                  /*Refer to note 2*/
void Task1 (VP_INT exinf)
                             /*Declares variable*/
          ercd;
          dtqid = 1;
                              /*Declares and initializes variable*/
   /* ..... */
   ercd = vrst dtq ( dtqid ); /*Reset data queue*/
    /* ..... */
```

- Note 1 In this service call, the tasks to wait to receive data do not released from the WAITING state.
- Note 2 These statements are unnecessary for the task which is created by the system configuration file because the cfg600px generates these statement into the "kernel_id.h".

RENESAS

14.3 Reset Mailbox

A mailbox is reset by issuing the following service call from the processing program.

- vrst_mbx

This service call reset the mailbox specified by parameter *mbxid*.

The messages having been accumulated by the mailbox come off from the management of the RI600PX. The following describes an example for coding this service call.

- Note 1 In this service call, the tasks to wait to receive message do not released from the WAITING state.
- Note 2 These statements are unnecessary for the task which is created by the system configuration file because the cfg600px generates these statement into the "kernel id.h".

14.4 Reset Message Buffer

A message buffer is reset by issuing the following service call from the processing program.

- vrst_mbf

This service call reset the message buffer specified by parameter *mbfid*.

The messages having been accumulated by the message buffer area are annulled. The tasks to wait to send message to the target message buffer are released from the WAITING state, and EV_RST is returned as a return value for the tasks.

```
"kernel.h"
                                 /*Standard header file definition*/
#include
         "kernel id.h"
#include
                                 /*Header file generated by cfg600px*/
                                 /*Refer to note 2*/
#pragma task Task1
void Task1 (VP INT exinf);
                                 /*Refer to note 2*/
void Task1 (VP INT exinf)
{
   ER
          ercd:
                             /*Declares variable*/
         mbfid = 1;
   ID
                            /*Declares and initializes variable*/
   /* .....*/
   ercd = vrst mbf ( mbfid ); /*Reset message buffer*/
    /* ..... */
```

- Note 1 In this service call, the tasks to wait to receive message do not released from the WAITING state.
- Note 2 These statements are unnecessary for the task which is created by the system configuration file because the cfg600px generates these statement into the "kernel_id.h".

14.5 Reset Fixed-sized Memory Pool

A fixed-sized memory pool is reset by issuing the following service call from the processing program.

- vrst_mpf

This service call reset the fixed-sized memory pool specified by parameter *mpfid*.

The tasks to wait to get memory block from the target fixed-sized memory pool are released from the WAITING state, and EV_RST is returned as a return value for the tasks.

All fixed-sized memory blocks that had already been acquired are returned to the target fixed-sized memory pool. Therefore, do not access those fixed-sized memory blocks after issuing this service call.

The following describes an example for coding this service call.

```
"kernel.h"
#include
                                 /*Standard header file definition*/
         "kernel_id.h"
#include
                                 /*Header file generated by cfg600px*/
#pragma task Task1
                                 /*Refer to note*/
void Task1 (VP INT exinf);
                                 /*Refer to note*/
void Task1 (VP INT exinf)
                            /*Declares variable*/
   ER
          ercd;
         mpfid = 1;
                            /*Declares and initializes variable*/
   ID
   /* ..... */
   ercd = vrst mpf ( mpfid ); /*Reset fixed-sized memory pool*/
    /* ..... */
```

Note These statements are unnecessary for the task which is created by the system configuration file because the cfg600px generates these statement into the "kernel_id.h".

14.6 Reset Variable-sized Memory Pool

A variable-sized memory pool is reset by issuing the following service call from the processing program.

- vrst mpl

This service call reset the variable-sized memory pool specified by parameter *mpfid*. The tasks to wait to get memory block from the target variable-sized memory pool are released from the WAITING state, and EV_RST is returned as a return value for the tasks.

All variable-sized memory blocks that had already been acquired are returned to the target variable-sized memory pool. Therefore, do not access those variable-sized memory blocks after issuing this service call.

The following describes an example for coding this service call.

```
#include "kernel.h"
                                /*Standard header file definition*/
         "kernel_id.h"
#include
                                /*Header file generated by cfg600px*/
#pragma task Task1
                                /*Refer to note*/
void Task1 (VP INT exinf);
                                /*Refer to note*/
void Task1 (VP INT exinf)
                            /*Declares variable*/
   ER
         ercd;
         mplid = 1;
   ID
                            /*Declares and initializes variable*/
   /* ..... */
   ercd = vrst mpl ( mplid ); /*Reset variable-sized memory pool*/
   if (ercd == E OK) {
   /* ..... */
```

Note These statements are unnecessary for the task which is created by the system configuration file because the cfg600px generates these statement into the "kernel_id.h".

CHAPTER 15 SYSTEM DOWN

This chapter describes the system down functions performed by the RI600PX.

15.1 Outline

When the event that cannot be recovered while the RI600PX is operating occurs, the system down is caused and the system down routine is invoked.

15.2 User-Own Coding Module

The system down routine must be implemented as user-own coding module.

Note The source file for the system down routine provided by the RI600PX as a sample file is "sysdwn.c".

15.2.1 System down routine (_RI_sys_dwn__())

The following shows the basic form of the system down routine. The system down routine must not return.

Note The function name of the system down routine is "RI sys dwn ".

- Stack
 - The system down routine uses the system stack.
- Service call

The system down routine must not issue service calls.

- PSW register when processing is started

Table 15-1 PSW Register When System Down Routine is Started

Bit	Value	Note
1	0	
IPL	type < 0 : Undefinedtype >= 0 : Same before system down	Do not lower IPL more than the start of processing.
PM	0	Supervisor mode
U	0	System stack
C, Z, S, O	undefined	
Others	0	

15.2.2 Parameters of system down routine

- type == -1 (Error when a kernel interrupt handler ends)

Table 15-2 Parameters of System Down Routine (*type* == -1)

inf1	inf2	inf3	Description
	2	undefined	PSW.PM == 1 (user mode) when a kernel interrupt handler ends.
E_CTX (-25)	3	undefined	PSW.IPL > kernel interrupt mask level when a kernel interrupt handler ends.
	5	undefined	The system is in the CPU locked state when a kernel interrupt handler ends.
E_MACV (-26)	12	undefined	Stack pointer points for the interrupted task points out of user stack for the task.

- type == -2 (Error in ext_tsk)

Table 15-3 Parameters of System Down Routine (*type* == -2)

inf1	inf2	inf3	Description
	1	undefined	The ext_tsk is called in the non-task context.
E_CTX (-25)	4	undefined	The ext_tsk is called in the state "PSW.IPL > Kernel interrupt mask level".

- type == -3 (Unlinked service call issued)

Table 15-4 Parameters of System Down Routine (*type* == -3)

inf1	inf2	inf3	Description
E_NOSPT (-9)	undefined	undefined	Unlinked service call is issued.

Note Refer to "2.6.1 Service call information files and "-ri600_preinit_mrc" compiler option".

- *type* == -4 (Error at returning from task exception handling routine)

Table 15-5 Parameters of System Down Routine (type == -4)

inf1	inf2	inf3	Description
7		undefined	A task exception handling routine returns in the state "PSW.IPL > Kernel interrupt mask level".
E_CTX (-25)	8	undefined	A task exception handling routine returns in the CPU locked state.
	9	undefined	A task exception handling routine returns in the non-task context.

- type == -5 (Error in exd_tsk)

Table 15-6 Parameters of System Down Routine (*type* == -5)

inf1	inf2	inf3	Description
E_CTX (-25)	E_CTX (-25) 10 undefined	The exd_tsk is called in the state "PSW.IPL > Kernel interrupt mask level".	
	11	undefined	The exd_tsk is called in the non-task context.

- type == -6 (Error in vsta_knl and ivsta_knl)

Table 15-7 Parameters of System Down Routine (*type* == -6)

inf1	inf2	inf3	Description		
				Start address is not 16-bytes boundary.	
				2) Bit15 of either acptn1, acptn2 or acptn3 is 1.	
				3) acptn1 == acptn2 == acptn3 == 0	
E_PAR (-17)	15	undefined	Error regarding to registration of memory object	4) Bits corresponded to the domain ID that is larger than the maximum domain ID (VTMAX_DOMAIN) of either acptn1, acptn2 or acptn3 is 1.	
			(memory_object[])	5) Start address > termination address	
E_OBJ (-41)		undefined		Multiple memory object with the same address are registered.	
E_OACV (-27)		undefined		The number of memory objects from which the access is permitted to one domain exceeds 7.	
E_PAR (-17)	16	undefined	Error regarding to task creation (task[])	The "termination address of user stack + 1" is not 16-bytes boundary.	

- type == -16 (Undefined relocatable vector interrupt)

Table 15-8 Parameters of System Down Routine (*type* == -16)

inf1	inf2	inf3
- "-U" option is not specified for cfg600px Undefined - "-U" option is specified for cfg600px Vector number	PC, which is pushed to the stack by CPU's interrupt operation	PSW, which is pushed to the stack by CPU's interrupt operation

- *type* == -17 (Undefined fixed vector/exception vector interrupt)

Table 15-9 Parameters of System Down Routine (type == -17)

inf1	inf2	inf3
- "-U" option is not specified for cfg600px Undefined - "-U" option is specified for cfg600px Vector number	PC, which is pushed to the stack by CPU's interrupt operation	PSW, which is pushed to the stack by CPU's interrupt operation

type > 0 (Issuing vsys_dwn, ivsys_dwn from application))
 0 and a negative type value is reserved by the RI600PX. When calling vsys_dwn, ivsys_dwn from application, use positive type value.

Table 15-10 Parameters of System Down Routine (type > 0)

inf1	inf2	inf3
Value specified for vsys_dwn, ivsys_dwn		

CHAPTER 16 SCHEDULING FUNCTION

This chapter describes the scheduler of the RI600PX.

16.1 Outline

The scheduling functions provided by the RI600PX consist of functions manage/decide the order in which tasks are executed by monitoring the transition states of dynamically changing tasks, so that the CPU use right is given to the optimum task.

16.2 Processing Unit and Precedence

An application program is executed in the following processing units.

- Task (including task exception handling routine)
- Interrupt handler
- Cyclic handler
- Alarm handler
- Access exception handler

The various processing units are processed in the following order of precedence.

- 1) Interrupt handlers, cyclic handlers, alarm handlers
- 2) Access exception handler
- 3) Scheduler
- 4) Tasks (including task exception handling routines)

The "scheduler" is the RI600PX's processing that schedules running task and dispatches to the task.

Since interrupt handler, cyclic handlers, alarm handlers and access exception handler have higher precedence than the scheduler, no tasks and no task exception handling routines are executed while these handlers are executing. (Refer to "16.7 Task Scheduling in Non-Tasks").

The precedence of an interrupt handler becomes higher when the interrupt level is higher.

The precedence of a cyclic handler and alarm handler is the same as the interrupt handler which interrupt level is same as the base clock timer interrupt.

The order of precedence for tasks depends on the current priority of the tasks.

16.3 Task Drive Method

The RI600PX employs the Event-driven system in which the scheduler is activated when an event (trigger) occurs.

- Event-driven system

Under the event-driven system of the RI600PX, the scheduler is activated upon occurrence of the events listed below and dispatch processing (task scheduling processing) is executed.

- Issuance of service call that may cause task state transition
- Issuance of instruction for returning from non-task (cyclic handler, interrupt handler, etc.)
- Occurrence of base clock interrupt used when achieving TIME MANAGEMENT FUNCTIONS



16.4 Task Scheduling Method

As task scheduling methods, the RI600PX employs the Priority level method, which uses the priority level defined for each task, and the FCFS method, which uses the time elapsed from the point when a task becomes target to RI600PX scheduling.

- Priority level method

A task with the highest current priority is selected from among all the tasks that have entered an executable state (RUNNING state or READY state), and given the CPU use right.

- FCFS method

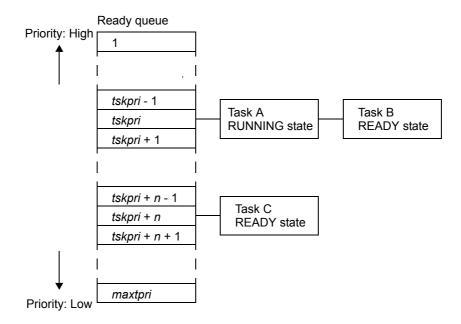
When two or more "task with the highest priority level" exist, the scheduling target task can not be decided only by the Priority level method. In this case, the RI600PX decides the scheduling target task by first come first served (FCFS) method. Concretely, the task that enters to executable state (READY state) earliest among them, and given the CPU use right.

16.4.1 Ready queue

The RI600PX uses a "ready queue" to implement task scheduling.

The ready queue is a hash table that uses priority as the key, and tasks that have entered an executable state (READY state or RUNNING state) are queued in FIFO order. Therefore, the scheduler realizes the RI600PX's scheduling method (priority level or FCFS) by executing task detection processing from the highest priority level of the ready queue upon activation, and upon detection of queued tasks, giving the CPU use right to the first task of the proper priority level. The following shows the case where multiple tasks are queued to a ready queue.

Figure 16-1 Implementation of Scheduling Method (Priority Level Method or FCFS Method)



- Create ready queue

In the RI600PX, the method of creating a ready queue is limited to "static creation".

Ready queues therefore cannot be created dynamically using a method such as issuing a service call from a processing program.

Static ready queue creation means defining of Maximum task priority (priority) in System Information (system) in the system configuration file.

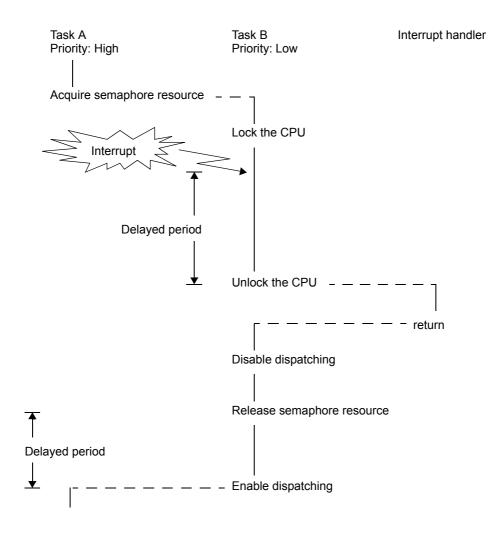


16.5 Task Scheduling Lock Function

The RI600PX provides the scheduling lock function for manipulating the scheduler status explicitly from the processing program and disabling/enabling dispatch processing.

The following shows a processing flow when using the scheduling lock function.

Figure 16-2 Scheduling Lock Function



For details, refer to "11.4 Lock and Unlock the CPU" and "11.6 Disable and Enable Dispatching".

16.6 Idling

When there is no RUNNING or READY task, the RI600PX enters an endless loop and waits for interrupts.

16.7 Task Scheduling in Non-Tasks

If processing of non-tasks starts, any tasks will not be performed until non-task processing is completed, since the precedence of non-task (interrupt handler, cyclic handler, alarm handler and access exception handler) is higher than task as shown in "16.2 Processing Unit and Precedence".

The following shows a example when a service call accompanying dispatch processing is issued in non-tasks. In this example, when the interrupt handler issues iwup_tsk, the Task A whose priority is higher than the task B is released from the WAITING state, but processing of the interrupt handler is continued at this time, without performing the task A yet. When processing of the interrupt handler is completed, the scheduler is started, and as a result, the task A is performed.

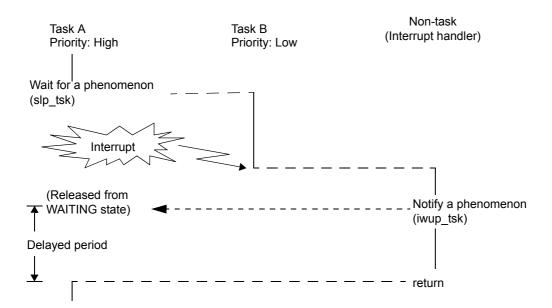


Figure 16-3 Scheduling in Non-Tasks

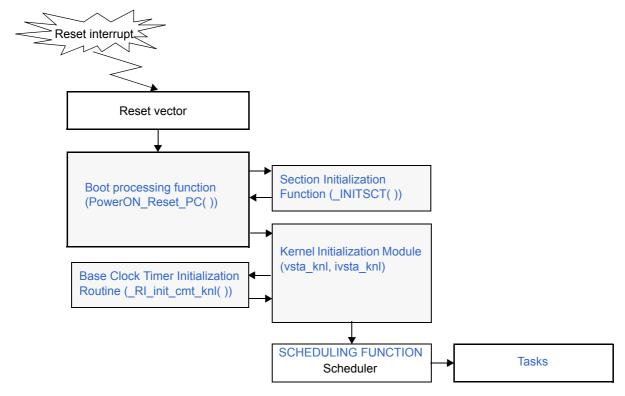
CHAPTER 17 SYSTEM INITIALIZATION

This chapter describes the system initialization routine performed by the RI600PX.

17.1 Outline

The following shows a processing flow from when a reset interrupt occurs until the control is passed to the task.

Figure 17-1 Processing Flow (System Initialization)



17.2 Boot Processing File (User-Own Coding Module)

The following should be described in the boot processing file.

- 1) Boot processing function (PowerON_Reset_PC())
- 2) Include kernel_ram.h and kernel_rom.h

Note The boot processing file which is provided by the RI600PX as a sample file is "resetprg.c".

17.2.1 Boot processing function (PowerON_Reset_PC())

The boot processing function is the program registered in the reset vector, and is executed in supervisor mode. Generally, following processing are required in the boot processing function.

- Initialize the processor and hardwares
 If using Fast Interrupt of the RX-MCU, initialize the FINTV register to the start address of the fast interrupt handler.
- Initialize C/C++ runtime environment (Initialize sections, etc.)
- Start the RI600PX (call vsta knl or ivsta knl)
- Basic form of boot processing function
 The boot processing function should be implemented as "void PowerON_Reset_PC(void)". When the name of the boot processing function is other, it is necessary to define the function name to "interrupt_fvector[31]" in the system configuration file.

Note For the details of the details of the static API "interrupt_fvector[]", refer to "20.22 Fixed Vector/Exception Vector Information (interrupt_fvector[])".

- The points of concern about the boot processing function
 - Stack

Describe #pragma entry directive to be shown below. Thereby, the object code which sets the stack pointer (ISP) as the system stack at the head of the boot processing function is generated.

```
#pragma entry PowerON_Reset_PC
```

- PSW register

Keep the status that all interrupts are prohibited and in the supervisor mode until calling the Kernel Initialization Module (vsta_knl, ivsta_knl). This status is satisfied just behind CPU reset (PSW.I=0, PSW.PM=0). Generally, the boot processing function should not change the PSW.

- EXTB register (RXv2 architecture)
 Initialize EXTB register to the start address of FIX_INTERRUPT_VECTOR section if needed. Please refer to
 "FIX_INTERRUPT_VECTOR section" in section 2.6.4.
- Service call
 Since the boot processing function is executed before executing of Kernel Initialization Module (vsta_knl, ivsta_knl), service calls except vsta_knl and ivsta_knl must not be called from the boot processing function.



Page 218 of 565

17.2.2 Include kernel_ram.h and kernel_rom.h

The boot processing file must include "kernel_ram.h" and "kernel_rom.h", which are generated by the cfg600px, in this order.

17.2.3 Compiler option for boot processing file

The following compiler options are required for the boot processing file.

- "-lang=c" or "-lang=c99"
- "-nostuff"
- Suitable "-isa" or "-cpu"

Compiler option "-isa" is supported by the compiler CC-RX V2.01 or later. Note

17.2.4 Example of the boot processing file

```
#include <machine.h>
#include <_h_c_lib.h>
//#include <stddef.h>
                                       // Remove the comment when you use errno
//#include <stdlib.h>
                                       // Remove the comment when you use rand()
#include "typeder..."
"'nclude "kernel.h"
"id.h"
           "typedefine.h"
                                       // Define Types
                                       // Provided by RI600PX
#include "kernel id.h"
                                        // Generated by cfg600px
#ifdef __cplusplus
extern "C" {
#endif
void PowerON Reset PC(void);
#ifdef __cplusplus
#endif
                           // Use SIM I/O
// #ifdef __cplusplus
// extern "C" {
// #endif
// extern void _INIT_IOLIB(void);
// extern void CLOSEALL(void);
// #ifdef cplusplus
// }
// #endif
\#define FPSW init 0x00000000 // FPSW bit base pattern
// extern void srand(_UINT); // Remove the comment when you use rand()
// extern SRYTE * sintr: // Remove the comment when you use strtok
// extern SBYTE * slptr;
                                 // Remove the comment when you use strtok()
// #ifdef __cplusplus
// extern "C" {
                                    // Use Hardware Setup
// #endif
// extern void HardwareSetup(void);
// #ifdef __cplusplus
// }
// #endif
// \#ifdef \_cplusplus // Remove the comment when you use global class object
// #endif
// extern void _CALL_INIT(void);
// extern void _CALL_END(void);
// #ifdef __cplusplus
// }
// #endif
```

```
// Section definition
#pragma section P PS
#pragma section B BS
#pragma section C CS
#pragma section D DS
#pragma entry PowerON Reset PC
// Boot processing
void PowerON_Reset_PC(void)
#ifdef ROZ
                     // Initialize FPSW
#define _ROUND 0x00000001 // Let FPSW RMbits=01 (round to zero)
#else
#define ROUND 0x0000000
                    // Let FPSW RMbits=00 (round to nearest)
#endif
#ifdef DOFF
#define _DENOM 0x00000100 // Let FPSW DNbit=1 (denormal as zero)
#endif
// set extb( sectop("FIX INTERRUPT VECTOR"));// Initialize EXTB register
                           // (only for RXv2 arch.)
 set fpsw(FPSW init | ROUND | DENOM);
                     // Initialize Sections
  INITSCT();
                     // Use SIM I/O
// _INIT_IOLIB();
// _s1ptr=NULL;
// HardwareSetup(); // Use Hardware Setup
  nop();
// set fintv(<handler address>); // Initialize FINTV register
// CALL INIT(); // Remove the comment when you use global class object
                     // Start RI600PX
 vsta knl();
                     // Never return from vsta knl
// CLOSEALL();
                     // Use SIM I/O
// CALL END(); // Remove the comment when you use global class object
 brk();
// RI600PX system data
```

17.3 Kernel Initialization Module (vsta_knl, ivsta_knl)

The kernel initialization module is executed by calling vsta_knl, ivsta_knl. Generally, vsta_knl, ivsta_knl is called from the Boot processing function (PowerON_Reset_PC()).

The following processing is executed in the kernel initialization module.

- 1) Initialize ISP register to the end address of SI section + 1
- 2) Initialize INTB register to the start address of the relocatable vector table (INTERRUPT_VECTOR section). The relocatable vector table is generated by the cfg600px.
- 3) Initialize the system time to 0.
- 4) Create various object which are defined in the system configuration file. If an error is detected in this process, the system will be down.
- 5) Initialize MPU (Memory Protection Unit).
- 6) Initialize base clock timer (call Base Clock Timer Initialization Routine (_RI_init_cmt_knl()))
- 7) Pass control to scheduler



Section Initialization Function (_INITSCT()) 17.4

The section initialization function "_INITSCT()" called from Boot processing function (PowerON_Reset_PC()) is provided by the compiler. The _INITSCT() clears the uninitialized data section to 0 and initializes the initialized data section in order to the tables described in the Section information file (User-Own Coding Module).

The user needs to write the sections to be initialized to the tables for section initialization (DTBL and BTBL) in the section information file. The section address operator is used to set the start and end addresses of the sections used by the INITSCT(). Section names in the section initialization tables are declared, using C\$BSEC for uninitialized data areas, and C\$DSEC for initialized data areas.

Initialized sections written in DTBL must be mapped from ROM to RAM by using "-rom" linker option. For details, refer to "2.6.5 Initialized data section".

See "CubeSuite+ Integrated Development Environment User's Manual: RX Coding" for details of the Note INITSCT().

17.4.1 Section information file (User-Own Coding Module)

The section information file should be implemented as user-own coding module. The example of the section information file is shown below.

Note The section information file which is provided by the RI600PX as a sample file is "dbsct.c".

```
#include "typedefine.h"
#pragma unpack
#pragma section C C$DSEC
extern const struct {
   UBYTE *rom e;
                         /* End address of the initialized data section in ROM
   _UBYTE *ram_s;
                         /* Start address of the initialized data section in RAM */
    DTBL[] = {
    { __sectop("D"), __secend("D"),
                                         sectop("R") },
    { __sectop("D_2"), __secend("D_2"), __sectop("R_2") },
       __sectop("D_1"), __secend("D_1"), __sectop("R_1") }, __sectop("DS"), __sectop("RS") },
      __sectop("DS_2"), __secend("DS_2"), __sectop("RS_2")},
       __sectop("DS_1"), __secend("DS_1"), __sectop("RS_1") },
__sectop("DU_SH"), __secend("DU_SH"), __sectop("RU_SH") },
       __sectop("DU_SH_2"), __secend("DU_SH_2"), __sectop("RU_SH_2")}, __sectop("DU_SH_1"), __secend("DU_SH_1"), __sectop("RU_SH_1")},
       sectop("DU SH 1"),
    { sectop("DU MASTERDOM"), secend("DU MASTERDOM"),
                                                  sectop("RU MASTERDOM") },
    { sectop("DU MASTERDOM 2"), secend("DU MASTERDOM 2"),
                                                  sectop("RU MASTERDOM 2") },
    { __sectop("DU_MASTERDOM_1"), __secend("DU_MASTERDOM_1"),
                                                  sectop("RU MASTERDOM 1") },
     \{ \ \_sectop("DU_DOM_A"), \ \_secend("DU_DOM_A"), \ \_sectop("RU_DOM_A") \ \}, \\
    { __sectop("DU_DOM_A_2"), __secend("DU_DOM_A_2"), __sectop("RU_DOM_A_2") },
    { __sectop("DU_DOM_A_1"), __secend("DU_DOM_A_1"), __sectop("RU_DOM_A_1")},
    { __sectop("DU_DOM_B"), __secend("DU_DOM_B"), __sectop("RU_DOM_B") },
{ __sectop("DU_DOM_B 2"), __secend("DU_DOM_B 2"), __sectop("RU_DOM_B 2") },
    { __sectop("DU_DOM_B_1"), __secend("DU_DOM_B_1"), __sectop("RU_DOM_B_1") }
};
#pragma section C C$BSEC
extern const struct {
                          /* Start address of non-initialized data section */
    UBYTE *b s;
                    /* Start address of non-initialized data section */
     UBYTE *b e;
    BTBL[] = {
    __sectop("BS"), __secend("BS") }, __sectop("BS_2"), __secend("BS_2") },
      ___sectop("BS_1"), __secend("BS_1") },
```

```
{ __sectop("BU_SH"), __secend("BU_SH") },
       { __sectop("BU_SH_2"), __secend("BU_SH_2") },
              _sectop("BU_SH_1"), __secend("BU_SH_1") },
       { sectop("DU MASTERDOM"), secend("DU MASTERDOM"),
                                                                                      sectop("RU MASTERDOM") },
       { __sectop("DU_MASTERDOM_2"), __secend("DU_MASTERDOM_2"),
                                                                                       sectop("RU MASTERDOM 2") },
       { __sectop("DU_MASTERDOM_1"), __secend("DU_MASTERDOM_1"),
                                                                                       sectop("RU MASTERDOM 1") },
       { __sectop("DU_DOM_A"), __secend("DU_DOM_A"), __sectop("RU_DOM_A") },
       { __sectop("DU_DOM_A_2"), __secend("DU_DOM_A_2"), __sectop("RU_DOM_A_2") },
       { __sectop("DU_DOM_A_1"), __secend("DU_DOM_A_1"), __sectop("RU_DOM_A_1")},
       { __sectop("DU_DOM_B"), __secend("DU_DOM_B"), __sectop("RU_DOM_B") },
       { __sectop("DU_DOM_B_2"), __secend("DU_DOM_B_2"), __sectop("RU_DOM_B_2") },
       { __sectop("DU_DOM_B_1"), __sectop("DU_DOM_B_1"), __sectop("RU_DOM_B_1") }
};
#pragma section C C$BSEC
extern const struct {
       _UBYTE *b s;
                                              /* Start address of non-initialized data section */
      _UBYTE *b_e;
                                            /* End address of non-initialized data section */
       _BTBL[] = {
       { __sectop("B"), __secend("B") },
       { __sectop("B_2"), __secend("B_2") },
             __sectop("B_1"), __secend("B_1") },
            __sectop("BS"), __secend("BS") },
        { __sectop("BS_2"), __secend("BS_2") },
       { __sectop("BS_1"), __secend("BS_1")},
       { __sectop("BU_SH"), __secend("BU_SH") },
          __sectop("BU_SH_2"), __secend("BU_SH_2") },
__sectop("BU_SH_1"), __secend("BU_SH_1") },
           __sectop("BU_MASTERDOM"), __secend("BU_MASTERDOM") },
           __sectop("BU_MASTERDOM_2"), __secend("BU_MASTERDOM_2") },
        { __sectop("BU_MASTERDOM_1"), __secend("BU_MASTERDOM_1") },
        { \_sectop("BU_DOM_A"), \_secend("BU_DOM_A") },
        { __sectop("BU_DOM_A_2"), __secend("BU_DOM_A_2") },
        { __sectop("BU_DOM_A_1"), __secend("BU_DOM_A_1") },
        \{ \ \_\_sectop("BU\_DOM\_B") \ , \ \_\_secend("BU\_DOM\_B") \ \} \ , \\
       { __sectop("BU_DOM_B_2"), __secend("BU_DOM_B_2") },
       { __sectop("BU_DOM_B_1"), __secend("BU_DOM_B_1") }
} ;
#pragma section
** CTBL prevents excessive output of L1100 messages when linking.
** Even if CTBL is deleted, the operation of the program does not change.
_UBYTE * const _CTBL[] = {
    __sectop("C_1"), __sectop("C_2"), __sectop("C"),
    __sectop("C"), __sectop("C"),
           sectop("W 1"),
                                          __sectop("W_2"), __sectop("W"),
       __sectop("CU_MASTERDOM_1"), __sectop("CU_MASTERDOM_2"),
       __sectop("CU_MASTERDOM"),
       \begin{tabular}{ll} $\_$ sectop("CU_DOM_A_1"), $\_$ sectop("CU_DOM_A_2"), $\_$ sectop("CU_DOM_A"), $\_$ sectop("CU_DOM_A"), $\_$ sectop("CU_DOM_A"), $\_$ sectop("CU_DOM_A_2"), $\_$ sectop("CU_DOM_A"), $\_
       __sectop("CU_DOM_B_1"), __sectop("CU_DOM_B_2"), __sectop("CU_DOM_B"),
        __sectop("WU_SH_1"), __sectop("WU_SH_2"), __sectop("WU_SH"),
       sectop("LU SH"),
       __sectop("CU_SH_1"), __sectop("CU_SH_2"), __sectop("CU_SH"),
       __sectop("CS_1"), __sectop("CS_2"), __sectop("CS"), __sectop("P")
};
#pragma packoption
```

17.5 Registers in Fixed Vector Table / Exception Vector Table

For some MCUs, the endian select register, ID code protection on connection of the on-chip debugger, etc. are assigned in the address from 0xFFFFFF80 to 0xFFFFFFBF in fixed vector table (RXv1 architecture) / exception vector table (RXv2 architecture). To set up such registers, describe "interrupt_fvector[]" in the system configuration file. For details, refer to "20.22 Fixed Vector/Exception Vector Information (interrupt_fvector[])".

CHAPTER 18 DATA TYPES AND MACROS

This chapter describes the data types and macros, which are used when issuing service calls provided by the RI600PX.

Note <ri root> indicates the installation folder of RI600PX.

The default folder is "C:\Program Files\Renesas Electronics\CubeSuite+\RI600PX".

18.1 Data Types

The Following lists the data types of parameters specified when issuing a service call.

Macro definition of the data type is performed by <ri_root>\in600\kernel.h, or <ri_root>\inc600\itron.h that is included by kernel.h.

Table 18-1 Data Types

Macro	Data Type	Description
В	signed char	Signed 8-bit integer
Н	signed short	Signed 16-bit integer
W	signed long	Signed 32-bit integer
D	signed long long	Signed 64-bit integer
UB	unsigned char	Unsigned 8-bit integer
UH	unsigned short	Unsigned 16-bit integer
UW	unsigned long	Unsigned 32-bit integer
UD	unsigned long long	Unsigned 64-bit integer
VB	signed char	8-bit value with unknown data type
VH	signed short	16-bit value with unknown data type
VW	signed long	32-bit value with unknown data type
VD	signed long long	64-bit value with unknown data type
VP	void *	Pointer to unknown data type
FP	void (*)	Processing unit start address (pointer to a function)
INT	signed long	Signed 32-bit integer
UINT	unsigned long	Unsigned 32-bit integer
BOOL	signed long	Boolean value (TRUE or FALSE)
ER	signed long	Error code
ID	signed short	Object ID
ATR	unsigned short	Object attribute
STAT	unsigned short	Object state
MODE	unsigned short	Service call operational mode
PRI	signed short	Priority for tasks or messages
SIZE	unsigned long	Memory area size (in bytes)
TMO	signed long	Time-out (in millisecond)
RELTIM	unsigned long	Relative time (in millisecond)

Macro	Data Type	Description
VP_INT	signed long	Pointer to unknown data type, or signed 32-bit integer
ER_ID	signed long	Error code, or object ID
ER_UINT	signed long	Error code, or signed 32-bit integer
ER_BOOL	signed long	Error code, or signed 32-bit integer
ACPTN	unsigned short	Access permission pattern
FLGPTN	unsigned long	Bit pattern of eventflag
IMASK	unsigned short	Interrupt mask level
TEXPTN	unsigned long	Task exception code

18.2 Constant macros

The following lists the constant macros.

The constant macros are defined by either of following header files.

- <ri_root>\inc600\kernel.h
- <ri_root>\inc600\itron.h, which s included by kernel.h
- System information header file kernel_id.h, which is generated by the cfg600px. The contents of this file is changed according to the system configuration file.

Table 18-2 Constant Macros

Classifica- tion	Macro	Definition	Where	Description
	NULL	0	itron.h	Null pointer
General	TRUE	1	itron.h	True
Ochiciai	FALSE	0	itron.h	False
	E_OK	0	itron.h	Normal completion

Classifica- tion	Macro	Definition	Where	Description	
	TA_NULL	0	itron.h	Object attribute unspecified	
	TA_HLNG	0x0000	kernel.h	High-level language interface	
	TA_TFIFO	0x0000	kernel.h	Task wait queue in FIFO order	
	TA_TPRI	0x0001	kernel.h	Task wait queue is managed in task current priority order. Among tasks with the same priority, they are queued in FIFO order.	
	TA_MFIFO	0x0000	kernel.h	Message queue in FIFO order	
Attribute	TA_MPRI	0x0002	kernel.h	Message queue is managed in message priority order. Among messages with the same priority, they are queued in FIFO order.	
	TA_ACT	0x0002	kernel.h	Task is activated after creation	
	TA_WSGL	0x0000	kernel.h	Do not allow multiple tasks to wait for eventflag	
	TA_WMUL	0x0002	kernel.h	Allow multiple tasks to wait for eventflag	
	TA_CLR	0x0004	kernel.h	Clear eventflag when freed from WAITING state	
	TA_CEILING	0x0003	kernel.h	Priority ceiling protocol	
	TA_STA	0x0002	kernel.h	Create cyclic hander in operational state	
	TA_PHS	0x0004	kernel.h	Save cyclic hander phase	
Time-out	TMO_POL	0	itron.h	Polling	
Time-out	TMO_FEVR	-1	itron.h	Waiting forever	
Operation	TWF_ANDW	0x0000	kernel.h	Eventflag AND wait	
mode	TWF_ORW	0x0001	kernel.h	Eventflag OR wait	
Task	TTEX_ENA	0x0000	kernel.h	Task exception enabled state	
exception	TTEX_DIS	0x0001	kernel.h	Task exception disabled state	

Classifica- tion	Macro	Definition	Where	Description
	TTS_RUN	0x0001	kernel.h	RUNNING state
	TTS_RDY	0x0002	kernel.h	READY state
	TTS_WAI	0x0004	kernel.h	WAITING state
	TTS_SUS	0x0008	kernel.h	SUSPENDED state
	TTS_WAS	0x000C	kernel.h	WAITING-SUSPENDED state
	TTS_DMT	0x0010	kernel.h	DORMANT state
	TTW_SLP	0x0001	kernel.h	Sleeping state
	TTW_DLY	0x0002	kernel.h	Delayed state
	TTW_SEM	0x0004	kernel.h	Waiting state for a semaphore resource
	TTW_FLG	0x0008	kernel.h	Waiting state for an eventflag
	TTW_SDTQ	0x0010	kernel.h	Sending waiting state for a data queue
Object	TTW_RDTQ	0x0020	kernel.h	Receiving waiting state for a data queue
state	TTW_MBX	0x0040	kernel.h	Receiving waiting state for a mailbox
	TTW_MTX	0x0080	kernel.h	Waiting state for a mutex
	TTW_SMBF	0x0100	kernel.h	Sending waiting state for a message buffer
	TTW_RMBF	0x0200	kernel.h	Receiving waiting state for a message buffer
	TTW_MPF	0x2000	kernel.h	Waiting state for a fixed-sized memory block
	TTW_MPL	0x4000	kernel.h	Waiting state for a variable-sized memory block
	TCYC_STP	0x0000	kernel.h	Cyclic handler in non-operational state
	TCYC_STA	0x0001	kernel.h	Cyclic handler in operational state
	TALM_STP	0x0000	kernel.h	Alarm handler in non-operational state
	TALM_STA	0x0001	kernel.h	Alarm handler in operational state
	TSK_SELF	0	kernel.h	Specify invoking task
Others	TSK_NONE	0	kernel.h	No relevant task
Ouicis	TPRI_SELF	0	kernel.h	Specify base priority of invoking task
	TPRI_INI	0	kernel.h	Specify initial priority

Classifica- tion	Macro	Definition	Where	Description
	TMIN_TPRI	1	kernel.h	Minimum task priority
	TMAX_TPRI	system.priority	kernel_id.h	Maximum task priority
	TMIN_MPRI	1	kernel.h	Minimum message priority
	TMAX_MPRI	system.message_pri	kernel_id.h	Maximum message priority
	TKERNEL_MAKER	0x011B	kernel.h	Kernel maker code
	TKERNEL_PRID	0x0004	kernel.h	Identification number of the kernel
	TKERNEL_SPVER	0x5403	kernel.h	Version number of the ITRON specification
	TKERNEL_PRVER	0x0120	kernel.h	Version number of the kernel
	TMAX_ACTCNT	255	kernel.h	Maximum number of queued task activation requests
	TMAX_WUPCNT	255	kernel.h	Maximum number of queued task wake-up requests
	TMAX_SUSCNT	1	kernel.h	Maximum number of nested task suspension requests
	TBIT_FLGPTN	32	kernel.h	Number of bits in an eventflag
	TBIT_TEXPTN	32	kernel.h	Number of bits in task exception code
	TIC_NUME	system.tic_nume	kernel_id.h	Numerator of base clock interval
	TIC_DENO	system.tic_deno	kernel_id.h	Denominator of base clock interval
Kernel configura- tion	TMAX_MAXSEM	65535	kernel.h	Maximum value of the maximum semaphore resource count
tion	VTMAX_DOMAIN	Refer to Note 1	kernel_id.h	Maximum domain ID
	VTMAX_TSK	Refer to Note 1	kernel_id.h	Maximum task ID
	VTMAX_SEM	Refer to Note 1	kernel_id.h	Maximum semaphore ID
	VTMAX_FLG	Refer to Note 1	kernel_id.h	Maximum eventflag ID
	VTMAX_DTQ	Refer to Note 1	kernel_id.h	Maximum data queue ID
	VTMAX_MBX	Refer to Note 1	kernel_id.h	Maximum mailbox ID
	VTMAX_MTX	Refer to Note 1	kernel_id.h	Maximum mutex ID
	VTMAX_MBF	Refer to Note 1	kernel_id.h	Maximum message buffer ID
	VTMAX_MPF	Refer to Note 1	kernel_id.h	Maximum fixed-sized memory pool ID
	VTMAX_MPL	Refer to Note 1	kernel_id.h	Maximum variable-sized memory pool ID
	VTMAX_CYH	Refer to Note 1	kernel_id.h	Maximum cyclic handler ID
	VTMAX_ALH	Refer to Note 1	kernel_id.h	Maximum alarm handler ID
	VTSZ_MBFTBL	4	kernel.h	Size of message buffer's message management table (in bytes)
	VTMAX_AREASIZE	0x10000000	kernel.h	Maximum size of various areas (in bytes)
	VTKNL_LVL	system.system_IPL	kernel_id.h	Kernel interrupt mask level
	VTIM_LVL	clock.IPL	kernel_id.h	Base clock interrupt level

Classifica- tion	Macro	Definition	Where	Description
	E_SYS	-5	itron.h	System error
	E_NOSPT	-9	itron.h	Unsupported function
	E_RSFN	-10	itron.h	Reserved function code
	E_RSATR	-11	itron.h	Reserved attribute
	E_PAR	-17	itron.h	Parameter error
	E_ID	-18	itron.h	Invalid ID number
	E_CTX	-25	itron.h	Context error
	E_MACV	-26	itron.h	Memory access violation
	E_OACV	-27	itron.h	Object access violation
	E_ILUSE	-28	itron.h	Illegal use of service call
Error code	E_NOMEM	-33	itron.h	Insufficient memory
	E_NOID	-34	itron.h	No ID number available
	E_OBJ	-41	itron.h	Object state error
	E_NOEXS	-42	itron.h	Non-existent object
	E_QOVR	-43	itron.h	Queuing overflow
	E_RLWAI	-49	itron.h	Forced release from WAITING state
	E_TMOUT	-50	itron.h	Polling failure of time-out
	E_DLT	-51	itron.h	Waiting object deleted
	E_CLS	-52	itron.h	Waiting object state changed
	EV_RST	-127	itron.h	Released from WAITING state by the object reset
	TDOM_SELF	0	kernel.h	Domain that invoking task belongs
	TACP_SHARED	((1u << (VTMAX_DOMAIN)) -1)	kernel.h	Access permission pattern that represents "all domain can access"
	TACT_SRW TACP_SHARED	{TACP_SHARED, TACP_SHARED, TACP_SHARED}	kernel.h	Access permission vector that represents "all types of access (operand-read, operand-write, execution) are permitted for all domains" Refer to Note 2.
Protection extension	TACT_SRO	{TACP_SHARED, 0, TACP_SHARED}	kernel.h	Access permission vector that represents "operand-read access is permitted for all domains, and operand-write access and execution access are not permitted for all domains" Refer to Note 2.
	TPM_READ	1	kernel.h	Operand-read access
	TPM_WRITE	2	kernel.h	Operand-write access
	TPM_EXEC	4	kernel.h	Execution access

Note 1 Refer to "20.7 Maximum ID (maxdefine)".

Note 2 These macros can be describe only at the right of an initial assignment statement.

18.3 Function Macros

The following lists the function macros.

The function macros are defined by either of following header files.

- <ri root>\inc600\kernel.h
- <ri root>\inc600\itron.h, which s included by kernel.h

18.3.1 Macros for Error Code

1) ER MERCD (ER ercd)

Return the main error code of ercd.

2) ER SERCD (ER ercd)

Return sub error code of ercd.

3) ER ERCD (ER mercd, ER sercd)

Return the error code from the main error code indicated by mercd and sub error code indicated by sercd.

Note In the error code returned from the RI600PX, all sub error code is -1, and all main error code is same as the value described in Table 18-2.

18.3.2 Macros for Data Queue

1) SIZE TSZ DTQ (UINT dtqcnt)

Returns the size of a data queue area in which the dtqcnt number of data items can be stored. (in bytes)

18.3.3 Macros for Fixed-sized Memory Pool

1) SIZE TSZ_MPF (UINT blkcnt, UINT blksz)

Returns the size of a fixed-sized memory pool from which *blkcnt* number of *blksz*-byte memory blocks can be acquired. (in bytes)

2) SIZE TSZ MPFMB (UINT blkcnt, UINT blksz)

Returns the size of the management area required for a fixed-sized memory pool from which *blkcnt* number of *blksz*-byte memory blocks can be acquired. (in bytes)

18.3.4 Macros for Domain

1) ATR TA_DOM (ID domid)

Returns attribute which represents to belong to the domain indicated by *domid*. This macro is used for bit7-4 of *tskatr* (task attribute) at task creation.



18.3.5 **Access permission**

1) ACPTN TACP (ID domid)

Returns access permission pattern that represents "only the domain indicated by domid can access".

2) ACVCT TACT_PRW (ID domid)

Returns access permission vector that represents "all types of access (operand-read, operand-write, execution) are permitted only for the domain indicated by domid".

3) ACVCT TACT_PRO (ID domid)

Returns access permission vector that represents "operand-wirte access is not permitted for all domain, operandread and execution access are permitted only for the domain indicated by domid".

4) ACVCT TACT SRPW (ID domid)

Returns access permission vector that represents "operand-read and execution access are permitted for all domain, operand-write access is permitted only for the domain indicated by domid".

CHAPTER 19 SERVICE CALLS

This chapter describes the service calls supported by the RI600PX.

19.1 Outline

The service calls provided by the RI600PX are service routines provided for indirectly manipulating the resources (tasks, semaphores, etc.) managed by the RI600PX from a processing program.

The service calls provided by the RI600PX are listed below by management module.

	_	Task	managen	nent fui	nctions
--	---	------	---------	----------	---------

cre_tsk	acre_tsk	del_tsk	act_tsk
iact_tsk	can_act	ican_act	sta_tsk
ista_tsk	ext_tsk	exd_tsk	ter_tsk
chg_pri	ichg_pri	get_pri	iget_pri
ref_tsk	iref_tsk	ref_tst	iref_tst

- Task dependent synchronization functions

slp_tsk	tslp_tsk	wup_tsk	iwup_tsk
can_wup	ican_wup	rel_wai	irel_wai
sus_tsk	isus_tsk	rsm_tsk	irsm_tsk
frsm tsk	ifrsm tsk	dlv tsk	

- Task exception handling functions

def_tex	ras_tex	iras_tex	dis_tex
ena tex	sns tex	ref tex	iref tex

- Synchronization and communication functions (semaphores)

cre_sem	acre_sem	del_sem	wai_sem
pol_sem	ipol_sem	twai_sem	sig_sem
isig sem	ref sem	iref sem	

- Synchronization and communication functions (eventflags)

cre_flg	acre_flg	del_flg	set_flg
iset_flg	clr_flg	iclr_flg	wai_flg
pol_flg	ipol_flg	twai_flg	ref_flg
iref fla			

- Synchronization and communication functions (data queues)

cre_dtq	acre_dtq	del_dtq	snd_dtq
psnd_dtq	ipsnd_dtq	tsnd_dtq	fsnd_dtq
ifsnd_dtq	rcv_dtq	prcv_dtq	iprcv_dtq
trcv_dtq	ref_dtq	iref_dtq	

- Synchronization and communication functions (mailboxes)

cre_mbx	acre_mbx	del_mbx	snd_mbx
isnd_mbx	rcv_mbx	prcv_mbx	iprcv_mbx
trev mbx	ref mbx	iref mbx	

- Extended synchronization and communication functions (mutexes)

cre_mtx	acre_mtx	del_mtx	loc_mtx
ploc_mtx	tloc_mtx	unl_mtx	ref_mtx

- Extended synchronization	- Extended synchronization and communication functions (message buffers)				
cre_mbf psnd_mbf prcv_mbf	acre_mbf ipsnd_mbf trcv_mbf	del_mbf tsnd_mbf ref_mbf	snd_mbf rcv_mbf iref_mbf		
- Memory pool manageme	nt functions (fixed-sized mer	nory pools)			
cre_mpf pget_mpf irel_mpf	acre_mpf ipget_mpf ref_mpf	del_mpf tget_mpf iref_mpf	get_mpf rel_mpf		
- Memory pool managemen	nt functions (variable-sized r	nemory pools)			
cre_mpl pget_mpl ref_mpl	acre_mpl ipget_mpl iref_mpl	del_mpl tget_mpl	get_mpl rel_mpl		
- Time management function	ons				
set_tim cre_cyc ista_cyc iref_cyc sta_alm ref_alm	iset_tim acre_cyc stp_cyc cre_alm ista_alm iref_alm	get_tim del_cyc istp_cyc acre_alm stp_alm	iget_tim sta_cyc ref_cyc del_alm istp_alm		
- System state managemen	nt functions				
rot_rdq loc_cpu dis_dsp sns_dsp vsta_knl	irot_rdq iloc_cpu ena_dsp sns_dpn ivsta_knl	get_tid unl_cpu sns_ctx vsys_dwn	iget_tid iunl_cpu sns_loc ivsys_dwn		
- Interrupt management fur	nctions				
chg_ims	ichg_ims	get_ims	iget_ims		
- System configuration man	nagement functions				
ref_ver	iref_ver				
- Object reset functions					
vrst_dtq vrst_mpl	vrst_mbx	vrst_mbf	vrst_mpf		
- Memory object managem	ent functions				
ata_mem ref_mem	det_mem	sac_mem	vprb_mem		

19.1.1 Method for calling service calls

The service calls can be calls by the same way as normal C-language function.


Note To call the service calls provided by the RI600PX from a processing program, the header files listed below must be coded (include processing).

kernel.h: Standard header file

kernel_id.h System information header file, which is generated by the cfg600px

19.2 Explanation of Service Call

The following explains the service calls supported by the RI600PX, in the format shown below.



3) → C format

4) **Parameter(s)**

I/O	Parameter	Description

5) **Explanation**



6) → Return value

Macro	Value	Description

1) Name

Indicates the name of the service call.

2) Outline

Outlines the functions of the service call.

3) C format

Indicates the format to be used when describing a service call to be issued in C language.

4) Parameter(s)

Service call parameters are explained in the following format.

I/O	Parameter	Description
Α	В	С

- A) Parameter classification
 - I: Parameter input to RI600PX.
 - O: Parameter output from RI600PX.
- B) Parameter data type
- C) Description of parameter
- 5) Explanation

Explains the function of a service call.

6) Return value

Indicates a service call's return value using a macro and value.

Macro	Value	Description
Α	В	С

- A) Macro of return value
- B) Value of return value
- C) Description of return value

19.2.1 Task management functions

The following shows the service calls provided by the RI600PX as the task management functions.

Table 19-1 Task Management Functions

Service Call	Function	Useful Range
cre_tsk	Create task	Task
acre_tsk	Create task (automatic ID assignment)	Task
del_tsk	Delete task	Task
act_tsk	Activate task (queues an activation request)	Task
iact_tsk	Activate task (queues an activation request)	Non-task
can_act	Cancel task activation requests	Task
ican_act	Cancel task activation requests	Non-task
sta_tsk	Activate task (does not queue an activation request)	Task
ista_tsk	Activate task (does not queue an activation request)	Non-task
ext_tsk	Terminate invoking task	Task
exd_tsk	Terminate and delete invoking task	Task
ter_tsk Terminate task Task		Task
chg_pri Change task priority Task		Task
ichg_pri	Change task priority	Non-task
get_pri	Reference task current priority	Task
iget_pri	Reference task current priority	Non-task
ref_tsk	Reference task state	Task
iref_tsk	Reference task state	Non-task
ref_tst	Reference task state (simplified version)	Task
iref_tst	Reference task state (simplified version)	Non-task

cre_tsk acre_tsk

Outline

Create task.

C format

```
ER cre_tsk (ID tskid, T_CTSK *pk\_ctsk); ER_ID acre_tsk (T_CTSK *pk\_ctsk);
```

Parameter(s)

I/O		Parameter	Description
I	ID	tskid;	ID number of the task.
I	T_CTSK	*pk_ctsk;	Pointer to the packet containing the task creation information.

[Task creation information packet : T_CTSK]

Explanation

This service call can be called from tasks that belong to Trusted Domain.

The cre_tsk creates a task with task ID indicated by tskid according to the content of pk_ctsk . The acre_tsk creates a task according to the content of pk_ctsk , and returns the created task ID.

The processing performed at task creation is shown in Table 19-2.

Table 19-2 Processing Performed at Task Creation

No.	Content of processing
1	Clears the number of queued activation requests.
2	Resets the task state so that the task exception handling routine is not defined.

1) Task attribute (tskatr)

The following are specified for tskatr.

```
tskatr := ( TA_HLNG | [TA_ACT] | [TA_DOM (domid) ] )
```



The bit position of tskatr is shown as follows.

bit15 ~ bit8	bit7	bit6	bit5	bit4	bit3	bit2	bit1	bit0
0	Domain ID (TA_DOM(domid))			0	0	TA_ACT :1	TA_HLNG: 0	

- TA_{HLNG} (= 0x0000)

Only C-language is supported for task description language.

- TA ACT (= 0x0002)

When the TA_ACT attribute is specified, the created task makes a transition to the READY state. The processing performed at task activation is shown in Table 19-3. When the TA_ACT attribute is not specified, the created task makes a transition to the DORMANT state.

- TA DOM(domid)

The created task belong to the domain indicated by *domid*. When 0 is specified for *domid* or TA_DOM(domid) is not specified, the created task belongs to the domain that the invoking task belong to.

Note For detail of TA_DOM macro, refer to "18.3.4 Macros for Domain".

2) Extended information (exinf)

When the task is activated by TA_ACT attribute, act_tsk or iact_tsk, exinf is passed to the task as argument. And exinf is passed to the task exception handling routine. The exinf can be widely used by the user, for example, to set information concerning the task.

- 3) Task start address (task)
 - Specify the task start address for task.
- 4) Task initial priority (itskpri)

Specify initial priority of the task for itskpri. Ranges of the value that can be specified are from 1 to TMAX TPRI.

5) User stack size (stksz), Start address of user stack (stk)

The application acquires user stack area, and specifies the start address for *stk* and the size for *stksz*. The user stack area must satisfy the following.

- A) The stk must be 16-bytes boundary. If not, error E_PAR is returned.
- B) The stksz must be multiple of 16. If not, error E PAR is returned.
- C) The user stack area must not overwrap with either all user stacks and all memory objects. If not, an error is not detected and correct system operation cannot be guaranteed.

Note The µITRON4.0 specification defines the function that the kernel allocates user stack area when NULL is specified for *stk*. But RI600PX does not support this function.

Macro	Value	Description
-	Positive value	Normal completion of acre_tsk. (Created task ID)
E_OK	0	Normal completion of cre_tsk.



Macro	Value	Description
E_RSATR	-11	Reserved attribute - Either bit0, bit2, bit3 or bit8-15 in <i>tskatr</i> is 1. - VTMAX_DOMAIN < (Value of bit4-7 of <i>tskatr</i>)
E_PAR	-17	Parameter error. - pk_ctsk == NULL - task == NULL - itskpri < 0 - TMAX_TPRI < itskpri - stk is not 16-bytes boundary. - stksz is not multiple of 16. - stksz < (lower bound value described in Table 20-8 - VTMAX_AREASIZE < stksz - stk + stksz > 0x100000000
E_ID	-18	Invalid ID number. (only for cre_tsk) - tskid < 0 - tskid > VTMAX_TSK
E_CTX	-25	Context error. - This service call was issued in the CPU locked state. - This service call was issued from non-task. - This service call was issued in the status "PSW.IPL > kernel interrupt mask level".
E_MACV	-26	Memory access violation. Stack pointer points out of user stack for invoking task. The operand-read access to the area indicated by <i>pk_ctsk</i> has not been permitted to the invoking task.
E_OACV	-27	Object access violation. - The invoking task does not belong to trusted domain.
E_NOMEM	-33	Insufficient memory. - stk == NULL
E_NOID	-34	No ID number available.(only for acre_tsk)
E_OBJ	-41	Object state error. (only for cre_tsk) - The task specified by tskid exists.

del_tsk

Outline

Delete task.

C format

ER del_tsk (ID tskid);

Parameter(s)

I/O		Parameter	Description
I	ID	tskid;	ID number of the task.

Explanation

This service call can be called from tasks that belong to Trusted Domain.

This service call deletes the task indicated by tskid.

Macro	Value	Description
E_OK	0	Normal completion.
E_ID	-18	Invalid ID number. - tskid ≤ 0 - tskid > VTMAX_TSK
E_CTX	-25	Context error. - This service call was issued in the CPU locked state. - This service call was issued from non-task. - This service call was issued in the status "PSW.IPL > kernel interrupt mask level".
E_MACV	-26	Memory access violation. - Stack pointer points out of user stack for invoking task.
E_OACV	-27	Object access violation. - The invoking task does not belong to trusted domain.
E_OBJ	-41	Object state error Specified task is not in the DORMANT state.
E_NOEXS	-42	Non-existent object. - The task specified by <i>tskid</i> does not exist.

act_tsk iact_tsk

Outline

Activate task (queues an activation request).

C format

```
ER act_tsk (ID tskid);
ER iact tsk (ID tskid);
```

Parameter(s)

I/O	Parameter	Description
I	ID tskid;	ID number of the task. TSK_SELF: Invoking task. Value: ID number of the task.

Explanation

These service calls move the task specified by parameter *tskid* from the DORMANT state to the READY state. As a result, the target task is queued at the end on the ready queue corresponding to the initial priority and becomes subject to scheduling by the RI600PX.

At this time, the following processing is done.

Table 19-3 Processing Performed at Task Activation

No.	Content of processing
1	Initializes the task's base priority and current priority.
2	Clears the number of queued wake-up requests.
3	Clears the number of nested suspension count.
4	Clears pending exception code.
5	Disables task exception

If the target task has been moved to a state other than the DORMANT state when this service call is issued, this service call does not move the state but increments the activation request counter (by added 1 to the activation request counter).

- Note 1 The activation request counter managed by the RI600PX is configured in 8-bit widths. If the number of activation requests exceeds the maximum count value 255 as a result of issuing this service call, the counter manipulation processing is therefore not performed but "E_QOVR" is returned.
- Note 2 Extended information specified at creating the task is passed to the task activated by issuing these service calls.



Macro	Value	Description	
E_OK	0	Normal completion.	
		Invalid ID number.	
E_ID	-18	- <i>tskid</i> < 0	
_		- tskid > VTMAX_TSK	
		- When iact_tsk was issued from a non-task, TSK_SELF was specified for tskid.	
		Context error.	
		- This service call was issued in the CPU locked state.	
E CTX	-25	- The iact_tsk was issued from task.	
_		- The act_tsk was issued from non-task.	
		- This service call was issued in the status "PSW.IPL > kernel interrupt mask level".	
E MACV	26	Memory access violation. (only for act_tsk)	
E_MACV	-26	- Stack pointer points out of user stack for invoking task.	
E_NOEXS	-42	Non-existent object.	
L_NOLXS	-42	- The task specified by tskid does not exist.	
E_QOVR	-43	Queuing overflow.	
L_QOVIC	-40	- Activation request count exceeded 255.	

can_act ican_act

Outline

Cancel task activation requests.

C format

```
ER_UINT can_act (ID tskid);
ER_UINT ican_act (ID tskid);
```

Parameter(s)

I/O		Parameter		Description
ı	ID	tskid;	ID number of to TSK_SELF: Value:	the task. Invoking task. ID number of the task.

Explanation

This service call cancels all of the activation requests queued to the task specified by parameter *tskid* (sets the activation request counter to 0).

When this service call is terminated normally, the number of cancelled activation requests is returned.

Note

This service call does not perform status manipulation processing but performs the setting of activation request counter. Therefore, the task does not move from a state such as the READY state to the DORMANT state.

Macro	Value	Description	
-	Positive value	Normal completion (activation request count).	
-	0	Normal completion. - Activation request count is 0. - Specified task is in the DORMANT state.	
E_ID	-18	Invalid ID number. - tskid < 0 - tskid > VTMAX_TSK - When the iact_tsk was issued from a non-task, TSK_SELF was specified for tskid.	

Macro	Value	Description
E_CTX	-25	Context error. - This service call was issued in the CPU locked state. - This service call was issued in the status "PSW.IPL > kernel interrupt mask level". Note When the ican_act is issued from task or the can_act is issued from non-task, the context error is not detected and normal operation of the system is not guaranteed.
E_NOEXS	-42	Non-existent object. - The task specified by <i>tskid</i> does not exist.

sta_tsk ista_tsk

Outline

Activate task (does not queue an activation request).

C format

```
ER sta_tsk (ID tskid, VP_INT stacd);
ER ista tsk (ID tskid, VP INT stacd);
```

Parameter(s)

I/O	Parameter	Description
I	ID tskid;	ID number of the task.
1	VP_INT stacd;	Start code of the task.

Explanation

These service calls move the task specified by parameter tskid from the DORMANT state to the READY state.

As a result, the target task is queued at the end on the ready queue corresponding to the initial priority and becomes subject to scheduling by the RI600PX.

At this time, processing described in Table 19-3 is done.

These service calls do not perform queuing of activation requests. If the target task is in a state other than the DORMANT state, the status manipulation processing for the target task is therefore not performed but "E_OBJ" is returned. The *stacd* is passed to the target task.

Macro	Value	Description	
E_OK	0	Normal completion.	
E_ID	-18	Invalid ID number. - tskid ≤ 0 - tskid > VTMAX_TSK	
E_CTX	-25	Context error. - This service call was issued in the CPU locked state. - The ista_tsk was issued from task. - The sta_tsk was issued from non-task. - This service call was issued in the status "PSW.IPL > kernel interrupt mask level".	

Macro	Value	Description
E_MACV	-26	Memory access violation. (only for sta_tsk) - Stack pointer points out of user stack for invoking task.
E_OBJ	-41	Object state error - Specified task is not in the DORMANT state.
E_NOEXS	-42	Non-existent object. - The task specified by <i>tskid</i> does not exist.

ext_tsk

Outline

Terminate invoking task.

C format

```
void ext_tsk (void);
```

Parameter(s)

None.

Explanation

This service call moves the invoking task from the RUNNING state to the DORMANT state. As a result, the invoking task is unlinked from the ready queue and excluded from the RI600PX scheduling subject. At this time, the following processing is done.

Table 19-4 Processing Performed at Task Termination

No.		Content of processing		
	1	Unlocks the mutexes which are locked by the terminated task. (processing equivalent to unl_mtx will be executed)		

The CPU locked state and dispatching disabled state is cancelled.

If an activation request has been queued to the invoking task (the activation request counter > 0) when this service call is issued, this service call moves the task from the RUNNING state to the DORMANT state, decrements the activation request counter (by subtracting 1 from the activation request counter), and then moves the task from the DORMANT state to the READY state. At this time, processing described in Table 19-3 is done.

This service call does not return. In the following cases, this service call causes SYSTEM DOWN.

- This service call was issued from non-task.
- This service call was issued in the status "PSW.IPL > kernel interrupt mask level"
- Note 1 When the return instruction is issued in the task entry function, the same processing as ext_tsk is performed.
- Note 2 This service call does not have the function to automatically free the resources except the mutex hitherto occupied by the task (e.g., semaphores and memory blocks). Make sure the task frees these resources before it terminates

Return value

None.



exd_tsk

Outline

Terminate and delete invoking task.

C format

```
void exd_tsk (void);
```

Parameter(s)

None.

Explanation

This service call terminates the invoking task normally and deletes the task.

The processing performed at task termination is shown in Table 19-4.

The CPU locked state and dispatching disabled state is cancelled.

This service call does not return. In the following cases, this service call causes SYSTEM DOWN.

- This service call was issued from non-task.
- This service call was issued in the status "PSW.IPL > kernel interrupt mask level"

00

Note

This service call does not have the function to automatically free the resources except the mutex hitherto occupied by the task (e.g., semaphores and memory blocks). Make sure the task frees these resources before it terminates

Return value

None.

ter_tsk

Outline

Terminate task.

C format

ER ter_tsk (ID tskid);

Parameter(s)

	I/O	Parameter		Description
-	I	ID tsk.	id;	ID number of the task.

Explanation

This service call forcibly moves the task specified by parameter *tskid* to the DORMANT state.

As a result, the target task is excluded from the RI600PX scheduling subject.

At this time, processing described in Table 19-4 is done.

If an activation request has been queued to the target task (the activation request counter > 0) when this service call is issued, this service call moves the task to the DORMANT state, decrements the activation request counter (by subtracting 1 from the activation request counter), and then moves the task from the DORMANT state to the READY state. At this time, processing described in Table 19-3 is done.

Note

This service call does not have the function to automatically free the resources except the mutex hitherto occupied by the task (e.g., semaphores and memory blocks). Make sure the task frees these resources before it terminates

Macro	Value	Description	
E_OK	0	Normal completion.	
E_ID	-18	Invalid ID number. - tskid ≤ 0 - tskid > VTMAX_TSK	
E_CTX	-25	Context error. - This service call was issued in the CPU locked state. - This service call was issued from non-task. - This service call was issued in the status "PSW.IPL > kernel interrupt mask level".	
E_MACV	-26	Memory access violation. - Stack pointer points out of user stack for invoking task.	

Macro	Value	Description
E_ILUSE	-28	Illegal service call use. - Specified task is the invoking task.
E_OBJ	-41	Object state error Specified task is in the DORMANT state.
E_NOEXS	-42	Non-existent object. - The task specified by <i>tskid</i> does not exist.

chg_pri ichg_pri

Outline

Change task priority.

C format

```
ER chg_pri (ID tskid, PRI tskpri);
ER ichg_pri (ID tskid, PRI tskpri);
```

Parameter(s)

I/O	Parameter	Parameter Description
ı	ID tskid;	ID number of the task. TSK_SELF: Invoking task. Value: ID number of the task.
-	PRI tskpri;	New base priority of the task. TPRI_INI: Initial priority. Value: New base priority of the task.

Explanation

This service call changes the base priority of the task specified by parameter *tskid* to a value specified by parameter *tskpri*.

The changed base priority is effective until the task terminates or this service call is issued. When next the task is activated, the base priority is the initial priority which is specified at the task creation.

This service call also changes the current priority of the target task to a value specified by parameter *tskpri*. However, the current priority is not changed when the target task has locked mutexes.

If the target task has locked mutexes or is waiting for mutex to be locked and if *tskpri* is higher than the ceiling priority of either of the mutexes, this service call returns "E ILUSE".

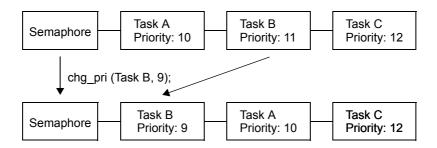
When the current priority is changed, the following state variations are generated.

- 1) When the target task is in the RUNNING or READY state.

 This service call re-queues the task at the end of the ready queue corresponding to the priority specified by parameter *tskpri*.
- 2) When the target task is queued to a wait queue of the object with TA_TPRI or TA_CEILING attribute. This service call re-queues the task to the wait queue corresponding to the priority specified by parameter *tskpri*. When two or more tasks of same current priority as *tskpri*, this service call re-queues the target task at the end among their tasks.

Example When three tasks (task A: priority level 10, task B: priority level 11, task C: priority level 12) are queued to the semaphore wait queue in the order of priority, and the priority level of task B is changed from 11 to 9, the wait order will be changed as follows.





Note For current priority and base priority, refer to "8.2.2 Current priority and base priority".

Macro	Value	Description	
E_OK	0	Normal completion.	
E_PAR	-17	Parameter error. - tskpri < 0 - tskpri > TMAX_TPRI	
E_ID	-18	Invalid ID number. - tskid < 0 - tskid > VTMAX_TSK - When ichg_pri was issued from a non-task, TSK_SELF was specified for tskid.	
E_CTX	-25	Context error. - This service call was issued in the CPU locked state. - The ichg_pri was issued from task. - The chg_pri was issued from non-task. - This service call was issued in the status "PSW.IPL > kernel interrupt mask level".	
E_MACV	-26	Memory access violation. (only for chg_pri) - Stack pointer points out of user stack for invoking task.	
E_ILUSE	-28	Illegal use of service call. - tskpri < The ceiling priority of the mutex locked by the target task. - tskpri < The ceiling priority of the mutex by which the target task waits for lock.	
E_OBJ	-41	Object state error Specified task is in the DORMANT state.	
E_NOEXS	-42	Non-existent object. - The task specified by <i>tskid</i> does not exist.	

get_pri iget_pri

Outline

Reference task current priority.

C format

```
ER      get_pri (ID tskid, PRI *p_tskpri);
ER      iget_pri (ID tskid, PRI *p_tskpri);
```

Parameter(s)

I/O		Parameter		Description
ı	ID	tskid;	ID number of to TSK_SELF: Value:	the task. Invoking task. ID number of the task.
0	PRI	*p_tskpri;	Pointer to the	area returning the current priority of the task.

Explanation

This service call stores the current priority of the task specified by parameter tskid in the area specified by parameter p_tskpri .

Note For current priority and base priority, refer to "8.2.2 Current priority and base priority".

Macro	Value	Description
E_OK	0	Normal completion.
E_PAR	-17	Parameter error p_tskpri == NULL
E_ID	-18	Invalid ID number. - tskid < 0 - tskid > VTMAX_TSK - When this service call was issued from a non-task, TSK_SELF was specified for tskid.

Macro	Value	Description	
E_CTX	-25	Context error. - This service call was issued in the CPU locked state. - This service call was issued in the status "PSW.IPL > kernel interrupt mask level". Note When the iget_pri is issued from task or the get_pri is issued from non-task, the context error is not detected and normal operation of the system is not guaranteed.	
E_MACV	-26	Memory access violation. (only for get_pri) - The operand-write access to the area indicated by <i>p_tskpri</i> has not been permitted to the invoking task.	
E_OBJ	-41	Object state error Specified task is in the DORMANT state.	
E_NOEXS	-42	Non-existent object. - The task specified by <i>tskid</i> does not exist.	

ref_tsk iref tsk

Outline

Reference task state.

C format

```
ER
        ref_tsk (ID tskid, T_RTSK *pk_rtsk);
ER
        iref tsk (ID tskid, T RTSK *pk rtsk);
```

Parameter(s)

I/O	Parameter	Description
	ID tskid;	ID number of the task.
'	ID LSKIU;	TSK_SELF: Invoking task. Value: ID number of the task.
0	T_RTSK *pk_rtsk;	Pointer to the packet returning the task state.

[Task state packet: T RTSK]

Explanation

Stores task state packet (current state, current priority, etc.) of the task specified by parameter tskid in the area specified by parameter pk_rtsk.

- tskstat

Stores the current state.

TTS RUN: **RUNNING** state TTS RDY: READY state TTS_WAI: WAITING state TTS_SUS: SUSPENDED state

WAITING-SUSPENDED state TTS_WAS:

TTS_DMT: DORMANT state

- tskpri

Stores the current priority.

The tskpri is effective only when the tskstat is other than TTS DMT.

- tskbpri

Stores the base priority.

The *tskbpri* is effective only when the *tskstat* is other than TTS DMT.

tskwait

Stores the reason for waiting.

The tskwait is effective only when the tskstat is TTS_WAI or TTS_WAS.

TTW_SLP: Sleeping state caused by slp_tsk or tslp_tsk

TTW_DLY: Delayed state caused by dly_tsk

TTW SEM: WAITING state for a semaphore resource caused by wai sem or twai sem

TTW_FLG: WAITING state for an eventflag caused by wai_flg or twai_flg

TTW_SDTQ: Sending WAITING state for a data queue caused by snd_dtq or tsnd_dtq
TTW_RDTQ: Receiving WAITING state for a data queue caused by rcv_dtq or trcv_dtq
TTW_MBX: Receiving WAITING state for a mailbox caused by rcv_mbx or trcv_mbx

TTW MTX: WAITING state for a mutex caused by loc mtx or tloc mtx

TTW_SMBF: Sending WAITING state for a message buffer caused by snd_mbf or tsnd_mbf
TTW_RMBF: Receiving WAITING state for a message buffer caused by rcv_mbf or trcv_mbf
TTW_MPF: WAITING state for a fixed-sized memory block caused by get_mpf or tget_mpf
TTW_MPL: WAITING state for a variable-sized memory block caused by get_mpl or tget_mpl

- wobjid

Stores the object (such as semaphore, eventflag, etc.) ID number for which the task waiting. The *wobjid* is effective only when the *tskwait* is TTW_SEM or TTW_FLG or TTW_SDTQ or TTW_MDX or TTW_MTX or TTW_SMBF or TTW_MPF or TTW_MPF.

- lefttmo

Stores the remaining time until time-out (in millisecond).

The TMO_FEVR is stored for waiting forever.

The lefttmo is effective only when the tskstat is TTS WAI or TTS WAS, and the tskwait is other than TTW DLY.

Note The *lefttmo* is undefined when the *tskwait* is TTW DLY.

actcnt

Stores the activation request count.

- wuncnt

Stores the wake-up request count.

The wupcnt is effective only when the tskstat is other than TTS DMT.

- suscnt

Stores the suspension count.

The suscnt is effective only when the tskstat is other than TTS DMT.



Macro	Value	Description	
E_OK	0	Normal completion.	
E_PAR	-17	Parameter error pk_rtsk == NULL	
E_ID	-18	Invalid ID number. - tskid < 0 - tskid > VTMAX_TSK - When this service call was issued from a non-task, TSK_SELF was specified for tskid.	
E_CTX	-25	Context error. - This service call was issued in the CPU locked state. - This service call was issued in the status "PSW.IPL > kernel interrupt mask level". Note When the iref_tsk is issued from task or the ref_tsk is issued from non-task, the context error is not detected and normal operation of the system is not guaranteed.	
E_MACV	-26	Memory access violation. (only for ref_tsk) - The operand-write access to the area indicated by pk_rtsk has not been permitted to the invoking task.	
E_NOEXS	-42	Non-existent object. - The task specified by <i>tskid</i> does not exist.	

ref_tst iref_tst

Outline

Reference task state (simplified version).

C format

```
ER      ref_tst (ID tskid, T_RTST *pk_rtst);
ER      iref_tst (ID tskid, T_RTST *pk_rtst);
```

Parameter(s)

I/O		Parameter		Description
1	ID	tskid;	ID number of t TSK_SELF: Value:	he task. Invoking task. ID number of the task.
0	T_RTST	*pk_rtst;	Pointer to the	packet returning the task state.

[Task state packet (simplified version): T RTST]

```
typedef struct t_rtst {
    STAT tskstat; /*Current state*/
    STAT tskwait; /*Reason for waiting*/
} T RTST;
```

Explanation

Stores task state packet (current state, reason for waiting) of the task specified by parameter *tskid* in the area specified by parameter *pk_rtst*.

Used for referencing only the current state and reason for wait among task information.

Response becomes faster than using ref_tsk or iref_tsk because only a few information items are acquired.

- tskstat

Stores the current state.

TTS_RUN: RUNNING state
TTS_RDY: READY state
TTS_WAI: WAITING state
TTS_SUS: SUSPENDED state
TTS_WAS: WAITING-SUSPENDED state

TTS DMT: DORMANT state

- tskwait

Stores the reason for waiting.

The tskwait is effective only when the tskstat is TTS_WAI or TTS_WAS.

TTW_SLP: Sleeping state caused by slp_tsk or tslp_tsk
TTW DLY: Delayed state caused by dly tsk

TTW_SEM: WAITING state for a semaphore resource caused by wai_sem or twai_sem TTW FLG: WAITING state for an eventflag caused by wai_flg or twai_flg Sending WAITING state for a data queue caused by snd dtg or tsnd dtg TTW SDTQ: Receiving WAITING state for a data queue caused by rcv dtq or trcv dtq TTW RDTQ: Receiving WAITING state for a mailbox caused by rcv mbx or trcv mbx TTW MBX: TTW MTX: WAITING state for a mutex caused by loc mtx or tloc mtx TTW SMBF: Sending WAITING state for a message buffer caused by snd mbf or tsnd mbf Receiving WAITING state for a message buffer caused by rcv_mbf or trcv_mbf TTW_RMBF: WAITING state for a fixed-sized memory block caused by get_mpf or tget_mpf TTW_MPF:

WAITING state for a variable-sized memory block caused by get_mpl or tget_mpl

Return value

TTW_MPL:

Macro	Value	Description	
E_OK	0	Normal completion.	
E_PAR	-17	Parameter error pk_rtst == NULL	
E_ID	-18	Invalid ID number. - tskid < 0 - tskid > VTMAX_TSK - When this service call was issued from a non-task, TSK_SELF was specified for tskid.	
E_CTX	-25	Context error. - This service call was issued in the CPU locked state. - This service call was issued in the status "PSW.IPL > kernel interrupt mask level". Note When the iref_tst is issued from task or the ref_tst is issued from non-task, the context error is not detected and normal operation of the system is not guaranteed.	
E_MACV	-26	Memory access violation. (only for ref_tst) - The operand-write access to the area indicated by pk_rtst has not been permitted to the invoking task.	
E_NOEXS	-42	Non-existent object. - The task specified by <i>tskid</i> does not exist.	

19.2.2 Task dependent synchronization functions

The following shows the service calls provided by the RI600PX as the task dependent synchronization functions.

Table 19-5 Task Dependent Synchronization Functions

Service Call	Function	Useful Range
slp_tsk	Put task to sleep (waiting forever)	Task
tslp_tsk	Put task to sleep (with time-out)	Task
wup_tsk	Wake-up task	Task
iwup_tsk	Wake-up task	Non-task
can_wup	Cancel task wake-up requests	Task
ican_wup	Cancel task wake-up requests	Non-task
rel_wai	Release task from waiting	Task
irel_wai	Release task from waiting	Non-task
sus_tsk	Suspend task	Task
isus_tsk	Suspend task	Non-task
rsm_tsk	Resume suspended task	Task
irsm_tsk	Resume suspended task	Non-task
frsm_tsk	Forcibly resume suspended task	Task
ifrsm_tsk	Forcibly resume suspended task	Non-task
dly_tsk	Delay task	Task

slp_tsk

Outline

Put task to sleep (waiting forever).

C format

ER slp_tsk (void);

Parameter(s)

None.

Explanation

As a result, the invoking task is unlinked from the ready queue and excluded from the RI600PX scheduling subject. If a wake-up request has been queued to the target task (the wake-up request counter > 0) when this service call is issued, this service call does not move the state but decrements the wake-up request counter (by subtracting 1 from the wake-up request counter).

The sleeping state is cancelled in the following cases.

Sleeping State Cancel Operation	Return Value
A wake-up request was issued as a result of issuing wup_tsk.	E_OK
A wake-up request was issued as a result of issuing iwup_tsk.	E_OK
Forced release from waiting (accept rel_wai while waiting).	E_RLWAI
Forced release from waiting (accept irel_wai while waiting).	E_RLWAI

Macro	Value	Description
E_OK	0	Normal completion.
E_CTX	-25	Context error. - This service call was issued from a non-task. - This service call was issued in the CPU locked state. - This service call was issued in the dispatching disabled state. - This service call was issued in the status "PSW.IPL > kernel interrupt mask level".
E_MACV	-26	Memory access violation. - Stack pointer points out of user stack for invoking task.
E_RLWAI	-49	Forced release from the WAITING state Accept rel_wai/irel_wai while waiting.



tslp_tsk

Outline

Put task to sleep (with time-out).

C format

ER tslp_tsk (TMO tmout);

Parameter(s)

I/O	Parameter			Description
ı	TMO	tmout;	·	out (in millisecond). Waiting forever. Polling. Specified time-out.

Explanation

This service call moves the invoking task from the RUNNING state to the WAITING state (sleeping state).

As a result, the invoking task is unlinked from the ready queue and excluded from the RI600PX scheduling subject. If a wake-up request has been queued to the target task (the wake-up request counter > 0) when this service call is issued, this service call does not move the state but decrements the wake-up request counter (by subtracting 1 from the wake-up request counter).

The sleeping state is cancelled in the following cases.

Sleeping State Cancel Operation	Return Value
A wake-up request was issued as a result of issuing wup_tsk.	E_OK
A wake-up request was issued as a result of issuing iwup_tsk.	E_OK
Forced release from waiting (accept rel_wai while waiting).	E_RLWAI
Forced release from waiting (accept irel_wai while waiting).	E_RLWAI
The time specified by tmout has elapsed.	E_TMOUT

Note When TMO_FEVR is specified for wait time *tmout*, processing equivalent to slp_tsk will be executed.

Macro	Value	Description	
E_OK	0	Normal completion.	



Macro	Value	Description	
E_PAR	-17	Parameter error. - tmout < -1 - tmout > (0x7FFFFFFF - TIC_NUME) / TIC_DENO	
E_CTX	-25	Context error. - This service call was issued from a non-task. - This service call was issued in the CPU locked state. - This service call was issued in the dispatching disabled state. - This service call was issued in the status "PSW.IPL > kernel interrupt mask level".	
E_MACV	-26	Memory access violation. - Stack pointer points out of user stack for invoking task.	
E_RLWAI -49		Forced release from the WAITING state. - Accept rel_wai/irel_wai while waiting.	
E_TMOUT -50 Polling failure or specified time has elapsed.		Polling failure or specified time has elapsed.	

wup_tsk iwup_tsk

Outline

Wake-up task.

C format

```
ER wup_tsk (ID tskid);
ER iwup_tsk (ID tskid);
```

Parameter(s)

I/C)		Parameter	Description	
I		ID	tskid;	ID number of to TSK_SELF: Value:	the task. Invoking task. ID number of the task.

Explanation

These service calls cancel the WAITING state (sleeping state) of the task specified by parameter *tskid*. As a result, the target task is moved from the sleeping state to the READY state, or from the WAITING-SUSPENDED state to the SUSPENDED state.

If the target task is in a state other than the sleeping state when this service call is issued, this service call does not move the state but increments the wake-up request counter (by added 1 to the wake-up request counter).

Note

The wake-up request counter managed by the RI600PX is configured in 8-bit widths. If the number of wake-up requests exceeds the maximum count value 255 as a result of issuing this service call, the counter manipulation processing is therefore not performed but "E_QOVR" is returned.

Macro	Value	Description	
E_OK	0	Normal completion.	
E_ID	-18	Invalid ID number. - tskid < 0 - tskid > VTMAX_TSK - When iwup_tsk was issued from a non-task, TSK_SELF was specified for tskid.	

Macro	Value	Description	
E_CTX	-25	Context error. - This service call was issued in the CPU locked state. - The iwup_tsk was issued from task. - The wup_tsk was issued from non-task. - This service call was issued in the status "PSW.IPL > kernel interrupt mask level".	
E_MACV	-26	Memory access violation. (only for wup_tsk) - Stack pointer points out of user stack for invoking task.	
E_OBJ	-41	Object state error Specified task is in the DORMANT state.	
E_NOEXS -42		Non-existent object. - The task specified by <i>tskid</i> does not exist.	
E_QOVR	-43	Queuing overflow Wake-up request count exceeded 255.	

can_wup ican_wup

Outline

Cancel task wake-up requests.

C format

```
ER_UINT can_wup (ID tskid);
ER_UINT ican_wup (ID tskid);
```

Parameter(s)

I/C)		Parameter	Description	
I		ID	tskid;	ID number of to TSK_SELF: Value:	the task. Invoking task. ID number of the task.

Explanation

These service calls cancel all of the wake-up requests queued to the task specified by parameter *tskid* (the wake-up request counter is set to 0), and return the number of cancelled wake-up requests.

Macro	Value	Description	
-	0 or more	Normal completion (wake-up request count).	
E_ID	Invalid ID number. - tskid < 0 - tskid > VTMAX_TSK - When this service call was issued from a non-task, TSK_SELF was specif for tskid.		
E_CTX	-25	Context error. - This service call was issued in the CPU locked state. - This service call was issued in the status "PSW.IPL > kernel interrupt mask level". Note When the ican_wup is issued from task or the can_wup is issued from non-task, the context error is not detected and normal operation of the system is not guaranteed.	
E_OBJ	-41	Object state error Specified task is in the DORMANT state.	

Macro	Value	Description
E_NOEXS	-42	Non-existent object. - The task specified by <i>tskid</i> does not exist.

rel_wai irel_wai

Outline

Release task from waiting.

C format

```
ER     rel_wai (ID tskid);
ER     irel wai (ID tskid);
```

Parameter(s)

I/O	Parameter	Description	Parameter
I	ID tskid;	ID number of the task.	tskid;

Explanation

These service calls forcibly cancel the WAITING state of the task specified by parameter *tskid*.

As a result, the target task unlinked from the wait queue and is moved from the WAITING state to the READY state, or from the WAITING-SUSPENDED state to the SUSPENDED state.

"E_RLWAI" is returned from the service call that triggered the move to the WAITING state (slp_tsk, wai_sem, or the like) to the task whose WAITING state is cancelled by this service call.

- Note 1 These service calls do not perform queuing of forced cancelation requests. If the target task is neither in the WAITING state nor WAITING-SUSPENDED state, "E_OBJ" is returned.
- Note 2 The SUSPENDED state is not cancelled by these service calls.

Macro	Value	Description	
E_OK	0	Normal completion.	
E_ID	-18	Invalid ID number. - tskid ≤ 0 - tskid > VTMAX_TSK	
E_CTX	-25	Context error. - This service call was issued in the CPU locked state. - The irel_wai was issued from task. - The rel_wai was issued from non-task. - This service call was issued in the status "PSW.IPL > kernel interrupt mask level".	



Macro	Value	Description
E_MACV	-26	Memory access violation. (only for rel_wai) - Stack pointer points out of user stack for invoking task.
E_OBJ	-41	Object state error. - Specified task is neither in the WAITING state nor WAITING-SUSPENDED state.
E_NOEXS	-42	Non-existent object. - The task specified by <i>tskid</i> does not exist.

sus_tsk isus_tsk

Outline

Suspend task.

C format

```
ER sus_tsk (ID tskid);
ER isus_tsk (ID tskid);
```

Parameter(s)

I/C)		Parameter		Description
I		ID	tskid;	ID number of to TSK_SELF: Value:	the task. Invoking task. ID number of the task.

Explanation

These service calls move the task specified by parameter *tskid* from the RUNNING state to the SUSPENDED state, from the READY state to the SUSPENDED state, or from the WAITING state to the WAITING-SUSPENDED state. If the target task has moved to the SUSPENDED or WAITING-SUSPENDED state when this service call is issued, these service calls return "E_QOVR".

Note In the RI600PX, the suspend request can not be nested.

Macro	Value	Description	
E_OK	0	Normal completion.	
E_ID	-18	Invalid ID number. - tskid < 0 - tskid > VTMAX_TSK - When this service call was issued from a non-task, TSK_SELF was specified for tskid.	
E_CTX	-25	Context error. - This service call was issued in the CPU locked state. - The isus_tsk was issued from task. - The sus_tsk was issued from non-task. - This service call was issued in the status "PSW.IPL > kernel interrupt mask level". - The invoking task is specified in the dispatching disabled state.	



Macro	Value	Description	
E_MACV	-26	Memory access violation. (only for sus_tsk) - Stack pointer points out of user stack for invoking task.	
E_OBJ	-41	Object state error. - Specified task is in the DORMANT state. - Specified task is in the RUNNING state when isus_tsk is issued in the dispatching disabled state.	
E_NOEXS	-42	Non-existent object. - The task specified by <i>tskid</i> does not exist.	
E_QOVR	-43	Queuing overflow. - Specified task is neither in the SUSPENDED state nor WAITING-SUSPENDED state.	

rsm_tsk irsm_tsk

Outline

Resume suspended task.

C format

```
ER rsm_tsk (ID tskid);
ER irsm tsk (ID tskid);
```

Parameter(s)

I/O	Parameter	Description
I	ID tskid;	ID number of the task.

Explanation

These service calls move the task specified by parameter *tskid* from the SUSPENDED state to the READY state, or from the WAITING-SUSPENDED state to the WAITING state.

- Note 1 These service calls do not perform queuing of forced cancelation requests. If the target task is neither in the SUSPENDED state nor WAITING-SUSPENDED state, "E_OBJ" is returned.
- Note 2 The RI600PX does not support queuing of suspend request. The behavior of the frsm_tsk and ifrsm_tsk and ifrsm_tsk and irsm_tsk.

Macro	Value	Description	
E_OK	0	Normal completion.	
E_ID	-18	Invalid ID number. - tskid ≤ 0 - tskid > VTMAX_TSK	
E_CTX	-25	Context error. - This service call was issued in the CPU locked state. - The irsm_tsk was issued from task. - The rsm_tsk was issued from non-task. - This service call was issued in the status "PSW.IPL > kernel interrupt mask level".	
E_MACV	-26	Memory access violation. (only for rsm_tsk) - Stack pointer points out of user stack for invoking task.	



Macro	Value	Description		
E_OBJ	-41	Object state error. - Specified task is neither in the SUSPENDED state nor WAITING-SUSPENDED state.		
E_NOEXS	-42	Non-existent object. - The task specified by <i>tskid</i> does not exist.		

frsm_tsk ifrsm_tsk

Outline

Forcibly resume suspended task.

C format

```
ER frsm_tsk (ID tskid);
ER ifrsm tsk (ID tskid);
```

Parameter(s)

I/O	Parameter	Description	Parameter
I	ID tskid;	ID number of the task.	tskid;

Explanation

These service calls cancel all of the suspend requests issued for the task specified by parameter *tskid* (by setting the suspend request counter to 0). As a result, the target task moves from the SUSPENDED state to the READY state, or from the WAITING-SUSPENDED state to the WAITING state.

- Note 1 These service calls do not perform queuing of forced cancelation requests. If the target task is neither in the SUSPENDED state nor WAITING-SUSPENDED state, "E_OBJ" is returned.
- Note 2 The RI600PX does not support queuing of suspend request. Therefore, the behavior of these service calls are same as rsm_tsk and irsm_tsk.

Macro	Value	Description	
E_OK	0	Normal completion.	
E_ID	-18	Invalid ID number. - tskid ≤ 0 - tskid > VTMAX_TSK	
E_CTX	-25	Context error. - This service call was issued in the CPU locked state. - The ifrsm_tsk was issued from task. - The frsm_tsk was issued from non-task. - This service call was issued in the status "PSW.IPL > kernel interrupt mask level".	
E_MACV	-26	Memory access violation. (only for frsm_tsk) - Stack pointer points out of user stack for invoking task.	



Macro	Value	Description		
E_OBJ	-41	Object state error. - Specified task is neither in the SUSPENDED state nor WAITING-SUSPENDED state.		
E_NOEXS	-42	Non-existent object. - The task specified by <i>tskid</i> does not exist.		

dly_tsk

Outline

Delay task.

C format

ER dly_tsk (RELTIM dlytim);

Parameter(s)

I/O	Parameter	Description
I	RELTIM dlytim;	Amount of time to delay the invoking task (in millisecond).

Explanation

This service call moves the invoking task from the RUNNING state to the WAITING state (delayed state). As a result, the invoking task is unlinked from the ready queue and excluded from the RI600PX scheduling subject. The delayed state is cancelled in the following cases.

Delayed State Cancel Operation	Return Value
Delay time specified by parameter dlytim has elapsed.	E_OK
Forced release from waiting (accept rel_wai while waiting).	E_RLWAI
Forced release from waiting (accept irel_wai while waiting).	E_RLWAI

Note When 0 is specified as *dlytim*, the delay time is up to next base clock interrupt generation.

Macro	Value	Description	
E_OK	0	Normal completion.	
E_PAR	-17	Parameter error dlytim > (0x7FFFFFFF - TIC_NUME) / TIC_DENO	
E_CTX	-25	Context error. - This service call was issued from a non-task. - This service call was issued in the CPU locked state. - This service call was issued in the dispatching disabled state. - This service call was issued in the status "PSW.IPL > kernel interrupt mask level".	



Macro	Value	Description	
E_MACV	-26	Memory access violation. - Stack pointer points out of user stack for invoking task.	
E_RLWAI -49		Forced release from the WAITING state. - Accept rel_wai/irel_wai while waiting.	

19.2.3 Task exception handling functions

The following shows the service calls provided by the RI600PX as the task exception handling functions.

Table 19-6 Task Exception Handling Functions

Service Call	Function	Useful Range
def_tex	Define task exception handling routine	Task
ras_tex	Raise task exception	Task
iras_tex	Raise task exception	Non-task
dis_tex	Disable task exception	Task
ena_tex	Enable task exception	Task
sns_tex	Reference task exception disabled state	Task, Non-task
ref_tex	Reference task exception state	Task
iref_tex	Reference task exception state	Non-task

def_tex

Outline

Define task exception handling routine.

C format

```
ER def_tex (ID tskid, T_DTEX *pk_dtex );
```

Parameter(s)

I/O	Parameter		Description		
ı	ID t	skid;	ID number of the TSK_SELF: Value:	he task. Invoking task. ID number of the task.	
ı	T_DTEX *	pk_dtex;	NULL: Other than NU	Cancel the definition of task exception handling routine. JLL: Pointer to the packet containing the task exception handling routine definition information.	

[Task exception handling routine definition information packet : T DTEX]

```
typedef struct t_dtex {
   ATR texatr; /*Task exception handling routine attribute*/
   FP texrtn; /*Task exception handling routine start address*/
} T DTEX;
```

Explanation

This service call can be called from tasks that belong to Trusted Domain.

This service call defines a task exception handling routine for the task indicated by *tskid* according to the content of *pk_dtex*. If a task exception handling routine has already been defined for the task, this service call updates the definition contents.

When NULL is specified for *pk_dtex*, the definition of the task exception handling routine for the task is cancelled. At this time, the task pending exception code is cleared to 0, and the task exception handling is disabled.

- 1) Task ID (tskid)
 - Specify the task ID to define a task exception handling routine for *tskid*. Specifying *tskid* = TSK_SELF (= 0) means that the invoking task itself is specified.
- 2) Task exception handling routine attribute (*texatr*) Only TA HLNG can be specified for *texatr*.
 - TA HLNG (= 0x0000)
 - Only C-language is supported for task exception handling routine description language.
- 3) Task exception handling routine start address (*texrtn*) Specify the task exception handling routine start address for *texrtn*.



Macro	Value	Description	
E_OK	0	Normal completion.	
E_RSATR	-11	Reserved attribute - texatr != TA_HLNG	
E_PAR	-17	Parameter error pk_dtex != NULL and texrtn == NULL	
E_ID	-18	Invalid ID number. - tskid < 0 - tskid > VTMAX_TSK	
E_CTX	-25	Context error. - This service call was issued in the CPU locked state. - This service call was issued from non-task. - This service call was issued in the status "PSW.IPL > kernel interrupt mask level".	
E_MACV	-26	Memory access violation. - Stack pointer points out of user stack for invoking task. - pk_dtex != NULL and the operand-read access to the area indicated by pk_ctsk has not been permitted to the invoking task.	
E_OACV	-27 Object access violation The invoking task does not belong to trusted domain.		
E_NOEXS	-42	Non-existent object. - The task specified by <i>tskid</i> does not exist.	

ras_tex iras_tex

Outline

Raise task exception.

C format

```
ER     ras_tex ( ID tskid, TEXPTN rasptn );
ER     iras tex ( ID tskid, TEXPTN rasptn );
```

Parameter(s)

I/O	Parameter	Description
ı	ID tskid;	ID number of the task. TSK_SELF: Invoking task. Value: ID number of the task.
I	TEXPTN rasptn;	Task exception code to be requested.

Explanation

This service call requests task exception handling for the task indicated by *tskid*. The task pending exception code for the task is ORed with the value indicated by *rasptn*.

When the conditions for starting task exception handling routine are satisfied, the task exception handling routine is invoked. Please refer to "6.2.3 The starting conditions of task exception handling routines" for the conditions for starting task exception handling routine.

When a task exception handling routine is invoked, the task pending exception code is cleared to 0, and the task exception handling is disabled. The pending exception code before clear and extended information for the task are passed to the task exception handling routine.

At the return from a task exception handling routine, the task exception is enabled, and the task restarts execution from the point immediately before the start of the task exception handling routine.

When a task exception handling routine returns, the RI600PX saves context registers for the task to the user stack. If the user stack is overflow, system goes down.

It is necessary to release from CPU locked state by the end of a task exception handling routine when shifting to the CPU locked state in a task exception handling routine. If CPU is locked at the end of a task exception handling routine, system goes down.

The interrupt priority level (PSW.IPL) before and after the start of a task exception handling routine is not changed. And the interrupt priority level before and after the return from a task exception handling routine is not changed. When the interrupt priority level at the end of a task exception handling routine is higher than the kernel interrupt mask level, system goes down.

Macro	Value	Description	
E_OK	0	Normal completion.	



Macro	Value	Description	
E DAD	47	Parameter error.	
E_PAR	-17	- rasptn == 0	
		Invalid ID number.	
E_ID	-18	- tskid < 0	
	-10	- tskid > VTMAX_TSK	
		- When iras_tex was issued from a non-task, TSK_SELF was specified for <i>tskid</i> .	
	-25	Context error.	
		- This service call was issued in the CPU locked state.	
E CTX		- The iras_tex was issued from task.	
		- The ras_tex was issued from non-task.	
		- This service call was issued in the status "PSW.IPL > kernel interrupt mask level".	
E MACV	-26	Memory access violation. (only for ras_tex)	
E_MACV	-20	- Stack pointer points out of user stack for invoking task.	
		Object state error.	
E_OBJ	-41	- Specified task is neither in the WAITING state nor WAITING-SUSPENDED state.	
E NOEVO	-42	Non-existent object.	
E_NOEXS		- The task specified by <i>tskid</i> does not exist.	

dis_tex

Outline

Disable task exception.

C format

ER dis_tex (void);

Parameter(s)

None.

Explanation

This service call disables task exception handling for the invoking task.

Macro	Value	Description	
E_OK	0	Normal completion.	
E_CTX	-25	Context error. - This service call was issued from a non-task. - This service call was issued in the CPU locked state. - This service call was issued in the status "PSW.IPL > kernel interrupt mask level".	
E_OBJ	-41 Object state error. - A task exception handling routine is not defined for the invoking task.		

ena_tex

Outline

Enable task exception.

C format

ER ena_tex (void);

Parameter(s)

None.

Explanation

This service call enables task exception handling for the invoking task.

Macro	Value	Description	
E_OK	0	Normal completion.	
E_CTX	-25	Context error. - This service call was issued from a non-task. - This service call was issued in the CPU locked state. - This service call was issued in the status "PSW.IPL > kernel interrupt mask level".	
E_MACV	-26	Memory access violation. - Stack pointer points out of user stack for invoking task.	
E_OBJ	-41 Object state error. - A task exception handling routine is not defined for the invoking task.		

sns_tex

Outline

Reference task exception disabled state.

C format

BOOL sns_tex (void);

Parameter(s)

None.

Explanation

This service call returns TRUE if the task in the RUNNING state is in the task exception disabled state, and otherwise returns FALSE. Table 19-7 shows the details.

Table 19-7 Return value of sns_tex

Task in the RUNNING state	Task exception handling routine for the task in the RUNNING state	Task exception disabled state for the task in the RUNNING state	Return value	Note
	Defined	Enabled state	FALSE	
	Delined	Disabled state	TRUE	
Exist	Not defined	Disabled state	TRUE	When task exception handling routine is not defined, task exception handling is disabled.
Not exist	-	-	TRUE	

Macro	Value	Description	
TRUE	1	Normal completion (task exception disabled state).	
FALSE	0	Normal completion (task exception enabled state).	
E_CTX	-25	Context error. - This service call was issued in the status "PSW.IPL > kernel interrupt mask level".	

ref_tex
iref_tex

Outline

Reference task exception state.

C format

```
ER      ref_tex (ID tskid, T_RTEX *pk_rtex);
ER      iref_tex (ID tskid, T_RTEX *pk_rtex);
```

Parameter(s)

I/O	Parameter	Description
I	ID tskid;	ID number of the task. TSK_SELF: Invoking task. Value: ID number of the task.
0	T_RTEX *pk_rtex;	Pointer to the packet returning the task exception state.

[Task exception state packet: T_RTEX]

```
typedef struct t_rtex {
   STAT texstat; /*Task exception handling state*/
   UINT pndptn; /*Pending exception code*/
} T RTEX;
```

Explanation

Stores task exception state of the task specified by parameter *tskid* in the area specified by parameter *pk_rtex*.

- tskstat

Stores task exception handling state.

TTEX_ENA: Task exception enabled state
TTEX_DIS: Task exception disabled state

- pndptn

Stores the pending exception code.

Macro	Value	Description
E_OK 0		Normal completion.



Macro	Value	Description
E_PAR	-17	Parameter error.
L_I AIX		- pk_rtex == NULL
		Invalid ID number.
		- tskid < 0
E_ID	-18	- tskid > VTMAX_TSK
		 When this service call was issued from a non-task, TSK_SELF was specified for tskid.
	-25	Context error.
		- This service call was issued in the CPU locked state.
E_CTX		- This service call was issued in the status "PSW.IPL > kernel interrupt mask level".
		Note When the iref_tex is issued from task or the ref_tex is issued from non-task, the context error is not detected and normal operation of the system is not guaranteed.
		Memory access violation. (only for ref_tex)
E_MACV	-26	 The operand-write access to the area indicated by pk_rtex has not been permitted to the invoking task.
E NOEVS	-42	Non-existent object.
E_NOEXS		- The task specified by <i>tskid</i> does not exist.

19.2.4 Synchronization and communication functions (semaphores)

The following shows the service calls provided by the RI600PX as the synchronization and communication functions (semaphores).

Table 19-8 Synchronization and Communication Functions (Semaphores)

Service Call	Function	Useful Range
cre_sem	Create semaphore	Task
acre_sem	Create semaphore (automatic ID assignment)	Task
del_sem	Delete semaphore	Task
wai_sem	Acquire semaphore resource (waiting forever)	Task
pol_sem	Acquire semaphore resource (polling)	Task
ipol_sem	Acquire semaphore resource (polling)	Non-task
twai_sem	Acquire semaphore resource (with time-out)	Task
sig_sem	Release semaphore resource	Task
isig_sem	Release semaphore resource	Non-task
ref_sem	Reference semaphore state	Task
iref_sem	Reference semaphore state	Non-task

cre_sem acre_sem

Outline

Create semaphore.

C format

Parameter(s)

I/O	Parameter		Description
I	ID	semid;	ID number of the semaphore.
1	T_CSEM	*pk_csem;	Pointer to the packet containing the semaphore creation information.

[Semaphore creation information packet: T_CSEM]

Explanation

This service call can be called from tasks that belong to Trusted Domain.

The cre_sem creates a semaphore with semaphore ID indicated by semid according to the content of pk_csem . The acre_sem creates a semaphore according to the content of pk_csem , and returns the created semaphore ID.

1) Semaphore attribute (sematr)

The following are specified for sematr.

```
sematr := ( TA_TFIFO | TA_TPRI )
```

- TA TFIFO (= 0x0000)

Task wait queue is managed in FIFO order.

- TA_TPRI (= 0x0001)

Task wait queue is managed in task current priority order. Among tasks with the same priority, they are queued in FIFO order.

2) Initial semaphore count (isemcnt)

Specify initial semaphore count within the range from 0 to maxsem.

3) Maximum semaphore count (*maxsem*) Specify maximum semaphore count within the range from 1 to TMAX_MAXSEM (= 65535).



Macro	Value	Description
-	Positive value	Normal completion of acre_sem. (Created semaphore ID)
E_OK	0	Normal completion of cre_sem.
E_RSATR	-11	Reserved attribute
L_NOATK	-11	- Either of bits in <i>sematr</i> except bit0 is 1.
		Parameter error.
		- pk_csem == NULL
E_PAR	-17	- maxsem == 0
		- maxsem > TMAX_MAXSEM
		- maxsem < isemcnt
		Invalid ID number. (only for cre_sem)
E_ID	-18	- semid < 0
		- semid > VTMAX_SEM
	-25	Context error.
		- This service call was issued in the CPU locked state.
E_CTX		- This service call was issued from non-task.
		 This service call was issued in the status "PSW.IPL > kernel interrupt mask level".
		Memory access violation.
E_MACV	-26	- Stack pointer points out of user stack for invoking task.
		 The operand-read access to the area indicated by pk_csem has not been permitted to the invoking task.
F 040V	27	Object access violation.
E_OACV	-27	- The invoking task does not belong to trusted domain.
E_NOID	-34	No ID number available.(only for acre_sem)
	-41	Object state error. (only for cre_sem)
E_OBJ		- The semaphore specified by semid exists.

del_sem

Outline

Delete semaphore.

C format

ER del_sem (ID semid);

Parameter(s)

I/O	Parameter		Description
I	ID se	emid;	ID number of the semaphore.

Explanation

This service call can be called from tasks that belong to Trusted Domain.

This service call deletes the semaphore indicated by semid.

When there are waiting tasks for the target semaphore by using wai_sem or twai_sem, this service call cancels the WAIT-ING state of the tasks and returns E_DLT as a return value of the wai_sem or twai_sem.

Macro	Value	Description
E_OK	0	Normal completion.
E_ID	-18	Invalid ID number. - semid ≤ 0 - semid > VTMAX_SEM
E_CTX	-25	Context error. - This service call was issued in the CPU locked state. - This service call was issued from non-task. - This service call was issued in the status "PSW.IPL > kernel interrupt mask level".
E_MACV	-26	Memory access violation. - Stack pointer points out of user stack for invoking task.
E_OACV	-27	Object access violation. - The invoking task does not belong to trusted domain.
E_NOEXS	-42	Non-existent object. - The semaphore specified by <i>semid</i> does not exist.

wai_sem

Outline

Acquire semaphore resource (waiting forever).

C format

ER wai_sem (ID semid);

Parameter(s)

I/O	Parameter		Description
I	ID se	emid;	ID number of the semaphore.

Explanation

This service call acquires a resource from the semaphore specified by parameter *semid* (subtracts 1 from the semaphore counter).

If no resources are acquired from the target semaphore when this service call is issued (no available resources exist), this service call does not acquire resources but queues the invoking task to the target semaphore wait queue and moves it from the RUNNING state to the WAITING state (resource acquisition wait state).

The WAITING state for a semaphore resource is cancelled in the following cases.

WAITING State for a Semaphore Resource Cancel Operation	Return Value
The resource was released to the target semaphore as a result of issuing sig_sem.	E_OK
The resource was released to the target semaphore as a result of issuing isig_sem.	E_OK
Forced release from waiting (accept rel_wai while waiting).	E_RLWAI
Forced release from waiting (accept irel_wai while waiting).	E_RLWAI
Forced release from waiting (accept del_sem while waiting).	E_DLT

Note Invoking tasks are queued to the target semaphore wait queue in the order specified at creating the semaphore (FIFO order or current priority order).

Macro	Value	Description
E_OK	0	Normal completion.
E_ID	-18	Invalid ID number. - semid ≤ 0 - semid > VTMAX_SEM



Macro	Value	Description
E_CTX	-25	Context error. - This service call was issued from a non-task. - This service call was issued in the CPU locked state. - This service call was issued in the dispatching disabled state. - This service call was issued in the status "PSW.IPL > kernel interrupt mask level".
E_MACV	-26	Memory access violation. - Stack pointer points out of user stack for invoking task.
E_NOEXS	-42	Non-existent object. - The semaphore specified by <i>semid</i> does not exist.
E_RLWAI	-49	Forced release from the WAITING state Accept rel_wai/irel_wai while waiting.
E_DLT	-51	Waiting object deleted Accept del_sem while waiting.

pol_sem ipol_sem

Outline

Acquire semaphore resource (polling).

C format

```
ER     pol_sem (ID semid);
ER     isem_sem (ID semid);
```

Parameter(s)

I/O	Parameter	Description
I	ID semid;	ID number of the semaphore.

Explanation

This service call acquires a resource from the semaphore specified by parameter *semid* (subtracts 1 from the semaphore counter).

If a resource could not be acquired from the target semaphore (semaphore counter is set to 0) when this service call is issued, the counter manipulation processing is not performed but "E_TMOUT" is returned.

Macro	Value	Description
E_OK	0	Normal completion.
E_ID	-18	Invalid ID number. - semid ≤ 0 - semid > VTMAX_SEM
E_CTX	-25	Context error. - This service call was issued in the CPU locked state. - This service call was issued in the status "PSW.IPL > kernel interrupt mask level". Note When the ipol_sem is issued from task or the pol_sem is issued from non-task, the context error is not detected and normal operation of the system is not guaranteed.
E_NOEXS	-42	Non-existent object. - The semaphore specified by semid does not exist.
E_TMOUT	-50	Polling failure.



twai_sem

Outline

Acquire semaphore resource (with time-out).

C format

ER twai_sem (ID semid, TMO tmout);

Parameter(s)

I/O	Parameter	Description
I	ID semid;	ID number of the semaphore.
ı	TMO tmout;	Specified time-out (in millisecond). TMO_FEVR: Waiting forever. TMO_POL: Polling. Value: Specified time-out.

Explanation

This service call acquires a resource from the semaphore specified by parameter *semid* (subtracts 1 from the semaphore counter).

If no resources are acquired from the target semaphore when service call is issued this (no available resources exist), this service call does not acquire resources but queues the invoking task to the target semaphore wait queue and moves it from the RUNNING state to the WAITING state with time-out (resource acquisition wait state).

The WAITING state for a semaphore resource is cancelled in the following cases.

WAITING State for a Semaphore Resource Cancel Operation	Return Value
The resource was released to the target semaphore as a result of issuing sig_sem.	E_OK
The resource was released to the target semaphore as a result of issuing isig_sem.	E_OK
Forced release from waiting (accept rel_wai while waiting).	E_RLWAI
Forced release from waiting (accept irel_wai while waiting).	E_RLWAI
The time specified by tmout has elapsed.	E_TMOUT
Forced release from waiting (accept del_sem while waiting).	E_DLT

- Note 1 Invoking tasks are queued to the target semaphore wait queue in the order specified at creating the semaphore (FIFO order or current priority order).
- Note 2 TMO_FEVR is specified for wait time *tmout*, processing equivalent to wai_sem will be executed. When TMO_POL is specified, processing equivalent to pol_sem will be executed.



Macro	Value	Description	
E_OK	0	Normal completion.	
		Parameter error.	
E_PAR	-17	- tmout < -1	
		- tmout > (0x7FFFFFF - TIC_NUME) / TIC_DENO	
		Invalid ID number.	
E_ID	-18	- semid ≤ 0	
		- semid > VTMAX_SEM	
		Context error.	
		- This service call was issued from a non-task.	
E_CTX	-25	- This service call was issued in the CPU locked state.	
		This service call was issued in the dispatching disabled state.	
		- This service call was issued in the status "PSW.IPL > kernel interrupt mask level".	
E MACV	-26	Memory access violation.	
E_IVIACV		- Stack pointer points out of user stack for invoking task.	
E NOEXS	-42	Non-existent object.	
E_NOEX3		- The semaphore specified by semid does not exist.	
E RLWAI	-49	Forced release from the WAITING state.	
L_REWAI	-49	- Accept rel_wai/irel_wai while waiting.	
E_TMOUT	-50 Polling failure or specified time has elapsed.		
E DIT	-51	Waiting object deleted.	
E_DLT		- Accept del_sem while waiting.	

sig_sem isig_sem

Outline

Release semaphore resource.

C format

```
ER sig_sem (ID semid);
ER isig sem (ID semid);
```

Parameter(s)

I/O	Parameter	Description
Ι	ID semid;	ID number of the semaphore.

Explanation

These service calls releases the resource to the semaphore specified by parameter *semid* (adds 1 to the semaphore counter).

If a task is queued in the wait queue of the target semaphore when this service call is issued, the counter manipulation processing is not performed but the resource is passed to the relevant task (first task of wait queue).

As a result, the relevant task is unlinked from the wait queue and is moved from the WAITING state (WAITING state for a semaphore resource) to the READY state, or from the WAITING-SUSPENDED state to the SUSPENDED state.

Note

With the RI600PX, the maximum possible number of semaphore resources is defined at semaphore creation. If the number of resources exceeds the maximum resource count, this service call therefore does not release the acquired resources (addition to the semaphore counter value) but returns E QOVR.

Macro	Value	Description	
E_OK	0	Normal completion.	
E_ID	-18	Invalid ID number. - semid ≤ 0 - semid > VTMAX_SEM	
E_CTX	-25	Context error. - This service call was issued in the CPU locked state. - The isig_sem was issued from task. - The sig_sem was issued from non-task. - This service call was issued in the status "PSW.IPL > kernel interrupt mask level".	



Macro	Value Description	
E_MACV	-26	Memory access violation. (only for sig_sem) - Stack pointer points out of user stack for invoking task.
E_NOEXS	-42	Non-existent object. - The semaphore specified by <i>semid</i> does not exist.
E_QOVR	-43	Queuing overflow. - Resource count exceeded the maximum resource count.

ref_sem iref sem

Outline

Reference semaphore state.

C format

```
ER     ref_sem (ID semid, T_RSEM *pk_rsem);
ER     iref_sem (ID semid, T_RSEM *pk_rsem);
```

Parameter(s)

I/O	Parameter		Description
I	ID	semid;	ID number of the semaphore.
0	T_RSEM	*pk_rsem;	Pointer to the packet returning the semaphore state.

[Semaphore state packet: T_RSEM]

```
typedef struct t_rsem {
    ID wtskid; /*Existence of waiting task*/
    UINT semcnt; /*Current resource count*/
} T RSEM;
```

Explanation

Stores semaphore state packet (ID number of the task at the head of the wait queue, current resource count, etc.) of the semaphore specified by parameter *semid* in the area specified by parameter *pk_rsem*.

- wtskid

Stores whether a task is queued to the semaphore wait queue.

TSK_NONE: No applicable task

Value: ID number of the task at the head of the wait queue

- semcnt

Stores the current resource count.

Macro	Value	Description	
E_OK	0	Normal completion.	
E_PAR	-17	Parameter error pk_rsem == NULL	



Macro	Value	Description	
		Invalid ID number.	
E_ID	-18	- semid <u><</u> 0	
		- semid > VTMAX_SEM	
		Context error.	
	-25	- This service call was issued in the CPU locked state.	
E_CTX		- This service call was issued in the status "PSW.IPL > kernel interrupt mask level".	
		Note When the iref_sem is issued from task or the ref_sem is issued from non-task, the context error is not detected and normal operation of the system is not guaranteed.	
	-26	Memory access violation. (only for ref_sem)	
E_MACV		 The operand-write access to the area indicated by pk_rsem has not been permitted to the invoking task. 	
E NOEVS	-42	Non-existent object.	
E_NOEXS		- The semaphore specified by semid does not exist.	

19.2.5 Synchronization and communication functions (eventflags)

The following shows the service calls provided by the RI600PX as the synchronization and communication functions (eventflags).

Table 19-9 Synchronization and Communication Functions (Eventflags)

Service Call	Function	Useful Range
cre_flg	Create eventflag	Task
acre_flg	Create eventflag (automatic ID assignment)	Task
del_flg	Delete eventflag	Task
set_flg	Set eventflag	Task
iset_flg	Set eventflag	Non-task
clr_flg	Clear eventflag	Task
iclr_flg	Clear eventflag	Non-task
wai_flg	Wait for eventflag (waiting forever)	Task
pol_flg	Wait for eventflag (polling)	Task
ipol_flg	Wait for eventflag (polling)	Non-task
twai_flg	Wait for eventflag (with time-out)	Task
ref_flg	Reference eventflag state	Task
iref_flg	Reference eventflag state	Non-task

cre_flg acre_flg

Outline

Create eventflag.

C format

```
ER cre_flg (ID flgid, T_CFLG *pk_cflg );
ER_ID acre_flg ( T_CFLG *pk_cflg );
```

Parameter(s)

I/O	Parameter		Description
I	ID	flgid;	ID number of the eventflag.
1	T_CFLG	*pk_cflg;	Pointer to the packet containing the eventflag creation information.

[Eventflag creation information packet : T_CFLG]

```
typedef struct t_cflg {
    ATR flgatr; /*Eventflag attribute*/
    FLGPTN iflgptn; /*Initial bit pattern*/
} T CFLG;
```

Explanation

This service call can be called from tasks that belong to Trusted Domain.

The cre_flg creates a eventflag with eventflag ID indicated by flgid according to the content of pk_cflg . The acre_flg creates a eventflag according to the content of pk_cflg , and returns the created eventflag ID.

1) Eventflag attribute (flgatr)

The following are specified for flgatr.

```
flgatr := ( ( TA_TFIFO || TA_TPRI ) | ( TA_WSGL || TA_WMUL ) | [TA_CLR] )
```

- TA TFIFO (= 0x0000)

Task wait queue is managed in FIFO order.

- TA_TPRI (= 0x0001)

Task wait queue is managed in task current priority order. Among tasks with the same priority, they are queued in FIFO order.

When TA_CLR attribute is not specified, even if there is the TA_TPRI attribute specified, the queue is managed in the same way as for the TA_TFIFO attribute. This behavior falls outside μ ITRON4.0 specification.

 $- TA_WSGL (= 0x0000)$

Does not permit multiple tasks to wait for the eventflag.

- TA WMUL (= 0x0002)

Permit multiple tasks to wait for the eventflag.



- TA_CLR (= 0x0004)
 All the bits of the eventflag are cleared when wai_flg, pol_flg, ipol_flg or twai_flg ends normally.
- 2) Initial bit pattern (*iflgptn*)
 Specify initial eventflag bit pattern.

Macro	Value	Description	
-	Positive value	Normal completion of acre_flg. (Created eventflag ID)	
E_OK	0	Normal completion of cre_flg.	
E RSATR	-11	Reserved attribute	
L_NOATK	-11	- Either of bits in <i>flgatr</i> except bit0, bit1 and bit2 is 1.	
E PAR	-17	Parameter error.	
	17	- pk_cflg == NULL	
		Invalid ID number. (only for cre_flg)	
E_ID	-18	- flgid < 0	
		- flgid > VTMAX_FLG	
		Context error.	
		- This service call was issued in the CPU locked state.	
E_CTX	-25	- This service call was issued from non-task.	
		- This service call was issued in the status "PSW.IPL > kernel interrupt mask level".	
		Memory access violation.	
E MACV	-26	- Stack pointer points out of user stack for invoking task.	
		 The operand-read access to the area indicated by pk_cflg has not been permitted to the invoking task. 	
E OACV	-27	Object access violation.	
E_OACV	-21	- The invoking task does not belong to trusted domain.	
E_NOID	-34	No ID number available.(only for acre_flg)	
E_OBJ	-41	Object state error. (only for cre_flg)	
E_OBJ	-41	- The eventflag specified by <i>flgid</i> exists.	

del_flg

Outline

Delete eventflag.

C format

ER del_flg (ID flgid);

Parameter(s)

I/O	Parameter		Description
I	ID	flgid;	ID number of the eventflag.

Explanation

This service call can be called from tasks that belong to Trusted Domain.

This service call deletes the eventflag indicated by flgid.

When there are waiting tasks for the target eventflag by using wai_flg or twai_flg, this service call cancels the WAITING state of the tasks and returns E_DLT as a return value of the wai_flg or twai_flg.

Macro	Value	Description
E_OK	0	Normal completion.
E_ID	-18	Invalid ID number. - flgid ≤ 0 - flgid > VTMAX_FLG
E_CTX	-25	Context error. - This service call was issued in the CPU locked state. - This service call was issued from non-task. - This service call was issued in the status "PSW.IPL > kernel interrupt mask level".
E_MACV	-26	Memory access violation. - Stack pointer points out of user stack for invoking task.
E_OACV	-27	Object access violation. - The invoking task does not belong to trusted domain.
E_NOEXS	-42	Non-existent object. - The eventflag specified by <i>flgid</i> does not exist.

set_flg iset_flg

Outline

Set eventflag.

C format

```
ER     set_flg (ID flgid, FLGPTN setptn);
ER     iset flg (ID flgid, FLGPTN setptn);
```

Parameter(s)

I/O	Parameter		Description
I	ID	flgid;	ID number of the eventflag.
I	FLGPTN	setptn;	Bit pattern to set.

Explanation

These service calls set the result of ORing the bit pattern of the eventflag specified by parameter *flgid* and the bit pattern specified by parameter *setptn* as the bit pattern of the target eventflag.

After that, these service calls evaluate whether the wait condition of the tasks in the wait queue is satisfied. This evaluation is done in order of the wait queue. If the wait condition is satisfied, the relevant task is unlinked from the wait queue at the same time as bit pattern setting processing. As a result, the relevant task is moved from the WAITING state (WAITING state for an eventflag) to the READY state, or from the WAITING-SUSPENDED state to the SUSPENDED state. At this time, the bit pattern of the target event flag is cleared to 0 and this service call finishes processing if the TA_CLR attribute is specified for the target eventflag.

Macro	Value	Description	
E_OK	0	Normal completion.	
E_ID	-18	Invalid ID number. - flgid ≤ 0 - flgid > VTMAX_FLG	
E_CTX	-25	Context error. - This service call was issued in the CPU locked state. - The iset_flg was issued from task. - The set_flg was issued from non-task. - This service call was issued in the status "PSW.IPL > kernel interrupt mask level".	

Macro	Value	Description
E_MACV	-26	Memory access violation. (only for set_flg) - Stack pointer points out of user stack for invoking task.
E_NOEXS	-42	Non-existent object. - The eventflag specified by <i>flgid</i> does not exist.

clr_flg iclr_flg

Outline

Clear eventflag.

C format

```
ER clr_flg (ID flgid, FLGPTN clrptn);
ER iclr_flg (ID flgid, FLGPTN clrptn);
```

Parameter(s)

I/O	Parameter	Description
I	ID flgid;	ID number of the eventflag.
I	FLGPTN clrptn;	Bit pattern to clear.

Explanation

This service call sets the result of ANDing the bit pattern set to the eventflag specified by parameter *flgid* and the bit pattern specified by parameter *clrptn* as the bit pattern of the target eventflag.

Macro	Value	Description
E_OK	0	Normal completion.
E_ID	-18	Invalid ID number. - flgid ≤ 0 - flgid > VTMAX_FLG
E_CTX	-25	Context error. - This service call was issued in the CPU locked state. - This service call was issued in the status "PSW.IPL > kernel interrupt mask level". Note When the iclr_flg is issued from task or the clr_flg is issued from non-task, the context error is not detected and normal operation of the system is not guaranteed.
E_NOEXS	-42	Non-existent object. - The eventflag specified by <i>flgid</i> does not exist.

wai_flg

Outline

Wait for eventflag (waiting forever).

C format

```
ER wai_flg (ID flgid, FLGPTN waiptn, MODE wfmode, FLGPTN *p_flgptn);
```

Parameter(s)

I/O	Parameter	Description
I	ID flgid;	ID number of the eventflag.
I	FLGPTN waiptn;	Wait bit pattern.
ı	MODE wfmode;	Wait mode. TWF_ANDW: AND waiting condition. TWF_ORW: OR waiting condition.
0	FLGPTN *p_flgptn;	Bit pattern causing a task to be released from waiting.

Explanation

This service call checks whether the bit pattern specified by parameter waiptn and the bit pattern that satisfies the required condition specified by parameter wfmode are set to the eventflag specified by parameter flgid.

If a bit pattern that satisfies the required condition has been set for the target eventflag, the bit pattern of the target eventflag is stored in the area specified by parameter p_flgptn.

If the bit pattern of the target eventflag does not satisfy the required condition when this service call is issued, the invoking task is queued to the target eventflag wait queue.

As a result, the invoking task is unlinked from the ready queue and is moved from the RUNNING state to the WAITING state (WAITING state for an eventflag).

The WAITING state for an eventflag is cancelled in the following cases.

WAITING State for an Eventflag Cancel Operation	Return Value
A bit pattern that satisfies the required condition was set to the target eventflag as a result of issuing set_flg.	E_OK
A bit pattern that satisfies the required condition was set to the target eventflag as a result of issuing iset_flg.	E_OK
Forced release from waiting (accept rel_wai while waiting).	E_RLWAI
Forced release from waiting (accept irel_wai while waiting).	E_RLWAI
Forced release from waiting (accept del_flg while waiting).	E_DLT

The following shows the specification format of required condition *wfmode*.

wfmode == TWF_ANDW
 Checks whether all of the bits to which 1 is set by parameter waiptn are set as the target eventflag.



- wfmode == TWF_ORW
 Checks which bit, among bits to which 1 is set by parameter waiptn, is set as the target eventflag.

Note 1 With the RI600PX, whether to enable queuing of multiple tasks to the event flag wait queue is defined at eventflag creation. If this service call is issued for the event flag (TA_WSGL attribute) to which a wait task is queued, therefore, "E_ILUSE" is returned regardless of whether the required condition is immediately satisfied.

TA_WSGL: Only one task is allowed to be in the WAITING state for the eventflag.

TA_WMUL: Multiple tasks are allowed to be in the WAITING state for the eventflag.

Note 2 Invoking tasks are queued to the target event flag (TA_WMUL attribute) wait queue in the order specified at creating the eventflag (FIFO order or current priority order).

However, when the TA_CLR attribute is not specified, the wait queue is managed in the FIFO order even if the priority order is specified. This behavior falls outside µITRON4.0 specification.

Note 3 The RI600PX performs bit pattern clear processing (0 setting) when the required condition of the target eventflag (TA CLR attribute) is satisfied.

Macro	Value	Description
E_OK	0	Normal completion.
E_PAR	-17	Parameter error. - waiptn == 0 - wfmode is invalid. - p_flgptn == NULL
E_ID	-18	Invalid ID number. - flgid ≤ 0 - flgid > VTMAX_FLG
E_CTX	-25	Context error. - This service call was issued from a non-task. - This service call was issued in the CPU locked state. - This service call was issued in the dispatching disabled state. - This service call was issued in the status "PSW.IPL > kernel interrupt mask level".
E_MACV	-26	Memory access violation. Stack pointer points out of user stack for invoking task. The operand-write access to the area indicated by <i>p_flgptn</i> has not been permitted to the invoking task.
E_ILUSE	-28	Illegal use of service call. - There is already a task waiting for an eventflag with the TA_WSGL attribute.
E_NOEXS	-42	Non-existent object. - The eventflag specified by <i>flgid</i> does not exist.
E_RLWAI	-49	Forced release from the WAITING state Accept rel_wai/irel_wai while waiting.
E_DLT	-51	Waiting object deleted Accept del_flg while waiting.

pol_flg ipol_flg

Outline

Wait for eventflag (polling).

C format

```
ER pol_flg (ID flgid, FLGPTN waiptn, MODE wfmode, FLGPTN *p_flgptn);
ER ipol flg (ID flgid, FLGPTN waiptn, MODE wfmode, FLGPTN *p flgptn);
```

Parameter(s)

I/O	Parameter	Description
I	ID flgid;	ID number of the eventflag.
I	FLGPTN waiptn;	Wait bit pattern.
ı	MODE wfmode;	Wait mode. TWF_ANDW: AND waiting condition. TWF_ORW: OR waiting condition.
0	FLGPTN *p_flgptn;	Bit pattern causing a task to be released from waiting.

Explanation

This service call checks whether the bit pattern specified by parameter *waiptn* and the bit pattern that satisfies the required condition specified by parameter *wfmode* are set to the eventflag specified by parameter *flgid*.

If the bit pattern that satisfies the required condition has been set to the target eventflag, the bit pattern of the target eventflag is stored in the area specified by parameter *p_flgptn*.

If the bit pattern of the target eventflag does not satisfy the required condition when this service call is issued, "E_TMOUT" is returned.

The following shows the specification format of required condition wfmode.

- wfmode == TWF_ANDW
 Checks whether all of the bits to which 1 is set by parameter waiptn are set as the target eventflag.
- wfmode == TWF_ORW
 Checks which bit, among bits to which 1 is set by parameter waiptn, is set as the target eventflag.
- Note 1 With the RI600PX, whether to enable queuing of multiple tasks to the event flag wait queue is defined during configuration. If this service call is issued for the event flag (TA_WSGL attribute) to which a wait task is queued, therefore, "E_ILUSE" is returned regardless of whether the required condition is immediately satisfied.

TA_WSGL: Only one task is allowed to be in the WAITING state for the eventflag.

TA_WMUL: Multiple tasks are allowed to be in the WAITING state for the eventflag.

Note 2 The RI600PX performs bit pattern clear processing (0 setting) when the required condition of the target eventflag (TA CLR attribute) is satisfied.



Macro	Value	Description
E_OK	0	Normal completion.
		Parameter error.
E PAR	-17	- waiptn == 0
		- wfmode is invalid.
		- p_flgptn == NULL
		Invalid ID number.
E_ID	-18	- flgid ≤ 0
		- flgid > VTMAX_FLG
		Context error.
		- This service call was issued in the CPU locked state.
E_CTX	-25	- This service call was issued in the status "PSW.IPL > kernel interrupt mask level".
		Note When the ipol_flg is issued from task or the pol_flg is issued from non-task, the context error is not detected and normal operation of the system is not guaranteed.
	-26	Memory access violation. (only for pol_flg)
E_MACV		 The operand-write access to the area indicated by p_flgptn has not been permitted to the invoking task.
г шиег	20	Illegal use of service call.
E_ILUSE	-28	There is already a task waiting for an eventflag with the TA_WSGL attribute.
E NOEXS	-42	Non-existent object.
L_NOEAS	-4 ∠	- The eventflag specified by <i>flgid</i> does not exist.
E_TMOUT	-50	Polling failure

twai_flg

Outline

Wait for eventflag (with time-out).

C format

ER twai_flg (ID flgid, FLGPTN waiptn, MODE wfmode, FLGPTN *p_flgptn, TMO tmout);

Parameter(s)

I/O	Parameter		Description
I	ID	flgid;	ID number of the eventflag.
I	FLGPTN	waiptn;	Wait bit pattern.
I	MODE	wfmode;	Wait mode. TWF_ANDW: AND waiting condition. TWF_ORW: OR waiting condition.
0	FLGPTN	*p_flgptn;	Bit pattern causing a task to be released from waiting.
I	TMO	tmout;	Specified time-out (in millisecond). TMO_FEVR: Waiting forever. TMO_POL: Polling. Value: Specified time-out.

Explanation

This service call checks whether the bit pattern specified by parameter *waiptn* and the bit pattern that satisfies the required condition specified by parameter *wfmode* are set to the eventflag specified by parameter *flgid*.

If a bit pattern that satisfies the required condition has been set for the target eventflag, the bit pattern of the target eventflag is stored in the area specified by parameter p_flgptn .

If the bit pattern of the target eventflag does not satisfy the required condition when this service call is issued, the invoking task is queued to the target eventflag wait queue.

As a result, the invoking task is unlinked from the ready queue and is moved from the RUNNING state to the WAITING state (WAITING state for an eventflag).

The WAITING state for an eventflag is cancelled in the following cases.

WAITING State for an Eventflag Cancel Operation	Return Value
A bit pattern that satisfies the required condition was set to the target eventflag as a result of issuing set_flg.	E_OK
A bit pattern that satisfies the required condition was set to the target eventflag as a result of issuing iset_flg.	E_OK
Forced release from waiting (accept rel_wai while waiting).	E_RLWAI
Forced release from waiting (accept irel_wai while waiting).	E_RLWAI
The time specified by <i>tmout</i> has elapsed.	E_TMOUT



WAITING State for an Eventflag Cancel Operation	Return Value
Forced release from waiting (accept del_flg while waiting).	E_DLT

The following shows the specification format of required condition wfmode.

- wfmode == TWF_ANDW
 Checks whether all of the bits to which 1 is set by parameter waiptn are set as the target eventflag.
- wfmode == TWF_ORW
 Checks which bit, among bits to which 1 is set by parameter waiptn, is set as the target eventflag.
- Note 1 With the RI600PX, whether to enable queuing of multiple tasks to the event flag wait queue is defined at eventflag creation. If this service call is issued for the event flag (TA_WSGL attribute) to which a wait task is queued, therefore, "E_ILUSE" is returned regardless of whether the required condition is immediately satisfied.

TA_WSGL: Only one task is allowed to be in the WAITING state for the eventflag.

TA_WMUL: Multiple tasks are allowed to be in the WAITING state for the eventflag.

- Note 2 Invoking tasks are queued to the target event flag (TA_WMUL attribute) wait queue in the order specified at creating the eventflag (FIFO order or current priority order).

 However, when the TA_CLR attribute is not specified, the wait queue is managed in the FIFO order even if the priority order is specified. This behavior falls outside µITRON4.0 specification.
- Note 3 The RI600PX performs bit pattern clear processing (0 setting) when the required condition of the target eventflag (TA_CLR attribute) is satisfied.
- Note 4 TMO_FEVR is specified for wait time *tmout*, processing equivalent to wai_flg will be executed. When TMO_POL is specified, processing equivalent to pol_flg will be executed.

Macro	Value	Description	
E_OK	0	Normal completion.	
E_PAR	-17	Parameter error. - waiptn == 0 - wfmode is invalid. - p_flgptn == NULL - tmout < -1 - tmout > (0x7FFFFFFF - TIC_NUME) / TIC_DENO	
E_ID	-18	Invalid ID number. - flgid ≤ 0 - flgid > VTMAX_FLG	
E_CTX	-25	Context error. - This service call was issued from a non-task. - This service call was issued in the CPU locked state. - This service call was issued in the dispatching disabled state. - This service call was issued in the status "PSW.IPL > kernel interrupt mask level".	

Macro	Value	Description
E_MACV	-26	Memory access violation. Stack pointer points out of user stack for invoking task. The operand-write access to the area indicated by <i>p_flgptn</i> has not been permitted to the invoking task.
E_ILUSE	-28	Illegal use of service call. - There is already a task waiting for an eventflag with the TA_WSGL attribute.
E_NOEXS	-42	Non-existent object. - The eventflag specified by <i>flgid</i> does not exist.
E_RLWAI	-49	Forced release from the WAITING state. - Accept rel_wai/irel_wai while waiting.
E_TMOUT	-50	Polling failure or specified time has elapsed.
E_DLT	-51	Waiting object deleted Accept del_flg while waiting.

ref_flg iref_flg

Outline

Reference eventflag state.

C format

```
ER ref_flg (ID flgid, T_RFLG *pk_rflg);
ER iref_flg (ID flgid, T_RFLG *pk_rflg);
```

Parameter(s)

I/O	Parameter	Description
I	ID flgid;	ID number of the eventflag.
0	T_RFLG *pk_rflg;	Pointer to the packet returning the eventflag state.

[Eventflag state packet: T_RFLG]

```
typedef struct t_rflg {
    ID wtskid; /*Existence of waiting task*/
    FLGPTN flgptn; /*Current bit pattern*/
} T_RFLG;
```

Explanation

Stores eventflag state packet (ID number of the task at the head of the wait queue, current bit pattern, etc.) of the eventflag specified by parameter *flgid* in the area specified by parameter *pk_rflg*.

- wtskid

Stores whether a task is queued to the event flag wait queue.

TSK NONE: No applicable task

Value: ID number of the task at the head of the wait queue

- flgptn

Stores the current bit pattern.

Macro	Value	Description	
E_OK	0	Normal completion.	
E_PAR	-17	Parameter error pk_rflg == NULL	



Macro	Value	Description	
		Invalid ID number.	
E_ID	-18	- flgid ≤ 0	
		- flgid > VTMAX_FLG	
		Context error.	
	-25	- This service call was issued in the CPU locked state.	
E_CTX		- This service call was issued in the status "PSW.IPL > kernel interrupt mask level".	
		Note When the iref_flg is issued from task or the ref_flg is issued from non-task, the context error is not detected and normal operation of the system is not guaranteed.	
	-26	Memory access violation. (only for ref_flg)	
E_MACV		 The operand-write access to the area indicated by pk_rflg has not been permitted to the invoking task. 	
E NOEVS	-42	Non-existent object.	
E_NOEXS		- The eventflag specified by <i>flgid</i> does not exist.	

19.2.6 Synchronization and communication functions (data queues)

The following shows the service calls provided by the RI600PX as the synchronization and communication functions (data queues).

Table 19-10 Synchronization and Communication Functions (Data Queues)

Service Call	Function	Useful Range
cre_dtq	Create data queue	Task
acre_dtq	Create data queue (automatic ID assignment)	Task
del_dtq	Delete data queue	Task
snd_dtq	Send to data queue (waiting forever)	Task
psnd_dtq	Send to data queue (polling)	Task
ipsnd_dtq	Send to data queue (polling)	Non-task
tsnd_dtq	Send to data queue (with time-out)	Task
fsnd_dtq	Forced send to data queue	Task
ifsnd_dtq	Forced send to data queue	Non-task
rcv_dtq	Receive from data queue (waiting forever)	Task
prcv_dtq	Receive from data queue (polling)	Task
iprcv_dtq	Receive from data queue (polling)	Non-task
trcv_dtq	Receive from data queue (with time-out)	Task
ref_dtq	Reference data queue state	Task
iref_dtq	Reference data queue state	Non-task

cre_dtq acre_dtq

Outline

Create data queue.

C format

```
ER cre_dtq (ID dtqid, T_CDTQ *pk\_cdtq); ER ID acre dtq ( T CDTQ *pk cdtq);
```

Parameter(s)

I/O	Param	neter	Description
I	ID dtqi	d;	ID number of the data queue.
1	T_CDTQ *pk_	cdtq;	Pointer to the packet containing the data queue creation information.

[Data queue creation information packet : T_CDTQ]

```
typedef struct t_cdtq {
    ATR    dtqatr; /*Data queue attribute*/
    UINT    dtqcnt; /*Capacity of the data queue area (the number of data elements)*/
    VP    dtq; /*Start address of the data queue area*/
} T CDTQ;
```

Explanation

This service call can be called from tasks that belong to Trusted Domain.

The cre_dtq creates a data queue with data queue ID indicated by *dtqid* according to the content of *pk_cdtq*. The acre_dtq creates a data queue according to the content of *pk_cdtq*, and returns the created data queue ID.

1) Data queue attribute (dtqatr)

The following are specified for dtqatr.

```
dtqatr := ( TA_TFIFO || TA_TPRI )
```

- TA TFIFO (= 0x0000)

Task wait queue for sending is managed in FIFO order.

- TA TPRI (= 0x0001)

Task wait queue for sending is managed in task current priority order. Among tasks with the same priority, they are queued in FIFO order.

Note Task wait queue for receiving is managed in FIFO order.

2) Capacity of the data queue area (*dtqcnt*), Start address of the data queue area (*dtq*)

The application acquires TSZ_DTQ(*dtqcnt*) bytes of data queue area and specifies the start address for *dtq*.

It is also possible to specify 0 as *dtqcnt*. In this case, since data cannot be stored in the data queue, the data sending task or data receiving task that has performed its operation first will enter the WAITING state. The WAITING



state of that task is canceled when the task of another side has performed its operation. Thus, data sending tasks and data receiving tasks are completely synchronized. Note, *dtq* is disregarded when *dtqcnt* is 0.

- Note 1 For details of TSZ_DTQ macro, refer to "18.3.2 Macros for Data Queue".
- Note 2 The RI600PX is not concerned of anything of the access permission to the data queue area. Usually, the data queue area should be generated to the area other than memory objects and user stacks. When the data queue area is generated in the memory object, a task with the operand-write access permission to the memory object might rewrite data queue area by mistake.
- Note 3 The μ ITRON4.0 specification defines the function that the kernel allocates data queue area when NULL is specified for dtq. But RI600PX does not support this function.

Macro	Value	Description	
-	Positive value	Normal completion of acre_dtq. (Created data queue ID)	
E_OK	0	Normal completion of cre_dtq.	
E_RSATR	-11	Reserved attribute - Either of bits in <i>dtqatr</i> except bit0 is 1.	
E_PAR	-17	Parameter error. - pk_cdtq == NULL - dtqcnt > 65535 - dtqcnt != 0 and dtq + TSZ_DTQ(dtqcnt) > 0x100000000	
E_ID	-18	Invalid ID number. (only for cre_dtq) - dtqid < 0 - dtqid > VTMAX_DTQ	
E_CTX	-25	Context error. - This service call was issued in the CPU locked state. - This service call was issued from non-task. - This service call was issued in the status "PSW.IPL > kernel interrupt mask level".	
E_MACV	-26	Memory access violation. Stack pointer points out of user stack for invoking task. The operand-read access to the area indicated by pk_cdtq has not been permitted to the invoking task.	
E_OACV	-27	Object access violation. - The invoking task does not belong to trusted domain.	
E_NOMEM	-33	Insufficient memory. - dtqcnt != 0 and dtq == NULL	
E_NOID	-34	No ID number available.(only for acre_dtq)	
E_OBJ	-41	Object state error. (only for cre_dtq) - The data queue specified by dtqid exists.	

del_dtq

Outline

Delete data queue.

C format

ER del_dtq (ID dtqid);

Parameter(s)

I/O	Parameter	Description
I	ID dtqid;	ID number of the data queue.

Explanation

This service call can be called from tasks that belong to Trusted Domain.

This service call deletes the data queue indicated by dtqid.

When there are waiting tasks for the target data queue by using snd_dtq, tsnd_dtq, rcv_dtq or trcv_dtq, this service call cancels the WAITING state of the tasks and returns E_DLT as a return value of the snd_dtq, tsnd_dtq, rcv_dtq or trcv_dtq.

Macro	Value	Description
E_OK	0	Normal completion.
E_ID	-18	Invalid ID number. - dtqid ≤ 0 - dtqid > VTMAX_DTQ
E_CTX	-25	Context error. - This service call was issued in the CPU locked state. - This service call was issued from non-task. - This service call was issued in the status "PSW.IPL > kernel interrupt mask level".
E_MACV	-26	Memory access violation. - Stack pointer points out of user stack for invoking task.
E_OACV	-27	Object access violation. - The invoking task does not belong to trusted domain.
E_NOEXS	-42 Non-existent object. - The data queue specified by <i>dtqid</i> does not exist.	

snd_dtq

Outline

Send to data queue (waiting forever).

C format

ER snd_dtq (ID dtqid, VP_INT data);

Parameter(s)

I/O		Parameter	Description
I	ID	dtqid;	ID number of the data queue.
I	VP_INT	data;	Data element to be sent to the data queue.

Explanation

This service call processes as follows according to the situation of the data queue specified by the parameter dtqid.

- There is a task in the reception wait queue.
 - This service call transfers the data specified by parameter *data* to the task in the top of the reception wait queue. As a result, the task is unlinked from the reception wait queue and moves from the WAITING state (data reception wait state) to the READY state, or from the WAITING-SUSPENDED state to the SUSPENDED state.
- There is no task neither in the reception wait queue and transmission wait queue and there is available space in the data queue.
 - This service call stores the data specified by parameter data to the data queue.
- There is no task neither in the reception wait queue and transmission wait queue and there is no available space in the data queue, or there is a task in the transmission wait queue.
 - This service call queues the invoking task to the transmission wait queue of the target data queue and moves it from the RUNNING state to the WAITING state (data transmission wait state).
 - The sending WAITING state for a data queue is cancelled in the following cases.

Sending WAITING State for a Data Queue Cancel Operation	Return Value
Available space was secured in the data queue area as a result of issuing rcv_dtq.	E_OK
Available space was secured in the data queue area as a result of issuing prcv_dtq.	E_OK
Available space was secured in the data queue area as a result of issuing iprcv_dtq.	E_OK
Available space was secured in the data queue area as a result of issuing trcv_dtq.	E_OK
Forced release from waiting (accept rel_wai while waiting).	E_RLWAI
Forced release from waiting (accept irel_wai while waiting).	E_RLWAI
The data queue is reset as a result of issuingissuing vrst_dtq.	EV_RST
Forced release from waiting (accept del_dtq while waiting).	E_DLT

Note 1 Data is written to the data queue area in the order of the data transmission request.



Note 2 Invoking tasks are queued to the transmission wait queue of the target data queue in the order specified at creating the data queue (FIFO order or current priority order).

Macro	Value	Description
E_OK	0	Normal completion.
E_ID	-18	Invalid ID number. - dtqid ≤ 0 - dtqid > VTMAX_DTQ
E_CTX	-25	Context error. - This service call was issued from a non-task. - This service call was issued in the CPU locked state. - This service call was issued in the dispatching disabled state. - This service call was issued in the status "PSW.IPL > kernel interrupt mask level".
E_MACV	-26	Memory access violation. - Stack pointer points out of user stack for invoking task.
E_NOEXS	-42	Non-existent object. - The data queue specified by dtqid does not exist.
E_RLWAI	-49	Forced release from the WAITING state Accept rel_wai/irel_wai while waiting.
E_DLT	-51	Waiting object deleted Accept del_dtq while waiting.
EV_RST	-127	Released from WAITING state by the object reset (vrst_dtq)

psnd_dtq ipsnd_dtq

Outline

Send to data queue (polling).

C format

```
ER      psnd_dtq (ID dtqid, VP_INT data);
ER      ipsnd_dtq (ID dtqid, VP_INT data);
```

Parameter(s)

I/O		Parameter	Description
I	ID	dtqid;	ID number of the data queue.
I	VP_INT	data;	Data element to be sent to the data queue.

Explanation

These service calls process as follows according to the situation of the data queue specified by the parameter dtqid.

- There is a task in the reception wait queue.
 - These service calls transfer the data specified by parameter *data* to the task in the top of the reception wait queue. As a result, the task is unlinked from the reception wait queue and moves from the WAITING state (data reception wait state) to the READY state, or from the WAITING-SUSPENDED state to the SUSPENDED state.
- There is no task neither in the reception wait queue and transmission wait queue and there is available space in the data queue.
 - These service calls store the data specified by parameter data to the data queue.
- There is no task neither in the reception wait queue and transmission wait queue and there is no available space in the data queue, or there is a task in the transmission wait queue.

 These service calls return "E TMOUT".

Note Data is written to the data queue area of the target data queue in the order of the data transmission request.

Macro	Value	Description	
E_OK	0	Normal completion.	
E_ID	-18	Invalid ID number. - dtqid ≤ 0 - dtqid > VTMAX_DTQ	



Macro	Value	Description
E_CTX	-25	Context error. - This service call was issued in the CPU locked state. - The ipsnd_dtq was issued from task. - The psnd_dtq was issued from non-task. - This service call was issued in the status "PSW.IPL > kernel interrupt mask level".
E_MACV	-26	Memory access violation. (only for psnd_dtq) - Stack pointer points out of user stack for invoking task.
E_NOEXS	-42	Non-existent object. - The data queue specified by <i>dtqid</i> does not exist.
E_TMOUT	-50	Polling failure.

tsnd_dtq

Outline

Send to data queue (with time-out).

C format

```
ER tsnd_dtq (ID dtqid, VP_INT data, TMO tmout);
```

Parameter(s)

I/O		Parameter	Description
I	ID	dtqid;	ID number of the data queue.
I	VP_INT	data;	Data element to be sent to the data queue.
I	TMO	tmout;	Specified time-out (in millisecond). TMO_FEVR: Waiting forever. TMO_POL: Polling. Value: Specified time-out.

Explanation

This service call processes as follows according to the situation of the data queue specified by the parameter dtqid.

- There is a task in the reception wait queue.
 - This service call transfers the data specified by parameter *data* to the task in the top of the reception wait queue. As a result, the task is unlinked from the reception wait queue and moves from the WAITING state (data reception wait state) to the READY state, or from the WAITING-SUSPENDED state to the SUSPENDED state.
- There is no task neither in the reception wait queue and transmission wait queue and there is available space in the data queue.
 - This service call stores the data specified by parameter data to the data queue.
- There is no task neither in the reception wait queue and transmission wait queue and there is no available space in the data queue, or there is a task in the transmission wait queue.
 - This service call queues the invoking task to the transmission wait queue of the target data queue and moves it from the RUNNING state to the WAITING state with time (data transmission wait state).
 - The sending WAITING state for a data queue is cancelled in the following cases.

Sending WAITING State for a Data Queue Cancel Operation	Return Value
Available space was secured in the data queue area as a result of issuing rcv_dtq.	E_OK
Available space was secured in the data queue area as a result of issuing prcv_dtq.	E_OK
Available space was secured in the data queue area as a result of issuing iprcv_dtq.	E_OK
Available space was secured in the data queue area as a result of issuing trcv_dtq.	E_OK
Forced release from waiting (accept rel_wai while waiting).	E_RLWAI
Forced release from waiting (accept irel_wai while waiting).	E_RLWAI
The data queue is reset as a result of issuing vrst_dtq.	EV_RST



Sending WAITING State for a Data Queue Cancel Operation	Return Value
The time specified by tmout has elapsed.	E_TMOUT
Forced release from waiting (accept del_dtq while waiting).	E_DLT

- Note 1 Data is written to the data queue area of the target data queue in the order of the data transmission request.
- Note 2 Invoking tasks are queued to the transmission wait queue of the target data queue in the order specified at creating the data queue (FIFO order or current priority order).
- Note 3 TMO_FEVR is specified for wait time *tmout*, processing equivalent to snd_dtq will be executed. When TMO_POL is specified, processing equivalent to psnd_dtq will be executed.

Macro	Value	Description
E_OK	0	Normal completion.
E_PAR	-17	Parameter error. - tmout < -1 - tmout > (0x7FFFFFFF - TIC_NUME) / TIC_DENO
E_ID	-18	Invalid ID number. - dtqid ≤ 0 - dtqid > VTMAX_DTQ
E_CTX	-25	Context error. - This service call was issued from a non-task. - This service call was issued in the CPU locked state. - This service call was issued in the dispatching disabled state. - This service call was issued in the status "PSW.IPL > kernel interrupt mask level".
E_MACV	-26	Memory access violation. - Stack pointer points out of user stack for invoking task.
E_NOEXS	-42	Non-existent object. - The data queue specified by dtqid does not exist.
E_RLWAI	-49	Forced release from the WAITING state. - Accept rel_wai/irel_wai while waiting.
E_TMOUT	-50	Polling failure or specified time has elapsed.
E_DLT	-51	Waiting object deleted Accept del_dtq while waiting.
EV_RST	-127	Released from WAITING state by the object reset (vrst_dtq)

fsnd_dtq ifsnd_dtq

Outline

Forced send to data queue.

C format

```
ER fsnd_dtq (ID dtqid, VP_INT data);
ER ifsnd dtq (ID dtqid, VP INT data);
```

Parameter(s)

I/O		Parameter	Description
I	ID	dtqid;	ID number of the data queue.
I	VP_INT	data;	Data element to be sent to the data queue.

Explanation

These service calls process as follows according to the situation of the data queue specified by the parameter dtqid.

- There is a task in the reception wait queue.
 - This service call transfers the data specified by parameter *data* to the task in the top of the reception wait queue. As a result, the task is unlinked from the reception wait queue and moves from the WAITING state (data reception wait state) to the READY state, or from the WAITING-SUSPENDED state to the SUSPENDED state.
- There is no task neither in the reception wait queue and transmission wait queue.
 This service call stores the data specified by parameter *data* to the data queue.
 If there is no available space in the data queue, this service call deletes the oldest data in the data queue before storing the data specified by *data* to the data queue.

Macro	Value	Description	
E_OK	0	Normal completion.	
E_ID	-18	Invalid ID number. - dtqid ≤ 0 - dtqid > VTMAX_DTQ	

Macro	Value	Description
E_CTX	-25	Context error. - This service call was issued in the CPU locked state. - The ifsnd_dtq was issued from task. - The fsnd_dtq was issued from non-task. - This service call was issued in the status "PSW.IPL > kernel interrupt mask level".
E_MACV	-26	Memory access violation. (only for fsnd_dtq) - Stack pointer points out of user stack for invoking task.
E_ILUSE	-28	Illegal use of service call. - The capacity of the data queue area is 0.
E_NOEXS	-42	Non-existent object. - The data queue specified by dtqid does not exist.

rcv_dtq

Outline

Receive from data queue (waiting forever).

C format

```
ER rcv_dtq (ID dtqid, VP_INT *p_data);
```

Parameter(s)

I/O		Parameter	Description
I	ID	dtqid;	ID number of the data queue.
0	VP_INT	*p_data;	Data element received from the data queue.

Explanation

This service call processes as follows according to the situation of the data queue specified by the parameter dtqid.

- There is a data in the data queue.
 This service call takes out the oldest data from the data queue and stores the data to the area specified by p_data.
 When there is a task in the transmission wait queue, this service call stores the data sent by the task in the top of the transmission wait queue and moves it from the WAITING state (data transmission wait state) to the READY state.
- There is no data in the data queue and there is a task in the transmission wait queue.

 This service call stores the data specified by the task in the top of the transmission wait queue to the area specified by p_data. As a result, the task is unlinked from the transmission wait queue and moves from the WAITING state (data transmission wait state) to the READY state, or from the WAITING-SUSPENDED state to the SUSPENDED state.

 Note, this situation is caused only when the capacity of the data queue is 0.
- There is no data in the data queue and there is no task in the transmission wait queue.
 This service call queues the invoking task to the reception wait queue of the target data queue and moves it from the RUNNING state to the WAITING state (data reception wait state).
 The receiving WAITING state for a data queue is cancelled in the following cases.

Receiving WAITING State for a Data Queue Cancel Operation	Return Value
Data was sent to the data queue area as a result of issuing snd_dtq.	E_OK
Data was sent to the data queue area as a result of issuing psnd_dtq.	E_OK
Data was sent to the data queue area as a result of issuing ipsnd_dtq.	E_OK
Data was sent to the data queue area as a result of issuing tsnd_dtq.	E_OK
Data was sent to the data queue area as a result of issuing fsnd_dtq.	E_OK
Data was sent to the data queue area as a result of issuing ifsnd_dtq.	E_OK
Forced release from waiting (accept rel_wai while waiting).	E_RLWAI
Forced release from waiting (accept irel_wai while waiting).	E_RLWAI
Forced release from waiting (accept del_dtq while waiting).	E_DLT

Note

Invoking tasks are queued to the reception wait queue of the target data queue in the order of the data reception request.

Macro	Value	Description	
E_OK	0	Normal completion.	
E PAR	-17	Parameter error.	
L_I AIX	-17	- p_data == NULL	
		Invalid ID number.	
E_ID	-18	- dtqid <u><</u> 0	
		- dtqid > VTMAX_DTQ	
		Context error.	
		- This service call was issued from a non-task.	
E_CTX	-25	- This service call was issued in the CPU locked state.	
_		- This service call was issued in the dispatching disabled state.	
		- This service call was issued in the status "PSW.IPL > kernel interrupt mask level".	
	-26	Memory access violation.	
E MACV		- Stack pointer points out of user stack for invoking task.	
		 The operand-write access to the area indicated by p_data has not been permitted to the invoking task. 	
E NOEXS	-42	Non-existent object.	
E_NOEXS		- The data queue specified by dtqid does not exist.	
E_RLWAI	-49	Forced release from the WAITING state.	
L_1\c\v\\		- Accept rel_wai/irel_wai while waiting.	
E DLT	-51	Waiting object deleted.	
E_DLI		- Accept del_dtq while waiting.	

prcv_dtq iprcv_dtq

Outline

Receive from data queue (polling).

C format

Parameter(s)

I/O	Parameter		Description
I	ID	dtqid;	ID number of the data queue.
0	VP_INT	*p_data;	Data element received from the data queue.

Explanation

These service calls process as follows according to the situation of the data queue specified by the parameter dtqid.

- There is a data in the data queue.
 - This service call takes out the oldest data from the data queue and stores the data to the area specified by p_data . When there is a task in the transmission wait queue, this service call stores the data sent by the task in the top of the transmission wait queue and moves it from the WAITING state (data transmission wait state) to the READY state.
- There is no data in the data queue and there is a task in the transmission wait queue. These service calls store the data specified by the task in the top of the transmission wait queue to the area specified by p_data. As a result, the task is unlinked from the transmission wait queue and moves from the WAITING state (data transmission wait state) to the READY state, or from the WAITING-SUSPENDED state to the SUSPENDED

Note, this situation is caused only when the capacity of the data queue is 0.

- There is no data in the data queue and there is no task in the transmission wait queue. These service calls return "E_TMOUT".

Macro	Value	Description	
E_OK	0	Normal completion.	
E_PAR	-17	Parameter error p_data == NULL	



Macro	Value	Description	
E_ID	-18	Invalid ID number. - dtqid ≤ 0 - dtqid > VTMAX_DTQ	
E_CTX	-25	Context error. - This service call was issued in the CPU locked state. - The iprcv_dtq was issued from task. - The prcv_dtq was issued from non-task. - This service call was issued in the status "PSW.IPL > kernel interrupt mask level".	
E_MACV	-26 Memory access violation. (only for prcv_dtq) - Stack pointer points out of user stack for invoking task. - The operand-write access to the area indicated by p_data has not be permitted to the invoking task.		
E_NOEXS	-42	Non-existent object. - The data queue specified by <i>dtqid</i> does not exist.	
E_TMOUT	-50 Polling failure.		

trcv_dtq

Outline

Receive from data queue (with time-out).

C format

```
ER trcv_dtq (ID dtqid, VP_INT *p_data, TMO tmout);
```

Parameter(s)

I/O	Parameter		Description
I	ID	dtqid;	ID number of the data queue.
0	VP_INT	*p_data;	Data element received from the data queue.
I	TMO	tmout;	Specified time-out (in millisecond). TMO_FEVR: Waiting forever. TMO_POL: Polling. Value: Specified time-out.

Explanation

This service call processes as follows according to the situation of the data queue specified by the parameter dtqid.

- There is a data in the data queue.
 This service call takes out the oldest data from the data queue and stores the data to the area specified by *p_data*.
 When there is a task in the transmission wait queue, this service call stores the data sent by the task in the top of the transmission wait queue and moves it from the WAITING state (data transmission wait state) to the READY state.
- There is no data in the data queue and there is a task in the transmission wait queue. This service call stores the data specified by the task in the top of the transmission wait queue to the area specified by p_data. As a result, the task is unlinked from the transmission wait queue and moves from the WAITING state (data transmission wait state) to the READY state, or from the WAITING-SUSPENDED state to the SUSPENDED state. Note, this situation is caused only when the capacity of the data queue is 0.
- There is no data in the data queue and there is no task in the transmission wait queue.
 This service call queues the invoking task to the reception wait queue of the target data queue and moves it from the RUNNING state to the WAITING state with time (data reception wait state).
 The receiving WAITING state for a data queue is cancelled in the following cases.

Receiving WAITING State for a Data Queue Cancel Operation	Return Value
Data was sent to the data queue area as a result of issuing snd_dtq.	E_OK
Data was sent to the data queue area as a result of issuing psnd_dtq.	E_OK
Data was sent to the data queue area as a result of issuing ipsnd_dtq.	E_OK
Data was sent to the data queue area as a result of issuing tsnd_dtq.	E_OK
Data was sent to the data queue area as a result of issuing fsnd_dtq.	E_OK
Data was sent to the data queue area as a result of issuing ifsnd_dtq.	E_OK



Receiving WAITING State for a Data Queue Cancel Operation	Return Value
Forced release from waiting (accept rel_wai while waiting).	E_RLWAI
Forced release from waiting (accept irel_wai while waiting).	E_RLWAI
The time specified by tmout has elapsed.	E_TMOUT
Forced release from waiting (accept del_dtq while waiting).	E_DLT

- Note 1 Invoking tasks are queued to the reception wait queue of the target data queue in the order of the data reception request.
- Note 2 TMO_FEVR is specified for wait time *tmout*, processing equivalent to rcv_dtq will be executed. When TMO_POL is specified, processing equivalent to prcv_dtq will be executed.

Macro	Value	Description	
E_OK	0	Normal completion.	
E_PAR	-17	Parameter error. - p_data == NULL - tmout < -1 - tmout > (0x7FFFFFFF - TIC_NUME) / TIC_DENO	
E_ID	Invalid ID number. -18 - dtqid ≤ 0 - dtqid > VTMAX_DTQ		
E_CTX	-25	Context error. - This service call was issued from a non-task. - This service call was issued in the CPU locked state. - This service call was issued in the dispatching disabled state. - This service call was issued in the status "PSW.IPL > kernel interrupt mask level".	
E_MACV	-26	 Memory access violation. Stack pointer points out of user stack for invoking task. The operand-write access to the area indicated by <i>p_data</i> has not been permitted to the invoking task. 	
E_NOEXS	-42	Non-existent object. - The data queue specified by dtqid does not exist.	
E_RLWAI -49		Forced release from the WAITING state. - Accept rel_wai/irel_wai while waiting.	
E_TMOUT	-50	Polling failure or specified time has elapsed.	
E_DLT	-51	Waiting object deleted Accept del_dtq while waiting.	

ref_dtq iref_dtq

Outline

Reference data queue state.

C format

```
ER ref_dtq (ID dtqid, T_RDTQ *pk_rdtq);
ER iref_dtq (ID dtqid, T_RDTQ *pk_rdtq);
```

Parameter(s)

I/O	Parameter		Description
I	ID	dtqid;	ID number of the data queue.
0	T_RDTQ *pk_rdtq; Pointer to the packet re		Pointer to the packet returning the data queue state.

[Data queue state packet: T_RDTQ]

Explanation

These service calls store the detailed information of the data queue (existence of waiting tasks, number of data elements in the data queue, etc.) specified by parameter *dtqid* into the area specified by parameter *pk_rdtq*.

- stskid

Stores whether a task is queued to the transmission wait queue of the data queue.

TSK_NONE: No applicable task

Value: ID number of the task at the head of the transmission wait queue

- rtskid

Stores whether a task is queued to the reception wait queue of the data queue.

TSK NONE: No applicable task

Value: ID number of the task at the head of the reception wait queue

- sdtqcnt

Stores the number of data elements in data queue.



Macro	Value	Description	
E_OK	0	Normal completion.	
E_PAR	-17	Parameter error pk_rdtq == NULL	
E_ID	-18	Invalid ID number. - dtqid ≤ 0 - dtqid > VTMAX_DTQ	
E_CTX	-25	Context error. This service call was issued in the CPU locked state. This service call was issued in the status "PSW.IPL > kernel interrupt mask level". Note When the iref_dtq is issued from task or the ref_dtq is issued from non-task, the context error is not detected and normal operation of the system is not guaranteed.	
E_MACV	-26	Memory access violation. (only for ref_dtq) - The operand-write access to the area indicated by pk_rdtq has not be permitted to the invoking task.	
E_NOEXS	-42	Non-existent object. - The data queue specified by <i>dtqid</i> does not exist.	

19.2.7 Synchronization and communication functions (mailboxes)

The following shows the service calls provided by the RI600PX as the synchronization and communication functions (mailboxes).

Table 19-11 Synchronization and Communication Functions (Mailboxes)

Service Call	Function	Useful Range
cre_mbx	Create mailbox	Task
acre_mbx	Create mailbox (automatic ID assignment)	Task
del_mbx	Delete mailbox	Task
snd_mbx	Send to mailbox	Task
isnd_mbx	Send to mailbox	Non-task
rcv_mbx	Receive from mailbox (waiting forever)	Task
prcv_mbx	Receive from mailbox (polling)	Task
iprcv_mbx	Receive from mailbox (polling)	Non-task
trcv_mbx	Receive from mailbox (with time-out)	Task
ref_mbx	Reference mailbox state	Task
iref_mbx	Reference mailbox state	Non-task

cre_mbx acre_mbx

Outline

Create mailbox.

C format

Parameter(s)

I/O	Parameter		Description
I	ID .	mbxid;	ID number of the mailbox.
I	T_CMBX	*pk_cmbx;	Pointer to the packet containing the mailbox creation information.

[Mailbox creation information packet: T CMBX]

Explanation

This service call can be called from tasks that belong to Trusted Domain.

The cre_mbx creates a mailbox with mailbox ID indicated by mbxid according to the content of pk_cmbx . The acre_mbx creates a mailbox according to the content of pk_cmbx , and returns the created mailbox ID.

1) Mailbox attribute (mbxatr)

The following are specified for mbxatr.

```
mbxatr := ( ( TA_TFIFO || TA_TPRI ) | ( TA_MFIFO || TA_MPRI ) )
```

- TA TFIFO (= 0x0000)

Task wait queue is managed in FIFO order.

- TA TPRI (= 0x0001)

Task wait queue is managed in task current priority order. Among tasks with the same priority, they are queued in FIFO order.

- TA_MFIFO (= 0x0000)

Message queue is managed in FIFO order.

- TA MPRI (= 0x0002)

Message queue is managed in message priority order. Among messages with the same priority, they are queued in FIFO order.



- 2) Maximum message priority (*maxmpri*)
 When TA_MPRI is specified for *mbxatr*, the range of message priority which can be used is from 1 to *maxmpri*.
 Ranges of the value that can be specified are from 1 to TMAX_MPRI.
- mpdihd
 The mprihd is for future expansion, and is only disregarded.

Macro	Value	Description	
-	Positive value	Normal completion of acre_mbx. (Created mailbox ID)	
E_OK	0	Normal completion of cre_mbx.	
E_RSATR	-11	Reserved attribute	
		- Either of bits in <i>mbxatr</i> except bit0 and bit1 is 1.	
		Parameter error.	
		- pk_cmbx == NULL	
E_PAR	-17	- When TA_MPRI is specified	
		- maxmpri <= 0	
		- maxmpri > TMAX_MPRI	
		Invalid ID number. (only for cre_mbx)	
E_ID	-18	- mbxid < 0	
		- mbxid > VTMAX_MBX	
		Context error.	
		- This service call was issued in the CPU locked state.	
E_CTX	-25	- This service call was issued from non-task.	
		- This service call was issued in the status "PSW.IPL > kernel interrupt mask level".	
		Memory access violation.	
E_MACV	-26	- Stack pointer points out of user stack for invoking task.	
		 The operand-read access to the area indicated by pk_cmbx has not been permitted to the invoking task. 	
E 040V	27	Object access violation.	
E_OACV	-27	- The invoking task does not belong to trusted domain.	
E_NOID	-34	No ID number available.(only for acre_mbx)	
F 001	4.4	Object state error. (only for cre_mbx)	
E_OBJ	-41	- The mailbox specified by <i>mbxid</i> exists.	

del_mbx

Outline

Delete mailbox.

C format

ER del_mbx (ID mbxid);

Parameter(s)

I/O		Parameter	Description
I	ID	mbxid;	ID number of the mailbox.

Explanation

This service call can be called from tasks that belong to Trusted Domain.

This service call deletes the mailbox indicated by *mbxid*.

When there are waiting tasks for the target mailbox by using rcv_mbx or trcv_mbx, this service call cancels the WAITING state of the tasks and returns E_DLT as a return value of the rcv_mbx or trcv_mbx.

Macro	Value	Description	
E_OK	0	Normal completion.	
E_ID	-18	Invalid ID number. - mbxid ≤ 0 - mbxid > VTMAX_MBX	
E_CTX	-25	Context error. - This service call was issued in the CPU locked state. - This service call was issued from non-task. - This service call was issued in the status "PSW.IPL > kernel interrupt mask level".	
E_MACV	-26	Memory access violation. - Stack pointer points out of user stack for invoking task.	
E_OACV	-27	Object access violation. - The invoking task does not belong to trusted domain.	
E_NOEXS	-42	Non-existent object. - The mailbox specified by <i>mbxid</i> does not exist.	

snd_mbx
isnd_mbx

Outline

Send to mailbox.

C format

Parameter(s)

I/O		Parameter	Description
I	ID	mbxid;	ID number of the mailbox.
1	T_MSG	*pk_msg;	Start address of the message packet to be sent to the mailbox.

[Message packet T_MSG for TA_MFIFO attribute]

```
typedef struct {
     VP msghead; /*RI600PX management area*/
} T MSG;
```

[Message packet for T_MSG_PRI for TA_MPRI attribute]

```
typedef struct {
    T_MSG msgque; /*Message header*/
    PRI msgpri; /*Message priority*/
} T MSG PRI;
```

Explanation

This service call transmits the message specified by parameter pk_msg to the mailbox specified by parameter mbxid (queues the message in the wait queue).

If a task is queued to the target mailbox wait queue when this service call is issued, the message is not queued but handed over to the relevant task (first task of the wait queue).

As a result, the relevant task is unlinked from the wait queue and is moved from the WAITING state (receiving WAITING state for a mailbox) to the READY state, or from the WAITING-SUSPENDED state to the SUSPENDED state.

- Note 1 Messages are queued to the target mailbox message queue in the order specified at creating the mailbox (FIFO order or message priority order).
- Note 2 Do not modify transmitted message (the area indicated by *pk_msg*) until the message is received.



Macro	Value	Description	
E_OK	0	Normal completion.	
E_PAR	-17	Parameter error. - pk_msg == NULL - When the target mailbox has TA_MPRI attribute: - msgpri ≤ 0 - msgpri > TMAX_MPRI	
E_ID	-18	Invalid ID number. - mbxid ≤ 0 - mbxid > VTMAX_MBX	
E_CTX	-25	Context error. - This service call was issued in the CPU locked state. - The isnd_mbx was issued from task. - The snd_mbx was issued from non-task. - This service call was issued in the status "PSW.IPL > kernel interrupt mask level".	
E_MACV	-26	Memory access violation. (only for snd_mbx) - Stack pointer points out of user stack for invoking task. - The operand-read and operand-write access to the message header area has not been permitted to the invoking task. Message header area: - TA_MFIFO attribute: The T_MSG structure started from the address indicated by pk_msg - TA_MPRI attribute: The T_MSG_PRI structure started from the address indicated by pk_msg	
E_NOEXS	-42	Non-existent object. - The mailbox specified by <i>mbxid</i> does not exist.	

rcv_mbx

Outline

Receive from mailbox (waiting forever).

C format

```
ER rcv_mbx (ID mbxid, T_MSG **ppk_msg);
```

Parameter(s)

I/O		Parameter	Description
I	ID	mbxid;	ID number of the mailbox.
0	T_MSG	**ppk_msg;	Start address of the message packet received from the mailbox.

[Message packet T_MSG for TA_MFIFO attribute]

```
typedef struct {
    VP msghead; /*RI600PX management area*/
} T_MSG;
```

[Message packet T_MSG_PRI for TA_MPRI attribute]

```
typedef struct {
    T_MSG msgque; /*Message header*/
    PRI msgpri; /*Message priority*/
} T MSG PRI;
```

Explanation

This service call receives a message from the mailbox specified by parameter *mbxid*, and stores its start address in the area specified by parameter *ppk_msg*.

If no message could be received from the target mailbox (no messages were queued to the wait queue) when this service call is issued, this service call does not receive messages but queues the invoking task to the target mailbox wait queue and moves it from the RUNNING state to the WAITING state (message reception wait state).

The receiving WAITING state for a mailbox is cancelled in the following cases.

Receiving WAITING State for a Mailbox Cancel Operation	Return Value
A message was transmitted to the target mailbox as a result of issuing snd_mbx.	E_OK
A message was transmitted to the target mailbox as a result of issuing isnd_mbx.	E_OK
Forced release from waiting (accept rel_wai while waiting).	E_RLWAI
Forced release from waiting (accept irel_wai while waiting).	E_RLWAI
Forced release from waiting (accept del_mbx while waiting).	E_DLT



Note

Invoking tasks are queued to the target mailbox wait queue in the order specified at creating the mailbox (FIFO order or current priority order).

Macro	Value	Description	
E_OK	0	Normal completion.	
E PAR	-17	parameter error.	
L_I AIX	-17	- ppk_msg == NULL	
		Invalid ID number.	
E_ID	-18	- <i>mbxid</i> <u><</u> 0	
		- mbxid > VTMAX_MBX	
		Context error.	
		- This service call was issued from a non-task.	
E_CTX	-25	- This service call was issued in the CPU locked state.	
		- This service call was issued in the dispatching disabled state.	
		- This service call was issued in the status "PSW.IPL > kernel interrupt mask level".	
	-26	Memory access violation.	
E MACV		- Stack pointer points out of user stack for invoking task.	
		 The operand-write access to the area indicated by ppk_msg has not been permitted to the invoking task. 	
E NOEVO	40	Non-existent object.	
E_NOEXS	-42	- The mailbox specified by <i>mbxid</i> does not exist.	
E RLWAI	-49	Forced release from the WAITING state.	
L_INEWAI	-49	- Accept rel_wai/irel_wai while waiting.	
E DIT	F1	Waiting object deleted.	
E_DLT	-51	- Accept del_mbx while waiting.	

prcv_mbx iprcv_mbx

Outline

Receive from mailbox (polling).

C format

```
ER     prcv_mbx (ID mbxid, T_MSG **ppk_msg);
ER     iprcv mbx (ID mbxid, T MSG **ppk msg);
```

Parameter(s)

I/O	Parameter		Description
I	ID	mbxid;	ID number of the mailbox.
0	T_MSG	**ppk_msg;	Start address of the message packet received from the mailbox.

[M[Message packet T_MSG for TA_MFIFO attribute]

```
typedef struct {
     VP msghead; /*RI600PX management area*/
} T MSG;
```

[Message packet T_MSG_PRI for TA_MPRI attribute]

```
typedef struct {
    T_MSG msgque; /*Message header*/
    PRI msgpri; /*Message priority*/
} T MSG PRI;
```

Explanation

This service call receives a message from the mailbox specified by parameter *mbxid*, and stores its start address in the area specified by parameter *ppk_msg*.

If the message could not be received from the target mailbox (no messages were queued in the wait queue) when this service call is issued, message reception processing is not executed but "E_TMOUT" is returned.

Macro	Value	Description	
E_OK	0	Normal completion.	



Macro	Value	Description	
E PAR	-17	parameter error.	
L_I AK	-17	- ppk_msg == NULL	
		Invalid ID number.	
E_ID	-18	- <i>mbxid</i> ≤ 0	
		- mbxid > VTMAX_MBX	
		Context error.	
		- This service call was issued in the CPU locked state.	
E_CTX	-25	- This service call was issued in the status "PSW.IPL > kernel interrupt mask level".	
		Note When the iprcv_mbx is issued from task or the prcv_mbx is issued from non-task, the context error is not detected and normal operation of the system is not guaranteed.	
		Memory access violation. (only for prcv_mbx)	
E_MACV	-26	 The operand-write access to the area indicated by ppk_msg has not been permitted to the invoking task. 	
E_NOEXS	-42	Non-existent object.	
L_NOEAS	-42	- The mailbox specified by <i>mbxid</i> does not exist.	
E_TMOUT	-50	Polling failure.	

trcv_mbx

Outline

Receive from mailbox (with time-out).

C format

```
ER trcv_mbx (ID mbxid, T_MSG **ppk_msg, TMO tmout);
```

Parameter(s)

I/O	Parameter		Description
I	ID	mbxid;	ID number of the mailbox.
0	T_MSG	**ppk_msg;	Start address of the message packet received from the mailbox.
ı	TMO	tmout;	Specified time-out (in millisecond). TMO_FEVR: Waiting forever. TMO_POL: Polling. Value: Specified time-out.

[Message packet: T_MSG]

```
typedef struct t_msg {
    struct t_msg *msgnext; /*Reserved for future use*/
} T_MSG;
```

[Message packet: T_MSG_PRI]

```
typedef struct t_msg_pri {
    struct t_msg msgque; /*Reserved for future use*/
    PRI msgpri; /*Message priority*/
} T MSG PRI;
```

Explanation

This service call receives a message from the mailbox specified by parameter *mbxid*, and stores its start address in the area specified by parameter *ppk_msg*.

If no message could be received from the target mailbox (no messages were queued to the wait queue) when this service call is issued, this service call does not receive messages but queues the invoking task to the target mailbox wait queue and moves it from the RUNNING state to the WAITING state with time-out (message reception wait state).

The receiving WAITING state for a mailbox is cancelled in the following cases.

Receiving WAITING State for a Mailbox Cancel Operation	Return Value
A message was transmitted to the target mailbox as a result of issuing snd_mbx.	E_OK
A message was transmitted to the target mailbox as a result of issuing isnd_mbx.	E_OK



Receiving WAITING State for a Mailbox Cancel Operation	Return Value
Forced release from waiting (accept rel_wai while waiting).	E_RLWAI
Forced release from waiting (accept irel_wai while waiting).	E_RLWAI
The time specified by <i>tmout</i> has elapsed.	E_TMOUT
Forced release from waiting (accept del_mbx while waiting).	E_DLT

- Note 1 Invoking tasks are queued to the target mailbox wait queue in the order specified at creating the mailbox (FIFO order or current priority order).
- Note 2 TMO_FEVR is specified for wait time *tmout*, processing equivalent to rcv_mbx will be executed. When TMO_POL is specified, processing equivalent to prcv_mbx will be executed.

Macro	Value	Description	
E_OK	0	Normal completion.	
E_PAR	-17	Parameter error. - ppk_msg == NULL - tmout < -1 - tmout > (0x7FFFFFFF - TIC_NUME) / TIC_DENO	
E_ID	-18	Invalid ID number. - mbxid ≤ 0 - mbxid > VTMAX_MBX	
E_CTX	-25	Context error. - This service call was issued from a non-task. - This service call was issued in the CPU locked state. - This service call was issued in the dispatching disabled state. - This service call was issued in the status "PSW.IPL > kernel interrupt mask level".	
E_MACV	-26	Memory access violation. Stack pointer points out of user stack for invoking task. The operand-write access to the area indicated by ppk_msg has not been permitted to the invoking task.	
E_NOEXS	-42	Non-existent object. - The mailbox specified by <i>mbxid</i> does not exist.	
E_RLWAI	-49	Forced release from the WAITING state. - Accept rel_wai/irel_wai while waiting.	
E_TMOUT	-50	Polling failure or specified time has elapsed.	
E_DLT	-51	Waiting object deleted Accept del_mbx while waiting.	

ref_mbx iref_mbx

Outline

Reference mailbox state.

C format

```
ER      ref_mbx (ID mbxid, T_RMBX *pk_rmbx);
ER      iref_mbx (ID mbxid, T_RMBX *pk_rmbx);
```

Parameter(s)

I/O	Parameter		Description
I	ID	mbxid;	ID number of the mailbox.
0	T_RMBX	*pk_rmbx;	Pointer to the packet returning the mailbox state.

[Mailbox state packet: T_RMBX]

```
typedef struct t_rmbx {
    ID wtskid; /*Existence of waiting task*/
    T_MSG *pk_msg; /*Existence of waiting message*/
} T RMBX;
```

Explanation

Stores mailbox state packet (ID number of the task at the head of the wait queue, start address of the message packet at the head of the wait queue) of the mailbox specified by parameter *mbxid* in the area specified by parameter *pk_rmbx*.

- wtskid

Stores whether a task is queued to the mailbox wait queue.

TSK NONE: No applicable task

Value: ID number of the task at the head of the wait queue

pk_msg

Stores whether a message is queued to the mailbox wait queue.

NULL: No applicable message

Value: Start address of the message packet at the head of the wait queue

Macro	Value	Description	
E_OK	0	Normal completion.	



Macro	Value	Description
E_PAR	-17	parameter error.
_		- pk_rmbx == NULL
		Invalid ID number.
E_ID	-18	- <i>mbxid</i> <u><</u> 0
		- mbxid > VTMAX_MBX
		Context error.
		- This service call was issued in the CPU locked state.
E_CTX	-25	- This service call was issued in the status "PSW.IPL > kernel interrupt mask level".
		Note When the iref_mbx is issued from task or the ref_mbx is issued from non-task, the context error is not detected and normal operation of the system is not guaranteed.
		Memory access violation. (only for ref_mbx)
E_MACV	-26	 The operand-write access to the area indicated by pk_rmbx has not been permitted to the invoking task.
E NOEVS	-42	Non-existent object.
E_NOEXS	-42	- The mailbox specified by <i>mbxid</i> does not exist.

19.2.8 Extended synchronization and communication functions (mutexes)

The following shows the service calls provided by the RI600PX as the extended synchronization and communication functions (mutexes).

Table 19-12 Extended Synchronization and Communication Functions (Mutexes)

Service Call	Function	Useful Range
cre_mtx	Create mutex	Task
acre_mtx	Create mutex (automatic ID assignment)	Task
del_mtx	Delete mutex	Task
loc_mtx	Lock mutex (waiting forever)	Task
ploc_mtx	Lock mutex (polling)	Task
tloc_mtx	Lock mutex (with time-out)	Task
unl_mtx	Unlock mutex	Task
ref_mtx	Reference mutex state	Task

cre_mtx acre_mtx

Outline

Create mutex.

C format

Parameter(s)

I/O	Parameter		Description
I	ID	mtxid;	ID number of the mutex.
I	T_CMTX	*pk_cmtx;	Pointer to the packet containing the mutex creation information.

[Mutex creation information packet: T_CMTX]

```
typedef struct t_cmtx {
    ATR mtxatr; /*Mutex attribute*/
    PRI ceilpri; /*Ceiling priority*/
} T CMTX;
```

Explanation

This service call can be called from tasks that belong to Trusted Domain.

The cre_mtx creates a mutex with mutex ID indicated by *mtxid* according to the content of *pk_cmtx*. The acre_mtx creates a mutex according to the content of *pk_cmtx*, and returns the created mutex ID.

1) Mutex attribute (mtxatr)

Only TA_CEILING can be specified for mtxatr.

```
- TA_CEILING ( = 0x0003)

Priority ceiling protocol

For details, refer to "8.2.3 Simplified priority ceiling protocol".
```

Note Task wait queue is managed in task current priority order. Note, tasks of the same current priority are managed in FIFO order.

2) Ceiling priority (ceilpri)

The current task priority of the task which locks a mutex rises to the *ceilpri*. Ranges of the value that can be specified are from 1 to TMAX_TPRI.



Macro	Value	Description	
-	Positive value	Normal completion of acre_mtx. (Created mutex ID)	
E_OK	0	Normal completion of cre_mtx.	
E_RSATR	-11	Reserved attribute - mtxatr!= TA_CEILING.	
E_PAR	-17	Parameter error. - pk_cmtx == NULL - ceilpri <= 0 - ceilpri > TMAX_TPRI	
E_ID	-18	Invalid ID number. (only for cre_mtx) - mtxid < 0 - mtxid > VTMAX_MTX	
E_CTX	-25	Context error. - This service call was issued in the CPU locked state. - This service call was issued from non-task. - This service call was issued in the status "PSW.IPL > kernel interrupt mask level".	
E_MACV	-26	Memory access violation. Stack pointer points out of user stack for invoking task. The operand-read access to the area indicated by pk_cmtx has not been permitted to the invoking task.	
E_OACV	-27	Object access violation. - The invoking task does not belong to trusted domain.	
E_NOID	-34	No ID number available.(only for acre_mtx)	
E_OBJ	-41	Object state error. (only for cre_mtx) - The mutex specified by <i>mtxid</i> exists.	

del_mtx

Outline

Delete mutex.

C format

ER del_mtx (ID mtxid);

Parameter(s)

I/O	Parameter	Description
I	ID mtxid;	ID number of the mutex.

Explanation

This service call can be called from tasks that belong to Trusted Domain.

This service call deletes the mutex indicated by mtxid.

When either of task locks the target mutex, the lock by the task is cancelled. As a result, the current task priority of the task is returned to the base priority when there is no mutex being locked by the task. The task is not notified that the mutex has been deleted. If an attempt is later made to unlock the mutex by using unl_mtx, an error E_NOEXS is returned.

When there are waiting tasks for the target mutex by using loc_mtx or tloc_mtx, this service call cancels the WAITING state of the tasks and returns E_DLT as a return value of the loc_mtx or tloc_mtx.

Macro	Value	Description	
E_OK	0	Normal completion.	
E_ID	-18	Invalid ID number. - mtxid ≤ 0 - mtxid > VTMAX_MTX	
E_CTX	-25	Context error. - This service call was issued in the CPU locked state. - This service call was issued from non-task. - This service call was issued in the status "PSW.IPL > kernel interrupt mask level".	
E_MACV	-26	Memory access violation. - Stack pointer points out of user stack for invoking task.	
E_OACV	-27	Object access violation. - The invoking task does not belong to trusted domain.	

Macro	Value	Description
E_NOEXS	-42	Non-existent object. - The mutex specified by <i>mtxid</i> does not exist.

loc_mtx

Outline

Lock mutex (waiting forever).

C format

ER loc_mtx (ID mtxid);

Parameter(s)

I/O		Parameter	Description
I	ID	mtxid;	ID number of the mutex.

Explanation

This service call locks the mutex specified by parameter *mtxid*.

If the target mutex could not be locked (another task has been locked) when this service call is issued, this service call queues the invoking task to the target mutex wait queue and moves it from the RUNNING state to the WAITING state (mutex wait state).

The WAITING state for a mutex is cancelled in the following cases.

WAITING State for a Mutex Cancel Operation	Return Value
The locked state of the target mutex was cancelled as a result of issuing unl_mtx.	E_OK
The locked state of the target mutex was cancelled as a result of issuing ext_tsk.	E_OK
The locked state of the target mutex was cancelled as a result of issuing exd_tsk.	E_OK
The locked state of the target mutex was cancelled as a result of issuing ter_tsk.	E_OK
Forced release from waiting (accept rel_wai while waiting).	E_RLWAI
Forced release from waiting (accept irel_wai while waiting).	E_RLWAI
Forced release from waiting (accept del_mtx while waiting).	E_DLT

When the mutex is locked, this service call changes the current priority of the invoking task to the ceiling priority of the target mutex. However, this service call does not change the current priority when the invoking task has locked other mutexes and the ceiling priority of the target mutex is lower than or equal to the ceiling priority of the locked mutexes.

- Note 1 Invoking tasks are queued to the target mutex wait queue in task current priority order. Among tasks with the same priority, they are queued in FIFO order.
- Note 2 This service call returns "E_ILUSE" if this service call is re-issued for the mutex that has been locked by the invoking task (multiple-locking of mutex).



Macro	Value	Description
E_OK 0 Normal completion.		Normal completion.
	-18	InvalidID number.
E_ID		- <i>mtxid</i> ≤ 0
		- mtxid > VTMAX_MTX
	-25	Context error.
		- This service call was issued from a non-task.
E CTX		- This service call was issued in the CPU locked state.
		- This service call was issued in the dispatching disabled state.
		- This service call was issued in the status "PSW.IPL > kernel interrupt mask level".
E MACV	-26	Memory access violation.
L_WAGV		- Stack pointer points out of user stack for invoking task.
	-28	Illegal use of service call.
E ILUSE		- The invoking task has already locked the target mutex.
_		 Ceiling priority violation (the base priority of the invoking task < the ceiling priority of the target mutex)
E NOEXS	-42	Non-existent object.
E_NOEX3		- The mutex specified by <i>mtxid</i> does not exist.
E RLWAI	-49	Forced release from the WAITING state.
L_IXLVVAI		- Accept rel_wai/irel_wai while waiting.
E DLT	-51	Waiting object deleted.
L_DLI	-51	- Accept del_mtx while waiting.

ploc_mtx

Outline

Lock mutex (polling).

C format

ER ploc_mtx (ID mtxid);

Parameter(s)

I/O		Parameter	Description
I	ID	mtxid;	ID number of the mutex.

Explanation

This service call locks the mutex specified by parameter *mtxid*.

If the target mutex could not be locked (another task has been locked) when this service call is issued but "E_TMOUT" is returned.

When the mutex is locked, this service call changes the current priority of the invoking task to the ceiling priority of the target mutex. However, this service call does not change the current priority when the invoking task has locked other mutexes and the ceiling priority of the target mutex is lower than or equal to the ceiling priority of the locked mutexes.

Note

This service call returns "E_ILUSE" if this service call is re-issued for the mutex that has been locked by the invoking task (multiple-locking of mutex).

Macro	Value	Description	
E_OK	0	Normal completion.	
E_ID	-18	Invalid ID number. - mtxid ≤ 0 - mtxid > VTMAX_MTX	
E_CTX	-25	Context error. - This service call was issued from a non-task. - This service call was issued in the dispatching disabled state. - This service call was issued in the status "PSW.IPL > kernel interrupt mask level".	
E_MACV	-26	Memory access violation. - Stack pointer points out of user stack for invoking task.	

Macro	Value	Description
E_ILUSE	-28	Illegal use of service call. - The invoking task has already locked the target mutex. - Ceiling priority violation (the base priority of the invoking task < the ceiling priority of the target mutex)
E_NOEXS -42		Non-existent object. - The mutex specified by <i>mtxid</i> does not exist.
E_TMOUT -50		Polling failure.

tloc_mtx

Outline

Lock mutex (with time-out).

C format

ER tloc_mtx (ID mtxid, TMO tmout);

Parameter(s)

I/O	Parameter			Description
I	ID	mtxid;	ID number of t	he mutex.
I	TMO	tmout;	Specified time- TMO_FEVR: TMO_POL: Value:	out (in millisecond). Waiting forever. Polling. Specified time-out.

Explanation

This service call locks the mutex specified by parameter *mtxid*.

If the target mutex could not be locked (another task has been locked) when this service call is issued, this service call queues the invoking task to the target mutex wait queue and moves it from the RUNNING state to the WAITING state with time-out (mutex wait state).

The WAITING state for a mutex is cancelled in the following cases.

WAITING State for a Mutex Cancel Operation	Return Value
The locked state of the target mutex was cancelled as a result of issuing unl_mtx.	E_OK
The locked state of the target mutex was cancelled as a result of issuing ext_tsk.	E_OK
The locked state of the target mutex was cancelled as a result of issuing exd_tsk.	E_OK
The locked state of the target mutex was cancelled as a result of issuing ter_tsk.	E_OK
Forced release from waiting (accept rel_wai while waiting).	E_RLWAI
Forced release from waiting (accept irel_wai while waiting).	E_RLWAI
The time specified by tmout has elapsed.	E_TMOUT
Forced release from waiting (accept del_mtx while waiting).	E_DLT

When the mutex is locked, this service call changes the current priority of the invoking task to the ceiling priority of the target mutex. However, this service call does not change the current priority when the invoking task has locked other mutexes and the ceiling priority of the target mutex is lower than or equal to the ceiling priority of the locked mutexes.

Note 1 Invoking tasks are queued to the target mutex wait queue in task current priority order. Among tasks with the same priority, they are queued in FIFO order.



- Note 2 This service call returns "E_ILUSE" if this service call is re-issued for the mutex that has been locked by the invoking task (multiple-locking of mutex).
- Note 3 TMO_FEVR is specified for wait time *tmout*, processing equivalent to loc_mtx will be executed. When TMO_POL is specified, processing equivalent to ploc_mtx will be executed.

Macro	Value	Description	
E_OK	0	Normal completion.	
E_PAR	-17	Parameter error. - tmout < -1 - tmout > (0x7FFFFFFF - TIC_NUME) / TIC_DENO	
E_ID	-18	Invalid ID number. - mtxid ≤ 0 - mtxid > VTMAX_MTX	
E_CTX	-25	Context error. - This service call was issued from a non-task. - This service call was issued in the CPU locked state. - This service call was issued in the dispatching disabled state. - This service call was issued in the status "PSW.IPL > kernel interrupt mask level".	
E_MACV	-26	Memory access violation. - Stack pointer points out of user stack for invoking task.	
E_ILUSE	-28	Illegal use of service call. The invoking task has already locked the target mutex. Ceiling priority violation (the base priority of the invoking task < the ceiling priority of the target mutex)	
E_NOEXS	-42	Non-existent object. - The mutex specified by <i>mtxid</i> does not exist.	
E_RLWAI	-49	Forced release from the WAITING state Accept rel_wai/irel_wai while waiting.	
E_TMOUT	-50	Polling failure or specified time has elapsed.	
E_DLT	-51	Waiting object deleted Accept del_mtx while waiting.	

unl_mtx

Outline

Unlock mutex.

C format

ER unl_mtx (ID mtxid);

Parameter(s)

I/O		Parameter	Description
I	ID	mtxid;	ID number of the mutex.

Explanation

This service call unlocks the locked mutex specified by parameter *mtxid*.

If a task has been queued to the target mutex wait queue when this service call is issued, mutex lock processing is performed by the task (the first task in the wait queue) immediately after mutex unlock processing.

As a result, the task is unlinked from the wait queue and moves from the WAITING state (mutex wait state) to the READY state, or from the WAITING-SUSPENDED state to the SUSPENDED state. And this service call changes the current priority of the task to the ceiling priority of the target mutex. However, this service call does not change the current priority when the task has locked other mutexes and the ceiling priority of the target mutex is lower than or equal to the ceiling priority of the locked mutexes.

- Note 1 A locked mutex can be unlocked only by the task that locked the mutex.

 If this service call is issued for a mutex that was not locked by the invoking task, "E_ILUSE" is returned.

Macro	Value	Description	
E_OK	0	Normal completion.	
E_ID	-18	Invalid ID number. - mtxid ≤ 0 - mtxid > VTMAX_MTX	
E_CTX	-25	Context error. - This service call was issued from a non-task. - This service call was issued in the CPU locked state. - This service call was issued in the status "PSW.IPL > kernel interrupt mask level".	
E_MACV	-26	Memory access violation. - Stack pointer points out of user stack for invoking task.	



Macro	Value	Description
E_ILUSE	-28	Illegal use of service call. - The invoking task have not locked the target mutex.
E_NOEXS -42		Non-existent object. - The mutex specified by <i>mtxid</i> does not exist.

ref_mtx

Outline

Reference mutex state.

C format

```
ER ref_mtx (ID mtxid, T_RMTX *pk_rmtx);
```

Parameter(s)

I/O		Parameter	Description
I	ID	mtxid;	ID number of the mutex.
0	T_RMTX	*pk_rmtx;	Pointer to the packet returning the mutex state.

[Mutex state packet: T_RMTX]

```
typedef struct t_rmtx {
    ID htskid; /*Existence of locked mutex*/
    ID wtskid; /*Existence of waiting task*/
} T RMTX;
```

Explanation

This service call stores the detailed information of the mutex specified by parameter *mtxid* (existence of locked mutexes, waiting tasks, etc.) into the area specified by parameter *pk_rmtx*.

- htskid

Stores whether a task that is locking a mutex exists.

TSK_NONE: No applicable task

Value: ID number of the task locking the mutex

- wtskid

Stores whether a task is queued to the mutex wait queue.

TSK_NONE: No applicable task

Value: ID number of the task at the head of the wait queue

Macro	Value	Description	
E_OK	0	Normal completion.	
E_PAR -17 parameter error pk_rmtx == NULL		`	



Macro	Value	Description
E_ID -18		Invalid ID number. - mtxid ≤ 0 - mtxid > VTMAX_MTX
E_CTX	-25	Context error. - This service call was issued from a non-task. - This service call was issued in the CPU locked state. - This service call was issued in the status "PSW.IPL > kernel interrupt mask level".
E_MACV	-26	Memory access violation. The operand-write access to the area indicated by pk_rmtx has not been permitted to the invoking task
E_NOEXS	-42	Non-existent object. - The mutex specified by <i>mtxid</i> does not exist.

19.2.9 Extended synchronization and communication functions (message buffers)

The following shows the service calls provided by the RI600PX as the extended synchronization and communication functions (message buffers).

Table 19-13 Extended Synchronization and Communication Functions (Message Buffers)

Service Call	Function	Useful Range
cre_mbf	Create message buffer	Task
acre_mbf	Create message buffer (automatic ID assignment)	Task
del_mbf	Delete message buffer	Task
snd_mbf	Send to message buffer (waiting forever)	Task
psnd_mbf	Send to message buffer (polling)	Task
ipsnd_mbf	Send to message buffer (polling)	Non-task
tsnd_mbf	Send to message buffer (with time-out)	Task
rcv_mbf	Receive from message buffer (waiting forever)	Task
prcv_mbf	Receive from message buffer (polling)	Task
trcv_mbf	Receive from message buffer (with time-out)	Task
ref_mbf	Reference message buffer state	Task
iref_mbf	Reference message buffer state	Non-task

cre_mbf acre_mbf

Outline

Create message buffer.

C format

```
ER cre_mbf (ID mbfid, T_CMBF *pk_cmbf);
ER_ID acre_mbf ( T_CMBF *pk_cmbf );
```

Parameter(s)

I/O		Parameter	Description
I	ID	mbfid;	ID number of the message buffer.
ı	T_CMBF	*pk_cmbf;	Pointer to the packet containing the message buffer creation information.

[Message buffer creation information packet : T_CMBF]

```
typedef struct t_cmbf {
   ATR   mbfatr;   /*Message buffer attribute*/
   UINT   maxmsz;   /*Maximum message size (in bytes)*/
   UINT   mbfsz;   /*Size of the message buffer area (in bytes)*/
   VP   mbf;   /*Start address of the message buffer area*/
} T CMBF;
```

Explanation

This service call can be called from tasks that belong to Trusted Domain.

The cre_mbf creates a message buffer with message buffer ID indicated by *mbfid* according to the content of *pk_cmbf*. The acre_mbf creates a message buffer according to the content of *pk_cmbf*, and returns the created message buffer ID.

Message buffer attribute (*mbfatr*)
 Only TA TFIFO can be specified for *mbfatr*.

- TA_TFIFO (= 0x0000)

Task wait queue for sending is managed in FIFO order.

Note Task wait queue for receiving is managed in FIFO order.

2) Maximum message size (maxmsz)

Specify the maximum size of message which can be sent to this message buffer. The size of the reception area specified by rcv_mbf, prcv_mbf and trcv_mbf must be not less than maxmsz.

3) Size of the message buffer area (*mbfsz*), Start address of the message buffer area (*mbf*) The application acquires *mbfsz* bytes of message buffer area and specifies the start address for *mbf*. It is also possible to specify 0 as *mbfsz*. In this case, since message cannot be stored in the message buffer, the



message sending task or message receiving task that has performed its operation first will enter the WAITING state. The WAITING state of that task is canceled when the task of another side has performed its operation. Thus, message sending tasks and message receiving tasks are completely synchronized. Note, *mbf* is disregarded when *mbfsz* is 0.

- Note 1 The RI600PX is not concerned of anything of the access permission to the message buffer area. Usually, the message buffer area should be generated to the area other than memory objects and user stacks. When the message buffer area is generated in the memory object, a task with the operand-writie access permission to the memory object might rewrite message buffer area by mistake.
- Note 2 The μ ITRON4.0 specification defines the function that the kernel allocates message buffer area when NULL is specified for *mbf*. But RI600PX does not support this function.

Macro	Value	Description	
-	Positive value	Normal completion of acre_mbf. (Created message buffer ID)	
E_OK	0	Normal completion of cre_mbf.	
E_RSATR	-11	Reserved attribute - mbfatr != TA_TFIFO	
E_PAR	-17	Parameter error. - pk_cmbf == NULL - maxmsz == 0, maxmsz > 65528 - 0 < mbfsz < 8, mbfsz > 65532 - mbfsz == 0 and mbf + mbfsz > 0x100000000 - mbfsz == 0 and mbfsz < maxmsz + VTSZ_MBFTBL	
E_ID	-18	Invalid ID number. (only for cre_mbf) - mbfid < 0 - mbfid > VTMAX_MBF	
E_CTX	-25	Context error. - This service call was issued in the CPU locked state. - This service call was issued from non-task. - This service call was issued in the status "PSW.IPL > kernel interrupt mask level".	
E_MACV	-26	Memory access violation. Stack pointer points out of user stack for invoking task. The operand-read access to the area indicated by pk_cmbf has not been permitted to the invoking task.	
E_OACV	-27	Object access violation. - The invoking task does not belong to trusted domain.	
E_NOMEM	-33 Insufficient memory. - mbfsz != 0 and mbf == NULL		
E_NOID	-34	No ID number available.(only for acre_mbf)	
E_OBJ	Object state error. (only for cre_mbf) -41 -41 -41 -41 -41 -41		

del_mbf

Outline

Delete message buffer.

C format

ER del_mbf (ID mbfid);

Parameter(s)

I/O	Parameter	Description
I	ID mbfid;	ID number of the message buffer.

Explanation

This service call can be called from tasks that belong to Trusted Domain.

This service call deletes the message buffer indicated by *mbfid*.

When there are waiting tasks for the target message buffer by using snd_mbf, tsnd_mbf, rcv_mbf or trcv_mbf, this service call cancels the WAITING state of the tasks and returns E_DLT as a return value of the snd_mbf, tsnd_mbf, rcv_mbf or trcv_mbf.

Macro	Value	Description	
E_OK	0	Normal completion.	
E_ID	-18	Invalid ID number. - mbfid ≤ 0 - mbfid > VTMAX_MBF	
E_CTX	-25	Context error. - This service call was issued in the CPU locked state. - This service call was issued from non-task. - This service call was issued in the status "PSW.IPL > kernel interrupt mask level".	
E_MACV	-26	Memory access violation. - Stack pointer points out of user stack for invoking task.	
E_OACV	-27	Object access violation. - The invoking task does not belong to trusted domain.	
E_NOEXS	-42	Non-existent object. - The message buffer specified by <i>mbfid</i> does not exist.	

snd_mbf

Outline

Send to message buffer (waiting forever).

C format

```
ER tsnd_mbf (ID mbfid, VP msg, UINT msgsz);
```

Parameter(s)

I/O		Parameter	Description
I	ID	mbfid;	ID number of the message buffer.
I	VP	msg;	Pointer to the message to be sent.
I	UINT	msgsz;	Message size to be sent (in bytes).

Explanation

This service call processes as follows according to the situation of the message buffer specified by the parameter *mbfid*.

- There is a task in the reception wait queue.

 This service call transfers the message specified by parameter *msg* to the task in the top of the reception wait queue.

 As a result, the task is unlinked from the reception wait queue and moves from the WAITING state (message reception wait state) to the READY state, or from the WAITING-SUSPENDED state to the SUSPENDED state.
- There is no task neither in the reception wait queue and transmission wait queue and there is available space in the message buffer.

This service call stores the message specified by parameter *msg* to the message buffer. As a result, the size of available space in the target message buffer decreases by the amount calculated by the following expression.

The amount of decrease = up4(msgsz) + VTSZ MBFTBL

- There is no task neither in the reception wait queue and transmission wait queue and there is no available space in the message buffer, or there is a task in the transmission wait queue.
 - This service call queues the invoking task to the transmission wait queue of the target message buffer and moves it from the RUNNING state to the WAITING state (message transmission wait state).

The sending WAITING state for a message buffer is cancelled in the following cases.

Sending WAITING State for a Message Buffer Cancel Operation	Return Value
Available space was secured in the message buffer area as a result of issuing rcv_mbf.	E_OK
Available space was secured in the message buffer area as a result of issuing prcv_mbf.	E_OK
Available space was secured in the message buffer area as a result of issuing trcv_mbf.	E_OK



Sending WAITING State for a Message Buffer Cancel Operation	Return Value
The task at the top of the transmission wait queue was forcedly released from waiting by following either.	
- Forced release from waiting (accept rel_wai while waiting).	E_OK
- Forced release from waiting (accept irel_wai while waiting).	
- Forced release from waiting (accept ter_tsk while waiting).	
- The time specified by <i>tmout</i> for tsnd_mbf has elapsed.	
Forced release from waiting (accept rel_wai while waiting).	E_RLWAI
Forced release from waiting (accept irel_wai while waiting).	E_RLWAI
The message buffer is reset as a result of issuing vrst_mbf.	EV_RST
Forced release from waiting (accept del_mbf while waiting).	E_DLT

- Note 1 Message is written to the message buffer area in the order of the message transmission request.
- Note 2 Invoking tasks are queued to the transmission wait queue of the target message buffer in the FIFO order.

Macro	Value	Description	
E_OK	0	Normal completion.	
E_PAR	-17	Parameter error. - msgsz == 0 - msgsz > (Maximum message size specified at creation) - msg == NULL	
E_ID	-18	Invalid ID number. - mbfid ≤ 0 - mbfid > VTMAX_MBF	
E_CTX	-25	Context error. - This service call was issued from a non-task. - This service call was issued in the CPU locked state. - This service call was issued in the dispatching disabled state. - This service call was issued in the status "PSW.IPL > kernel interrupt mask level".	
E_MACV	-26	Memory access violation. - Stack pointer points out of user stack for invoking task. - The operand-read access to the area indicated by msg (start: msg, size: msgsz) has not been permitted to the invoking task.	
E_NOEXS	-42	Non-existent object. - The message buffer specified by <i>mbfid</i> does not exist.	
E_RLWAI	-49	Forced release from the WAITING state. - Accept rel_wai/irel_wai while waiting.	
E_DLT	-51	Waiting object deleted Accept del_mbf while waiting.	

Macro	Value	Description
EV_RST -127 Released from WAITING state by the object reset (vrst_mbf)		Released from WAITING state by the object reset (vrst_mbf)

psnd_mbf ipsnd_mbf

Outline

Send to message buffer (polling).

C format

```
ER     psnd_mbf (ID mbfid, VP msg, UINT msgsz);
ER     ipsnd mbf (ID mbfid, VP msg, UINT msgsz);
```

Parameter(s)

I/O		Parameter	Description
I	ID	mbfid;	ID number of the message buffer.
I	VP	msg;	Pointer to the message to be sent.
I	UINT	msgsz;	Message size to be sent (in bytes).

Explanation

These service calls process as follows according to the situation of the message buffer specified by the parameter mbfid.

- There is a task in the reception wait queue.
 - This service call transfers the message specified by parameter *msg* to the task in the top of the reception wait queue. As a result, the task is unlinked from the reception wait queue and moves from the WAITING state (message reception wait state) to the READY state, or from the WAITING-SUSPENDED state to the SUSPENDED state.
- There is no task neither in the reception wait queue and transmission wait queue and there is available space in the message buffer.
 - This service call stores the message specified by parameter *msg* to the message buffer. As a result, the size of available space in the target message buffer decreases by the amount calculated by the following expression.

The amount of decrease = up4(msgsz) + VTSZ_MBFTBL

- There is no task neither in the reception wait queue and transmission wait queue and there is no available space in the message buffer, or there is a task in the transmission wait queue.

These service calls return "E TMOUT".

Note Message is written to the message buffer area in the order of the message transmission request.

Macro	Value	Description	
E_OK	0	Normal completion.	



Macro	Value	Description	
E_PAR	-17	Parameter error. - msgsz == 0 - msgsz > (Maximum message size specified at creation) - msg == NULL	
E_ID	-18	Invalid ID number. - mbfid ≤ 0 - mbfid > VTMAX_MBF	
E_CTX	-25	Context error. - This service call was issued in the CPU locked state. - The ipsnd_mbf was issued from task. - The psnd_mbf was issued from non-task. - This service call was issued in the status "PSW.IPL > kernel interrupt mask level".	
E_MACV	-26	Memory access violation. (only for psnd_mbf) - Stack pointer points out of user stack for invoking task. - The operand-read access to the area indicated by <i>msg</i> (start : <i>msg</i> , size : <i>msgsz</i>) has not been permitted to the invoking task.	
E_NOEXS	-42	Non-existent object. - The message buffer specified by <i>mbfid</i> does not exist.	
E_TMOUT	-50	Polling failure.	

tsnd_mbf

Outline

Send to message buffer (with time-out).

C format

```
ER tsnd_mbf (ID mbfid, VP msg, UINT msgsz, TMO tmout);
```

Parameter(s)

I/O		Parameter	Description
I	ID	mbfid;	ID number of the message buffer.
I	VP	msg;	Pointer to the message to be sent.
I	UINT	msgsz;	Message size to be sent (in bytes).
ı	TMO	tmout;	Specified time-out (in millisecond). TMO_FEVR: Waiting forever. TMO_POL: Polling. Value: Specified time-out.

Explanation

This service call processes as follows according to the situation of the message buffer specified by the parameter *mbfid*.

- There is a task in the reception wait queue.
 - This service call transfers the message specified by parameter *msg* to the task in the top of the reception wait queue. As a result, the task is unlinked from the reception wait queue and moves from the WAITING state (message reception wait state) to the READY state, or from the WAITING-SUSPENDED state to the SUSPENDED state.
- There is no task neither in the reception wait queue and transmission wait queue and there is available space in the message buffer.
 - This service call stores the message specified by parameter *msg* to the message buffer. As a result, the size of available space in the target message buffer decreases by the amount calculated by the following expression.

The amount of decrease = up4(msgsz) + VTSZ MBFTBL

- There is no task neither in the reception wait queue and transmission wait queue and there is no available space in the message buffer, or there is a task in the transmission wait queue.

This service call queues the invoking task to the transmission wait queue of the target message buffer and moves it from the RUNNING state to the WAITING state with time (message transmission wait state).

The sending WAITING state for a message buffer is cancelled in the following cases.

Sending WAITING State for a Message Buffer Cancel Operation	Return Value
Available space was secured in the message buffer area as a result of issuing rcv_mbf.	E_OK
Available space was secured in the message buffer area as a result of issuing prcv_mbf.	E_OK
Available space was secured in the message buffer area as a result of issuing trcv_mbf.	E_OK



Sending WAITING State for a Message Buffer Cancel Operation	Return Value
The task at the top of the transmission wait queue was forcedly released from waiting by following either.	
- Forced release from waiting (accept rel_wai while waiting).	E_OK
- Forced release from waiting (accept irel_wai while waiting).	
- Forced release from waiting (accept ter_tsk while waiting).	
- The time specified by <i>tmout</i> for tsnd_mbf has elapsed.	
Forced release from waiting (accept rel_wai while waiting).	E_RLWAI
Forced release from waiting (accept irel_wai while waiting).	E_RLWAI
The message buffer is reset as a result of issuing vrst_mbf.	EV_RST
The time specified by <i>tmout</i> has elapsed.	E_TMOUT
Forced release from waiting (accept del_mbf while waiting).	E_DLT

- Note 1 Message is written to the message buffer area in the order of the message transmission request.
- Note 2 Invoking tasks are queued to the transmission wait queue of the target message buffer in the FIFO order.
- Note 3 TMO_FEVR is specified for wait time *tmout*, processing equivalent to snd_mbf will be executed. When TMO_POL is specified, processing equivalent to psnd_mbf will be executed.

Macro	Value	Description
E_OK	0	Normal completion.
E_PAR	-17	Parameter error. - msgsz == 0 - msgsz > (Maximum message size specified at creation) - msg == NULL - tmout < -1 - tmout > (0x7FFFFFFF - TIC_NUME) / TIC_DENO
E_ID	-18	Invalid ID number. - mbfid ≤ 0 - mbfid > VTMAX_MBF
E_CTX	-25	Context error. - This service call was issued from a non-task. - This service call was issued in the CPU locked state. - This service call was issued in the dispatching disabled state. - This service call was issued in the status "PSW.IPL > kernel interrupt mask level".
E_MACV	-26	Memory access violation. Stack pointer points out of user stack for invoking task. The operand-read access to the area indicated by <i>msg</i> (start : <i>msg</i> , size : <i>msgsz</i>) has not been permitted to the invoking task.

Macro	Value	Description
E_NOEXS	-42	Non-existent object. - The message buffer specified by <i>mbfid</i> does not exist.
E_RLWAI	-49	Forced release from the WAITING state. - Accept rel_wai/irel_wai while waiting.
E_TMOUT	-50	Polling failure or specified time has elapsed.
E_DLT	-51	Waiting object deleted Accept del_mbf while waiting.
EV_RST	-127	Released from WAITING state by the object reset (vrst_mbf)

rcv_mbf

Outline

Receive from message buffer (waiting forever).

C format

```
ER_UINT rcv_mbf (ID mbfid, VP msg);
```

Parameter(s)

I/O		Parameter	Description
ı	ID	mbfid;	ID number of the message buffer.
0	VP	msg;	Pointer to store the message.

Explanation

This service call processes as follows according to the situation of the message buffer specified by the parameter mbfid.

- There is a message in the message buffer.

This service call takes out the oldest message from the message buffer and stores the message to the area specified by *msg* and return the size of the message. As a result, the size of available space in the target message buffer increases by the amount calculated by the following expression.

The amount of increase = up4(Return value) + VTSZ_MBFTBL

In addition, this service call repeats the following processing until task in the transmission wait queue is lost or it becomes impossible to store the message in the message buffer.

- When there is a task in the transmission wait queue and there is available space in the message buffer for the message specified by the task in the top of the transmission wait queue, the task is unlinked from the transmission wait queue and moves from the WAITING state (message transmission wait state) to the READY state, or from the WAITING-SUSPENDED state to the SUSPENDED state. As a result, the size of available space in the target message buffer decreases by the amount calculated by the following expression.

The amount of decrease =up4(The message size sent by the task) + VTSZ MBFTBL

- There is no message in the message buffer and there is a task in the transmission wait queue.

This service call stores the message specified by the task in the top of the transmission wait queue to the area pointed by the parameter *msg*. As a result, the task is unlinked from the transmission wait queue and moves from the WAITING state (message transmission wait state) to the READY state, or from the WAITING-SUSPENDED state to the SUSPENDED state.

Note, this situation is caused only when the size of the message buffer is 0.

There is no message in the message buffer and there is no task in the transmission wait queue.
 This service call queues the invoking task to the reception wait queue of the target message buffer and moves it from the RUNNING state to the WAITING state (message reception wait state).

The receiving WAITING state for a message buffer is cancelled in the following cases.

Receiving WAITING State for a Message Buffer Cancel Operation	Return Value
Message was sent to the message buffer area as a result of issuing snd_mbf.	E_OK



Receiving WAITING State for a Message Buffer Cancel Operation	Return Value
Message was sent to the message buffer area as a result of issuing psnd_mbf.	E_OK
Message was sent to the message buffer area as a result of issuing ipsnd_mbf.	E_OK
Message was sent to the message buffer area as a result of issuing tsnd_mbf.	E_OK
Forced release from waiting (accept rel_wai while waiting).	E_RLWAI
Forced release from waiting (accept irel_wai while waiting).	E_RLWAI
Forced release from waiting (accept del_mbf while waiting).	E_DLT

- Note 1 The maximum message size is defined at creating the message buffer. The size of the area pointed by *msg* must be not less than the maximum message size.
- Note 2 Invoking tasks are queued to the reception wait queue of the target message buffer in the order of the message reception request.

Macro	Value	Description	
-	Positive value	Normal completion (the size of the received message).	
E PAR	-17	Parameter error.	
L_I AIX	-17	- msg == NULL	
		Invalid ID number.	
E_ID	-18	- <i>mbfid</i> ≤ 0	
		- mbfid > VTMAX_MBF	
		Context error.	
		- This service call was issued from a non-task.	
E CTX	-25	- This service call was issued in the CPU locked state.	
	25	- This service call was issued in the dispatching disabled state.	
		- This service call was issued in the status "PSW.IPL > kernel interrupt mask level".	
		Memory access violation.	
5 MAC)/	00	- Stack pointer points out of user stack for invoking task.	
E_MACV	-26	 The operand-write access to the area indicated by msg (start: msg, size: maximum message size specified at creation) has not been permitted to the invoking task. 	
E_NOEXS	-42	Non-existent object.	
E_NOEXS	-42	- The message buffer specified by <i>mbfid</i> does not exist.	
E DIMAI	40	Forced release from the WAITING state.	
E_RLWAI	-49	- Accept rel_wai/irel_wai while waiting.	
E DLT	-51	Waiting object deleted.	
E_DLI	-01	- Accept del_mbf while waiting.	

prcv_mbf

Outline

Receive from message buffer (polling).

C format

```
ER_UINT prcv_mbf (ID mbfid, VP msg);
```

Parameter(s)

1/0	0		Parameter	Description
I	I	ID	mbfid;	ID number of the message buffer.
C)	VP	msg;	Pointer to store the message.

Explanation

- There is a message in the message buffer.

This service call takes out the oldest message from the message buffer and stores the message to the area specified by *msg* and return the size of the message. As a result, the size of available space in the target message buffer increases by the amount calculated by the following expression.

The amount of increase = up4(Return value) + VTSZ MBFTBL

In addition, this service call repeats the following processing until task in the transmission wait queue is lost or it becomes impossible to store the message in the message buffer.

- When there is a task in the transmission wait queue and there is available space in the message buffer for the message specified by the task in the top of the transmission wait queue, the task is unlinked from the transmission wait queue and moves from the WAITING state (message transmission wait state) to the READY state, or from the WAITING-SUSPENDED state to the SUSPENDED state. As a result, the size of available space in the target message buffer decreases by the amount calculated by the following expression.

The amount of decrease =up4(The message size sent by the task) + VTSZ MBFTBL

- There is no message in the message buffer and there is a task in the transmission wait queue.

This service call stores the message specified by the task in the top of the transmission wait queue to the area pointed by the parameter *msg*. As a result, the task is unlinked from the transmission wait queue and moves from the WAITING state (message transmission wait state) to the READY state, or from the WAITING-SUSPENDED state to the SUSPENDED state.

Note, this situation is caused only when the size of the message buffer is 0.

- There is no message in the message buffer and there is no task in the transmission wait queue. This service call returns "E_TMOUT".

Note The maximum message size is defined at creating the message buffer. The size of the area pointed by *msg* must be not less than the maximum message size.



Macro	Value	Description	
-	Positive value	Normal completion (the size of the received message).	
E PAR	-17	Parameter error.	
	,,	- msg == NULL	
		Invalid ID number.	
E_ID	-18	- <i>mbfid</i> <u>≤</u> 0	
		- mbfid > VTMAX_MBF	
		Context error.	
		- This service call was issued from a non-task.	
E_CTX	-25	- This service call was issued in the CPU locked state.	
		- This service call was issued in the status "PSW.IPL > kernel interrupt mask level".	
		Memory access violation.	
ov	00	- Stack pointer points out of user stack for invoking task.	
E_MACV	-26	 The operand-write access to the area indicated by msg (start : msg, size : maximum message size specified at creation) has not been permitted to the invoking task. 	
E NOEXS	-42	Non-existent object.	
L_NOLXS		- The message buffer specified by <i>mbfid</i> does not exist.	
E_TMOUT	-50	Polling failure.	

trcv_mbf

Outline

Receive from message buffer (with time-out).

C format

```
ER_UINT trcv_mbf (ID mbfid, VP msg, TMO tmout);
```

Parameter(s)

I/O		Parameter	Description
I	ID	mbfid;	ID number of the message buffer.
0	VP	msg;	Pointer to store the message.
I	TMO	tmout;	Specified time-out (in millisecond). TMO_FEVR: Waiting forever. TMO_POL: Polling. Value: Specified time-out.

Explanation

This service call processes as follows according to the situation of the message buffer specified by the parameter mbfid.

- There is a message in the message buffer.

This service call takes out the oldest message from the message buffer and stores the message to the area specified by *msg* and return the size of the message. As a result, the size of available space in the target message buffer increases by the amount calculated by the following expression.

The amount of increase = up4(Return value) + VTSZ MBFTBL

In addition, this service call repeats the following processing until task in the transmission wait queue is lost or it becomes impossible to store the message in the message buffer.

- When there is a task in the transmission wait queue and there is available space in the message buffer for the message specified by the task in the top of the transmission wait queue, the task is unlinked from the transmission wait queue and moves from the WAITING state (message transmission wait state) to the READY state, or from the WAITING-SUSPENDED state to the SUSPENDED state. As a result, the size of available space in the target message buffer decreases by the amount calculated by the following expression.

The amount of decrease =up4(The message size sent by the task) + VTSZ MBFTBL

- There is no message in the message buffer and there is a task in the transmission wait queue.
 - This service call stores the message specified by the task in the top of the transmission wait queue to the area pointed by the parameter *msg*. As a result, the task is unlinked from the transmission wait queue and moves from the WAITING state (message transmission wait state) to the READY state, or from the WAITING-SUSPENDED state to the SUSPENDED state.

Note, this situation is caused only when the size of the message buffer is 0.

There is no message in the message buffer and there is no task in the transmission wait queue.

This service call queues the invoking task to the reception wait queue of the target message buffer and moves it from the RUNNING state to the WAITING state with time (message reception wait state).

The receiving WAITING state for a message buffer is cancelled in the following cases.



Receiving WAITING State for a Message Buffer Cancel Operation	Return Value
Message was sent to the message buffer area as a result of issuing snd_mbf.	E_OK
Message was sent to the message buffer area as a result of issuing psnd_mbf.	E_OK
Message was sent to the message buffer area as a result of issuing ipsnd_mbf.	E_OK
Message was sent to the message buffer area as a result of issuing tsnd_mbf.	E_OK
Forced release from waiting (accept rel_wai while waiting).	E_RLWAI
Forced release from waiting (accept irel_wai while waiting).	E_RLWAI
The time specified by <i>tmout</i> has elapsed.	E_TMOUT
Forced release from waiting (accept del_mbf while waiting).	E_DLT

- Note 1 The maximum message size is defined at creating the message buffer. The size of the area pointed by *msg* must be not less than the maximum message size.
- Note 2 Invoking tasks are queued to the reception wait queue of the target message buffer in the order of the message reception request.
- Note 3 TMO_FEVR is specified for wait time *tmout*, processing equivalent to rcv_mbf will be executed. When TMO_POL is specified, processing equivalent to prcv_mbf will be executed.

Macro	Value	Description	
-	Positive value	Normal completion (the size of the received message).	
E_PAR	-17	Parameter error. - msg == NULL - tmout < -1 - tmout > (0x7FFFFFFF - TIC_NUME) / TIC_DENO	
E_ID	-18	Invalid ID number. - mbfid ≤ 0 - mbfid > VTMAX_MBF	
E_CTX	-25	Context error. - This service call was issued from a non-task. - This service call was issued in the CPU locked state. - This service call was issued in the dispatching disabled state. - This service call was issued in the status "PSW.IPL > kernel interrupt mask level".	
E_MACV	-26	Memory access violation. Stack pointer points out of user stack for invoking task. The operand-write access to the area indicated by <i>msg</i> (start : <i>msg</i> , size : maximum message size specified at creation) has not been permitted to the invoking task.	
E_NOEXS	-42	Non-existent object. - The message buffer specified by <i>mbfid</i> does not exist.	

Macro	Value	Description
E_RLWAI	-49	Forced release from the WAITING state Accept rel_wai/irel_wai while waiting.
E_TMOUT	-50	Polling failure or specified time has elapsed.
E_DLT	-51	Waiting object deleted Accept del_mbf while waiting.

ref_mbf iref_mbf

Outline

Reference message buffer state.

C format

```
ER      ref_mbf (ID mbfid, T_RMBF *pk_rmbf);
ER      iref mbf (ID mbfid, T RMBF *pk rmbf);
```

Parameter(s)

I/O		Parameter	Description
I	ID	mbfid;	ID number of the message.
0	T_RMBF	*pk_rmbf;	Pointer to the packet returning the message buffer state.

[Message buffer state packet: T_RMBF]

Explanation

These service calls store the detailed information of the message buffer (existence of waiting tasks, number of data elements in the message buffer, etc.) specified by parameter *mbfid* into the area specified by parameter *pk_rmbf*.

- stskid

Stores whether a task is queued to the transmission wait queue of the message buffer.

TSK_NONE: No applicable task

Value: ID number of the task at the head of the transmission wait queue

- rtskid

Stores whether a task is queued to the reception wait queue of the message buffer.

TSK_NONE: No applicable task

Value: ID number of the task at the head of the reception wait queue

- smsgcnt

Stores the number of message elements in message buffer.

- fmbfsz

Stores available size of the message buffer (in bytes).



Macro	Value	Description	
E_OK	0	Normal completion.	
E_PAR	-17	Parameter error.	
		- pk_rmbf == NULL	
E_ID	-18	Invalid ID number. - mbfid ≤ 0 - mbfid > VTMAX_MBF	
E_CTX	-25	Context error. - This service call was issued in the CPU locked state. - This service call was issued in the status "PSW.IPL > kernel interrupt mask level". Note When the iref_mbf is issued from task or the ref_mbf is issued from non-task, the context error is not detected and normal operation of the system is not guaranteed.	
E_MACV	-26	Memory access violation. (only for ref_mbf) - The operand-write access to the area indicated by pk_rmbf has not been permitted to the invoking task.	
E_NOEXS	-42	Non-existent object. - The message buffer specified by <i>mbfid</i> does not exist.	

19.2.10 Memory pool management functions (fixed-sized memory pools)

The following shows the service calls provided by the RI600PX as the memory pool management functions (fixed-sized memory pools).

Table 19-14 Memory Pool Management Functions (Fixed-Sized Memory Pools)

Service Call	Function	Useful Range
cre_mpf	Create fixed-sized memory pool	Task
acre_mpf	Create fixed-sized memory pool (automatic ID assignment)	Task
del_mpf	Delete fixed-sized memory pool	Task
get_mpf	Acquire fixed-sized memory block (waiting forever)	Task
pget_mpf	Acquire fixed-sized memory block (polling)	Task
ipget_mpf	Acquire fixed-sized memory block (polling)	Non-task
tget_mpf	Acquire fixed-sized memory block (with time-out)	Task
rel_mpf	Release fixed-sized memory block	Task
irel_mpf	Release fixed-sized memory block	Non-task
ref_mpf	Reference fixed-sized memory pool state	Task
iref_mpf	Reference fixed-sized memory pool state	Non-task

cre_mpf acre_mpf

Outline

Create fixed-sized memory pool.

C format

Parameter(s)

I/O		Parameter	Description
I	ID	mpfid;	ID number of the fixed-sized memory pool.
I	T_CMPF	*pk_cmpf;	Pointer to the packet containing the fixed-sized memory pool creation information.

[Fixed-sized memory pool creation information packet: T_CMPF]

```
typedef struct t_cmpf {
   ATR   mpfatr; /*fixed-sized memory pool attribute*/
   UINT   blkcnt; /*Total number of memory blocks*/
   UINT   blksz; /*Memory block size (in bytes)*/
   VP   mpf; /*Start address of the fixed-sized memory pool area*/
   VP   mpfmb; /*Start address of the fixed-sized memory pool management area*/
} T_CMPF;
```

Explanation

This service call can be called from tasks that belong to Trusted Domain.

The cre_mpf creates a fixed-sized memory pool with fixed-sized memory pool ID indicated by *mpfid* according to the content of *pk_cmpf*. The acre_mpf creates a fixed-sized memory pool according to the content of *pk_cmpf*, and returns the created fixed-sized memory pool ID.

1) Fixed-sized memory pool attribute (*mpfatr*) The following are specified for *mpfatr*.

```
mpfatr := (TA\_TFIFO | TA\_TPRI)
```

- TA_TFIFO (= 0x0000)

Task wait queue is managed in FIFO order.

- TA TPRI (= 0x0001)

Task wait queue is managed in task current priority order. Among tasks with the same priority, they are queued in FIFO order.

2) Total number of memory blocks (*blkcnt*), memory block size (*blksz*), Start address of the fixed-sized memory pool area (*mpf*)



The application acquires TSZ_MPF(blkcnt, blksz) bytes of fixed-sized memory pool area and specifies the start address for mpf.

- Note 1 For details of TSZ MPF macro, refer to "18.3.3 Macros for Fixed-sized Memory Pool".
- Note 2 The RI600PX is not concerned of anything of the access permission to the fixed-sized memory pool area. To access to the memory block from task, the memory pool area must be in the memory object with appropriate permission.
 - Note, the RI600PX generates management tables in the memory pool area. If the management table is rewritten by allocation, correct system operation cannot be guaranteed.
- Note 3 The µITRON4.0 specification defines the function that the kernel allocates fixed-sized memory pool area when NULL is specified for *mpf*. But RI600PX does not support this function.
- Note 4 The alignment number of memory block is 1. Please perform the following, in order to enlarge the alignment number of memory blocks.
 - Specify the memory block size to a multiple of the desired alignment number at fixed-sized memory pool creation.
 - Make the start address of the fixed-sized memory pool area into the address of the desired alignment number.
- 3) Start address of the fixed-sized memory pool management area (*mpfmb*)

 The application acquires TSZ_MPFMB(*blkcnt*, *blksz*) bytes of fixed-sized memory pool management area and specifies the start address for *mpfmb*.
 - Note 1 For details of TSZ MPFMB macro, refer to "18.3.3 Macros for Fixed-sized Memory Pool".
 - Note 2 The RI600PX is not concerned of anything of the access permission to the fixed-sized memory pool management area. Usually, the fixed-sized memory pool management area should be generated to the area other than memory objects and user stacks. When the fixed-sized memory pool management area is generated in the memory object, a task with the operand-write access permission to the memory object might rewrite the fixed-sized memory pool management area by mistake.

Macro	Value	Description
-	Positive value	Normal completion of acre_mpf. (Created fixed-sized memory pool ID)
E_OK	0	Normal completion of cre_mpf.
E_RSATR	-11	Reserved attribute - Either of bits in <i>mpfatr</i> except bit0 is 1.
E_PAR	-17	Parameter error. - pk_cmpf == NULL - blkcnt == 0, blkcnt > 65535 - blksz == 0, blksz > 65535 - TSZ_MPF(blkcnt, blksz) > VTMAX_AREASIZE - mpf + TSZ_MPF(blkcnt, blksz) > 0x100000000
E_ID	-18	Invalid ID number. (only for cre_mpf) - mpfid < 0 - mpfid > VTMAX_MPF



Macro	Value	Description
		Context error.
		- This service call was issued in the CPU locked state.
E_CTX	-25	- This service call was issued from non-task.
		- This service call was issued in the status "PSW.IPL > kernel interrupt mask level".
		Memory access violation.
E MACV	-26	- Stack pointer points out of user stack for invoking task.
		 The operand-read access to the area indicated by pk_cmpf has not been permitted to the invoking task.
E 046)/	-27	Object access violation.
E_OACV		- The invoking task does not belong to trusted domain.
	-33	Insufficient memory.
E_NOMEM		- mpf == NULL
		- mpfmb == NULL
E_NOID	-34	No ID number available.(only for acre_mpf)
E OB I	44	Object state error. (only for cre_mpf)
E_OBJ	-41	- The fixed-sized memory pool specified by <i>mpfid</i> exists.

del_mpf

Outline

Delete fixed-sized memory pool.

C format

ER del_mpf (ID mpfid);

Parameter(s)

I/O		Parameter	Description
I	ID	mpfid;	ID number of the fixed-sized memory pool.

Explanation

This service call can be called from tasks that belong to Trusted Domain.

This service call deletes the fixed-sized memory pool indicated by *mpfid*.

When there are waiting tasks for the target fixed-sized memory pool by using get_mpf or tget_mpf, this service call cancels the WAITING state of the tasks and returns E_DLT as a return value of the get_mpf or tget_mpf.

Macro	Value	Description	
E_OK	0	Normal completion.	
E_ID	-18	Invalid ID number. - mpfid ≤ 0 - mpfid > VTMAX_MPF	
E_CTX	-25	Context error. - This service call was issued in the CPU locked state. - This service call was issued from non-task. - This service call was issued in the status "PSW.IPL > kernel interrupt mask level".	
E_MACV	-26	Memory access violation. - Stack pointer points out of user stack for invoking task.	
E_OACV	-27	Object access violation. - The invoking task does not belong to trusted domain.	
E_NOEXS	-42	Non-existent object. - The fixed-sized memory pool specified by <i>mpfid</i> does not exist.	

get_mpf

Outline

Acquire fixed-sized memory block (waiting forever).

C format

```
ER get_mpf (ID mpfid, VP *p_blk);
```

Parameter(s)

I/O		Parameter	Description
I	ID	mpfid;	ID number of the fixed-sized memory pool.
0	VP	*p_blk;	Start address of the acquired memory block.

Explanation

This service call acquires the fixed-sized memory block from the fixed-sized memory pool specified by parameter mpfid and stores the start address in the area specified by parameter p_blk .

If no fixed-size memory blocks could be acquired from the target fixed-size memory pool (no available fixed-size memory blocks exist) when this service call is issued, this service call does not acquire the fixed-size memory block but queues the invoking task to the target fixed-size memory pool wait queue and moves it from the RUNNING state to the WAITING state (fixed-size memory block acquisition wait state).

The WAITING state for a fixed-sized memory block is cancelled in the following cases.

WAITING State for a Fixed-sized Memory Block Cancel Operation	Return Value
A fixed-sized memory block was returned to the target fixed-sized memory pool as a result of issuing rel_mpf.	E_OK
A fixed-sized memory block was returned to the target fixed-sized memory pool as a result of issuing irel_mpf.	E_OK
Forced release from waiting (accept rel_wai while waiting).	E_RLWAI
Forced release from waiting (accept irel_wai while waiting).	E_RLWAI
The fixed-sized memory pool is reset as a result of issuing vrst_mpf.	EV_RST
Forced release from waiting (accept del_mpf while waiting).	E_DLT

- Note 1 Invoking tasks are queued to the target fixed-size memory pool wait queue in the order defined at creating the fixed-sized memory pool. (FIFO order or current priority order).
- Note 2 The contents of the block are undefined.
- Note 3 The alignment number of memory block is 1. Please perform the following, in order to enlarge the alignment number of memory blocks.
 - Specify the memory block size to a multiple of the desired alignment number at creating the fixed-sized memory pool.
 - Make the start address of the fixed-sized memory pool area into the address of the desired alignment number.



Macro	Value	Description
E_OK	0	Normal completion.
E_PAR	-17	Parameter error.
		- <i>p_blk</i> == NULL
E_ID	-18	Invalid ID number.
		- <i>mpfid</i> ≤ 0
		- mpfid > VTMAX_MPF
E CTX	-25	Context error.
		- This service call was issued from a non-task.
		- This service call was issued in the CPU locked state.
		- This service call was issued in the dispatching disabled state.
		- This service call was issued in the status "PSW.IPL > kernel interrupt mask level".
	-26	Memory access violation.
E_MACV		- Stack pointer points out of user stack for invoking task.
		 The operand-write access to the area indicated by p_blk has not been permitted to the invoking task.
E_NOEXS	-42	Non-existent object.
		- The fixed-sized memory pool specified by <i>mpfid</i> does not exist.
E_RLWAI	-49	Forced release from the WAITING state.
		- Accept rel_wai/irel_wai while waiting.
E_DLT	-51	Waiting object deleted.
		- Accept del_mpf while waiting.
EV_RST	-127	Released from WAITING state by the object reset (vrst_mpf)

pget_mpf ipget_mpf

Outline

Acquire fixed-sized memory block (polling).

C format

```
ER      pget_mpf (ID mpfid, VP *p_blk);
ER      ipget mpf (ID mpfid, VP *p blk);
```

Parameter(s)

I/O	Parameter	Description
I	ID mpfid;	ID number of the fixed-sized memory pool.
0	VP *p_blk;	Start address of the acquired memory block.

Explanation

This service call acquires the fixed-sized memory block from the fixed-sized memory pool specified by parameter mpfid and stores the start address in the area specified by parameter p_blk .

If a fixed-sized memory block could not be acquired from the target fixed-sized memory pool (no available fixed-sized memory blocks exist) when this service call is issued, fixed-sized memory block acquisition processing is not performed but "E_TMOUT" is returned.

- Note 1 The contents of the block are undefined.
- Note 2 The alignment number of memory block is 1. Please perform the following, in order to enlarge the alignment number of memory blocks.
 - Specify the memory block size to a multiple of the desired alignment number at creating the fixed-sized memory pool.
 - Make the start address of the fixed-sized memory pool area into the address of the desired alignment number.

Macro	Value	Description
E_OK	0	Normal completion.
E_PAR	-17	Parameter error p_blk == NULL
E_ID	-18	Invalid ID number. - mpfid ≤ 0 - mpfid > VTMAX_MPF



Macro	Value	Description	
E_CTX	-25	Context error. This service call was issued in the CPU locked state. This service call was issued in the status "PSW.IPL > kernel interrupt mask level". Note When the ipget_mpf is issued from task or the pget_mpf is issued from non-task, the context error is not detected and normal operation of the system is not guaranteed.	
E_MACV	-26	 Memory access violation. (only for pget_mpf) Stack pointer points out of user stack for invoking task. The operand-write access to the area indicated by p_blk has not been permitted to the invoking task. 	
E_NOEXS	-42	Non-existent object. - The fixed-sized memory pool specified by <i>mpfid</i> does not exist.	
E_TMOUT	-50	-50 Polling failure.	

tget_mpf

Outline

Acquire fixed-sized memory block (with time-out).

C format

```
ER tget_mpf (ID mpfid, VP *p_blk, TMO tmout);
```

Parameter(s)

I/O		Parameter	Description
I	ID	mpfid;	ID number of the fixed-sized memory pool.
0	VP	*p_blk;	Start address of the acquired memory block.
I	TMO	tmout;	Specified time-out (in millisecond). TMO_FEVR: Waiting forever. TMO_POL: Polling. Value: Specified time-out.

Explanation

This service call acquires the fixed-sized memory block from the fixed-sized memory pool specified by parameter mpfid and stores the start address in the area specified by parameter p_blk .

If no fixed-size memory blocks could be acquired from the target fixed-size memory pool (no available fixed-size memory blocks exist) when this service call is issued, this service call does not acquire the fixed-size memory block but queues the invoking task to the target fixed-size memory pool wait queue and moves it from the RUNNING state to the WAITING state with time-out (fixed-size memory block acquisition wait state).

The WAITING state for a fixed-sized memory block is cancelled in the following cases.

WAITING State for a Fixed-sized Memory Block Cancel Operation	Return Value
A fixed-sized memory block was returned to the target fixed-sized memory pool as a result of issuing rel_mpf.	E_OK
A fixed-sized memory block was returned to the target fixed-sized memory pool as a result of issuing irel_mpf.	E_OK
Forced release from waiting (accept rel_wai while waiting).	E_RLWAI
Forced release from waiting (accept irel_wai while waiting).	E_RLWAI
The fixed-sized memory pool is reset as a result of issuing vrst_mpf.	EV_RST
The time specified by tmout has elapsed.	E_TMOUT
Forced release from waiting (accept del_mpf while waiting).	E_DLT

Note 1 Invoking tasks are queued to the target fixed-size memory pool wait queue in the order defined at creating the fixed-sized memory pool. (FIFO order or current priority order).

Note 2 The contents of the block are undefined.



- Note 3 The alignment number of memory block is 1. Please perform the following, in order to enlarge the alignment number of memory blocks.
 - Specify the memory block size to a multiple of the desired alignment number at creating the fixed-sized memory pool.
 - Make the start address of the fixed-sized memory pool area into the address of the desired alignment
- Note 4 TMO_FEVR is specified for wait time *tmout*, processing equivalent to get_mpf will be executed. When TMO_POL is specified, processing equivalent to pget_mpf will be executed.

Macro	Value	Description	
E_OK	0	Normal completion.	
E_PAR	-17	Parameter error. - p_b/lk == NULL - tmout < -1 - tmout > (0x7FFFFFFF - TIC_NUME) / TIC_DENO	
E_ID	-18	Invalid ID number. - mpfid ≤ 0 - mpfid > VTMAX_MPF	
E_CTX	-25	Context error. - This service call was issued from a non-task. - This service call was issued in the CPU locked state. - This service call was issued in the dispatching disabled state. - This service call was issued in the status "PSW.IPL > kernel interrupt mask level".	
E_MACV	-26	Memory access violation. Stack pointer points out of user stack for invoking task. The operand-write access to the area indicated by <i>p_blk</i> has not been permitted to the invoking task.	
E_NOEXS	-42	Non-existent object. - The fixed-sized memory pool specified by <i>mpfid</i> does not exist.	
E_RLWAI	-49	Forced release from the WAITING state. - Accept rel_wai/irel_wai while waiting.	
E_TMOUT	-50	Polling failure or specified time has elapsed.	
E_DLT	-51	Waiting object deleted Accept del_mpf while waiting.	
EV_RST	-127	Released from WAITING state by the object reset (vrst_mpf)	

rel_mpf irel_mpf

Outline

Release fixed-sized memory block.

C format

```
ER     rel_mpf (ID mpfid, VP blk);
ER     irel mpf (ID mpfid, VP blk);
```

Parameter(s)

I/O		Parameter	Description
I	ID	mpfid;	ID number of the fixed-sized memory pool.
I	VP	blk;	Start address of the memory block to be released.

Explanation

This service call returns the fixed-sized memory block specified by parameter *blk* to the fixed-sized memory pool specified by parameter *mpfid*.

If a task is queued to the target fixed-sized memory pool wait queue when this service call is issued, fixed-sized memory block return processing is not performed but fixed-sized memory blocks are returned to the relevant task (first task of wait queue).

As a result, the relevant task is unlinked from the wait queue and is moved from the WAITING state (WAITING state for a fixed-sized memory block) to the READY state, or from the WAITING-SUSPENDED state to the SUSPENDED state.

Macro	Value	Description	
E_OK	0	Normal completion.	
E_PAR	-17	Parameter error. - blk == NULL - blk is illegal.	
Invalid ID number. E_ID		- <i>mpfid</i> ≤ 0	

Macro	Value	Description	
E_CTX	-25	Context error. - This service call was issued in the CPU locked state. - The irel_mpf was issued from task. - The rel_mpf was issued from non-task. - This service call was issued in the status "PSW.IPL > kernel interrupt mas level".	
E_MACV	-26	Memory access violation. (only for rel_mpf) - Stack pointer points out of user stack for invoking task.	
E_NOEXS	-42	Non-existent object. - The fixed-sized memory pool specified by <i>mpfid</i> does not exist.	

ref_mpf iref_mpf

Outline

Reference fixed-sized memory pool state.

C format

```
ER ref_mpf (ID mpfid, T_RMPF *pk_rmpf);
ER iref_mpf (ID mpfid, T_RMPF *pk_rmpf);
```

Parameter(s)

I/O	Parameter		Description
I	ID	mpfid;	ID number of the fixed-sized memory pool.
0	T_RMPF	*pk_rmpf;	Pointer to the packet returning the fixed-sized memory pool state.

[Fixed-sized memory pool state packet: T_RMPF]

Explanation

Stores fixed-sized memory pool state packet (ID number of the task at the head of the wait queue, number of free memory blocks, etc.) of the fixed-sized memory pool specified by parameter *mpfid* in the area specified by parameter *pk_rmpf*.

- wtskid

Stores whether a task is queued to the fixed-size memory pool.

TSK NONE: No applicable task

Value: ID number of the task at the head of the wait queue

- fblkcnt

Stores the number of free memory blocks.

Macro	Value	Description	
E_OK	0	Normal completion.	
E_PAR	-17	Parameter error pk_rmpf == NULL	



Macro	Value	Description	
		Invalid ID number.	
E_ID	-18	- <i>mpfid</i> ≤ 0	
		- mpfid > VTMAX_MPF	
		Context error.	
	-25	- This service call was issued in the CPU locked state.	
E_CTX		- This service call was issued in the status "PSW.IPL > kernel interrupt mask level".	
		Note When the iref_mpf is issued from task or the ref_mpf is issued from non-task, the context error is not detected and normal operation of the system is not guaranteed.	
		Memory access violation. (only for ref_mpf)	
E_MACV	-26	 The operand-write access to the area indicated by pk_rmpf has not been permitted to the invoking task. 	
E NOEVS	-42	Non-existent object.	
E_NOEXS		- The fixed-sized memory pool specified by <i>mpfid</i> does not exist.	

19.2.11 Memory pool management functions (variable-sized memory pools)

The following shows the service calls provided by the RI600PX as the memory pool management functions (variable-sized memory pools).

Table 19-15 Memory Pool Management Functions (Variable-Sized Memory Pools)

Service Call	Function	Useful Range
cre_mpl	Create variable-sized memory pool	Task
acre_mpl	Create variable-sized memory pool (automatic ID assignment)	Task
del_mpl	Delete variable-sized memory pool	Task
get_mpl	Acquire variable-sized memory block (waiting forever)	Task
pget_mpl	Acquire variable-sized memory block (polling)	Task
ipget_mpl	Acquire variable-sized memory block (polling)	Non-task
tget_mpl	Acquire variable-sized memory block (with time-out)	Task
rel_mpl	Release variable-sized memory block	Task
ref_mpl	Reference variable-sized memory pool state	Task
iref_mpl	Reference variable-sized memory pool state	Non-task

cre_mpl acre_mpl

Outline

Create variable-sized memory pool.

C format

```
ER cre_mpl (ID mplid, T_CMPL *pk_cmpl);
ER ID acre mpl ( T CMPL *pk cmpl);
```

Parameter(s)

I/O	Parameter		Description
I	ID	mplid;	ID number of the variable-sized memory pool.
I	T_CMPL	*pk_cmpl;	Pointer to the packet containing the variable-sized memory pool creation information.

[Variable-sized memory pool creation information packet : T_CMPL]

```
typedef struct t_cmpl {
   ATR   mplatr;    /*variable-sized memory pool attribute*/
   SIZE   mplsz;    /*Size of variable-sized memory pool area (in bytes)*/
   VP   mpl;    /*Start address of the variable-sized memory pool area*/
   UINT   maxblksz; /*maximum memory block size (in bytes)*/
} T CMPL;
```

Explanation

This service call can be called from tasks that belong to Trusted Domain.

The cre_mpl creates a variable-sized memory pool with variable-sized memory pool ID indicated by mplid according to the content of pk_cmpl . The acre_mpl creates a variable-sized memory pool according to the content of pk_cmpl , and returns the created variable-sized memory pool ID.

- Variable-sized memory pool attribute (*mplatr*)
 Only TA_TFIFO can be specified for *mplatr*.
 - TA_TFIFO (= 0x0000)

 Task wait queue is managed in FIFO order.
- 2) Size of variable-sized memory pool area (*mplsz*), Start address of the variable-sized memory pool area (*mpl*) The application acquires *mplsz* bytes of variable-sized memory pool area and specifies the start address for *mpl*. The *mpl* must be 4-bytes boundary.
 - Note 1 The RI600PX is not concerned of anything of the access permission to the variable-sized memory pool area. To access to the memory block from task, the memory pool area must be in the memory object with appropriate permission.



- Note, the RI600PX generates management tables in the memory pool area. If the management table is rewritten by allocation, correct system operation cannot be guaranteed.
- Note 2 The μ ITRON4.0 specification defines the function that the kernel allocates variable-sized memory pool area when NULL is specified for *mpl*. But RI600PX does not support this function.
- Note 3 The alignment number of memory block is 4.
- 3) Maximum memory block size (*maxblksz*)
 Specify the maximum memory block size for *maxblksz*. Note, the maximum size of memory block that can be actually acquired might be larger than *maxblksz*. For details, refer to "9.3.1 Size of Variable-sized memory block".

Macro	Value	Description	
-	Positive value	Normal completion of acre_mpl. (Created variable-sized memory pool ID)	
E_OK	0	Normal completion of cre_mpl.	
E_RSATR	-11	Reserved attribute	
L_ROATR	-11	- mplatr!= TA_TFIFO	
		Parameter error.	
		- pk_cmpl == NULL	
		- mplsz < 24, mplsz > VTMAX_AREASIZE	
E_PAR	-17	- maxblksz == 0, maxblksz > 0x0BFFFFF4	
		- mplsz is too small to maxblksz.	
		- mpl + mplsz > 0x100000000	
		- <i>mpl</i> is not 4-bytes boundary.	
		Invalid ID number. (only for cre_mpl)	
E_ID	-18	- mplid < 0	
		- mplid > VTMAX_MPL	
		Context error.	
		- This service call was issued in the CPU locked state.	
E_CTX	-25	- This service call was issued from non-task.	
		- This service call was issued in the status "PSW.IPL > kernel interrupt mask level".	
		Memory access violation.	
E_MACV	-26	- Stack pointer points out of user stack for invoking task.	
		 The operand-read access to the area indicated by pk_cmpl has not been permitted to the invoking task. 	
E 040V	07	Object access violation.	
E_OACV	-27	- The invoking task does not belong to trusted domain.	
E_NOMEM	-33	Insufficient memory.	
E_NOMEM	-33	- mpl == NULL	
E_NOID	-34	No ID number available.(only for acre_mpl)	
5 OD I		Object state error. (only for cre_mpl)	
E_OBJ	-41	- The variable-sized memory pool specified by <i>mplid</i> exists.	

del_mpl

Outline

Delete variable-sized memory pool.

C format

ER del_mpl (ID mplid);

Parameter(s)

I/O		Parameter	Description
I	ID	mplid;	ID number of the variable-sized memory pool.

Explanation

This service call can be called from tasks that belong to Trusted Domain.

This service call deletes the variable-sized memory pool indicated by *mplid*.

When there are waiting tasks for the target variable-sized memory pool by using get_mpl or tget_mpl, this service call cancels the WAITING state of the tasks and returns E_DLT as a return value of the get_mpl or tget_mpl.

Macro	Value	Description	
E_OK	0	Normal completion.	
E_ID	-18	Invalid ID number. - mplid ≤ 0 - mplid > VTMAX_MPL	
E_CTX	Context error. - This service call was issued in the CPU locked state. - This service call was issued from non-task. - This service call was issued in the status "PSW.IPL > kernel interrup level".		
E_MACV	-26	Memory access violation. - Stack pointer points out of user stack for invoking task.	
E_OACV	-27	Object access violation. - The invoking task does not belong to trusted domain.	
E_NOEXS	-42	Non-existent object. - The variable-sized memory pool specified by <i>mplid</i> does not exist.	

get_mpl

Outline

Acquire variable-sized memory block (waiting forever).

C format

```
ER get_mpl (ID mplid, UINT blksz, VP *p_blk);
```

Parameter(s)

I/O		Parameter	Description
I	ID	mplid;	ID number of the variable-sized memory pool.
I	UINT	blksz;	Memory block size to be acquired (in bytes).
0	VP	*p_blk;	Start address of the acquired memory block.

Explanation

This service call acquires a variable-size memory block of the size specified by parameter blksz from the variable-size memory pool specified by parameter mplid, and stores its start address into the area specified by parameter p_blk . If no variable-size memory blocks could be acquired from the target variable-size memory pool (no successive areas equivalent to the requested size were available) when this service call is issued, this service call does not acquire variable-size memory blocks but queues the invoking task to the target variable-size memory pool wait queue and moves it from the RUNNING state to the WAITING state (variable-size memory block acquisition wait state). The WAITING state for a variable-sized memory block is cancelled in the following cases.

WAITING State for a Variable-sized Memory Block Cancel Operation	Return Value
The variable-size memory block that satisfies the requested size was returned to the target variable-size memory pool as a result of issuing rel_mpl.	E_OK
The task at the top of the transmission wait queue was forcedly released from waiting by following either.	
- Forced release from waiting (accept rel_wai while waiting).	F 01/
- Forced release from waiting (accept irel_wai while waiting).	E_OK
- Forced release from waiting (accept ter_tsk while waiting).	
- The time specified by tmout for tget_mpl has elapsed.	
Forced release from waiting (accept rel_wai while waiting).	E_RLWAI
Forced release from waiting (accept irel_wai while waiting).	E_RLWAI
The variable-sized memory pool is reset as a result of issuing vrst_mpl.	EV_RST
Forced release from waiting (accept del_mpl while waiting).	E_DLT

- Note 1 For the size of the memory block, refer to "9.3.1 Size of Variable-sized memory block".
- Note 2 Invoking tasks are queued to the target variable-size memory pool wait queue in the FIFO order.

- Note 3 The contents of the block are undefined.
- Note 4 The alignment number of memory blocks changes with creation method of the variable-sized memory pool.
 - Created by system configuration file

 The alignment number is 1. To enlarge the alignment number to 4, specify unique section to Section name assigned to the memory pool area (mpl_section) in Variable-sized Memory Pool Information (variable_memorypool[]) and locate the section to 4-bytes boundary address when linking.
 - Created by cre_mpl or acre_mpl
 The alignment number is 4.

Macro	Value	Description	
E_OK	0	Normal completion.	
E_PAR	-17	Parameter error. - blksz == 0 - blksz exceeds the maximum size that can be acquired. - p_blk == NULL	
E_ID	-18	Invalid ID number. - mplid ≤ 0 - mplid > VTMAX_MPL	
E_CTX	-25	Context error. - This service call was issued from a non-task. - This service call was issued in the CPU locked state. - This service call was issued in the dispatching disabled state. - This service call was issued in the status "PSW.IPL > kernel interrupt mask level".	
E_MACV	-26	Memory access violation. Stack pointer points out of user stack for invoking task. The operand-write access to the area indicated by <i>p_blk</i> has not been permitted to the invoking task.	
E_NOEXS	-42	Non-existent object. - The variable-sized memory pool specified by <i>mplid</i> does not exist.	
E_RLWAI	-49	Forced release from the WAITING state Accept rel_wai/irel_wai while waiting.	
E_DLT	-51	Waiting object deleted Accept del_mpl while waiting.	
EV_RST	-127	Released from WAITING state by the object reset (vrst_mpl)	

pget_mpl ipget_mpl

Outline

Acquire variable-sized memory block (polling).

C format

Parameter(s)

I/O		Parameter	Description
I	ID	mplid;	ID number of the variable-sized memory pool.
I	UINT	blksz;	Memory block size to be acquired (in bytes).
0	VP	*p_blk;	Start address of the acquired memory block.

Explanation

This service call acquires a variable-size memory block of the size specified by parameter blksz from the variable-size memory pool specified by parameter mplid, and stores its start address into the area specified by parameter p_blk . If no variable-size memory blocks could be acquired from the target variable-size memory pool (no successive areas equivalent to the requested size were available) when this service call is issued, this service call does not acquire variable-size memory block but returns "E_TMOUT".

- Note 1 For the size of the memory block, refer to "9.3.1 Size of Variable-sized memory block".
- Note 2 The contents of the block are undefined.
- Note 3 The alignment number of memory blocks changes with creation method of the variable-sized memory pool.
 - Created by system configuration file

 The alignment number is 1. To enlarge the alignment number to 4, specify unique section to Section name assigned to the memory pool area (mpl_section) in Variable-sized Memory Pool Information (variable memorypool[]) and locate the section to 4-bytes boundary address when linking.
 - Created by cre_mpl or acre_mpl
 The alignment number is 4.

Macro	Value	Description
E_OK	0	Normal completion.



Macro	Value	Description
		Parameter error.
E PAR	-17	- <i>blksz</i> == 0
_		- blksz exceeds the maximum size that can be acquired.
		- <i>p_blk</i> == NULL
		Invalid ID number.
E_ID	-18	- <i>mplid</i> <u>≤</u> 0
		- mplid > VTMAX_MPL
		Context error.
		- This service call was issued in the CPU locked state.
E_CTX	X -25	- This service call was issued in the status "PSW.IPL > kernel interrupt mask level".
		Note When the ipget_mpl is issued from task or the pget_mpl is issued from non-task, the context error is not detected and normal operation of the system is not guaranteed.
		Memory access violation. (only for pget_mpl)
E MACV	 Stack pointer points out of user stack for invoking task. The operand-write access to the area indicated by p_blk had permitted to the invoking task. 	- Stack pointer points out of user stack for invoking task.
		- The operand-write access to the area indicated by <i>p_blk</i> has not been permitted to the invoking task.
E NOEVS	42	Non-existent object.
E_NOEXS	-42 - The variable-sized memory pool specified by <i>mplid</i> does not exist.	
E_TMOUT	-50	Polling failure.

tget_mpl

Outline

Acquire variable-sized memory block (with time-out).

C format

```
ER tget_mpl (ID mplid, UINT blksz, VP *p_blk, TMO tmout);
```

Parameter(s)

I/O		Parameter	Description
1	ID	mplid;	ID number of the variable-sized memory pool.
I	UINT	blksz;	Memory block size to be acquired (in bytes).
0	VP	*p_blk;	Start address of the acquired memory block.
I	TMO	tmout;	Specified time-out (in millisecond). TMO_FEVR: Waiting forever. TMO_POL: Polling. Value: Specified time-out.

Explanation

This service call acquires a variable-size memory block of the size specified by parameter blksz from the variable-size memory pool specified by parameter mplid, and stores its start address into the area specified by parameter p_blk . If no variable-size memory blocks could be acquired from the target variable-size memory pool (no successive areas equivalent to the requested size were available) when this service call is issued, this service call does not acquire variable-size memory blocks but queues the invoking task to the target variable-size memory pool wait queue and moves it from the RUNNING state to the WAITING state with time-out (variable-size memory block acquisition wait state). The WAITING state for a variable-sized memory block is cancelled in the following cases.

WAITING State for a Variable-sized Memory Block Cancel Operation	Return Value
The variable-size memory block that satisfies the requested size was returned to the target variable-size memory pool as a result of issuing rel_mpl.	E_OK
The task at the top of the transmission wait queue was forcedly released from waiting by following either.	
- Forced release from waiting (accept rel_wai while waiting).	E_OK
- Forced release from waiting (accept irel_wai while waiting).	
- Forced release from waiting (accept ter_tsk while waiting).	
- The time specified by <i>tmout</i> for tget_mpl has elapsed.	
Forced release from waiting (accept rel_wai while waiting).	E_RLWAI
Forced release from waiting (accept irel_wai while waiting).	E_RLWAI
The variable-sized memory pool is reset as a result of issuing vrst_mpl.	EV_RST
The time specified by <i>tmout</i> has elapsed.	E_TMOUT

	WAITING State for a Variable-sized Memory Block Cancel Operation	Return Value
F	Forced release from waiting (accept del_mpl while waiting).	E_DLT

- Note 1 For the size of the memory block, refer to "9.3.1 Size of Variable-sized memory block".
- Note 2 Invoking tasks are queued to the target variable-size memory pool wait queue in the FIFO order.
- Note 3 The contents of the block are undefined.
- Note 4 The alignment number of memory blocks changes with creation method of the variable-sized memory pool.
 - Created by system configuration file

 The alignment number is 1. To enlarge the alignment number to 4, specify unique section to Section name assigned to the memory pool area (mpl_section) in Variable-sized Memory Pool Information (variable_memorypool[]) and locate the section to 4-bytes boundary address when linking.
 - Created by cre_mpl or acre_mpl
 The alignment number is 4.
- Note 5 TMO_FEVR is specified for wait time *tmout*, processing equivalent to get_mpl will be executed. When TMO_POL is specified, processing equivalent to pget_mpl will be executed.

Macro	Value	Description
E_OK	0	Normal completion.
		Parameter error.
		- <i>blksz</i> == 0
E PAR	-17	- blksz exceeds the maximum size that can be acquired.
_		- <i>p_blk</i> == NULL
		- tmout < -1
		- tmout > (0x7FFFFFFF - TIC_NUME) / TIC_DENO
		Invalid ID number.
E_ID	-18	- <i>mplid</i> <u>≤</u> 0
		- mplid > VTMAX_MPL
	-25	Context error.
		- This service call was issued from a non-task.
E CTX		- This service call was issued in the CPU locked state.
		- This service call was issued in the dispatching disabled state.
		- This service call was issued in the status "PSW.IPL > kernel interrupt mask level".
		Memory access violation.
E MACV	-26	- Stack pointer points out of user stack for invoking task.
		 The operand-write access to the area indicated by p_blk has not been permitted to the invoking task.
E NOEVE	-42	Non-existent object.
E_NOEXS	-42	- The variable-sized memory pool specified by <i>mplid</i> does not exist.
E DIVAGA	40	Forced release from the WAITING state.
E_RLWAI	-49	- Accept rel_wai/irel_wai while waiting.

Macro	Value	Description
E_TMOUT	-50	Polling failure or specified time has elapsed.
E_DLT	-51	Waiting object deleted Accept del_mpl while waiting.
EV_RST	-127	Released from WAITING state by the object reset (vrst_mpl)

rel_mpl

Outline

Release variable-sized memory block.

C format

ER rel_mpl (ID mplid, VP blk);

Parameter(s)

I/O		Parameter	Description
I	ID	mplid;	ID number of the variable-sized memory pool.
ı	VP	blk;	Start address of memory block to be released.

Explanation

This service call returns the variable-sized memory block specified by parameter *blk* to the variable-sized memory pool specified by parameter *mplid*.

After returning the variable-size memory blocks, these service calls check the tasks queued to the target variable-size memory pool wait queue from the top, and assigns the memory if the size of memory requested by the wait queue is available. This operation continues until no tasks queued to the wait queue remain or no memory space is available. As a result, the task that acquired the memory is unlinked from the queue and moved from the WAITING state (variable-size memory block acquisition wait state) to the READY state, or from the WAITING-SUSPENDED state to the SUSPENDED state.

Note

The RI600PX do only simple error detection for *blk*. If *blk* is illegal and the error is not detected, the operation is not guaranteed after that.

Macro	Value	Description	
E_OK	0	Normal completion.	
E_PAR	-17	Parameter error. - blk == NULL - blk is illegal.	
E_ID	-18	Invalid ID number. - mplid ≤ 0 - mplid > VTMAX_MPL	



Macro	Value	Description
E_CTX	-25	Context error. - This service call was issued in the CPU locked state. - This service call was issued from non-task. - This service call was issued in the status "PSW.IPL > kernel interrupt mask level".
E_MACV	-26	Memory access violation. - Stack pointer points out of user stack for invoking task.
E_NOEXS	-42	Non-existent object. - The variable-sized memory pool specified by <i>mplid</i> does not exist.

ref_mpl iref_mpl

Outline

Reference variable-sized memory pool state.

C format

```
ER ref_mpl (ID mplid, T_RMPL *pk_rmpl);
ER iref_mpl (ID mplid, T_RMPL *pk_rmpl);
```

Parameter(s)

I/O		Parameter	Description
I	ID	mplid;	ID number of the variable-sized memory pool.
0	T_RMPL	*pk_rmpl;	Pointer to the packet returning the variable-sized memory pool state.

[Variable-sized memory pool state packet: T_RMPL]

```
typedef struct t_rmpl {
   ID wtskid; /*Existence of waiting task*/
   SIZE fmplsz; /*Total size of free memory blocks*/
   UINT fblksz; /*Maximum memory block size available*/
} T_RMPL;
```

Explanation

These service calls store the detailed information (ID number of the task at the head of the wait queue, total size of free memory blocks, etc.) of the variable-size memory pool specified by parameter *mplid* into the area specified by parameter *pk_rmpl*.

- wtskid

Stores whether a task is queued to the variable-size memory pool wait queue.

TSK_NONE: No applicable task

Value: ID number of the task at the head of the wait queue

- fmplsz

Stores the total size of free memory blocks (in bytes).

- fblksz

Stores the maximum memory block size available (in bytes).



Macro	Value	Description	
E_OK	0	Normal completion.	
E_PAR	-17	Parameter error pk_rmpl == NULL	
E_ID	-18	Invalid ID number. - mplid ≤ 0 - mplid > VTMAX_MPL	
E_CTX	-25	Context error. - This service call was issued in the CPU locked state. - This service call was issued in the status "PSW.IPL > kernel interrupt mask level". Note When the iref_mpl is issued from task or the ref_mpl is issued from non-task, the context error is not detected and normal operation of the system is not guaranteed.	
E_MACV	-26	Memory access violation. (only for ref_mpl) - The operand-write access to the area indicated by pk_rmpl has not been permitted to the invoking task.	
E_NOEXS	-42	Non-existent object. - The variable-sized memory pool specified by <i>mplid</i> does not exist.	

19.2.12 Time management functions

The following shows the service calls provided by the RI600PX as the time management functions.

Table 19-16 Time Management Functions

Service Call	Function	Useful Range
set_tim	Set system time	Task
iset_tim	Set system time	Non-task
get_tim	Reference system time	Task
iget_tim	Reference system time	Non-task
cre_cyc	Create cyclic handler	Task
acre_cyc	Create cyclic handler (automatic ID assignment)	Task
del_cyc	Delete cyclic handler	Task
sta_cyc	Start cyclic handler operation	Task
ista_cyc	Start cyclic handler operation	Non-task
stp_cyc	Stop cyclic handler operation	Task
istp_cyc	Stop cyclic handler operation	Non-task
ref_cyc	Reference cyclic handler state	Task
iref_cyc	Reference cyclic handler state	Non-task
cre_alm	Create alarm handler	Task
acre_alm	Create alarm handler (automatic ID assignment)	Task
del_alm	Delete alarm handler	Task
sta_alm	Start alarm handler operation	Task
ista_alm	Start alarm handler operation	Non-task
stp_alm	Stop alarm handler operation	Task
istp_alm	Stop alarm handler operation	Non-task
ref_alm	Reference alarm handler state	Task
iref_alm	Reference alarm handler state	Non-task

set_tim iset_tim

Outline

Set system time.

C format

Parameter(s)

I/O	Parameter	Description
I	SYSTIM *p_systim;	Time to set as system time.

[System time packet: SYSTIM]

```
typedef struct systim {
   UH utime; /*System time (higher 16 bits)*/
   UW ltime; /*System time (lower 32 bits)*/
} SYSTIM;
```

Explanation

These service calls change the RI600PX system time (unit: msec) to the time specified by parameter p_s system.

Note

Even if the system time is changed, the actual time at which the time management requests made before that (e.g., task time-outs, task delay by dly_tsk, cyclic handlers, and alarm handlers) are generated will not change.

Macro	Value	Description	
E_OK	0	Normal completion.	
E_PAR	-17	Parameter error p_systim == NULL	

Macro	Value	Description	
E_CTX	-25	Context error. - This service call was issued in the CPU locked state. - This service call was issued in the status "PSW.IPL > kernel interrupt mask level". Note When the iset_tim is issued from task or the set_tim is issued from non-task, the context error is not detected and normal operation of the system is not guaranteed.	
E_MACV	-26	 Memory access violation. (only for set_tim) The operand-read access to the area indicated by p_systim has not been permitted to the invoking task. 	

get_tim iget_tim

Outline

Reference system time.

C format

```
ER      get_tim (SYSTIM *p_systim);
ER      iget_tim (SYSTIM *p_systim);
```

Parameter(s)

I/O	Parameter	Description
0	SYSTIM *p_systim;	Current system time.

[System time packet: SYSTIM]

```
typedef struct systim {
   UH utime; /*System time (higher 16 bits)*/
   UW ltime; /*System time (lower 32 bits)*/
} SYSTIM;
```

Explanation

These service calls store the RI600PX system time (unit: msec) into the area specified by parameter p_s ystim.

Macro	Value	Description	
E_OK	0	Normal completion.	
E_PAR	-17	Parameter error p_systim == NULL	
E_CTX	-25	Context error. - This service call was issued in the CPU locked state. - This service call was issued in the status "PSW.IPL > kernel interrupt mask level". Note When the iget_tim is issued from task or the get_tim is issued from non-task, the context error is not detected and normal operation of the system is not guaranteed.	



Macro	Value	alue Description	
E_MACV	-26	Memory access violation. (only for get_tim) The operand-write access to the area indicated by p_systim has not been permitted to the invoking task.	

cre_cyc acre_cyc

Outline

Create cyclic handler.

C format

```
ER cre_cyc (ID cycid, T_CCYC *pk_ccyc );
ER_ID acre_cyc ( T_CCYC *pk_ccyc );
```

Parameter(s)

I/O		Parameter	Description
I	ID	cycid;	ID number of the cyclic handler.
I	T_CCYC	*pk_ccyc;	Pointer to the packet containing the cyclic handler creation information.

[Cyclic handler creation information packet: T CCYC]

Explanation

This service call can be called from tasks that belong to Trusted Domain.

The cre_cyc creates a cyclic handler with cyclic handler ID indicated by *cycid* according to the content of pk_ccyc . The acre_cyc creates a cyclic handler according to the content of pk_ccyc , and returns the created cyclic handler ID.

1) Cyclic handler attribute (cycatr)

The following are specified for cycatr.

```
cycatr := ( TA_HLMG | [ TA_STA ] | [ TA_PHS ] )
```

- TA HLNG (= 0x0000)

Only C-language is supported for cyclic handler description language.

 $- TA_STA (= 0x0002)$

When TA_STA is specified, the cyclic handler is in operational state (STA state). When TA_STA is not specified, the cyclic handler is in non-operational state (STP state).

 $- TA_PHS (= 0x0004)$

When TA_PHS is specified, the next activation time is determined preserving the activation phase when the cyclic handler is moved to operational state. When TA_PHS is not specified, the cyclic handler is activated cyclim



milliseconds after issuing sta_cyc or ista_cyc.

Please refer to "10.6.5 Start cyclic handler operation".

2) Extended information (exinf)

The *exinf* is passed to the cyclic handler as argument. The *exinf* can be widely used by the user, for example, to set information concerning the cyclic handler.

- 3) Cyclic handler start address (*cychdr*) Specify the cyclic handler start address for *cychdr*.
- 4) Activation cycle (cyctim), activation phase (cycphs)
 Specify activation cycle (in milli-second) for cyctim.

 And specify the time to the first staring from this service call (in milli-second) for cycphs. When both TA_STA and TA_PHS are not specified, the cycphs is ignored.

Macro	Value	Description	
-	Positive value	Normal completion of acre_cyc. (Created cyclic handler ID)	
E_OK	0	Normal completion of cre_cyc.	
E_RSATR	-11	Reserved attribute	
		- Either of bits in <i>cycatr</i> except bit1 and bit2 is 1.	
		Parameter error.	
		- pk_ccyc == NULL	
E_PAR	-17	- cychdr == NULL	
		- cyctim == 0, cyctim > (0x7FFFFFFF - TIC_NUME) / TIC_DENO	
		- cyctim < cycphs	
		Invalid ID number. (only for cre_cyc)	
E_ID	-18	- <i>cycid</i> < 0	
		- cycid > VTMAX_CYH	
		Context error.	
		- This service call was issued in the CPU locked state.	
E_CTX	-25	- This service call was issued from non-task.	
		- This service call was issued in the status "PSW.IPL > kernel interrupt mask level".	
		Memory access violation.	
E_MACV	-26	- Stack pointer points out of user stack for invoking task.	
		 The operand-read access to the area indicated by pk_ccyc has not been permitted to the invoking task. 	
E 0401/	07	Object access violation.	
E_OACV	-27	- The invoking task does not belong to trusted domain.	
E_NOID	-34	No ID number available.(only for acre_cyc)	
E OB I	44	Object state error. (only for cre_cyc)	
E_OBJ -41		- The cyclic handler specified by <i>cycid</i> exists.	

del_cyc

Outline

Delete cyclic handler.

C format

ER del_cyc (ID cycid);

Parameter(s)

I/O	Parameter		Description
I	ID	cycid;	ID number of the cyclic handler.

Explanation

This service call can be called from tasks that belong to Trusted Domain.

This service call deletes the cyclic handler indicated by cycid.

Macro	Value	Description	
E_OK	0	Normal completion.	
E_ID	-18	Invalid ID number. - cycid ≤ 0 - cycid > VTMAX_CYH	
E_CTX	-25	Context error. - This service call was issued in the CPU locked state. - This service call was issued from non-task. - This service call was issued in the status "PSW.IPL > kernel interrupt mask level".	
E_MACV	-26	Memory access violation. - Stack pointer points out of user stack for invoking task.	
E_OACV	-27	Object access violation. - The invoking task does not belong to trusted domain.	
E_NOEXS	-42	Non-existent object. - The cyclic handler specified by <i>cycid</i> does not exist.	

sta_cyc ista_cyc

Outline

Start cyclic handler operation.

C format

```
ER sta_cyc (ID cycid);
ER ista_cyc (ID cycid);
```

Parameter(s)

I/C)	Parameter		Description
I		ID	cycid;	ID number of the cyclic handler.

Explanation

This service call moves the cyclic handler specified by parameter *cycid* from the non-operational state (STP state) to operational state (STA state).

As a result, the target cyclic handler is handled as an activation target of the RI600PX.

The relative interval from when either of this service call is issued until the first activation request is issued varies depending on whether the TA_PHS attribute is specified for the target cyclic handler at creation. For details, refer to "10.6.5 Start cyclic handler operation".

- When the TA_PHS attribute is specified
 - The target cyclic handler activation timing is set up based on the activation phases and activation cycle. If the target cyclic handler has already been in operational state, however, no processing is performed even if this service call is issued, but it is not handled as an error.
- When the TA PHS attribute is not specified
 - The target cyclic handler activation timing is set up according to the activation cycle on the basis of the call time of this service call.

This setting is performed regardless of the operating status of the target cyclic handler.

Macro	Value	Description	
E_OK	0	Normal completion.	
E_ID	-18	Invalid ID number. - cycid ≤ 0 - cycid > VTMAX_CYH	



Macro	Value	Description	
E_CTX	-25	Context error. - This service call was issued in the CPU locked state. - This service call was issued in the status "PSW.IPL > kernel interrupt mask level". Note When the ista_cyc is issued from task or the sta_cyc is issued from non-task, the context error is not detected and normal operation of the system is not guaranteed.	
E_NOEXS	-42	Non-existent object. - The cyclic handler specified by <i>cycid</i> does not exist.	

stp_cyc istp_cyc

Outline

Stop cyclic handler operation.

C format

```
ER stp_cyc (ID cycid);
ER istp_cyc (ID cycid);
```

Parameter(s)

I/O	Parameter	Description
I	ID cycid;	ID number of the cyclic handler.

Explanation

This service call moves the cyclic handler specified by parameter *cycid* from the operational state (STA state) to non-operational state (STP state).

As a result, the target cyclic handler is excluded from activation targets of the RI600PX until issuance of sta_cyc or ista_cyc.

Note

This service call does not perform queuing of stop requests. If the target cyclic handler has been moved to the non-operational state (STP state), therefore, no processing is performed but it is not handled as an error.

Macro	Value	Description	
E_OK	0	Normal completion.	
E_ID	-18	Invalid ID number. - cycid ≤ 0 - cycid > VTMAX_CYH	
E_CTX	-25	Context error. - This service call was issued in the CPU locked state. - This service call was issued in the status "PSW.IPL > kernel interrupt mask level". Note When the istp_cyc is issued from task or the stp_cyc is issued from non-task, the context error is not detected and normal operation of the system is not guaranteed.	
E_NOEXS	-42	Non-existent object. - The cyclic handler specified by <i>cycid</i> does not exist.	



ref_cyc iref_cyc

Outline

Reference cyclic handler state.

C format

```
ER ref_cyc (ID cycid, T_RCYC *pk_rcyc);
ER iref_cyc (ID cycid, T_RCYC *pk_rcyc);
```

Parameter(s)

I/O	Pa	rameter	Description
I	ID cy	ycid;	ID number of the cyclic handler.
0	T_RCYC *p	ok_rcyc;	Pointer to the packet returning the cyclic handler state.

[Cyclic handler state packet: T_RCYC]

```
typedef struct t_rcyc {
   STAT cycstat; /*Current state*/
   RELTIM lefttim; /*Time left before the next activation*/
} T RCYC;
```

Explanation

Stores cyclic handler state packet (current state, time until the next activation, etc.) of the cyclic handler specified by parameter *cycld* in the area specified by parameter *pk_rcyc*.

- cycstat

Store the current state.

TCYC_STP: Non-operational state TCYC_STA: Operational state

- lefttim

Stores the time until the next activation (in millisecond). When the target cyclic handler is in the non-operational state, lefttim is undefined.

Macro	Value	Description	
E_OK	0	Normal completion.	



Macro	Value	Description	
E_PAR	-17	Parameter error pk_rcyc == NULL	
E_ID	-18	Invalid ID number. - cycid ≤ 0 - cycid > VTMAX_CYH	
E_CTX	-25	Context error. - This service call was issued in the CPU locked state. - This service call was issued in the status "PSW.IPL > kernel interrupt mask level". Note When the iref_cyc is issued from task or the ref_cyc is issued from non-task, the context error is not detected and normal operation of the system is not guaranteed.	
E_MACV	-26	Memory access violation. (only for ref_cyc) The operand-write access to the area indicated by pk_rcyc has not been permitted to the invoking task.	
E_NOEXS	-42	Non-existent object. - The cyclic handler specified by <i>cycid</i> does not exist.	

cre_alm acre_alm

Outline

Create alarm handler.

C format

```
ER cre_alm (ID almid, T_CALM *pk_calm );
ER_ID acre_alm ( T_CALM *pk_calm );
```

Parameter(s)

I/O	Parameter	Description
I	ID almid;	ID number of the alarm handler.
I	T_CALM *pk_calm;	Pointer to the packet containing the alarm handler creation information.

[Alarm handler creation information packet: T_CALM]

```
typedef struct t_calm {
   ATR almatr; /*Alarm handler attribute*/
   VP_INT exinf; /*Extended information*/
   FP almhdr; /*Alarm handler start address*/
} T CALM;
```

Explanation

This service call can be called from tasks that belong to Trusted Domain.

The cre_alm creates a alarm handler with alarm handler ID indicated by *almid* according to the content of *pk_calm*. The acre_alm creates a alarm handler according to the content of *pk_calm*, and returns the created alarm handler ID.

1) Alarm handler attribute (almatr)

Only TA_HLNG can be specified for almatr.

- TA_HLNG (= 0x0000)

Only C-language is supported for alarm handler description language.

2) Extended information (exinf)

The *exinf* is passed to the alarm handler as argument. The *exinf* can be widely used by the user, for example, to set information concerning the alarm handler.

3) Alarm handler start address (almhdr)

Specify the alarm handler start address for almhdr.

Macro	Value	Description	
-	Positive value	Normal completion of acre_alm. (Created alarm handler ID)	
E_OK	0	Normal completion of cre_alm.	
E_RSATR	-11	Reserved attribute - almatr != TA_HLNG	
E_PAR	-17	Parameter error. - pk_calm == NULL - almhdr == NULL	
E_ID	-18	Invalid ID number. (only for cre_alm) - almid < 0 - almid > VTMAX_ALH	
E_CTX	-25	Context error. - This service call was issued in the CPU locked state. - This service call was issued from non-task. - This service call was issued in the status "PSW.IPL > kernel interrupt mask level".	
E_MACV	-26	Memory access violation. Stack pointer points out of user stack for invoking task. The operand-read access to the area indicated by <i>pk_calm</i> has not been permitted to the invoking task.	
E_OACV	-27	Object access violation. - The invoking task does not belong to trusted domain.	
E_NOID	-34	No ID number available.(only for acre_alm)	
E_OBJ	-41	-41 Object state error. (only for cre_alm) - The alarm handler specified by almid exists.	

del_alm

Outline

Delete alarm handler.

C format

ER del_alm (ID almid);

Parameter(s)

I/O) Parameter		Description
I	ID	almid;	ID number of the alarm handler.

Explanation

This service call can be called from tasks that belong to Trusted Domain.

This service call deletes the alarm handler indicated by almid.

Macro	Value	Description	
E_OK	0	Normal completion.	
E_ID	-18	Invalid ID number. - almid ≤ 0 - almid > VTMAX_ALH	
E_CTX	-25	Context error. - This service call was issued in the CPU locked state. - This service call was issued from non-task. - This service call was issued in the status "PSW.IPL > kernel interrupt mask level".	
E_MACV	-26	Memory access violation. - Stack pointer points out of user stack for invoking task.	
E_OACV	-27 Object access violation The invoking task does not belong to trusted domain.		
E_NOEXS	-42	Non-existent object. - The alarm handler specified by <i>almid</i> does not exist.	

sta_alm ista_alm

Outline

Start alarm handler operation.

C format

Parameter(s)

I/O	Parameter		Description
I	ID	almid;	ID number of the alarm handler.
I	RELTIM	almtim;	Activation time (unit: msec)

Explanation

This service call sets to start the alarm handler specified by parameter *almid* in *almtim* msec and moves the target alarm handler from the non-operational state (STP state) to operational state (STA state).

As a result, the target alarm handler is handled as an activation target of the RI600PX.

Note 1 When 0 is specified for almtim, the alarm handler will start at next base clock interrupt.

Note 2 This service call sets the activation time even if the target alarm handler has already been in the operational state. The previous activation time becomes invalid.

Macro	Value	Description	
E_OK	0	Normal completion.	
E_PAR	-17	-17 Parameter error almtim > (0x7FFFFFFF - TIC_NUME) / TIC_DENO	
E_ID	-18	Invalid ID number. - almid ≤ 0 - almid > VTMAX_ALH	

Macro	Value	Description	
E_CTX	-25	Context error. - This service call was issued in the CPU locked state. - This service call was issued in the status "PSW.IPL > kernel interrupt mask level". Note When the ista_alm is issued from task or the sta_alm is issued from non-task, the context error is not detected and normal operation of the system is not guaranteed.	
E_NOEXS	-42	Non-existent object. - The alarm handler specified by <i>almid</i> does not exist.	

stp_alm istp_alm

Outline

Stop alarm handler operation.

C format

```
ER      stp_alm (ID almid);
ER      istp_alm (ID almid);
```

Parameter(s)

I/O	Parameter	Description
I	ID almid;	ID number of the alarm handler.

Explanation

This service call moves the alarm handler specified by parameter *almid* from the operational state (STA state) to non-operational state (STP state).

As a result, the target alarm handler is excluded from activation targets of the RI600PX until issuance of sta_alm or ista_alm.

Note

This service call does not perform queuing of stop requests. If the target alarm handler has been moved to the non-operational state (STP state), therefore, no processing is performed but it is not handled as an error.

Macro	Value	Description	
E_OK	0	Normal completion.	
E_ID	-18	Invalid ID number. - almid ≤ 0 - almid > VTMAX_ALH	
E_CTX	-25	Context error. - This service call was issued in the CPU locked state. - This service call was issued in the status "PSW.IPL > kernel interrupt mask level". Note When the istp_alm is issued from task or the stp_alm is issued from non-task, the context error is not detected and normal operation of the system is not guaranteed.	
E_NOEXS	-42	Non-existent object. - The alarm handler specified by <i>almid</i> does not exist.	



ref_alm iref_alm

Outline

Reference alarm handler state.

C format

```
ER      ref_alm (ID almid, T_RALM *pk_ralm);
ER      iref_alm (ID almid, T_RALM *pk_ralm);
```

Parameter(s)

I/O	Parameter		Description
I	ID	almid;	ID number of the alarm handler.
0	T_RALM	*pk_ralm;	Pointer to the packet returning the alarm handler state.

[Alarm handler state packet: T_RALM]

```
typedef struct t_ralm {
   STAT almstat; /*Current state*/
   RELTIM lefttim; /*Time left before the next activation*/
} T RALM;
```

Explanation

Stores alarm handler state packet (current state, time until the next activation, etc.) of the alarm handler specified by parameter *almid* in the area specified by parameter *pk_ralm*.

- almstat

Store the current state.

TALM_STP: Non-operational state TALM_STA: Operational state

- lefttim

Stores the time until the next activation (in millisecond). When the target alarm handler is in the non-operational state, lefttim is undefined.

Macro	Value	Description	
E_OK	0	Normal completion.	



Macro	Value	Description	
E_PAR	-17	Parameter error.	
	,,	- pk_ralm == NULL	
		Invalid ID number.	
E_ID	-18	- almid <u><</u> 0	
		- almid > VTMAX_ALH	
	-25	Context error.	
		- This service call was issued in the CPU locked state.	
E_CTX		- This service call was issued in the status "PSW.IPL > kernel interrupt mask level".	
		Note When the iref_alm is issued from task or the ref_alm is issued from non-task, the context error is not detected and normal operation of the system is not guaranteed.	
		Memory access violation. (only for ref_alm)	
E_MACV	-26	 The operand-write access to the area indicated by pk_ralm has not been permitted to the invoking task. 	
E NOEVS	-42	Non-existent object.	
E_NOEXS	-42	- The alarm handler specified by <i>almid</i> does not exist.	

19.2.13 System state management functions

The following shows the service calls provided by the RI600PX as the system state management functions.

Table 19-17 System State Management Functions

Service Call	Function	Useful Range
rot_rdq	Rotate task precedence	Task
irot_rdq	Rotate task precedence	Non-task
get_tid	Reference task ID in the RUNNING state	Task
iget_tid	Reference task ID in the RUNNING state	Non-task
loc_cpu	Lock the CPU	Task
iloc_cpu	Lock the CPU	Non-task
unl_cpu	Unlock the CPU	Task
iunl_cpu	Unlock the CPU	Non-task
dis_dsp	Disable dispatching	Task
ena_dsp	Enable dispatching	Task
sns_ctx	Reference contexts	Task, Non-task
sns_loc	Reference CPU locked state	Task, Non-task
sns_dsp	Reference dispatching disabled state	Task, Non-task
sns_dpn	Reference dispatch pending state	Task, Non-task
vsys_dwn	System down	Task, Non-task
ivsys_dwn	System down	Task, Non-task
vsta_knl	Start RI600PX	Task, Non-task
ivsta_knl	Start RI600PX	Task, Non-task

rot_rdq irot_rdq

Outline

Rotate task precedence.

C format

```
ER     rot_rdq (PRI tskpri);
ER     irot rdq (PRI tskpri);
```

Parameter(s)

I/O		Parameter	Description
-	PRI	tskpri;	Priority of the tasks. TPRI_SELF: Current priority of the invoking task. Value: Priority of the tasks.

Explanation

This service call re-queues the first task of the ready queue corresponding to the priority specified by parameter *tskpri* to the end of the queue to change the task execution order explicitly.

- Note 1 This service call does not perform queuing of rotation requests. If no task is queued to the ready queue corresponding to the relevant priority, therefore, no processing is performed but it is not handled as an error.
- Note 2 Round-robin scheduling can be implemented by issuing this service call via a cyclic handler in a constant cycle.
- Note 3 The ready queue is a hash table that uses priority as the key, and tasks that have entered an executable state (READY state or RUNNING state) are queued in FIFO order.

 Therefore, the scheduler realizes the RI600PX's scheduling system by executing task detection processing from the highest priority level of the ready queue upon activation, and upon detection of queued tasks, giving the CPU use right to the first task of the proper priority level.
- Note 4 As for a task which has locked mutexes, the current priority might be different from the base priority. In this case, even if the task issues this servie call specifying TPRI_SELF for parameter *tskpri*, the ready queue of the current priority that the invoking task belongs cannot be changed.
- Note 5 For current priority and base priority, refer to "8.2.2 Current priority and base priority".

Macro	Value	Description
E_OK 0		Normal completion.



Macro	Value	Description
E_PAR	-17	Parameter error. - tskpri < 0 - tskpri > TMAX_TPRI - When this service call was issued from a non-task, TPRI_SELF was specified tskpri.
E_CTX	-25	Context error. - This service call was issued in the CPU locked state. - The irot_rdq was issued from task. - The rot_rdq was issued from non-task. - This service call was issued in the status "PSW.IPL > kernel interrupt mask level".
E_MACV	-26	Memory access violation. (only for rot_rdq) - Stack pointer points out of user stack for invoking task.

get_tid iget_tid

Outline

Reference task ID in the RUNNING state.

C format

```
ER      get_tid (ID *p_tskid);
ER      iget_tid (ID *p_tskid);
```

Parameter(s)

I/O	Parameter	Description
0	ID *p_tskid;	Pointer to the area returning the task ID number.

Explanation

These service calls store the ID of a task in the RUNNING state in the area specified by parameter *p_tskid*. This service call stores TSK_NONE in the area specified by parameter *p_tskid* if no tasks that have entered the RUNNING state exist.

Macro	Value	Description
E_OK	0	Normal completion.
E_PAR	-17	Parameter error p_tskid == NULL
E_CTX	-25	Context error. - This service call was issued in the CPU locked state. - This service call was issued in the status "PSW.IPL > kernel interrupt mask level". Note When the iget_tid is issued from task or the get_tid is issued from non-task, the context error is not detected and normal operation of the system is not guaranteed.
E_MACV	-26	Memory access violation. (only for get_tid) - The operand-write access to the area indicated by p_tskid has not been permitted to the invoking task.



loc_cpu iloc_cpu

Outline

Lock the CPU.

C format

```
ER loc_cpu (void);
ER iloc cpu (void);
```

Parameter(s)

None.

Explanation

These service calls transit the system to the CPU locked state.

In the CPU locked state, the task scheduling is prohibited, and kernel interrupts are masked. Therefore, exclusive processing can be achieved for all processing programs except non-kernel interrupt handlers.

The service calls that can be issued in the CPU locked state are limited to the one listed below.

Service Call that can be issued	Function
ext_tsk	Terminate invoking task. (This service call transit the system to the CPU unlocked state.)
exd_tsk	Terminate and delete invoking task. (This service call transit the system to the CPU unlocked state.)
sns_tex	Reference task exception disabled state
loc_cpu, iloc_cpu	Lock the CPU.
unl_cpu, iunl_cpu	Unlock the CPU.
sns_loc	Reference CPU state.
sns_dsp	Reference dispatching state.
sns_ctx	Reference contexts.
sns_dpn	Reference dispatch pending state.
vsys_dwn, ivsys_dwn	System down

The unl_cpu, iunl_cpu ext_tsk and exd_tsk releases from the CPU locked state,

- Note 1 The CPU locked state changed by issuing these service calls must be cancelled before the processing program that issued this service call ends.
- Note 2 These service calls do not perform queuing of lock requests. If the system is in the CPU locked state, therefore, no processing is performed but it is not handled as an error.
- Note 3 The RI600PX realizes the TIME MANAGEMENT FUNCTIONS by using base clock timer interrupts that occurs at constant intervals. If acknowledgment of the relevant base clock timer interrupt is disabled by issuing this service call, the TIME MANAGEMENT FUNCTIONS may no longer operate normally.



- Note 4 For kernel interrupts, refer to "12.1 Interrupt Type".
- Note 5 The loc_cpu returns E_ILUSE error while interrupt mask has changed to other than 0 by chg_ims.

Macro	Value	Description
E_OK 0 Normal completion.		Normal completion.
E_CTX	-25	Context error. - This service call was issued in the status "PSW.IPL > kernel interrupt mask level". Note When the iloc_cpu is issued from task or the loc_cpu is issued from non-task, the context error is not detected and normal operation of the system is not guaranteed.
E_ILUSE	-28	Illegal use of service call. - This service call is issued in the status that the invoking task changes the PSW.IPL to other than 0 by using chg_ims.

unl_cpu iunl_cpu

Outline

Unlock the CPU.

C format

```
ER unl_cpu (void);
ER iunl_cpu (void);
```

Parameter(s)

None.

Explanation

These service calls transit the system to the CPU unlocked state.

- Note 1 These service calls do not perform queuing of cancellation requests. If the system is in the CPU unlocked state, therefore, no processing is performed but it is not handled as an error.
- Note 2 These service calls do not cancel the dispatching disabled state that was set by issuing dis_dsp.
- Note 3 The CPU locked state is also cancelled by ext_tsk or exd_tsk.

Macro	Value	Description
E_OK 0 Normal completion.		Normal completion.
E_CTX	-25	Context error. - The ilunl_cpu was issued from task. - The unl_cpu was issued from task. - This service call was issued in the status "PSW.IPL > kernel interrupt mask level".
E_MACV	-26	Memory access violation. (only for unl_cpu) - Stack pointer points out of user stack for invoking task.

dis_dsp

Outline

Disable dispatching.

C format

```
ER dis_dsp (void);
```

Parameter(s)

None.

Explanation

This service call transits the system to the dispatching disabled state.

In the dispatching disabled state, the task scheduling is prohibited. Therefore, exclusive processing can be achieved for all tasks

The operation that transit the system to the dispatching disabled state is as follows.

- dis_dsp
- chg_ims that changes PSW.IPL to other than 0.

The operation that transit the system to the dispatching enabled state is as follows.

- ena_dsp
- ext_tsk
- exd tsk
- chg_ims that changes PSW.IPL to 0.
- Note 1 The dispatching disabled state changed by issuing this service call must be cancelled before the task that issued this service call moves to the DORMANT state.
- Note 2 This service call does not perform queuing of disable requests. If the system is in the dispatching disabled state, therefore, no processing is performed but it is not handled as an error.
- Note 3 If a service call (such as wai_sem, wai_flg) that may move the status of the invoking task is issued while the dispatching disabled state, that service call returns E_CTX regardless of whether the required condition is immediately satisfied.



Macro	Value	Description
E_OK	0	Normal completion.
E_CTX	-25	Context error. - This service call was issued from a non-task. - This service call was issued in the CPU locked state. - This service call was issued in the status "PSW.IPL > kernel interrupt mask level".

ena_dsp

Outline

Enable dispatching.

C format

ER ena_dsp (void);

Parameter(s)

None.

Explanation

This service call transits the system to the dispatching enabled state. The operation that changes in the dispatching disabled state is as follows.

- dis dsp
- chg_ims that changes PSW.IPL to other than 0.

The operation that changes in the dispatching enabled state is as follows.

- ena_dsp
- ext_tsk
- exd_tsk
- chg_ims that changes PSW.IPL to 0.
- Note 1 This service call does not perform queuing of enable requests. If the system is in the dispatch enabled state, therefore, no processing is performed but it is not handled as an error.
- Note 2 If a service call (such as wai_sem, wai_flg) that may move the status of the invoking task is issued from when dis_dsp is issued until this service call is issued, the RI600PX returns E_CTX regardless of whether the required condition is immediately satisfied.

Macro	Value	Description
E_OK	0	Normal completion.
E_CTX	-25	Context error. - This service call was issued from a non-task. - This service call was issued in the CPU locked state. - This service call was issued in the status "PSW.IPL > kernel interrupt mask level".



Macro	Value	Description
E_MACV	-26	Memory access violation. - Stack pointer points out of user stack for invoking task.

sns_ctx

Outline

Reference contexts.

C format

BOOL sns_ctx (void);

Parameter(s)

None.

Explanation

This service call examines the context type of the processing program that issues this service call. This service call returns TRUE when the processing program is non-task context, and return FALSE when the processing program is task context.

Macro	Value	Description
TRUE	1	Normal completion (non-task context).
FALSE	0	Normal completion (task context).
E_CTX	-25	Context error. - This service call was issued in the status "PSW.IPL > kernel interrupt mask level".

sns_loc

Outline

Reference CPU locked state.

C format

BOOL sns_loc (void);

Parameter(s)

None.

Explanation

This service call examines whether the system is in the CPU locked state or not. This service call returns TRUE when the system is in the CPU locked state, and return FALSE when the system is in the CPU unlocked state.

Macro	Value	Description
TRUE	1	Normal completion (CPU locked state).
FALSE	0	Normal completion (CPU unlocked state).
E_CTX	-25	Context error. - This service call was issued in the status "PSW.IPL > kernel interrupt mask level".

sns_dsp

Outline

Reference dispatching disabled state.

C format

BOOL sns_dsp (void);

Parameter(s)

None.

Explanation

This service call examines whether the system is in the dispatching disabled state or not. This service call returns TRUE when the system is in the dispatching disabled state, and return FALSE when the system is in the dispatching enabled state.

Macro	Value	Description	
TRUE	1	Normal completion (dispatching disabled state).	
FALSE	0	Normal completion (dispatching enabled state).	
E_CTX	-25	Context error. - This service call was issued in the status "PSW.IPL > kernel interrupt mask level".	

sns_dpn

Outline

Reference dispatch pending state.

C format

BOOL sns_dpn (void);

Parameter(s)

None.

Explanation

This service call examines whether the system is in the dispatch pending state or not. This service call returns TRUE when the system is in the dispatch pending state, and return FALSE when the system is not in the dispatch pending state. The state to fill either the following is called dispatch pending state.

- Dispatching disabled state
- CPU locked state
- PSW.IPL > 0, such as handlers

Macro	Value	Description
TRUE	1	Normal completion. (dispatch pending state)
FALSE	0	Normal completion. (any other states)
E_CTX	-25	Context error. - This service call was issued in the status "PSW.IPL > kernel interrupt mask level".

vsys_dwn ivsys_dwn

Outline

System down.

C format

```
void vsys_dwn(W type, VW inf1, VW inf2, VW inf3);
void vsys_dwn(W type, VW inf1, VW inf2, VW inf3);
```

Parameter(s)

I/O		Parameter	Description
I	W	type;	Error type.
I	VW	inf1;	System down information 1
I	VW	inf2;	System down information 2
I	VW	inf3;	System down information 3

Explanation

These service calls pass the control to the System down routine (_RI_sys_dwn__()).

Specify the value (from 1 to 0x7FFFFFF) typed to the occurring error for *type*. Note the value of 0 or less is reserved by the RI600PX.

These service calls never return.

For details of the parameter specification, refer to "15.2.2 Parameters of system down routine".

These service calls are the function outside the range of μ ITRON4.0 specifications.

Note The system down routine is also called when abnormality is detected in the RI600PX.

Return value

None.

vsta_knl ivsta_knl

Outline

Start RI600PX.

C format

```
void vsta_knl( void );
void vsta knl( void );
```

Parameter(s)

None.

Explanation

These service start the RI600PX.

These service calls never return.

When these service call is issued, it is necessary to fill the following.

- All interrupts can not be accepted. (For example, PSW.I == 0)
- The CPU is in the supervisor mode (PSW.PM == 0).

The outline of processing of these service calls is shown as follows.

- 1) Initialize ISP register to the end address of SI section + 1
- 2) Initialize INTB register to the start address of the relocatable vector table (INTERRUPT_VECTOR section). The relocatable vector table is generated by the cfg600px.
- 3) Initialize the system time to 0.
- 4) Create various object which are defined in the system configuration file. If an error is detected in this process, the system will be down.
- 5) Initialize MPU (Memory Protection Unit).
- 6) Initialize base clock timer (call Base Clock Timer Initialization Routine (_Rl_init_cmt_knl()))
- 7) Pass control to scheduler

These service calls are the function outside the range of μ ITRON4.0 specifications.

Return value

None.



19.2.14 Interrupt management functions

The following shows the service calls provided by the RI600PX as the interrupt management functions.

Table 19-18 Interrupt Management Functions

Service Call	Function	Useful Range
chg_ims	Change interrupt mask	Task
ichg_ims	Change interrupt mask	Non-task
get_ims	Reference interrupt mask	Task
iget_ims	Reference interrupt mask	Non-task

chg_ims ichg_ims

Outline

Change interrupt mask.

C format

```
ER chg_ims (IMASK imask);
ER ichg_ims (IMASK imask);
```

Parameter(s)

I/O	Parameter	Description
_	IMASK imask;	Interrupt mask desired.

Explanation

These service calls change PSW.IPL to the value specified by *imask*. Ranges of the value that can be specified for *imask* are from 0 to 15.

In the chg_ims, the system shifts to the dispatching disabled state when other than 0 is specified for *imask*, (it is equivalent to dis_dsp.) and shifts to the dispatching enabled state when 0 is specified for *imask* (it is equivalent to ena_dsp.). On the other hand, the ichg ims does not change the dispatching disabled / enabled state.

The service calls that can be issued while PSW.IPL is larger than the Kernel interrupt mask level (system_IPL) are limited to the one listed below.

Service Call that can be issued	Function
chg_ims, ichg_ims	Change interrupt mask.
get_ims, iget_ims	Reference interrupt mask
vsys_dwn, ivsys_dwn	System down
vsta_knl, ivsta_knl	Start RI600PX.

- Note 1 In the non-task, the interrupt mask must not lower PSW.IPL more than it starts.
- Note 2 The dispatching disabled state changed by issuing the chg_ims must be cancelled before the task that issued this service call moves to the DORMANT state.
- Note 3 If a service call (such as wai_sem, wai_flg) that may move the status of the invoking task is issued while the dispatching disabled state, that service call returns E_CTX regardless of whether the required condition is immediately satisfied.
- Note 4 The RI600PX realizes the TIME MANAGEMENT FUNCTIONS by using base clock timer interrupts that occurs at constant intervals. If acknowledgment of the relevant base clock timer interrupt is disabled by issuing this service call, the TIME MANAGEMENT FUNCTIONS may no longer operate normally.
- Note 5 Do not issue ena_dsp while a task changes PSW.IPL to other than 0 by using chg_ims. If issuing ena_dsp, the system moves to the dispatching enabled state. If task dispatching occurs, PSW is changed for the dispatched task. Therefore PSW.IPL may be lowered without intending it
- Note 6 Refer to "12.8 Prohibit Maskable Interrupts".



Macro	Value	Description
E_OK	0	Normal completion.
E_PAR	-17	Parameter error imask > 15
E_CTX	-25	Context error. - This service call was issued in the CPU locked state. - The ichg_ims was issued from task. - The chg_ims was issued from non-task.
E_MACV	-26	Memory access violation. (only for chg_ims) - Stack pointer points out of user stack for invoking task.

get_ims iget_ims

Outline

Reference interrupt mask.

C format

```
ER      get_ims (IMASK *p_imask);
ER      iget_ims (IMASK *p_imask);
```

Parameter(s)

I/O	Parameter	Description
0	IMASK *p_imask;	Pointer to the area returning the interrupt mask.

Explanation

These service calls store PSW.IPL into the area specified by parameter *p_imask*.

- Note 1 These service call do not detect the context error.
- Note 2 The following intrinsic functions provided by compiler are higher-speed than this service call. See "CubeSuite+Integrated Development Environment User's Manual: RX Coding" for details about intrinsic functions.
 - get_ipl(): Refers to the interrupt priority level.
 - get_psw(): Refers to PSW value.

Macro	Value	Description
E_OK	0	Normal completion.
E_PAR	-17	Parameter error p_imask == NULL
E_MACV	-26	Memory access violation. (only for get_ims) - The operand-write access to the area indicated by p_imask has not been permitted to the invoking task.

19.2.15 System configuration management functions

The following shows the service calls provided by the RI600PX as the system configuration management functions.

Table 19-19 System Configuration Management Functions

Service Call	Function	Useful Range
ref_ver	Reference version information	Task
iref_ver	Reference version information	Non-task

ref_ver
iref_ver

Outline

Reference version information.

C format

```
ER      ref_ver (T_RVER *pk_rver);
ER      iref ver (T RVER *pk rver;
```

Parameter(s)

I/O	Parameter	Description
0	T_RVER *pk_rver;	Pointer to the packet returning the version information.

[Version information packet: T_RVER]

Explanation

These service calls store the RI600PX version information into the area specified by parameter pk rver.

- maker

The *maker* represents the manufacturer who created this kernel. In the RI600PX, 0x011B, which is the maker code assigned for Renesas Electronics Corporation, is returned for *maker*.

Note, the value defined in the kernel configuration macro TKERNEL MAKER is same as maker.

- prid

The *prid* represents the number that identifies the kernel and VLSI. In the RI600PX, 0x0004 is returned for *prid*. Note, the value defined in the kernel configuration macro TKERNEL PRID is same as *prid*.

- spver

The *spver* represents the specification to which this kernel conforms. In the RI600PX, 0x5403 is returned for *spver*. Note, the value defined in the kernel configuration macro TKERNEL_SPVER is same as *spver*.

- prver

The *prver* represents the version number of this kernel.

For example, 0x0123 is returned for prver when the kernel version is "V1.02.03".

Note, the value defined in the kernel configuration macro TKERNEL_PRVER is same as prver.



- prno

The *prno* represents product management information and product number, etc. In the RI600PX, 0x0000 is returned for all *prnos*.

Macro	Value	Description
E_OK	0	Normal completion.
E_PAR	-17	Parameter error pk_rver == NULL
E_CTX	-25	Context error. - This service call was issued in the CPU locked state. - This service call was issued in the status "PSW.IPL > kernel interrupt mask level". Note When the iref_ver is issued from task or the ref_ver is issued from non-task, the context error is not detected and normal operation of the system is not guaranteed.
E_MACV	-26	Memory access violation. (only for ref_ver) - The operand-write access to the area indicated by <i>pk_rver</i> has not been permitted to the invoking task.

19.2.16 Object reset functions

The following shows the service calls provided by the RI600PX as the object reset functions.

Table 19-20 Object Reset Functions

Service Call	Function	Useful Range
vrst_dtq	Reset data queue	Task
vrst_mbx	Reset mailbox	Task
vrst_mbf	Reset message buffer	Task
vrst_mpf	Reset fixed-sized memory pool	Task
vrst_mpl	Reset variable-sized memory pool	Task

vrst_dtq

Outline

Reset data queue.

C format

ER vrst_dtq (ID dtqid);

Parameter(s)

I/O	Parameter		Description
I	ID	dtqid;	ID number of the data queue.

Explanation

This service call reset the data queue specified by parameter dtqid.

The data having been accumulated by the data queue area are annulled. The tasks to wait to send data to the target data queue are released from the WAITING state, and EV_RST is returned as a return value for the tasks.

- Note 1 In this service call, the tasks to wait to receive data do not released from the WAITING state.
- Note 2 This service call is the function outside μ ITRON4.0 specification.

Macro	Value	Description
E_OK	0	Normal completion.
E_ID	-18	Invalid ID number. - dtqid ≤ 0 - dtqid > VTMAX_DTQ
E_CTX	-25	Context error. - This service call was issued from a non-task. - This service call was issued in the CPU locked state. - This service call was issued in the status "PSW.IPL > kernel interrupt mask level".
E_MACV	-26	Memory access violation. - Stack pointer points out of user stack for invoking task.
E_NOEXS	-42	Non-existent object. - The data queue specified by dtqid does not exist.

vrst_mbx

Outline

Reset mailbox.

C format

ER vrst_mbx (ID mbxid);

Parameter(s)

I/O	Parameter	Description
I	ID mbxid;	ID number of the mailbox.

Explanation

This service call reset the mailbox specified by parameter *mbxid*.

The messages having been accumulated by the mailbox come off from the management of the RI600PX.

- Note 1 In this service call, the tasks to wait to receive message do not released from the WAITING state.
- Note 2 This service call is the function outside μ ITRON4.0 specification.

Macro	Value	Description
E_OK	0	Normal completion.
E_ID	-18	Invalid ID number. - mbxid ≤ 0 - mbxid > VTMAX_MBX
E_CTX	-25	Context error. - This service call was issued from a non-task. - This service call was issued in the CPU locked state. - This service call was issued in the status "PSW.IPL > kernel interrupt mask level".
E_MACV	-26	Memory access violation. - Stack pointer points out of user stack for invoking task.
E_NOEXS	-42	Non-existent object. - The mailbox specified by <i>mbxid</i> does not exist.

vrst_mbf

Outline

Reset message buffer.

C format

ER vrst_mbf (ID mbfid);

Parameter(s)

I/O	Parameter	Description
I	ID mbfid;	ID number of the message buffer.

Explanation

This service call reset the message buffer specified by parameter *mbfid*.

The messages having been accumulated by the message buffer area are annulled. The tasks to wait to send message to the target message buffer are released from the WAITING state, and EV_RST is returned as a return value for the tasks.

- Note 1 In this service call, the tasks to wait to receive message do not released from the WAITING state.
- Note 2 This service call is the function outside μ ITRON4.0 specification.

Macro	Value	Description
E_OK	0	Normal completion.
E_ID	-18	Invalid ID number. - mbfid ≤ 0 - mbfid > VTMAX_MBF
E_CTX	-25	Context error. - This service call was issued from a non-task. - This service call was issued in the CPU locked state. - This service call was issued in the status "PSW.IPL > kernel interrupt mask level".
E_MACV	-26	Memory access violation. - Stack pointer points out of user stack for invoking task.
E_NOEXS	-42	Non-existent object. - The message buffer specified by <i>mbfid</i> does not exist.

vrst_mpf

Outline

Reset fixed-sized memory pool.

C format

ER vrst_mpf (ID mpfid);

Parameter(s)

I/O	Parameter	Description
Ţ	ID mpfid;	ID number of the fixed-sized memory pool.

Explanation

This service call reset the fixed-sized memory pool specified by parameter mpfid.

The tasks to wait to get memory block from the target fixed-sized memory pool are released from the WAITING state, and EV_RST is returned as a return value for the tasks.

- Note 1 All fixed-sized memory blocks that had already been acquired are returned to the target fixed-sized memory pool. Therefore, do not access those fixed-sized memory blocks after issuing this service call.
- Note 2 This service call is the function outside $\mu ITRON4.0\ specification.$

Macro	Value	Description
E_OK	0	Normal completion.
		Invalid ID number.
E_ID	-18	- <i>mpfid</i> ≤ 0
		- mpfid > VTMAX_MPF
		Context error.
	-25	- This service call was issued from a non-task.
E_CTX		- This service call was issued in the CPU locked state.
		- This service call was issued in the status "PSW.IPL > kernel interrupt mask level".
E MACV	-26	Memory access violation.
E_MACV	-20	- Stack pointer points out of user stack for invoking task.
E_NOEXS	-42	Non-existent object.
		- The fixed-sized memory pool specified by <i>mpfid</i> does not exist.

vrst_mpl

Outline

Reset variable-sized memory pool.

C format

ER vrst_mpl (ID mplid);

Parameter(s)

I/C)	Parameter	Description
I	I	D mplid;	ID number of the variable-sized memory pool.

Explanation

This service call reset the variable-sized memory pool specified by parameter *mplid*.

The tasks to wait to get memory block from the target variable-sized memory pool are released from the WAITING state, and EV_RST is returned as a return value for the tasks.

- Note 1 All variable-sized memory blocks that had already been acquired are returned to the target variable-sized memory pool. Therefore, do not access those variable-sized memory blocks after issuing this service call.
- Note 2 This service call is the function outside $\mu ITRON4.0$ specification.

Macro	Value	Description	
E_OK	0	Normal completion.	
		Invalid ID number.	
E_ID	-18	- mplid ≤ 0	
		- mplid > VTMAX_MPL	
		Context error.	
	-25	- This service call was issued from a non-task.	
E_CTX		- This service call was issued in the CPU locked state.	
		- This service call was issued in the status "PSW.IPL > kernel interrupt mask level".	
E MACV	-26	Memory access violation.	
E_MACV	-20	- Stack pointer points out of user stack for invoking task.	
E NOEVS	40	Non-existent object.	
E_NOEXS	-42	- The fixed-sized memory pool specified by <i>mpfid</i> does not exist.	



19.2.17 Memory object management functions

The following shows the service calls provided by the RI600PX as the memory object management functions.

Table 19-21 Memory Object Management Functions

Service Call	Function	Useful Range
ata_mem	Register memory object	Task
det_mem	Unregister memory object	Task
sac_mem	Change access permission vector for memory object	Task
vprb_mem	Check access permission	Task
ref_mem	Reference memory object state	Task

ata_mem

Outline

Register memory object.

C format

```
ER ata_mem ( T_AMEM *pk_amem, ACVCT *p_acvct );
```

Parameter(s)

I/O	Parameter	Description
I	T_AMEM *pk_amemm;	Pointer to the packet containing the memory object registration information.
I	ACVCT *p_acvct;	Pointer to the packet containing the access permission vector.

[Memory object registration information packet: T_AMEM]

[Access permission vector : ACVCT]

Explanation

This service call can be called from tasks that belong to Trusted Domain.

This service call registers the area started from the address specified by *base* with the *size* [bytes] as the memory object with the access permission vector specified by p_{acvct} .

The bit N-1 in the access permission pattern shows whether tasks belonging to the domain ID #N can access the memory object. The bit value 1 means "permitted" and 0 means "not permitted".

The specified memory object area must satisfy the following.

- A) The start address (base) must be 16-bytes boundary. If not, this service call returns E PAR error.
- B) The size (size) must be multiple of 16. If not, this service call returns E_PAR error.
- C) The memory object area must not either with all user stacks and all other memory objects. If not, this service call does not detect an error, and correct system operation cannot be guaranteed.



Note 1 The following macros are prepared to specify access permission vector.

- TACT SRW

Returns access permission vector that represents "all types of access (operand-read, operand-write, execution) are permitted for all domains". This macro can be describe only at the right of an initial assignment statement.

- TACT SRO

Returns access permission vector that represents "operand-read access" is permitted for all domains, and operand-write access and execution access are not permitted for all domains". This macro can be describe only at the right of an initial assignment statement.

- ACVCT TACT PRW (ID domid)

Returns access permission vector that represents "all types of access (operand-read, operand-write, execution) are permitted only for the domain indicated by *domid*". This macro can be describe only at the right of an initial assignment statement.

- ACVCT TACT PRO (ID domid)

Returns access permission vector that represents "operand-write access is not permitted for all domain, operand-read and execution access are permitted only for the domain indicated by *domid*". This macro can be describe only at the right of an initial assignment statement.

- ACVCT TACT SRPW (ID domid)

Returns access permission vector that represents "operand-read and execution access are permitted for all domain, operand-write access is permitted only for the domain indicated by *domid*". This macro can be describe only at the right of an initial assignment statement.

Note 2 The following macros are prepared to specify access permission pattern.

- TACP SHARED

Returns access permission pattern that represents "all domain can access".

- ACPTN TACP (ID domid)

Returns access permission pattern that represents "only the domain indicated by domid can access".

Note 3 The memory object attribute (mematr) is merely ignored.

Macro Value		Description
E_OK 0 Normal completion.		Normal completion.
E_PAR	-17	parameter error. - pk_amem == NULL - base is not 16-bytes boundary. - size is not multiple of 16. - p_acvct == NULL - acptn1 == acptn2 == acptn3 == 0 - Either of bits corresponding to the domain ID that is larger than the maximum domain ID (VTMAX_DOMAIN) of either acptn1, acptn2 or acptn3 is 1. - size == 0 - base + size > 0x100000000
E_CTX -25 - This service call		 This service call was issued in the CPU locked state. This service call was issued from non-task. This service call was issued in the status "PSW.IPL > kernel interrupt mask

Macro	Value	Description	
E_MACV	-26	 Memory access violation. Stack pointer points out of user stack for invoking task. The operand-read access to the area indicated by <i>pk_amem</i> has not been permitted to the invoking task. The operand-read access to the area indicated by <i>p_acvct</i> has not been permitted to the invoking task. 	
E_OACV	-27	Object access violation. - The invoking task does not belong to trusted domain. - The number of memory objects from which the access is permitted to one domain exceeds 7.	
E_OBJ	-41	Object state error. - The memory object started from the address specified by base has already been registered.	

det_mem

Outline

Unregister memory object.

C format

ER det_mem (VP base);

Parameter(s)

I	/O	Parameter	Description
		VP base;	Memory object start address.

Explanation

This service call can be called from tasks that belong to Trusted Domain.

This service call unregisters the memory object started from the address specified by base.

Macro Value		Description	
E_OK	0	Normal completion.	
E_CTX -25 - This - This - This		Context error. - This service call was issued in the CPU locked state. - This service call was issued from non-task. - This service call was issued in the status "PSW.IPL > kernel interrupt mask level".	
E_MACV -26		Memory access violation. - Stack pointer points out of user stack for invoking task.	
E_OACV -27		Object access violation. - The invoking task does not belong to trusted domain.	
E_NOEXS	-42	Non-existent object. - The memory object started from the address specified by <i>base</i> has already been registered.	

sac_mem

Outline

Change access permission vector for memory object.

C format

```
ER sac_mem ( VP base, ACVCT *p_acvct );
```

Parameter(s)

I/O	Parameter		Description
I	VP	base;	Memory object start address.
I	ACVCT	*p_acvct;	Pointer to the packet containing the access permission vector.

[Access permission vector : ACVCT]

Explanation

This service call can be called from tasks that belong to Trusted Domain.

This service call changes the access permission vector for the memory object started from the address specified by *base* to the content indicated by *p_acvct*.

Macro	Value	Description	
E_OK 0 Normal completion.		Normal completion.	
E_PAR	-17	Parameter error. - p_acvct == NULL - acptn1 == acptn2 == acptn3 == 0 - Either of bits corresponding to the domain ID that is larger than the maximum domain ID (VTMAX_DOMAIN) of either acptn1, acptn2 or acptn3 is 1.	



Macro	Value	Description	
E_CTX	-25	Context error. - This service call was issued in the CPU locked state. - This service call was issued from non-task. - This service call was issued in the status "PSW.IPL > kernel interrupt mask level".	
E_MACV -26		Memory access violation. Stack pointer points out of user stack for invoking task. The operand-read access to the area indicated by p_acvct has not been permitted to the invoking task.	
E_OACV	-27	Object access violation. - The invoking task does not belong to trusted domain. - The number of memory objects from which the access is permitted to one domain exceeds 7.	
E_NOEXS	-42	Non-existent object. - The memory object started from the address specified by base has already been registered.	

vprb_mem

Outline

Check access permission.

C format

```
ER_BOOL vprb_mem ( VP base, SIZE size, ID tskid, MODE pmmode );
```

Parameter(s)

I/O	Parameter			Description
1	VP	base;	Start address for checking	
I	SIZE	size;	Size of checking	ng area (in bytes).
			ID number of t	he task.
1	ID	tskid;	TSK_SELF: Value:	Invoking task. ID number of the task.
I	PMMODE pmmode;		Access mode.	

Explanation

This service call checks whether the task indicated by *tskid* has the access permission indicated by *pmmode* for the memory area of *size* bytes from the address specified by *base*. This service call returns TRUE when the access is permitted and returns FALSE when the access is not permitted.

The following are specified for pmmode.

```
pmmode := ( TPM_READ | TPM_WRITE | TPM_EXEC )
  - TPM READ ( = 0x0001)
```

Checks whether operand-read access is permitted.

- TPM_WRITE (= 0x0002)
Checks whether operand-write access is permitted.

- TPM_EXEC (= 0x0004)

Checks whether execution access is permitted.

Note This service call is the function outside μ ITRON4.0 specification.

Macro	Value	Description
TRUE	0	Normal completion. (The access is permitted.)
FALSE	0	Normal completion.(The access is not permitted.)



Macro	Value	Description	
E_PAR	-17	Parameter error. - size == 0 - pmmode == 0, One of bits except bit0, bit1 and bit2 of pmmode is 1.	
E_ID	-18	Invalid ID number. - tskid < 0 - tskid > VTMAX_TSK	
E_CTX	-25	Context error. - This service call was issued in the CPU locked state. - This service call was issued from non-task. - This service call was issued in the status "PSW.IPL > kernel interrupt mask level".	
E_MACV	-26	Memory access violation. - Stack pointer points out of user stack for invoking task.	
E_NOEXS	-42	Non-existent object. - The task specified by <i>tskid</i> does not exist.	

ref_mem

Outline

Reference memory object state.

C format

```
ER ref_mem (VP base, T_RMEM *pk_rmem);
```

Parameter(s)

I/O	Parameter		Description
I	VP	base;	Memory object start address.
0	T_RMEM	*pk_rmem;	Pointer to the packet returning the mutex state.

[Access permission vector : ACVCT]

[Memory object state packet: T_RMEM]

```
typedef struct t_rmem {
    ACVCT acvct; /*Access permission vector*/
} T RMEM;
```

Explanation

This service call stores the information of the memory object started from the address specified by parameter *base* into the area specified by parameter *pk_rmem*.

The bit N-1 in the access permission pattern shows whether tasks belonging to the domain ID #N can access the memory object. The bit value 1 means "permitted" and 0 means "not permitted".

Macro	Value	Description	
E_OK	0	Normal completion.	
E_PAR	-17	parameter error pk_rmem == NULL	



Macro	Value	Description	
E_CTX	-25	Context error. - This service call was issued in the CPU locked state. - This service call was issued from non-task. - This service call was issued in the status "PSW.IPL > kernel interrupt mask level".	
E_MACV	-26	Memory access violation. Stack pointer points out of user stack for invoking task. The operand-write access to the area indicated by pk_rmem has not been permitted to the invoking task.	
E_NOEXS	-42	Non-existent object. - The memory object started from the address specified by base has already been registered.	

CHAPTER 20 SYSTEM CONFIGURATION FILE

This chapter explains the coding method of the system configuration file required to output information files that contain data to be provided for the RI600PX.

20.1 Outline

The following shows the notation method of system configuration files.

- Comment

Parts from two successive slashes (//) to the line end are regarded as comments.

- Numeric

A numeric value can be written in one of the following formats. Note, do not specify the value exceeding 0xFFFFFFF.

Hexadecimal: Add "0x" or "0X" at the beginning of a numeric value or add "h" or "H" at the end. In the latter format,

be sure to add "0" at the beginning when the value begins with an alphabetic letter from A to F or a to f. Note that the configurator does not distinguish between uppercase and lowercase letters for

alphabetic letters (A to F or a to f) used in numeric value representation.

Decimal: Simply write an integer value as is usually done (23, for example). Note that a decimal value must

not begin with "0".

Octal: Add "0" at the beginning of a numeric value or add "0" or "o" at the end.

Binary: Add "B" or "b" at the end of a numeric value. Note that a binary value must not begin with "0".

Operator

The following operator can be used for numeric value.

Table 20-1 Operator

Operator	Precedence	Direction of Computation
()	High	Left to right
- (unary minus)		Right to left
* / %		Left to right
+ - (binary minus)	Low	Left to right

- Symbol

A symbol is a string of numeric characters, uppercase alphabetic letters, lowercase alphabetic letters, and underscores (_). It must not begin with a numeric character.

- Function name

A function name consists of numeric characters, uppercase alphabetic letters, lowercase alphabetic letters, underscores (_), and dollar signs (\$). It must not begin with a numeric character and must end with "()". To specify module name written by assembly language, name the module starting in '_', and specify the name that excludes '_' for function name.

- Frequency

The frequency is indicated by a character string that consist of numerals and . (period), and ends with "MHz". The numerical values are significant up to six decimal places. Also note that the frequency can be entered using



20.2 Default System Configuration File

For most definition items, if the user omits settings, the settings in the default system configuration file are used. The default system configuration file is stored in the folder indicated by environment variable "LIB600". Be sure not to edit this file.

20.3 Configuration Information (static API)

The configuration information that is described in a system configuration file is shown as follows.

- System Information (system)
- Base Clock Interrupt Information (clock)
- Maximum ID (maxdefine)
- Domain Definition (domain[])
- Memory Object Definition (memory_object[])
- Task Information (task[])
- Semaphore Information (semaphore[])
- Eventflag Information (flag[])
- Data Queue Information (dataqueue[])
- Mailbox Information (mailbox[])
- Mutex Information (mutex[])
- Message Buffer Information (message_buffer[])
- Fixed-sized Memory Pool Information (memorypool[])
- Variable-sized Memory Pool Information (variable memorypool[])
- Cyclic Handler Information (cyclic_hand[])
- Alarm Handler Information (alarm_handl[])
- Relocatable Vector Information (interrupt_vector[])
- Fixed Vector/Exception Vector Information (interrupt_fvector[])



20.4 System Information (system)

Here, information on the system whole is defined.

Only one "system" can be defined. And the "system" can not be omitted.

Format

Parentheses < >show the user input part.

```
system {
    stack_size = <1. System stack size (stack_size)>;
    priority = <2. Maximum task priority (priority)>;
    system_IPL = <3. Kernel interrupt mask level (system_IPL)>;
    message_pri = <4. Maximum message priority (message_pri)>;
    tic_deno = <5. Denominator of base clock interval time (tic_deno)>;
    tic_nume = <6. Numerator of base clock interval time (tic_nume)>;
    context = <7. Task context register (context)>;
};
```

- 1) System stack size (stack_size)
 - Description

Define the total stack size used in service call processing and interrupt processing.

- Definition format

Numeric value

- Definition range

More than 8, and multiple of 4.

- When omitting

The set value in the default system configuration file (factory setting: 0x800) applied.

- 2) Maximum task priority (priority)
 - Description

Define the maximum task priority.

- Definition format

Numeric value

- Definition range

1 - 255

- When omitting

The set value in the default system configuration file (factory setting: 32) applied.

- TMAX TPRI

The cfg600px outputs the macro TMAX_TPRI which defines this setting to the system information header file "kernel_id.h".

- 3) Kernel interrupt mask level (system_IPL)
 - Description

Define the interrupt mask level when the kernel's critical section is executed (PSW register's IPL value). Interrupts with higher priority levels than that are handled as "non-kernel interrupts".

For details of "non-kernel interrupts" and "kernel interrupts", refer to "12.1 Interrupt Type".

- Definition format

Numeric value

- Definition range

1 - 15

- When omitting

The set value in the default system configuration file (factory setting: 7) applied.



- VTKNL LVL

The cfg600px outputs the macro VTKNL_LVL which defines this setting to the system information header file "kernel id.h".

4) Maximum message priority (message_pri)

- Description

Define the maximum message priority used in the mailbox function. Note that if the mailbox function is not used, this definition item has no effect.

- Definition format

Numeric value

- Definition range

1 - 255

- When omitting

The set value in the default system configuration file (factory setting: 255) applied.

- TMAX MPRI

The cfg600px outputs the macro TMAX_MPRI which defines this setting to the system information header file "kernel id.h".

5) Denominator of base clock interval time (tic_deno)

- Description

The base clock interval time is calculated by the following expression. Either tic_deno or tic_nume should be 1.

The base clock interval time (in millisecond) = tic_nume / tic_deno

- Definition format

Numeric value

- Definition range

1 - 100

- When omitting

The set value in the default system configuration file (factory setting: 1) applied.

- TIC_DENO

The cfg600px outputs the macro TIC_DENO which defines this setting to the system information header file "kernel_id.h".

6) Numerator of base clock interval time (tic_nume)

- Description

See above.

- Definition format

Numeric value

- Definition range

1 - 65535

- When omitting

The set value in the default system configuration file (factory setting: 1) applied.

- TIC NUME

The cfg600px outputs the macro TIC_NUME which defines this setting to the system information header file "kernel_id.h".



7) Task context register (context)

- Description
 Define the register set used by tasks. The settings made here apply to all tasks.
- Definition format Symbol
- Definition range Select one from item of "Setting" in Table 20-2.

Table 20-2 system.context

	CPU		FPU	DSP
Setting	PSW, PC, R0 - R7, R14, R15	R8 - R13	FPSW	Accumulator ^a
NO	Guaranteed	Guaranteed	Not guaranteed	Not guaranteed
FPSW	Guaranteed	Guaranteed	Guaranteed	Not guaranteed
ACC	Guaranteed	Guaranteed	Not guaranteed	Guaranteed
FPSW,ACC	Guaranteed	Guaranteed	Guaranteed	Guaranteed
MIN	Guaranteed	Not guaranteed	Not guaranteed	Not guaranteed
MIN,FPSW	Guaranteed	Not guaranteed	Guaranteed	Not guaranteed
MIN,ACC	Guaranteed	Not guaranteed	Not guaranteed	Guaranteed
MON,FPSW,ACC	Guaranteed	Not guaranteed	Guaranteed	Guaranteed

a. When compiler option "-isa=rxv2" is specified, the "Accumulator" means ACC0 register and ACC1 register. In the case of others, the "Accumulator" means ACC0 register (in RXv2 architecture) or ACC register (in RXv1 architecture).

Note Compiler option "-isa" is supported by the compiler CC-RX V2.01 or later.

- When omitting
 - The set value in the default system configuration file (factory setting: NO) applied.
- Note
 Be sure to refer to "20.5 Note Concerning system.context".

20.5 Note Concerning system.context

This sections explains note concerning system.context.

20.5.1 Note concerning FPU and DSP

The setting for system.context differs depending on how FPU and DSP are handled.

The recommendation setting of system.context is indicated from now on. If other than recommended setting is specified, the RI600PX performance may be slightly deteriorated, compared to the recommended settings case.

- When using MCU that incorporates FPU and DSP (accumulator) Corresponding MCUs: RX600 series, etc.
- 2) When using MCU that does not incorporate FPU, but incorporates DSP (accumulator) Corresponding MCUs: RX200 series, etc.
- 3) When using MCU that incorporates FPU, but does not incorporate DSP (accumulator)
 Corresponding MCUs: MCUs that corresponds to this doesn't exist at the time of making of this manual.
- 4) When using MCU that incorporate neither FPU nor DSP (accumulator)
 Corresponding MCUs: MCUs that corresponds to this doesn't exist at the time of making of this manual.

Note The compiler outputs floating-point arithmetic instructions only when the -fpu option is specified. If the -chkfpu option is specified in the assembler, the floating-point arithmetic instructions written in a program are detected as warning.

In no case does the compiler output the DSP function instructions. If the -chkdsp option is specified in the assembler, the DSP function instructions written in a program are detected as warning.

1) When using MCU that incorporates FPU and DSP (accumulator)

Table 20-3 When using MCU that incorporates FPU and DSP (accumulator)

Usage condition of instruction in tasks			
Floating point arithmetic instructions	DSP function instructions	Recommendation setting of system.context	
	YES	"FPSW" and "ACC" included settings essential	
YES	NO	"FPSW" included setting essential and "ACC" excluded setting recommended	
NO	YES	"ACC" included setting essential and "FPSW" excluded setting recommended	
	NO	"FPSW" and "ACC" excluded settings recommended	

2) When using MCU that does not incorporate FPU, but incorporates DSP (accumulator)

Table 20-4 When using MCU that does not incorporate FPU, but incorporates DSP (accumulator)

Usage condition of	instruction in tasks	Recommendation setting of system.context	
Floating point arithmetic instructions	DSP function instructions		
YES	YES	Since the MCU does not incorporate FPU, floating-point arithme instructions cannot be used.	
120	NO		
	YES	"FPSW" excluded and "ACC" included settings essential	
NO	NO	"FPSW" excluded setting essential and "ACC" excluded settings recommended	

3) When using MCU that incorporates FPU, but does not incorporate DSP (accumulator)

Table 20-5 When using MCU that incorporates FPU, but does not incorporate DSP (accumulator)

Usage condition of instruction in tasks		
Floating point arithmetic instructions	DSP function instructions	Recommendation setting of system.context
YES	YES	Since the MCU does not incorporate DSP, DSP function instructions cannot be used.
	NO	"FPSW" included and "ACC" excluded settings essential
NO	YES	Since the MCU does not incorporate DSP, DSP function instructions cannot be used.
No	NO	"ACC" excluded setting essential and "FPSW" excluded settings recommended

4) When using MCU that incorporate neither FPU nor DSP (accumulator)

Table 20-6 When using MCU that incorporate neither FPU nor DSP (accumulator)

Usage condition of	instruction in tasks	Recommendation setting of system.context	
Floating point arithmetic instructions	DSP function instructions		
YES	YES		
123	NO	Since the MCU incorporate neither FPU nor DSP, floating-point a metic instructions and DSP function instructions cannot be used.	
NO	YES		
	NO	"FPSW" and "ACC" excluded settings essential	

20.5.2 Relationship with the compiler options "fint_register", "base" and "pid"

n system.context, by selecting one of choices "MIN," "MIN, ACC", "MIN, FPSW," or "MIN, ACC, FPSW," it is possible to configure the registers so that R8- R13 registers will not be saved as task context. This results in an increased processing speed.

Note, however, that such a setting of system.context is permitted in only the case where all of R8 - R13 registers are specified to be used by the compiler options "-fint register", "-base" and "-pid".

If, in any other case, the above setting is made for system.context, the kernel will not operate normally.

- Good example:
 - 1) -fint_register=4 -base=rom=R8 -base=ram=R9
 - 2) -fint register=3-base=rom=R8-base=ram=R9-base=0x80000=R10
- Bad example:
 - 3) No "-fint_register", "-base" and "-pid" options
 - 4) -fint register=4
 - 5) -base=rom=R8 -base=ram=R9
 - 6) -fint_register=3 -base=rom=R8 -base=ram=R9

20.6 Base Clock Interrupt Information (clock)

Here, information on the base clock interrupt is defined. The cfg600px outputs the file "ri_cmt.h" where the base clock timer initialization function (__Rl_init_cmt()) is described. Only one "clock" can be defined.

Format

Parentheses < >show the user input part.

```
clock {
   timer = <1. Selection of timer channel for base clock (timer)>;
   template = <2. Template file (template)>;
   timer_clock = <3. CMT frequency (timer_clock)>;
   IPL = <4. Base clock interrupt priority level (IPL)>;
};
```

- 1) Selection of timer channel for base clock (timer)
 - Description
 Define the timer channel for the base clock.
 - Definition format Symbol
 - Definition range
 Select one from Table 20-7.

Table 20-7 clock.timer

Setting	Description
CMT0	Use CMT channel 0 assigned to relocatable vector 28.
CMT1	Use CMT channel 1 assigned to relocatable vector 29.
CMT2	Use CMT channel 2 assigned to relocatable vector 30.
CMT3	Use CMT channel 3 assigned to relocatable vector 31.
OTHER	Use a timer other than the above. In this case, the user needs to create a timer initialize routine.
NOTIMER	Do not use the base clock interrupt.

- Note 1 The CMT (Compare Match Timer) is the timer that is mounted on RX MCU typically.
- Note 2 Do not select "CMT2" and "CMT3" when CMT channel 2 and channel 3 are not mounted with RX MCU to use, and when relocatable vector assigned to CMT channel 2 and channel 3 is different from Table 20-7 with RX MCU to use.

For example, RX111 does not support CMT channel 2 and channel 3. And in RX64M, relocatable vector assigned to CMT channel 2 and channel 3 is not 30 and 31.

- When omitting

The set value in the default system configuration file (factory setting: "CMT0") applied.



2) Template file (template)

- Description

Specify template file where hardware information and initialization function of CMT is described.

This definition is ignored when either "NOTIMER" or "OTHER" is specified for *timer*.

The template files are provided by the RI600PX. The template files may be added in the future version.

Refer to the release notes for MCUs supported by each template file.

Either CMT1, CMT2 or CMT3 might be unsupported according to template file. When the unsupported CMT channel is specified for *timer*, the cfg600px does not detect error but the error is detected at compilation of the file which includes "ri_cmt.h".

- Definition format

Symbol

- Definition range

-

- When omitting

The set value in the default system configuration file (factory setting: "rx630.tpl") applied.

3) CMT frequency (timer_clock)

- Description

Define frequency of the clock supplied to CMT. Please specify the frequency of PCLK (peripheral clock).

- Definition format

Frequency

- Definition range

_

- When omitting

The set value in the default system configuration file (factory setting: "25MHz") applied.

4) Base clock interrupt priority level (IPL)

- Description

Define the interrupt priority level of the base clock interrupt.

- Definition format

Numeric value

- Definition range

From 1 to Kernel interrupt mask level (system IPL) in System Information (system)

- When omitting

The set value in the default system configuration file (factory setting: 4) applied.

- VTIM LVL

The cfg600px outputs the macro VTIM_LVL which defines this setting to the system information header file "kernel id.h".



20.7 Maximum ID (maxdefine)

The definition item maxdefine is provided for the definition of the maximum ID for each object. And this definition is required to use service calls to create an object dynamically.

The macros in which the maximum ID of each object are defined is output to the system information header file "kernel_id.h". (Refer to "18.2 Constant macros")

Format

Parentheses < >show the user input part.

1) Maximum task ID (max_task)

- Description

The cre_tsk, acre_tsk, del_tsk, exd_tsk and def_tex can be used by this definition. Ranges of task ID that can be used are is as follows.

- Minimum value: 1
- Maximum value : The largest one among *max_task*, the ID number defined in "task[]" and the number of "task[]" definitions
- Definition format Numeric value
- Definition range From 1 to 255
- When omitting

The cre_tsk, acre_tsk, del_tsk and def_tex returns E_NOSPT error. And exd_tsk causes system down. Ranges of task ID that can be used are is as follows.

- Minimum value: 1
- Maximum value : The largest one among the ID number defined in "task[]" and the number of "task[]" definitions
- VTMAX_TSK

The cfg600px outputs the macro VTMAX_TSK which defines the maximum value to the system information header file "kernel id.h".

- 2) Maximum semaphore ID (max_sem)
 - Description

The cre_sem, acre_sem and del_sem can be used by this definition. Ranges of semaphore ID that can be used are is as follows.

- Minimum value: 1



- Maximum value: The largest one among max_sem, the ID number defined in "semaphore[]" and the number of "semaphore[]" definitions
- Definition format

Numeric value

- Definition range

From 1 to 255

- When omitting

The cre_sem, acre_sem and del_sem returns E_NOSPT error.

Ranges of semaphore ID that can be used are is as follows.

- Minimum value: 1
- Maximum value : The largest one among the ID number defined in "semaphore[]" and the number of "semaphore[]" definitions
- VTMAX SEM

The cfg600px outputs the macro VTMAX_SEM which defines the maximum value to the system information header file "kernel id.h".

- 3) Maximum eventflag ID (max_flag)
 - Description

The cre flg, acre flg and del flg can be used by this definition.

Ranges of eventflag ID that can be used are is as follows.

- Minimum value: 1
- Maximum value: The largest one among max_flag, the ID number defined in "flag[]" and the number of "flag[]" definitions
- Definition format

Numeric value

- Definition range

From 1 to 255

- When omitting

The cre flg, acre flg and del flg returns E NOSPT error.

Ranges of eventflag ID that can be used are is as follows.

- Minimum value: 1
- Maximum value : The largest one among the ID number defined in "flag[]" and the number of "flag[]" definitions
- VTMAX FLG

The cfg600px outputs the macro VTMAX_FLG which defines the maximum value to the system information header file "kernel id.h".

- 4) Maximum data queue ID (max_dtq)
 - Description

The cre_dtq, acre_dtq and del_dtq can be used by this definition.

Ranges of data queue ID that can be used are is as follows.

- Minimum value: 1
- Maximum value : The largest one among <code>max_dtq</code>, the ID number defined in "data_queue[]" and the number of "data_queue[]" definitions
- Definition format

Numeric value

- Definition range

From 1 to 255



When omitting

The cre_dtq, acre_dtq and del_dtq returns E_NOSPT error.

Ranges of data queue ID that can be used are is as follows.

- Minimum value: 1
- Maximum value: The largest one among the ID number defined in "data queue[]" and the number of "data queue[]" definitions
- VTMAX DTQ

The cfg600px outputs the macro VTMAX DTQ which defines the maximum value to the system information header file "kernel id.h".

- 5) Maximum mailbox ID (max_mbx)
 - Description

The cre mbx, acre mbx and del mbx can be used by this definition.

Ranges of mailbox ID that can be used are is as follows.

- Minimum value: 1
- Maximum value: The largest one among max_mbx, the ID number defined in "mailbox[]" and the number of "mailbox[]" definitions
- Definition format

Numeric value

- Definition range From 1 to 255

- When omitting

The cre mbx, acre mbx and del mbx returns E NOSPT error.

Ranges of mailbox ID that can be used are is as follows.

- Minimum value: 1
- Maximum value: The largest one among the ID number defined in "mailbox[]" and the number of "mailbox[]" definitions
- VTMAX MBX

The cfg600px outputs the macro VTMAX MBX which defines the maximum value to the system information header file "kernel id.h".

- 6) Maximum mutex ID (max_mtx)

The cre mtx, acre mtx and del mtx can be used by this definition.

Ranges of mutex ID that can be used are is as follows.

- Minimum value: 1
- Maximum value : The largest one among max_mtx, the ID number defined in "mutex∏" and the number of "mutex[]" definitions
- Definition format

Numeric value

- Definition range

From 1 to 255

- When omitting

The cre mtx, acre mtx and del mtx returns E NOSPT error.

Ranges of mutex ID that can be used are is as follows.

- Minimum value: 1
- Maximum value : The largest one among the ID number defined in "mutex[]" and the number of "mutex[]" definitions
- VTMAX MTX

The cfg600px outputs the macro VTMAX_MTX which defines the maximum value to the system information



7) Maximum message buffer ID (max_mbf)

- Description

The cre_mbf, acre_mbf and del_mbf can be used by this definition.

Ranges of message buffer ID that can be used are is as follows.

- Minimum value: 1
- Maximum value : The largest one among <code>max_mbf</code>, the ID number defined in "message_buffer[]" and the number of "message_buffer[]" definitions
- Definition format

Numeric value

- Definition range

From 1 to 255

- When omitting

The cre mbf, acre mbf and del mbf returns E NOSPT error.

Ranges of message buffer ID that can be used are is as follows.

- Minimum value: 1
- Maximum value : The largest one among the ID number defined in "message_buffer[]" and the number of "message buffer[]" definitions
- VTMAX MBF

The cfg600px outputs the macro VTMAX MBF which defines the maximum value to the system information

- 8) Maximum fixed-sized memory pool ID (max_mpf)
 - Description

The cre_mpf, acre_mpf and del_mpf can be used by this definition.

Ranges of fixed-sized memory pool ID that can be used are is as follows.

- Minimum value: 1
- Maximum value : The largest one among <code>max_mpf</code>, the ID number defined in "memorypool[]" and the number of "memorypool[]" definitions
- Definition format

Numeric value

- Definition range

From 1 to 255

- When omitting

The cre_mpf, acre_mpf and del_mpf returns E_NOSPT error.

Ranges of fixed-sized memory pool ID that can be used are is as follows.

- Minimum value : 1
- Maximum value : The largest one among the ID number defined in "memorypool[]" and the number of "memorypool[]" definitions
- VTMAX_MPF

The cfg600px outputs the macro VTMAX MPF which defines the maximum value to the system information

- 9) Maximum variable-sized memory pool ID (max mpl)
 - Description

The cre_mpl, acre_mpl and del_mpl can be used by this definition.

Ranges of variable-sized memory pool ID that can be used are is as follows.

- Minimum value: 1
- Maximum value : The largest one among <code>max_mpl</code>, the ID number defined in "variable_memorypool[]" and the number of "variable_memorypool[]" definitions
- Definition format

Numeric value



Definition range
 From 1 to 255

- When omitting

The cre mpl, acre mpl and del mpl returns E NOSPT error.

Ranges of variable-sized memory pool ID that can be used are is as follows.

- Minimum value: 1
- Maximum value : The largest one among the ID number defined in "variable_memorypool[]" and the number of "variable memorypool[]" definitions
- VTMAX MPL

The cfg600px outputs the macro VTMAX MPL which defines the maximum value to the system information

- 10) Maximum cyclic handler ID (max_cyh)
 - Description

The cre_cyc, acre_cyc and del_cyc can be used by this definition.

Ranges of cyclic handler ID that can be used are is as follows.

- Minimum value: 1
- Maximum value : The largest one among *max_cyh*, the ID number defined in "cyclic_hand[]" and the number of "cyclic_hand[]" definitions
- Definition format

Numeric value

- Definition range

From 1 to 255

- When omitting

The cre_cyc, acre_cyc and del_cyc returns E_NOSPT error.

Ranges of cyclic handler ID that can be used are is as follows.

- Minimum value: 1
- Maximum value : The largest one among the ID number defined in "cyclic_hand[]" and the number of "cyclic_hand[]" definitions
- VTMAX CYH

The cfg600px outputs the macro VTMAX CYH which defines the maximum value to the system information

- 11) Maximum alarm handler ID (max_alh)
 - Description

The cre_alm, acre_alm and del_alm can be used by this definition.

Ranges of alarm handler ID that can be used are is as follows.

- Minimum value: 1
- Maximum value : The largest one among *max_alh*, the ID number defined in "alarm_hand[]" and the number of "alarm_hand[]" definitions
- Definition format

Numeric value

- Definition range

From 1 to 255

- When omitting

The cre_alm, acre_alm and del_alm returns E_NOSPT error.

Ranges of alarm handler ID that can be used are is as follows.

- Minimum value: 1
- Maximum value : The largest one among the ID number defined in "alarm_hand[]" and the number of "alarm hand[]" definitions



- VTMAX_ALH

The cfg600px outputs the macro VTMAX_ALH which defines the maximum value to the system information

12) Maximum domain ID (max_domain)

- Description

Ranges of domain ID that can be used are is as follows.

- Minimum value: 1
- Maximum value : The largest one among max_domain, the ID number defined in "domain[]"
- Definition format

Numeric value

- Definition range From 1 to 15

- When omitting

Ranges of mutex ID that can be used are is as follows.

- Minimum value: 1
- Maximum value: The largest one among the ID number defined in "domain[]"
- VTMAX DOMAIN

The cfg600px outputs the macro VTMAX_DOMAIN which defines the maximum value to the system information

20.8 Domain Definition (domain[])

Here, each domain is defined. The domain that is not defined by this static API is handled as "trust = NO".

Format

Parentheses < >show the user input part.

```
domain[ <1. ID number> ] {
   trust = <2. Trusted domain (trust)>;
};
```

1) ID number

- Description
 Define the domain ID number.
- Definition format Numeric value
- Definition range From 1 to 15
- When omitting Cannot be omitted.
- 2) Trusted domain (trust)
 - Description
 Define whether the domain is Trusted Domain.
 - Definition format Symbol
 - Definition range Select either of the following:

YES: The domain is trusted domain.

OFF: The domain is not trusted domain.

- When omitting

The set value in the default system configuration file (factory setting: "NO") applied.

20.9 Memory Object Definition (memory_object[])

Here, each memory object is defined.

Please be sure to refer to "3.11 Design of Memory Map".

Format

Parentheses < >show the user input part.

```
memory_object[] {
    start_address = <1. Start address of memory object (start_addreess)>;
    end_address = <2. Termination address of memory object (end_addreess)>;
    acptn1 = <3. Access permission pattern (acptn1, acptn2, acptn2)>;
    acptn2 = <3. Access permission pattern (acptn1, acptn2, acptn2)>;
    acptn3 = <3. Access permission pattern (acptn1, acptn2, acptn2)>;
};
```

- 1) Start address of memory object (start_addreess)
 - Description

Define start address of the memory object by numeric value or section name.

When section name is specified, since the section should be started from 16-bytes boundary address, specify "aligned_section" linker option at linking.

When numeric value is specified, the value must be multiple of 16.

- Definition format

Symbol or numeric value

- Definition range

Numeric value: From 0 to 0xFFFFFF0, and multiple of 16

When omitting

Cannot be omitted.

- 2) Termination address of memory object (end_addreess)
 - Description

Define termination address of the memory object by numeric value or section name.

When section name is specified, the address in which termination address of this section is rounded up to "multiple of 16 + 15" is treated with the termination address of the memory object. If the termination address of this section is not "multiple of 16 + 15", you must not allocate any section in the range from "the termination address of this section + 1" to next "multiple of 16 + 15" address. The above-mentioned conditions are fulfilled by specifying "aligned_section" linker option as the section which follows this section at linking.

When numeric value is specified, the value must be multiple of 16 + 15.

- Definition format
 - Symbol or numeric value
- Definition range

Numeric value: From 0x0000000F to 0xFFFFFFFF, and multiple of 16 + 15

- When omitting

Cannot be omitted.

- 3) Access permission pattern (acptn1, acptn2, acptn2)
 - Description

Define access permission pattern for operand-read access (acptn1), operand-write access (acptn2) and execution access (acptn3) by symbol or numeric value.

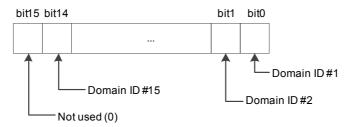
Only the "TACP_SHARED" (permit access to all the domains) can be specified as symbol.

Use numeric value to specify permission for each domain according to Figure 20-1.



When either of the bits corresponding to domains exceeding the maximum domain ID is set, the cfg600px does not detect an error and t becomes a SYSTEM DOWNat staring the RI600PX.

Figure 20-1 Access Permission Pattern



- Definition format Symbol or numeric value
- Definition range
 Symbol: TACP_SHARED: Permits access to all the domains.
 Numeric value: From 0 to 0x7FFF
- When omitting
 The set value in the default system configuration file (factory setting: "TACP_SHARED") applied.

20.10 Task Information (task[])

Here, each task is defined.

Format

Parentheses < >show the user input part.

1) ID number

- Description
 Define the task ID number.
- Definition format Numeric value
- Definition range From 1 to 255
- When omitting

The cfg600px assigns the ID number automatically.

2) ID name (name)

- Description

Define the ID name. The specified ID name is output to the system information header file (kernel_id.h) in the form of the following.

```
#define <ID name> <ID number>
```

- Definition format

Symbol

- Definition range

_

- When omitting Cannot be omitted.

- 3) Task entry address (entry_addreess)
 - Description
 Define the starting function of the task.
 - Definition format Symbol
 - Definition range
 - When omitting Cannot be omitted.

RENESAS

- 4) User stack size (stack_size)
 - Description
 Define the user stack size.
 - Definition format Numeric value
 - Definition range More than the following values, and multiple of 16.

Table 20-8 Lower Bound Value of User Stack Size

Setting of system.context	Compiler option "-isa"	Lower bound value
NO	-	68
FPSW	-	72
ACC	"-isa=rxv2"	92
	"-isa=rxv1" or not specify "-isa"	76
FPSW,ACC	"-isa=rxv2"	96
	"-isa=rxv1" or not specify "-isa"	80
MIN	-	44
MIN,FPSW	-	48
MIN,ACC	"-isa=rxv2"	68
	"-isa=rxv1" or not specify "-isa"	52
MON,FPSW,ACC	"-isa=rxv2"	72
	"-isa=rxv1" or not specify "-isa"	56

Note Compiler option "-isa" is supported by the compiler CC-RX V2.01 or later.

- When omitting

The set value in the default system configuration file (factory setting: 256) applied.

- 5) Section name assigned to the stack area (stack_section)
 - Description

Define the section name to be assigned to the user stack area.

The cfg600px generates the user stack area with the size specified by *stack_size* to the section specified by *stack_section*. The section attribute is "DATA", and the alignment number is 4.

When linking, be sure to locate this section in the RAM area. Note, this section must not be located to address 0. Since this section should be started from 16-bytes boundary address, specify "aligned_section" linker option at linking.

- Definition format Symbol
- Definition range

- When omitting

The set value in the default system configuration file (factory setting: "SURI_STACK") applied.



6) Task initial priority (priority)

- Description

Define the task initial priority.

- Definition format

Numeric value

- Definition range

From 1 to Maximum task priority (priority) in System Information (system)

- When omitting

The set value in the default system configuration file (factory setting: 1) applied.

7) TA_ACT attribute (initial_start)

- Description

Define the initial state of the task.

- Definition format

Symbol

- Definition range

Select either of the following:

ON: Specify the TA_ACT attribute. (The initial state is READY state.)

OFF: Not Specify the TA_ACT attribute. (The initial state is DORMANGT state.)

- When omitting

The set value in the default system configuration file (factory setting: "OFF") applied.

8) Extended information (exinf)

- Description

Define the extended information of the task.

- Definition format

Numeric value

- Definition range

From 0 to 0xFFFFFFF

- When omitting

The set value in the default system configuration file (factory setting: 0) applied.

- Note

When the task is activated by the TA_ACT attribute, act_tsk or iact_tsk, the extended information is passed to the task.

- 9) Task exception handling routine entry address (texrtn)
 - Description

Define the starting function of the task exception handling routine. To not define task exception handling routine, do not define *texrtn*.

- Definition format

Symbol

- Definition range

-

- When omitting

The task exception handling routine is not defined.

10) Belonging domain ID (domain_num)

- Description

Define the ID number of the domain by which the task belongs.



- Definition format Numeric value
- Definition range From 1 to 15
- When omitting The set value in the default system configuration file (factory setting: 1) applied.

20.11 Semaphore Information (semaphore[])

Here, each semaphore is defined.

Format

Parentheses < >show the user input part.

1) ID number

- Description

Define the semaphore ID number.

- Definition format

Numeric value

- Definition range From 1 to 255

- When omitting

The cfg600px assigns the ID number automatically.

2) ID name (name)

- Description

Define the ID name. The specified ID name is output to the system information header file (kernel_id.h) in the form of the following.

```
#define <ID name> <ID number>
```

- Definition format

Symbol

- Definition range

-

- When omitting Cannot be omitted.

3) Maximum resource count (max_count)

- Description

Define the maximum resource count

- Definition format

Numeric value

- Definition range From 1 to 65535

- When omitting

The set value in the default system configuration file (factory setting: 1) applied.



- 4) Initial resource count (initial_count)
 - Description

Define the initial resource count.

- Definition format

Numeric value

- Definition range

From 0 to max_count

- When omitting

The set value in the default system configuration file (factory setting: 1) applied.

- 5) Wait queue attribute (wait_queue)
 - Description

Define the wait queue attribute.

- Definition format

Symbol

- Definition range

Select either of the following:

TA_TFIFO: FIFO order

TA_TPRI: Task current priority order

Among tasks with the same current priority, they are queued in FIFO order.

- When omitting

The set value in the default system configuration file (factory setting: "TA_TFIFO") applied.

20.12 Eventflag Information (flag[])

Here, each semaphore is defined.

Format

Parentheses < >show the user input part.

```
flag[ <1. ID number> ] {
            = <2. ID name (name)>;
   initial pattern = <3. Initial bit pattern (initial pattern)>;
   wait multi = <4. Multiple wait permission attribute (wait multi)>;
   clear_attribute = <5. Clear attribute (clear_attribute)>;
   wait queue = <6. Wait queue attribute (wait queue)>;
};
```

1) ID number

- Description Define the eventflag ID number.
- Definition format Numeric value
- Definition range From 1 to 255
- When omitting The cfg600px assigns the ID number automatically.

2) ID name (name)

- Description

Define the ID name. The specified ID name is output to the system information header file (kernel_id.h) in the form of the following.

```
#define
         <ID name>
                    <ID number>
```

- Definition format Symbol

- Definition range

- When omitting Cannot be omitted.

3) Initial bit pattern (initial_pattern)

- Description Define the initial bit pattern
- Definition format Numeric value
- Definition range From 0 to 0xFFFFFFF
- When omitting

The set value in the default system configuration file (factory setting: 0) applied.



4) Multiple wait permission attribute (wait_multi)

Description

Define the attribute regarding whether multiple tasks are permitted to wait for the eventflag.

- Definition format

Symbol

- Definition range

Select either of the following:

TA_WSGL: Not permit multiple tasks to wait for the eventflag.

TA_WMUL: Permit multiple tasks to wait for the eventflag.

- When omitting

The set value in the default system configuration file (factory setting: "TA_WSGL") applied.

5) Clear attribute (clear_attribute)

- Description

Define the clear attribute (TA_CLR).

- Definition format

Symbol

- Definition range

Select either of the following:

NO: Not specify the TA_CLR attribute.

YES: Specify the TA_CLR attribute.

- When omitting

The set value in the default system configuration file (factory setting: "NO") applied.

6) Wait queue attribute (wait_queue)

- Description

Define the wait queue attribute.

- Definition format

Symbol

- Definition range

Select either of the following: However, when the TA_CLR attribute is not specified, the wait queue is managed in the FIFO order even if TA_TPRI is specified for $wait_queue$. This behavior falls outside μ ITRON4.0 specification.

TA_TFIFO: FIFO order

TA_TPRI: Task current priority order

Among tasks with the same current priority, they are queued in FIFO order.

- When omitting

The set value in the default system configuration file (factory setting: "TA_TFIFO") applied.



20.13 Data Queue Information (dataqueue[])

Here, each data queue is defined.

Format

Parentheses < >show the user input part.

1) ID number

- Description
 Define the data queue ID number.
- Definition format Numeric value
- Definition range From 1 to 255
- When omitting
 The cfg600px assigns the ID number automatically.

2) ID name (name)

- Description

Define the ID name. The specified ID name is output to the system information header file (kernel_id.h) in the form of the following.

```
#define <ID name> <ID number>
```

- Definition format

Symbol

- Definition range

-

 When omitting Cannot be omitted.

3) Data count (buffer_size)

- Description

Define the number of data that the data queue can be stored.

- Definition format Numeric value

- Definition range From 0 to 65535

- When omitting

The set value in the default system configuration file (factory setting: 0) applied.



- 4) Wait queue attribute (wait_queue)
 - Description

Define the wait queue attribute for sending.

Note, task wait queue for receiving is managed in FIFO order.

- Definition format

Symbol

- Definition range

Select either of the following:

TA_TFIFO: FIFO order

TA_TPRI: Task current priority order

Among tasks with the same current priority, they are queued in FIFO order.

- When omitting

The set value in the default system configuration file (factory setting: "TA_TFIFO") applied.

20.14 Mailbox Information (mailbox[])

Here, each mailbox is defined.

Format

Parentheses < >show the user input part.

1) ID number

- Description

Define the mailbox ID number.

- Definition format Numeric value
- Definition range From 1 to 255
- When omitting

The cfg600px assigns the ID number automatically.

- 2) ID name (name)
 - Description

Define the ID name. The specified ID name is output to the system information header file (kernel_id.h) in the form of the following.

```
#define <ID name> <ID number>
```

- Definition format

Symbol

- Definition range

-

- When omitting

Cannot be omitted.

- 3) Wait queue attribute (wait_queue)
 - Description

Define the wait queue attribute.

- Definition format Symbol

- Definition range

Select either of the following:

```
TA_TFIFO: FIFO order
```

TA_TPRI: Task current priority order

Among tasks with the same current priority, they are queued in FIFO order.

- When omitting

The set value in the default system configuration file (factory setting: "TA_TFIFO") applied.

4) Message queue attribute (message_queue)



- Description

Define the message queue attribute.

- Definition format

Symbol

- Definition range

Select either of the following:

TA MFIFO: The order of the message transmission request.

TA_MPRI: Message priority order

- When omitting

The set value in the default system configuration file (factory setting: "TA_MFIFO") applied.

- 5) Maximum message priority (max_pri)
 - Description

When TA_MPRI is specified for *message_queue*, the message priority from 1 to *max_pri* can be used. When TA_MFIFO is specified for *message_queue*, this item is only disregarded.

- Definition format

Numeric value

- Definition range

From 1 to Maximum message priority (message_pri) in System Information (system)

- When omitting

The set value in the default system configuration file (factory setting: 1) applied.

20.15 Mutex Information (mutex[])

Here, each mutex is defined.

Format

Parentheses < >show the user input part.

1) ID number

Description
 Define the mutex ID number.

- Definition format Numeric value

- Definition range From 1 to 255

- When omitting
The cfg600px assigns the ID number automatically.

2) ID name (name)

- Description

Define the ID name. The specified ID name is output to the system information header file (kernel_id.h) in the form of the following.

```
#define <ID name> <ID number>
```

- Definition format Symbol

- Definition range

_

- When omitting

Cannot be omitted.

3) Ceiling priority (ceilpri)

- Description

The RI600PX adopts Simplified priority ceiling protocol. The ceiling priority should be defined in ceilpri.

Definition format
 Numeric value

- Definition range

From 1 to Maximum task priority (priority) in System Information (system)

- When omitting

The set value in the default system configuration file (factory setting: 1) applied.



20.16 Message Buffer Information (message_buffer[])

Here, each message buffer is defined.

Format

Parentheses < >show the user input part.

1) ID number

- Description

Define the message buffer ID number.

- Definition format

Numeric value

- Definition range From 1 to 255

- When omitting

The cfg600px assigns the ID number automatically.

2) ID name (name)

- Description

Define the ID name. The specified ID name is output to the system information header file (kernel_id.h) in the form of the following.

```
#define <ID name> <ID number>
```

- Definition format

Symbol

- Definition range

-

- When omitting

Cannot be omitted.

- 3) Buffer size (mbf_size)
 - Description

Define the size of the message buffer in bytes.

- Definition format

Numeric value

- Definition range

0, or multiple of 4 in the range from 8 to 65532

- When omitting

The set value in the default system configuration file (factory setting: 0) applied.



- 4) Section name assigned to the message buffer area (mbf_section)
 - Description

Define the section name to be assigned to the message buffer area.

When $mbf_size > 0$, the cfg600px generates the message buffer area with the size specified by $buffer_size$ to the section specified by $mbf_section$. The section attribute is "DATA", and the alignment number is 4.

When linking, be sure to locate this section in the RAM area. Note, this section must not be located to address 0.

- Definition format Symbol
- Definition range

_

- When omitting

The set value in the default system configuration file (factory setting: "BURI_HEAP") applied.

- 5) Maximum message size (max_msgsz)
 - Description

Define the maximum message size of the message buffer in bytes.

When mbf_size > 0, max_msgsz must be less than or equal to "mbf_size - 4".

- Definition format

Numeric value

- Definition range

From 1 to 65528

- When omitting

The set value in the default system configuration file (factory setting: 4) applied.

20.17 Fixed-sized Memory Pool Information (memorypool[])

Here, each fixed-sized memory pool is defined.

Format

Parentheses < >show the user input part.

1) ID number

- Description

Define the fixed-sized memory pool ID number.

- Definition format

Numeric value

- Definition range From 1 to 255

- When omitting

The cfg600px assigns the ID number automatically.

2) ID name (name)

- Description

Define the ID name. The specified ID name is output to the system information header file (kernel_id.h) in the form of the following.

```
#define <ID name> <ID number>
```

- Definition format

Symbol

- Definition range

-

 When omitting Cannot be omitted.

- 3) The size of the fixed-sized memory block (siz_block)
 - Description

Define the size of the fixed-sized memory block in bytes.

- Definition format

Numeric value

- Definition range From 1 to 65535

- When omitting

The set value in the default system configuration file (factory setting: 256) applied.



- 4) The number of the fixed-sized memory block (num_block)
 - Description

Define the number of the fixed-sized memory block.

- Definition format

Numeric value

- Definition range

From 1 to 65535

- When omitting

The set value in the default system configuration file (factory setting: 1) applied.

- 5) Section name assigned to the memory pool area (section)
 - Description

Define the section name to be assigned to the fixed-sized memory pool area.

The cfg600px generates the fixed-sized memory pool area with the size calculated by "siz_block * num_block" to the section specified by section. The section attribute is "DATA", and the alignment number is 4.

When linking, be sure to locate this section in the RAM area. Note, this section must not be located to address 0.

- Definition format

Symbol

- Definition range

-

- When omitting

The set value in the default system configuration file (factory setting: "BRI_HEAP") applied.

- 6) Wait queue attribute (wait_queue)
 - Description

Define the wait queue attribute.

- Definition format

Symbol

- Definition range

Select either of the following:

TA TFIFO: FIFO order

TA_TPRI: Task current priority order

Among tasks with the same current priority, they are queued in FIFO order.

- When omitting

The set value in the default system configuration file (factory setting: "TA_TFIFO") applied.



20.18 Variable-sized Memory Pool Information (variable_memorypool[])

Here, each variable-sized memory pool is defined.

Format

Parentheses < >show the user input part.

1) ID number

- Description

Define the variable-sized memory pool ID number.

- Definition format

Numeric value

- Definition range From 1 to 255

- When omitting

The cfg600px assigns the ID number automatically.

- 2) ID name (name)
 - Description

Define the ID name. The specified ID name is output to the system information header file (kernel_id.h) in the form of the following.

```
#define <ID name> <ID number>
```

- Definition format

Symbol

- Definition range

-

- When omitting

Cannot be omitted.

- 3) The size of the variable-sized memory pool (heap_size)
 - Description

Define the size of the variable-sized memory pool area in bytes.

- Definition format

Numeric value

- Definition range

From 24 to 0x10000000

- When omitting

The set value in the default system configuration file (factory setting: 1024) applied.



- 4) Upper limit of the variable-sized memory block (max_memsize)
 - Description

Define the upper limit of an acquirable memory block size in bytes.

- Definition format

Numeric value

- Definition range

From 1 to 0xBFFFFF4

- When omitting

The set value in the default system configuration file (factory setting: 36) applied.

Note

Refer to "9.3.1 Size of Variable-sized memory block" for the size of the variable-sized memory blocks.

- 5) Section name assigned to the memory pool area (mpl_section)
 - Description

Define the section name to be assigned to the variable-sized memory pool area.

The cfg600px generates the variable-sized memory pool area with the size specified by *heap_size* to the section specified by *mpl_section*. The section attribute is "DATA", and the alignment number is 4.

When linking, be sure to locate this section in the RAM area. Note, this section must not be located to address 0.

- Definition format Symbol
- Definition range

_

- When omitting

The set value in the default system configuration file (factory setting: "BRI HEAP") applied.

20.19 Cyclic Handler Information (cyclic_hand[])

Here, each cyclic handler is defined.

Format

Parentheses < >show the user input part.

1) ID number

Description

Define the cyclic handler ID number.

- Definition format Numeric value
- Definition range From 1 to 255
- When omitting

The cfg600px assigns the ID number automatically.

- 2) ID name (name)
 - Description

Define the ID name. The specified ID name is output to the system information header file (kernel_id.h) in the form of the following.

```
#define <ID name> <ID number>
```

- Definition format Symbol

- Definition range

-

 When omitting Cannot be omitted.

- 3) Cyclic handler entry address (entry_address)
 - Description

Define the starting function of the cyclic handler.

- Definition format Symbol
- Definition range
- When omitting Cannot be omitted.
- 4) Activation cycle (interval_counter)



- Description

Define the activation cycle in millisecond.

- Definition format

Numeric value

- Definition range

From 1 to (0x7FFFFFFF - system.tic_nume) / system.tic_deno

When omitting

The set value in the default system configuration file (factory setting: 1) applied.

5) Initial state (start)

- Description

Define the initial state of the cyclic handler.

- Definition format

Symbol

- Definition range

Select either of the following:

OFF: Non operational stat (The TA_STA attribute is not specified.)

ON: Operational state (The TA STA attribute is specified.)

- When omitting

The set value in the default system configuration file (factory setting: "OFF") applied.

6) Activation phase (phs_counter)

- Description

Define the activation phase in millisecond

- Definition format

Numeric value

- Definition range

From 0 to interval_counter

- When omitting

The set value in the default system configuration file (factory setting: 0) applied.

7) TA_PHS attribute (phsatr)

- Description

Define the attribute concerning the activation phase.

- Definition format

Symbol

- Definition range

Select either of the following:

OFF: Not preserve the activation phase. (The TA_PHS attribute is not specified.)

ON: Preserve the activation phase. (The TA_PHS attribute is specified.)

- When omitting

The set value in the default system configuration file (factory setting: "OFF") applied.

8) Extended information (exinf)

- Description

Define the extended information of the cyclic handler.

- Definition format

Numeric value

- Definition range

From 0 to 0xFFFFFFF

- When omitting
 - The set value in the default system configuration file (factory setting: 0) applied.

The extended information is passed to the cyclic handler.

20.20 Alarm Handler Information (alarm_handl[])

Here, each alarm handler is defined.

Format

Parentheses < >show the user input part.

1) ID number

- Description

Define the alarm handler ID number.

- Definition format

Numeric value

- Definition range From 1 to 255

- When omitting

The cfg600px assigns the ID number automatically.

2) ID name (name)

- Description

Define the ID name. The specified ID name is output to the system information header file (kernel_id.h) in the form of the following.

```
#define <ID name> <ID number>
```

- Definition format

Symbol

- Definition range

-

- When omitting Cannot be omitted.

- 3) Alarm handler entry address (entry_address)
 - Description

Define the starting function of the alarm handler.

- Definition format Symbol

- Definition range

-

- When omitting

Cannot be omitted.

4) Extended information (exinf)

- Description

Define the extended information of the alarm handler.

- Definition format

Numeric value

- Definition range

From 0 to 0xFFFFFFF

- When omitting

The set value in the default system configuration file (factory setting: 0) applied.

The extended information is passed to the alarm handler.

20.21 Relocatable Vector Information (interrupt_vector[])

Here, each interrupt handler for relocatable vector of the RX MCU is defined.

If any interrupt occurs whose vector number is not defined here, the system goes down.

Note, the cfg600px does not generate code to initialize the interrupt control registers, the causes of interrupts, etc. for the interrupts defined here. These initialization need to be implemented in the application.

Note Since the vector number from 1 to 8 are reserved by the RI600PX, do not define these vectors. And do not define the vectors which are reserved by the MCU specification.

Format

Parentheses < >show the user input part.

- 1) Vector number
 - Description
 Define the vector number.
 - Definition format Numeric value
 - Definition range From 0 to 255
 - When omitting Cannot be omitted.
- 2) Interrupt handler entry address (entry_addreess)
 - Description
 Define the starting function of the interrupt handler.
 - Definition format Symbol
 - Definition range

-

- When omitting Cannot be omitted.
- 3) Kernel interrupt specification (os_int)
 - Description

Interrupts whose interrupt priority level is lower than or equal to the Kernel interrupt mask level (system_IPL) must be defined as the kernel interrupt, and the other interrupts must be defined as the non-kernel interrupt. Note, when the Kernel interrupt mask level (system_IPL) is 15, all interrupts for relocatable vector must be defined as the kernel interrupt.

- Definition format Symbol
- Definition range Select either of the following:

YES: Kernel interrupt
NO: Non-kernel interrupt



- When omitting Cannot be omitted.
- 4) Switch passed to pragma directive (pragma_switch)
 - Description

The cfg600px outputs "#pragma interrupt" directive to handle the function specified by *entry_address* as a interrupt function to the system information header file kernel_id.h.

The switches passed to this pragma directive should be specified for pragma switch.

- Definition format Symbol

- Definition range

The following can be specified. To specify multiple choices, separate each with a comma. However, "ACC" and "NOACC" cannot be specified at the same time.

E: The "enable" switch that permits a multiple interrupt is passed.

F: The "fint" switch that specifies a fast interrupt is passed. Note, a fast interrupt must be handled

as non-kernel interrupt (os_int = NO).

S: The "save" switch that limits the number of registers used in the interrupt handler is passed.

ACC: The "acc" switch that guarantees the ACC register in the interrupt handler is passed.

NOACC: The "no_acc" switch that does not guarantee the ACC register in the interrupt handler is

passed

 When omitting No switches are passed.

Note 1 Refer to Table 20-9 for the guarantee of the ACC register.

Table 20-9 Guarantee of the ACC Register

Setting of pragma_switch	"-save_acc" compiler option		
	Not specified	Specified	
Neither "ACC" nor "NOACC" is not specified.	Neither "acc" nor "no_acc" switch is not passed. The ACC register is not guaranteed.	Neither "acc" nor "no_acc" switch is not passed. The ACC register is guaranteed.	
"ACC" is specified.	The "acc" switch is passed. The ACC register is guaranteed.		
"NOACC" is specified.	The "no_acc" switch is passed. The ACC register is not guaranteed.		

Note 2 When either "CMT0", "CMT1", "CMT2" or "CMT3" is defined as Selection of timer channel for base clock (timer), it is treated that "interrupt_vector[]" is implicitly defined by the following specification.

- Vector number
 - CMT0:28
 - CMT1:29
 - CMT2:30
 - CMT3:31
- entry_address: The entry address of the base clock interrupt processing routine in the RI600PX
- os_int: YES



- pragma_switch : E,ACC

20.22 Fixed Vector/Exception Vector Information (interrupt_fvector[])

Here, fixed vector table of the RXv1 architecture (address from 0xFFFFFF80 to 0xFFFFFFF) / exception vector table of RXv2 architecture is defined.

Not only interrupt handler address but also the endian select register, etc., are included in fixed vector table/exception vector table.

All interrupt in fixed vector/exception vector is non-kernel interrupt.

In the RI600PX, the vector number is allocated according to the vector address as shown in Table 20-10. The Table 20-10 also shows the setting of the vector to which the definition is omitted.

Note, the content of fixed vector table/exception vector table is different in each MCU. For details, refer to the hardware manual of the MCU used.

Note, the cfg600px does not generate code to initialize the interrupt control registers, the causes of interrupts, etc. for the interrupts defined here. These initialization need to be implemented in the application.

Table 20-10 Fixed Vector Table/Exception Vector table

Vector address ^a	Vector number	Example of factor (different in each MCU)	When omitting	
0xFFFFFF80	0	Endian select register	The following are set according to "- endian" compiler option. - "-endian=little" 0xFFFFFFF - "-endian=big" 0xFFFFFFF8	
0xFFFFFF84	1	(Reserved area)	GALITITI O	
0xFFFFF88	2	Option function select register 1		
0xFFFFF8C	3	Option function select register 0		
0xFFFFFF90	4	(Reserved area)		
0xFFFFF94	5	(Reserved area)		
0xFFFFF98	6	(Reserved area)		
0xFFFFF9C	7	ROM code protection (flash memory)		
0xFFFFFA0	8		0xFFFFFFF	
0xFFFFFA4	9	ID code protection on connection of the		
0xFFFFFA8	10	on-chip debugger (flash memory)		
0xFFFFFAC	11			
0xFFFFFB0	12	(Reserved area)		
0xFFFFFB4	13	(Reserved area)		
0xFFFFFB8	14	(Reserved area)		
0xFFFFFBC	15	(Reserved area)		

Vector address ^a	Vector number	Example of factor (different in each MCU)	When omitting
0xFFFFFC0	16	(Reserved area)	
0xFFFFFC4	17	(Reserved area)	
0xFFFFFC8	18	(Reserved area)	System down
0xFFFFFCC	19	(Reserved area)	
0xFFFFFD0	20	Privileged instruction exception	
0xFFFFFD4	21	Access exception	Access exception handler b
0xFFFFFD8	22	(Reserved area)	
0xFFFFFDC	23	Undefined instruction exception	
0xFFFFFE0	24	(Reserved area)	
0xFFFFFE4	25	Floating-point exception	
0xFFFFFE8	26	(Reserved area)	
0xFFFFFEC	27	(Reserved area)	
0xFFFFFF0	28	(Reserved area)	
0xFFFFFF4	29	(Reserved area)	
0xFFFFFF8	30	Non-maskable interrupt	
0xFFFFFFC	31	Reset	PowerON_Reset_PC()

- a. The vector address in Table 20-10 is the address of fixed vector table in RXv1 architecture. The address of exception vector table in RXv2 architecture is decided by EXTB register. The initial value of EXTB register at the time of reset is same as fixed vector table in RXv1 architecture. Refer to "FIX_INTERRUPT_VECTOR section" in section 2.6.4.
- b. Do not define a handler to the vector-21. If defined, the access exception handler never be initiated.

Format

Parentheses < >show the user input part.

```
interrupt_fvector[ <1. Vector number> ] {
   entry_address = <2. Interrupt handler entry address (entry_addreess)>;
   pragma_switch = <3. Switch passed to pragma directive (pragma_switch)>;
};
```

- 1) Vector number
 - Description
 Define the vector number.
 - Definition format Numeric value
 - Definition range From 0 to 31



 When omitting Cannot be omitted.

2) Interrupt handler entry address (entry_addreess)

- Description

Define the starting function of the interrupt handler or the set value to fixed vector/exception vector.

- Definition format

Symbol or numeric value

- Definition range

From 0 to 0xFFFFFFF when a numeric value is specified.

- When omitting

Cannot be omitted.

3) Switch passed to pragma directive (pragma_switch)

- Description

The cfg600px outputs "#pragma interrupt" directive to handle the function specified by *entry_address* as a interrupt function to the system information header file kernel_id.h.

The switches passed to this pragma directive should be specified for pragma_switch.

- Definition format

Symbol

- Definition range

The following can be specified. To specify multiple choices, separate each with a comma. However, "ACC" and "NOACC" cannot be specified at the same time.

S: The "save" switch that limits the number of registers used in the interrupt handler is passed.

ACC: The "acc" switch that guarantees the ACC register in the interrupt handler is passed.

NOACC: The "no_acc" switch that does not guarantee the ACC register in the interrupt handler is

passed

- When omitting

No switches are passed.

Note

Refer to Table 20-9 for the guarantee of the ACC register.

20.23 RAM Capacity Estimation

Memory areas used and managed by the RI600PX are broadly classified into four types of sections.

- BRI_RAM section: The RI600PX's management data, data queue area created by the system configuration file, message buffer area created by the system configuration file without specifying section
- RRI RAM section: The RI600PX's management data (when dynamic creation function is used)
- BURI_HEAP section: Fixed-sized memory pool area and variable-sized memory pool area created by the system configuration file without specifying section
- SURI_STACK section: User stack area of tasks created by the system configuration file without specifying section
- SI section: System stack area

20.23.1 BRI_RAM and RRI_RAM section

The RI600PX's management data is located in the BRI_RAM and RRI_RAM section.

The Table 20-11 shows the size calculation method for the BRI_RAM and RRI_RAM section (unit: bytes). In addition,

actual size may become larger than the value computed by Table 20-11 for boundary adjustment.

Table 20-11 BRI RAM and RRI RAM Section Size Calculation Method

Object Name	Section	Size Calculation Method (in bytes)
System control block	BRI_RAM	28 + 4 × down((TMAX_TPRI - 1) / 32 + 1) + TMAX_TPRI + VTMAX_SEM + 2 × VTMAX_DTQ + VTMAX_FLG + VTMAX_MBX + VTMAX_MTX + 2 × VTMAX_MBF + VTMAX_MPF + VTMAX_MPL + 57 × VTMAX_DOMAIN
	RRI_RAM ^a	4 + VTMAX_SEM + 2 × VTMAX_DTQ + VTMAX_FLG + VTMAX_MBX + VTMAX_MTX + 2 × VTMAX_MBF + VTMAX_MPF + VTMAX_MPL
Task control block	BRI_RAM	28 × VTMAX_TSK
	RRI_RAM ^b	24 × VTMAX_TSK
Semaphore control block ^c	BRI_RAM	4 × VTMAX_SEM + down (VTMAX_SEM / 8 + 1)
	RRI_RAM ^d	4 × VTMAX_SEM
Eventflag control block ^e	BRI_RAM	8 × VTMAX_FLG + 2 × down (VTMAX_FLG / 8 + 1)
	RRI_RAM ^f	4 × VTMAX_FLG
Data queue control block ^g	BRI_RAM	6 × VTMAX_DTQ+ down (VTMAX_DTQ / 8 + 1) + DTQ_ALLSIZE
	RRI_RAM ^h	8 × VTMAX_DTQ
Mailbox control block ⁱ	BRI_RAM	8 × VTMAX_MBX + 2 × down (VTMAX_MBX / 8 + 1)
	RRI_RAM ^j	VTMAX_MBX
Mutex control block ^k	BRI_RAM	VTMAX_MTX + down (VTMAX_MTX / 8 + 1)
	RRI_RAM ^I	VTMAX_MTX
Message buffer control block ^m	BRI_RAM	16 × VTMAX_MBF + MBF_ALLSIZE
	RRI_RAM ⁿ	8 × VTMAX_MBF
Fixed-sized memory pool control block ^o	BRI_RAM	8 × VTMAX_MPF + down (VTMAX_MPF / 8 + 1) + Σ (memorypool[].num_block / 8 + 1)
	RRI_RAM ^p	12 × VTMAX_MPF

Object Name	Section	Size Calculation Method (in bytes)
Variable-sized memory pool control block ^q	BRI_RAM	36 × VTMAX_MPL
	RRI_RAM ^r	20 × VTMAX_MPL
Cyclic handler control block ^s	BRI_RAM	8 × VTMAX_CYH
	RRI_RAM ^t	20 × VTMAX_CYH
Alarm handler control block ^u	BRI_RAM	8 × VTMAX_ALH
	RRI_RAM ^v	8 × VTMAX_ALH

CHAPTER 20 SYSTEM CONFIGURATION FILE

- a. When all Maximum task ID (max_task), Maximum semaphore ID (max_sem), Maximum eventflag ID (max_flag), Maximum data queue ID (max_dtq), Maximum mailbox ID (max_mbx), Maximum mutex ID (max_mtx), Maximum message buffer ID (max_mbf), Maximum fixed-sized memory pool ID (max_mpf) and Maximum variable-sized memory pool ID (max_mpl) are 0 or undefined, the size of this area is 4 bytes.
- b. This area is generated only when Maximum task ID (max task) is defined.
- c. This area is not generated when VTMAX_SEM is 0.
- d. This area is generated only when Maximum semaphore ID (max sem) is defined.
- e. This area is not generated when VTMAX_FLG is 0.
- f. This area is generated only when Maximum eventflag ID (max flag) is defined.
- g. This area is not generated when VTMAX_DTQ is 0.
- h. This area is generated only when Maximum data queue ID (max_dtq) is defined.
- i. This area is not generated when VTMAX_MBX is 0.
- j. This area is generated only when Maximum mailbox ID (max_mbx) is defined.
- k. This area is not generated when VTMAX_MTX is 0.
- I. This area is generated only when Maximum mutex ID (max_mtx) is defined.
- m. This area is not generated when $VTMAX_MBF$ is 0.
- n. This area is generated only when Maximum message buffer ID (max_mbf) is defined.
- o. This area is not generated when VTMAX_MPF is 0.
- p. This area is generated only when Maximum fixed-sized memory pool ID (max_mpf) is defined.
- q. This area is not generated when VTMAX_MPL is 0.
- r. This area is generated only when Maximum variable-sized memory pool ID (max_mpl) is defined.
- s. This area is not generated when VTMAX_CYH is 0.
- t. This area is generated only when Maximum cyclic handler ID (max_cyh) is defined.
- u. This area is not generated when VTMAX_ALH is 0.
- v. This area is generated only when Maximum alarm handler ID (max_alh) is defined.



Note Each keyword in the size calculation methods has the following meaning.

TMAX TPRI: The TMAX TPRI represents maximum task priority.

The cfg600px outputs the macro *TMAX_TPRI* which defines the value set as Maximum task priority (priority) in System Information (system) to the system information header file

kernel_id.h.

VTMAX_TSK: The VTMAX_TSK represents the maximum task ID.

The cfg600px outputs the macro of $VTMAX_TSK$ to the system information header file

kernel_id.h. For details, refer to "Maximum task ID (max_task)".

VTMAX_SEM: The VTMAX_SEM represents the maximum semaphore ID.

The cfg600px outputs the macro of VTMAX_SEM to the system information header file

kernel id.h. For details, refer to "Maximum semaphore ID (max sem)".

VTMAX_FLG: The VTMAX_FLG represents the maximum eventflag ID.

The cfg600px outputs the macro of VTMAX_FLG to the system information header file

kernel_id.h. For details, refer to "Maximum eventflag ID (max_flag)".

VTMAX_DTQ: The VTMAX_DTQ represents the maximum data queue ID.

The cfg600px outputs the macro of VTMAX DTQ to the system information header file

kernel id.h. For details, refer to "Maximum data queue ID (max dtg)".

DTQ_ALLSIZE: Total of size of data queue area created in the system configuration file. Concretely, it is

calculated by the following expressions.

Σdataqueue[].buffer size * 4

Note, DTQ_ALLSIZE is 4 when this calculation result is 0.

VTMAX_MBX: The VTMAX_MBX represents the maximum mailbox ID.

The cfg600px outputs the macro of VTMAX_MBX to the system information header file

kernel_id.h. For details, refer to "Maximum mailbox ID (max_mbx)".

VTMAX_MTX: The VTMAX_MTX represents the maximum mutex ID.

The cfg600px outputs the macro of $VTMAX_MTX$ to the system information header file

kernel_id.h. For details, refer to "Maximum mutex ID (max_mtx)".

VTMAX_MBF: The *VTMAX_MBF* represents the maximum message buffer ID.

The cfg600px outputs the macro of VTMAX_MBF to the system information header file

kernel_id.h. For details, refer to "Maximum message buffer ID (max_mbf)".

MBF_ALLSIZE: Total of size of message buffer area created in the system configuration file without

specifying "mbf_section". Concretely, it is calculated by the following expressions.

 Σ message_buffer[].mbf_size * 4

VTMAX_MPF: The VTMAX_MPF represents the maximum fixed-sized memory pool ID.

The cfg600px outputs the macro of $VTMAX_MPF$ to the system information header file

kernel_id.h. For details, refer to "Maximum fixed-sized memory pool ID (max_mpf)".

VTMAX_MPL: The VTMAX_MPL represents the maximum variable-sized memory pool ID.

The cfg600px outputs the macro of VTMAX_MPL to the system information header file

 $kernel_id.h.\ For\ details,\ refer\ to\ "Maximum\ variable-sized\ memory\ pool\ ID\ (max_mpl)".$

VTMAX_CYH: The VTMAX_CYH represents the maximum cyclic handler ID.

The cfg600px outputs the macro of $VTMAX_CYH$ to the system information header file

kernel_id.h. For details, refer to "Maximum cyclic handler ID (max_cyh)".

VTMAX_ALH: The VTMAX_ALH represents the maximum alarm handler ID.

The cfg600px outputs the macro of VTMAX ALH to the system information header file

kernel id.h. For details, refer to "Maximum alarm handler ID (max alh)".

VTMAX_DOMAIN: The VTMAX_DOMAIN represents the maximum domain ID.

The cfg600px outputs the macro of VTMAX_DOMAIN to the system information header

file kernel id.h. For details, refer to "Maximum domain ID (max domain)".



20.23.2 BURI HEAP section

The fixed-sized memory pool area and variable-sized memory pool area are located in the BURI_HEAP section. Note, when a fixed-sized memory pool and variable-sized memory pool are defined, the area can be located into the user-specific section.

The size of the BURI_HEAP section is calculated by the total of following. In addition, when user specific data is generated in the BURI_HEAP section, the size should be added.

Total size of fixed-sized memory pool area
 This is calculated about the definition of Fixed-sized Memory Pool Information (memorypool[]) that omits to specify "section" by the following expressions.

 Σ (memorypool[].siz block * memorypool[].num block)

- Total size of variable-sized memory pool area
This is calculated about the definition of Variable-sized Memory Pool Information (variable_memorypool[]) that omits
to specify "mpl section" by the following expressions.

 Σ variable_memorypool[].heap_size

20.23.3 SURI_STACK section

The user stack area is located in the SURI_STACK section. Note, when a task is defined, the user stack area can be located into the user-specific section.

The size of the SURI_STACK section is calculated about the definition of Task Information (task[]) that omits to specify "stack_section" by the following expressions. In addition, when user specific data is generated in the SURI_STACK section, the size should be added.

Σtask[].stack size

Note For estimation of stack size, refer to "APPENDIX D STACK SIZE ESTIMATION".

20.23.4 SI section

The system stack area is located in the SI section.

The system stack size is the same as a set value for System stack size (stack size) in System Information (system).

Note For estimation of stack size, refer to "APPENDIX D STACK SIZE ESTIMATION".



20.24 Description Examples

The following describes an example for coding the system configuration file.

Note The RI600PX provides sample source files for the system configuration file.

```
// System Definition
system{
  stack_size = 1024;
  priority = 10;
   system IPL = 14;
   message pri = 1;
   tic deno = 1;
   tic_nume = 1;
   context = FPSW, ACC;
};
// System Clock Definition -----
clock{
    timer = CMT0;
template = rx630.tpl;
   timer
    timer_clock = 25MHz;
};
// Number of object -----
   max_task = 10;
   max_sem
              = 1;
// max flag = ;
              = 1;
max_dtq = 1
// max_mbx = ;
// max_mtx
// max mbf
              = ;
// max mpf = ;
max_mpl = 1;
// max_cyh = ;
// max alh = ;
   max domain = 3;
};
// Trusted domain
domain[1] {
   trust = YES;
};
// Memory Object Definition : Master domain data
memory object[1]{
   start_address = BU_MASTERDOM;
   end_address = RU_MASTERDOM_2;
acptn1 = 0x0001;
acptn2 = 0x0001;
acptn3 = 0;
                = 0;
   acptn3
};
// Memory Object Definition : App-domain A data
memory_object[2]{
  start address = BU DOM A;
   end_address = RU_DOM_A 2;
   acptn1 = 0x0002;
acptn2 = 0x0002;
acptn3 = 0;
};
```

```
// Memory Object Definition : App-domain B data
memory object[3]{
    start address = BU DOM B;
    end_address = RU_DOM_B_2;
acptn1 = 0x0004;
acptn2 = 0x0004;
    acptn2
    acptn3
                  = 0;
};
// Memory Object Definition : Shared data
memory object[4]{
   start address = BURI HEAP;
    end address = RU SH 2;
    acptn1 = TACP_SHARED;
acptn2 = TACP_SHARED;
acptn3 = 0;
};
// Memory Object Definition : Master domain code and const
memory_object[5]{
    start_address = PU_MASTERDOM;
    end_address = DU_MASTERDOM_2;
acptn1 = 0x0001;
acptn2 = 0;
    acptn3
                   = 0x0001;
};
// Memory Object Definition : App-domain A code and const
memory object[6]{
    start_address = PU_DOM_A;
    end_address = DU_DOM_A_2;
    acptn1 = 0 \times 0002;
acptn2 = 0;
    acptn2
                  = 0 \times 0002;
    acptn3
} ;
// Memory Object Definition : App-domain B code and const
memory object[7]{
    start address = PU DOM B;
    end address = DU DOM B 2;
    acptn1 = 0x0004;
    acptn2
                  = 0;
    acptn3
                  = 0x0004;
};
// Memory Object Definition : Shared code and const
memory_object[8]{
    start_address = PU_SH;
    end_address = DU_SH_2;
acptn1 = TACP_SHARED;
acptn2 = 0;
    acptn3 = TACP_SHARED;
};
```

```
// Task Definition ------
task[]{
               = ID MASTERDOMTASK;
   name
   entry address = MasterDom Task();
   initial_start = ON;
   stack_size = 256;
priority = 1;
// stack section = SURI STACK;
exinf = 1;

// texrtn = ;

domain_num = 1;
};
// Semaphore Definition -----
// semaphore[]{
name = ID_SEM1;
// wait_queue = TA_TFIFO;
// max_count = 1;
// initial_count
// };
// Eventflag Definition ------
// flag[]{
//
  initial_pattern = 0;
wait_queue = TA_TFIFO;
wait_multi = TA_WSGL;
clear_attributo = NO
    name
             = ID FLG1;
//
//
//
//
      clear attribute = NO;
// };
// Data Queue Definition -----
// dataqueue[]{
   name
//
                 = ID_DTQ1;
// buffer_size = 4;
// wait_queue = TA_TFIFO;
// };
// Mailbox Definition -----
// mailbox[]{
     // name
//
// wart_queue
// message_queue = TA_MFIFO;
// max_pri = 1;
// };
// Mutex definition -----
// mutex[]{
  name
     //
//
// };
// Message Buffer Definition -----
// message_buffer[]{
// };
```

```
// Fixed-sized Memory Pool Definition -----
// memorypool[]{
   name
                   = ID MPF1;
//
     //
//
//
//
// };
// Variable-sized Memory Pool Definition -----
// variable memorypool[]{
// name = ID_MPL1;
// mpl_section = BURI_HEAP;
// heap_size = 1024;
// max_memsize = 36;
// };
// Cyclic Handler Definition -----
cyclic hand[] {
                = ID CYC1;
   name
   entry_address = cyh1();
   interval_counter = 10;
   start = ON;
phsatr = OFF
                = OFF;
   phs_counter = 10;
   exinf
};
// Alarm Handler Definition -----
alarm hand[] {
                = ID ALM1;
   name
   entry_address = alh1();
                = 1;
   exinf
};
// Relocatable Vector Definition -----
// interrupt vector[64]{
// os int = YES;
// entry_address = inh64();
// pragma_switch = E;
// };
// Fixed Vector Definition -----
// interrupt_fvector[0]{// MDES register (address : 0xFFFFFF80)
//
      entry_address = AUTO_ENDIAN;
// };
// interrupt_fvector[1]{// Reserved (address : 0xFFFFFF84)
//
      entry_address = 0xFFFFFFF;
// };
// interrupt fvector[2]{// OFS1 register (address : 0xFFFFFF88)
      entry_address = 0xFFFFFFF;
// };
// interrupt_fvector[3]{// OFSO register (address : 0xFFFFFF8C)
//
   entry_address = 0xFFFFFFF;
// };
// interrupt fvector[4]{// Reserved (address : 0xFFFFFF90)
      entry_address = 0xFFFFFFF;
// };
```

```
// interrupt fvector[5]{// Reserved (address : 0xFFFFFF96)
       entry_address = 0xFFFFFFF;
//
// };
// interrupt fvector[6]{// Reserved (address : 0xFFFFFF98)
      entry_address = 0xFFFFFFF;
//
// };
// interrupt_fvector[7]{// ROM code protect (address : 0xFFFFFF9C)
// entry_address = 0xffffffff;
// interrupt fvector[8]{// ID coce protect (address : 0xFFFFFFA0)
// entry_address = 0xFFFFFFF;
// };
// interrupt fvector[9]{// ID coce protect (address : 0xFFFFFFA4)
// entry_address = 0xFFFFFFF;
// };
// interrupt_fvector[10]{// ID coce protect (address : 0xFFFFFFA8)
//
    entry_address = 0xFFFFFFF;
// };
// interrupt_fvector[11]{// ID coce protect (address : 0xFFFFFFAC)
     entry address = 0xFFFFFFF;
// };
// interrupt fvector[12]{// Reserved (address : 0xFFFFFFA0)
//
     entry_address = 0xFFFFFFF;
// };
// interrupt_fvector[13]{// Reserved (address : 0xFFFFFFA4)
//
     entry_address = 0xFFFFFFF;
// };
// interrupt fvector[14]{// Reserved (address : 0xFFFFFA8)
      entry address = 0xFFFFFFF;
// };
// interrupt fvector[15]{// Reserved (address : 0xFFFFFFAC)
       entry address = 0xFFFFFFF;
// };
// interrupt fvector[30]{// NMI (address : 0xFFFFFFF8)
    entry_address = NMI_handler();
pragma_switch = ;
//
//
// };
// interrupt_fvector[31]{// Reset (address : 0xFFFFFFC)
// entry address = PowerON Reset PC();
```

CHAPTER 21 CONFIGURATOR cfg600px

This chapter explains configurator cfg600px.

21.1 Outline

To build systems (load module) that use functions provided by the RI600PX, the information storing data to be provided for the RI600PX is required.

Since information files are basically enumerations of data, it is possible to describe them with various editors.

Information files, however, do not excel in descriptiveness and readability; therefore substantial time and effort are required when they are described.

To solve this problem, the RI600PX provides a utility tool (configurator "cfg600px") that converts a system configuration file which excels in descriptiveness and readability into information files.

The cfg600px reads the system configuration file as a input file, and then outputs information files.

The information files output from the cfg600px are explained below.

- System information header file (kernel_id.h)
 An information file that contains the correspondence between object names (task names, semaphore names, or the like) described in the system configuration file and IDs.
- Service call definition file (kernel_sysint.h)
 The declaration for issuing service calls by using INT instruction is described in this file. This file is included by kernel.h.
- ROM definition file (kernel_rom.h), RAM definition file (kernel_ram.h)
 These files contain the RI600PX management data. These files must be included only by the boot processing file. For details, refer to "17.2 Boot Processing File (User-Own Coding Module)".
- System definition file (ri600.inc)
 The system definition file is included by the table file (ritable.src) which is generated by the mktitbl.
- Vector table template file (vector.tpl)
 The vector table template file is input to the mkritblpx.
- CMT timer definition file (ri_cmt.h)
 When either of CMT0, CMT1, CMT or CMT3 is specified for Selection of timer channel for base clock (timer) for in
 Base Clock Interrupt Information (clock), the Template file (template) is retrieved from the folder indicated by the environment variable "LIB600", and the retrieved file is output after it is renamed to "ri_cmt.h". The CMT timer definition
 file is used for the base clock timer initialization routine. For details, refer to "10.9 Base Clock Timer Initialization
 Routine (RI init cmt knl())".

21.2 Start cfg600px

21.2.1 Start cfg600px from command line

ılt is necessary to set the environment variable "LIB600" to "<ri_root>\lib600" beforehand.

The following is how to activate the cfg600px from the command line.

Note that, in the examples below, "C>" indicates the command prompt, " Δ " indicates pressing of the space key, and "<Enter>" indicates pressing of the enter key.

The options enclosed in "[]" can be omitted.

C> cfg600px.exe Δ [-U] Δ [-V] Δ file <Enter>

The output files are generated to the current folder.

The details of each option are explained below:

- -l

When an undefined interrupt occurs, the system down is caused. When -U option is specified, the vector number will be transferred to the system down routine (refer to "CHAPTER 15 SYSTEM DOWN"). This is useful for debugging. However, the kernel code size increases by about 1.5 kB.

- -\

Show a description of the command option and details of its version.

- -V

Show the creation status of files generated by the cfg600px.

- file

Specifies the system configuration file name to be input. If the filename extension is omitted, the extension ".cfg" is assumed.

Note

<ri_root> indicates the installation folder of RI600PX.

The default folder is "C:\Program Files\Renesas Electronics\CubeSuite+\RI600PX".

21.2.2 Start cfg600px from CubeSuite+

This is started when CubeSuite+ performs a build, in accordance with the setting on the Property panel, on the [System Configuration File Related Information] tab.

CHAPTER 22 TABLE GENARATION UTILITY mkritblpx

This chapter explains the table generation utility mkritblpx.

22.1 Outline

The utility mkritblpx is a command line tool that after collecting service call information used in the application, generates service call tables and interrupt vector tables.

When compiling applications, the service call information files (.mrc) that contains the service call information to be used are generated. The mkribl reads the service call information files, and generates the service call table to be linked only the service calls used in the system.

Furthermore, the mkritblpx generates an interrupt vector table based on the vector table template files generated by the cfg600px and the service call information files.

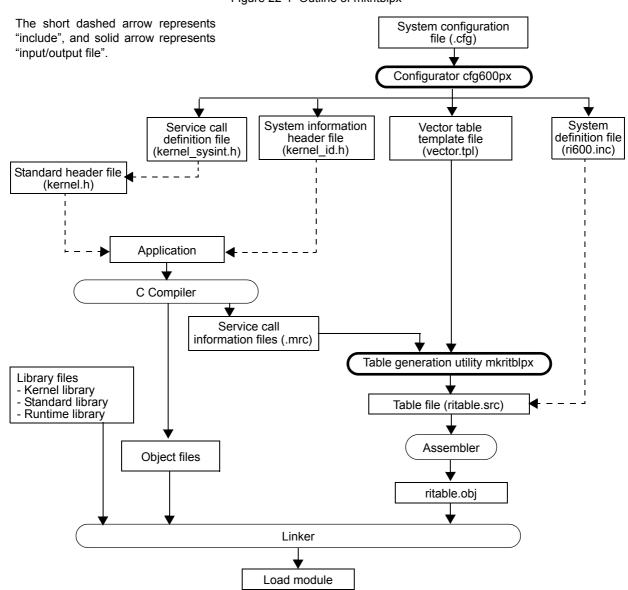


Figure 22-1 Outline of mkritblpx

22.2 Start mkritblpx

22.2.1 Start mkritblpx from command line

It is necessary to set the environment variable "LIB600" to "<ri_root>\lib600" beforehand.

The following is how to activate the mkritblpx from the command line.

Note that, in the examples below, "C>" indicates the command prompt, " Δ " indicates pressing of the space key, and " Δ " indicates pressing of the enter key.

The options enclosed in "[]" can be omitted.

C> mkritblpx.exe Δ [path] <Enter>

The output files are generated to the current folder.

The details of each option are explained below:

path

Specifies the service call information file or the path to the folder where the service call information files are retrieved. Note, when a folder path is specified, the sub folder is not retrieved.

The mkritblpx makes the current folder a retrieval path regardless of this specification.

Note <ri root> indicates the installation folder of RI600PX.

The default folder is "C:\Program Files\Renesas Electronics\CubeSuite+\RI600PX".

22.2.2 Start mkritblpx from CubeSuite+

This is started when CubeSuite+ performs a build, in accordance with the setting on the Property panel, on the [System Configuration File Related Information] tab.

22.3 Notes

Refer to "2.6.1 Service call information files and "-ri600_preinit_mrc" compiler option".



APPENDIX A WINDOW REFERENCE

This appendix explains the window/panels that are used when the activation option for the configurator cfg600px and the table generation utility mkritblpx is specified from the integrated development environment CubeSuite+.

A.1 Description

The following shows the list of window/panels.

Table A-1 List of Window/Panels

Window/Panel Name	Function Description	
Main window	This is the first window to be open when CubeSuite+ is launched.	
Project Tree panel	This panel is used to display the project components in tree view.	
Property panel	This panel is used to display the detailed information on the Realtime OS node, system configuration file, or the like that is selected on the Project Tree panel and change the settings of the information.	

Main window

Outline

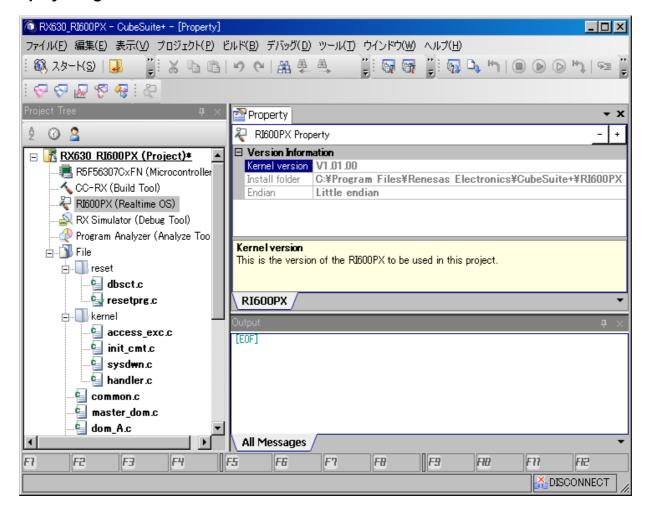
This is the first window to be open when CubeSuite+ is launched.

This window is used to control the user program execution and open panels for the build process.

This window can be opened as follows:

- Select Windows [start] -> [All programs] -> [Renesas Electronics CubeSuite+] -> [CubeSuite+]

Display image



Explanation of each area

1) Menu bar

Displays the menus relate to realtime OS.

Contents of each menu can be customized in the User Setting dialog box.

- [View]

Realtime OS		The [View] menu shows the cascading menu to start the tools of realtime OS.	
	Resource Information	Opens the Realtime OS Resource Information panel. Note that this menu is disabled when the debug tool is not connected.	

2) Toolbar

Displays the buttons relate to realtime OS.

Buttons on the toolbar can be customized in the User Setting dialog box. You can also create a new toolbar in the same dialog box.

- Realtime OS toolbar

2	Opens the Realtime OS Resource Information panel. Note that this button is disabled when the debug tool is not connected.
	Note that this battorn's disabled when the debug toon's not connected.

3) Panel display area

The following panels are displayed in this area.

- Project Tree panel
- Property panel
- Output panel

See the each panel section for details of the contents of the display.

Note See "CubeSuite+ Integrated Development Environment User's Manual: RX Build" for details about the Output panel.



Project Tree panel

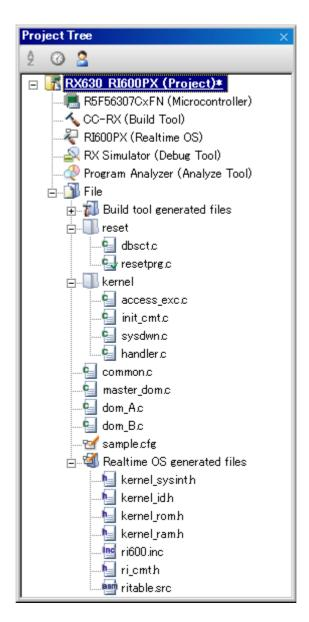
Outline

This panel is used to display the project components such as Realtime OS node, system configuration file, etc. in tree view.

This panel can be opened as follows:

- From the [View] menu, select [Project Tree].

Display image



Explanation of each area

1) Project tree area

Project components are displayed in tree view with the following given node.

Node	Description	
RI600PX (Realtime OS) (referred to as "Realtime OS node")	Realtime OS to be used.	
xxx.cfg	System configuration file.	
	The following information files appear directly below the node created when a system configuration file is added.	
	 System information header file (kernel_id.h) 	
	- Service call definition file (kernel_sysint.h	
	- ROM definition file (kernel_rom.h)	
Realtime OS generated files	- RAM definition file (kernel_ram.h)	
(referred to as "Realtime OS generated files	- System definition file (ri600.inc)	
node")	 vector table template file (vector.tpl) 	
	- CMT timer definition file (ri_cmt.h)	
	This node and files displayed under this node cannot be deleted directly. This node and files displayed under this node will no longer appear if you remove the system configuration file from the project.	

Context menu

 ${\bf 1}$) When the Realtime OS node or Realtime OS generated files node is selected

Property	Displays the selected node's property on the Property panel.
----------	--

2) When the system configuration file or an information file is selected

Assemble	Assembles the selected assembler source file. Note that this menu is only displayed when a system information table file or an entry file is selected. Note that this menu is disabled when the build tool is in operation.	
Open	Opens the selected file with the application corresponds to the file extension. Note that this menu is disabled when multiple files are selected.	
Open with Internal Editor	Opens the selected file with the Editor panel. Note that this menu is disabled when multiple files are selected.	
Open with Selected Application	Opens the Open with Program dialog box to open the selected file with the designated application. Note that this menu is disabled when multiple files are selected.	
Open Folder with Explorer Opens the folder that contains the selected file with Explorer.		
Add	Shows the cascading menu to add files and category nodes to the project.	

	Add File	Opens the Add Existing File dialog box to add the selected file to the project.		
	Add New File	Opens the Add File dialog box to create a file with the selected file type and add to the project.		
	Add New Category	Adds a new category node at the same level as the selected file. You can rename the category. This menu is disabled while the build tool is running, and if categories are nested 20 levels.		
Remove from Project		Removes the selected file from the project. The file itself is not deleted from the file system. Note that this menu is disabled when the build tool is in operation.		
Сору		Copies the selected file to the clipboard. When the file name is in editing, the characters of the selection are copied to the clipboard.		
Paste		This menu is always disabled.		
Rename		You can rename the selected file. The actual file is also renamed.		
Property		Displays the selected file's property on the Property panel.		

Property panel

Outline

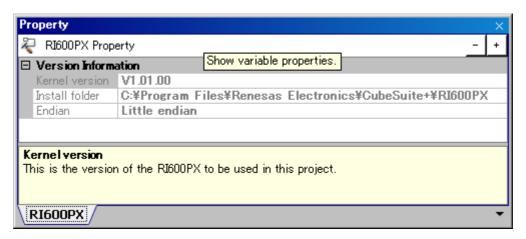
This panel is used to display the detailed information on the Realtime OS node, system configuration file, or the like that is selected on the Project Tree panel by every category and change the settings of the information.

This panel can be opened as follows:

- On the Project Tree panel, select the Realtime OS node, system configuration file, or the like, and then select the [View] menu -> [Property] or the [Property] from the context menu.

Note When either one of the Realtime OS node, system configuration file, or the like on the Project Tree panel while the Property panel is opened, the detailed information of the selected node is displayed.

Display image



Explanation of each area

1) Selected node area

Display the name of the selected node on the Project Tree panel. When multiple nodes are selected, this area is blank.

2) Detailed information display/change area

In this area, the detailed information on the Realtime OS node, system configuration file, or the like that is selected on the Project Tree panel is displayed by every category in the list. And the settings of the information can be changed directly.

Mark ☐ indicates that all the items in the category are expanded. Mark ☐ indicates that all the items are collapsed. You can expand/collapse the items by clicking these marks or double clicking the category name.

See the section on each tab for the details of the display/setting in the category and its contents.

3) Property description area

Display the brief description of the categories and their contents selected in the detailed information display/change area.



4) Tab selection area

Categories for the display of the detailed information are changed by selecting a tab. In this panel, the following tabs are contained (see the section on each tab for the details of the display/setting on the tab).

- When the Realtime OS node is selected on the Project Tree panel
 - [RI600PX] tab
- When the system configuration file is selected on the Project Tree panel
 - [System Configuration File Related Information] tab
 - [File Information] tab
- When the Realtime OS generated files node is selected on the Project Tree panel
 - [Category Information] tab
- When the system information table file or entry file is selected on the Project Tree panel
 - [Build Settings] tab
 - [Individual Assemble Options] tab
 - [File Information] tab
- When the system information header file is selected on the Project Tree panel
 - [File Information] tab
- Note1 See "CubeSuite+ Integrated Development Environment User's Manual: RX Build" for details about the [File Information] tab, [Category Information] tab, [Build Settings] tab, and [Individual Assemble Options] tab.
- Note2 When multiple components are selected on the Project Tree panel, only the tab that is common to all the components is displayed. If the value of the property is modified, that is taken effect to the selected components all of which are common to all.

[Edit] menu (only available for the Project Tree panel)

Undo	Cancels the previous edit operation of the value of the property.		
Cut	While editing the value of the property, cuts the selected characters and copies them to the clip board.		
Сору	Copies the selected characters of the property to the clip board.		
Paste	While editing the value of the property, inserts the contents of the clip board.		
Delete	While editing the value of the property, deletes the selected character string.		
Select All	While editing the value of the property, selects all the characters of the selected property.		

Context menu

Undo	Cancels the previous edit operation of the value of the property.	
Cut	While editing the value of the property, cuts the selected characters and copie them to the clip board.	
Сору	Copies the selected characters of the property to the clip board.	



Docto	NA/hills salitions the value of the proposity income the contents of the clin bound	
Paste	hile editing the value of the property, inserts the contents of the clip board.	
Delete	While editing the value of the property, deletes the selected character string.	
Select All	While editing the value of the property, selects all the characters of the selected property.	
Reset to Default	Restores the configuration of the selected item to the default configuration of the project. For the [Individual Assemble Options] tab, restores to the configuration of the general option.	
Reset All to Default	Restores all the configuration of the current tab to the default configuration of the project. For the [Individual Assemble Options] tab, restores to the configuration of the general option.	

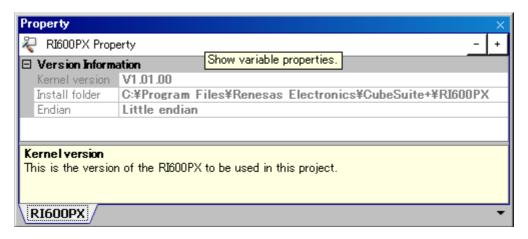
[RI600PX] tab

Outline

This tab shows the detailed information on RI600PX to be used categorized by the following.

- Version Information

Display image



Explanation of each area

1) [Version Information]

The detailed information on the version of the RI600PX are displayed.

	Display the version of RI600PX to be used.			
Kernel version	Default	The version of the installed RI600PX		
	How to change	Changes not allowed		
	Display the folder in which RI600PX to be used is installed with the absolute path.			
Install folder	Default	The folder in which RI600PX to be used is installed		
	How to change	Changes not allowed		
Endian		an set in the project. e value as the value of the [Select endian] property of the build		
	Default	The endian in the property of the build tool		
	How to change	Changes not allowed		

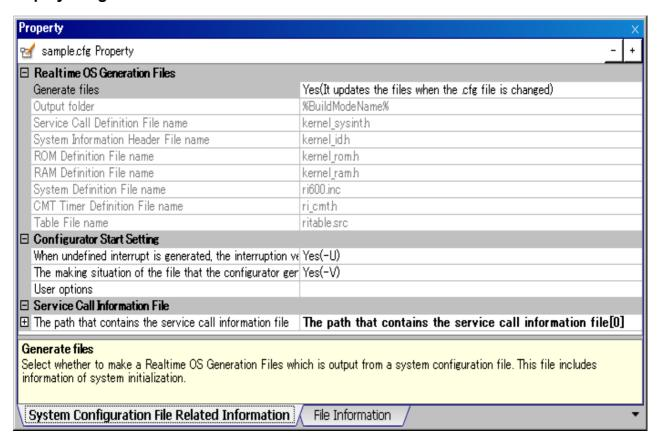
[System Configuration File Related Information] tab

Outline

This tab shows the detailed information on the using system configuration file categorized by the following and the configuration can be changed.

- Realtime OS Generation Files
- Configurator Start Setting
- Service Call Information File

Display image



Explanation of each area

1) [Realtime OS Generation Files]

The detailed information on the RI600PX generation files are displayed and the configuration can be changed.

	Select whether to generate realtime OS generation files and whether to update the realtime OS generation files when the system configuration file is changed.			
	Default	Yes(It updates the file when the .cfg file is changed)		
	How to change	Select from the drop-down list.		
Generate files	Restriction	Yes(It updates the file when the .cfg file is changed)	Generates new realtime OS generation files and displays them on the project tree. If the system configuration file is changed when there are already realtime OS generation files, then realtime OS generation files are updated.	
	Restriction	No(It does not register the file to the project)	Does not generate realtime OS generation files and does not display them on the project tree. If this item is selected when there are already realtime OS generation files, then the files themselves are not deleted.	
	Display the folde	r for outputting realtime (OS generation files.	
Output folder	Default	%BuildModeName%		
	How to change	Changes not allowed		
Service Call Definition File	Display the name of the service call definition file that the cfg600px outputs.			
Name	Default	kernel_sysint.h		
	How to change	Changes not allowed		
System Information	Display the name of the system information header file that the cfg600px outputs.			
Header File Name	Default	kernel_id.h		
	How to change	Changes not allowed		
ROM Definition FIle		name of the ROM definition file that the cfg600px outputs.		
Name	Default	kernel_rom.h		
	How to change	Changes not allowed		
RAM Definition FIle		Display the name of the RAM definition file that the cfg600px outputs.		
Name	Default	kernel_ram.h		
	How to change	Changes not allowed		
System Definition File	Display the name of the system definition file that the cfg600px outputs.			
Name	Default	ri600.inc		
	How to change			
CMT Timer Definition File	cfg600px.	pisplay the name of the CMT timer definition file which is generated by the fg600px.		
Name	Default	ri_cmt.h		
	How to change	Changes not allowed		

	Display the name of the table file that the mkritblpx outputs	
Table File Name	Default	ritable.src
	How to change	Changes not allowed

2) [Configurator Start Setting]

The start option of the configurator cfg600px can be specified.

When undefined interrupt is generated, the interruption vector number is passed to system down routine.	When an undefined interrupt occurs, the system down is caused. When -U option is specified, the vector number will be transferred to the system down routine (refer to "CAHPTER 15 SYSTEM DOWN"). This is useful for debugging. However, the kernel code size increases by about 1.5 kB.			
	Default	Yes(-U)		
	How to change	Select from the drop-down list.		
	Restriction	Yes(-U)	When undefined interrupt is generated, the interruption vector number is passed to system down routine.	
		No	When undefined interrupt is generated, the interruption vector number is not passed to system down routine.	
The making situation of the file that the configurator generates is displayed.	Select whether to display the creation status of files generated by the cfg600px.			
	Default	Yes(-U)		
	How to change	Select from the drop-down list.		
	Restriction	Yes(-U)	Display the creation status of files generated by the cfg600px.	
		No	Do not display the creation status of files generated by the cfg600px.	
User options.	Input the command line option directly.			
	Default	-		
	How to change	Directly enter to the text box.		
	Restriction	Up to 259 characters		

3) [Service Call Information File]

Specify the path where the table generation utility mkritblpx retrieves the service call information files.

The path that contains the service call information file.	Specifies the service call information file (.mrc) or the path to the folder where the service call information files are retrieved. Note, when a folder path is specified, the sub folder is not retrieved. When relative path is specified, the project folder is the base folder. When absolute path is specified, the specified path is converted into the relative path which is based from the project folder. However, if the drive of the specified path is different from the drive of the project folder, this conversion is not done. Note, the project folder is passed to the mkritblpx regardless this setting. The following place holder can be specified. %BuildModeName%: Convert to the build mode name.		
	How to change	Edit by the Path Edit dialog box which appears when clicking the [] button.	
	Restriction	Up to 259 characters Note, when extension is not specified or the specified extension is not ".mrc", the specified path is interpreted as folder.	

- Note 1 Refer to "2.6.1 Service call information files and "-ri600_preinit_mrc" compiler option" for the service call information file.
- Note 2 When using the "optimization for accesses to external variables" compiler option, the CubeSuite+ generates the folder to store object files and service call information files for 1st build, and specifies this folder path for [Service Call Information File] tacit.
- Note 3 The service call information files are generated to the same folder as object files at compilation. Please change this item appropriately when you do the operation to which the output folder of object files is changed.

APPENDIX B FLOATING-POINT OPERATION FUNCTION

It is only when the -fpu option is specified that the compiler outputs floating-point arithmetic instructions. If the -chkfpu option is specified in the assembler, the floating-point arithmetic instructions written in a program are detected as warning.

B.1 When Using Floating-point Arithmetic Instructions in Tasks and Task Exception Handling Routines

Make settings that include "FPSW" for Task context register (context) in System Information (system). As a result, the FPSW register is managed independently in each task.

The initial FPSW value for tasks and task exception handling routines is initialized by the value according to compiler options to be used. For details, refer to "4.2.4 Internal processing of task" and "6.2.2 Internal processing of task exception handling routine".

B.2 When Using Floating-point Arithmetic Instructions in Handlers

It is necessary that the handler explicitly guarantee the FPSW register.

The initial FPSW value of handlers is undefined.

To guarantee and initialize the FPSW register, write a program as follows.

APPENDIX C DSP FUNCTION

When a MCU which support the DSP function is used, it is necessary to note the treatment of the ACC register (accumulator). Concretely, please note it as follows when you use the following DSP instructions which update ACC register.

- RXv1/RXv2 architecture common instruction
 MACHI, MACLO, MULHI, MULLO, RACW, MVTACHI, MVTACLO
- RXv2 architecture instructions
 EMACA, EMSBA, EMULA, MACLH, MSBHI, MSBLH, MSBLO, MULLH, MVTACGU, RACL, RDACW

In no case does the compiler generate these instructions.

Note also that if the -chkdsp option is specified in the assembler, the DSP function instructions written in a program are detected as warning.

C.1 When Using DSP Instructions in Tasks and Task Exception Handling Routines

Make settings that include "ACC" for Task context register (context) in System Information (system). As a result, the ACC register is managed independently in each task.

C.2 When Using DSP Instructions in Handlers

If the application contains any tasks or interrupt handlers that use the above-mentioned DSP instructions, it is necessary that all of the interrupt handlers guarantee the ACC register. There are the following two method.

- 1) Use "-save_acc" compiler option
- 2) Specify "ACC" for "pragma_switch" in all interrupt handler definition (Relocatable Vector Information (interrupt_vector[]) and Fixed Vector/Exception Vector Information (interrupt_fvector[])).



APPENDIX D STACK SIZE ESTIMATION

If a stack overflows, the behavior of the system becomes irregular. Therefore, a stack must not overflow referring to this chapter.

D.1 Types of Stack

There are two types of stacks: the user stack and system stack. The method for calculating stack sizes differs between the user stack and system stack.

- User stack
 - The stack used by tasks is called "User stack".
 - When a task is created by Task Information (task[]) in the system configuration file, the size and the name of the section where the stack is allocated are specified.
 - When a task is created by cre tsk or acre tsk, the size and the start address of the user stack area are specified.
- System stack
 - The system stack is used by handlers and the kernel. The system has only one system stack. The size is specified by System stack size (stack size) in System Information (system). The section name of the system stack is "SI".

D.2 Call Walker

The CubeSuite+ package includes "Call Walker" which is a utility tool to calculate stack size. The Call Walker can display stack size used by each function tree.

D.3 User Stack Size Estimation

The quantity consumed of user stack for each task is a value in which the value calculated by the following expressions was rounded up to the multiple of 16.

Quantity consumed of user stack = treesz_task + ctxsz_task + treesz_tex + ctxsz_tex

- treesz_task
 Size consumed by function tree that makes the task entry function starting point. (the size displayed by Call Walker).
- treesz_tex
 Size consumed by function tree that makes the task exception handling routine entry function starting point. (the size displayed by Call Walker).
- ctxsz_task, ctxsz_tex
 Size for task context registers. The ctxsz_task is for task, and ctxsz_tex is for task exception handling routine.
 The size for task context registers is different according to the setting of Task context register (context) in System Information (system). Refer to Table D-1.

Setting of system.context Compiler option "-isa" Size of Task Contest Register NO 68 **FPSW** 72 "-isa=rxv2" 92 ACC "-isa=rxv1" or not specify "-isa" 76 "-isa=rxv2" 96 FPSW,ACC "-isa=rxv1" or not specify "-isa" 80 MIN 44 MIN, FPSW 48 "-isa=rxv2" 68 MIN,ACC "-isa=rxv1" or not specify "-isa" "-isa=rxv2" 72 MON, FPSW, ACC

"-isa=rxv1" or not specify "-isa"

56

Table D-1 Size of Task Context Register

Note Compiler option "-isa" is supported by the compiler CC-RX V2.01 or later.



D.4 System Stack Size Estimation

The system stack is most consumed when an interrupt occurs during service call processing followed by the occurrence of multiple interrupts. The quantity consumed of system stack is calculated by the following expressions.

Quantity consumed of system stack = svcsz

15
+
$$\Sigma$$
 inthdrsz_k
 $k = 1$
+ sysdwnsz

- svcsz

The maximum size among the service calls to be used in the all processing program. The value *svcsz* depends on the RI600PX version. For details, refer to release notes.

inthdrsz

Size consumed by function tree that makes the interrupt handler entry function starting point. (the size displayed by Call Walker).

The "k" means interrupt priority level. If there are multiple interrupts in the same priority level, the *inthdrsz* $_k$ should select the maximum size among the handlers.

The size used by the base clock interrupt handler (the interrupt priority level is specified by Base clock interrupt priority level (IPL) in Base Clock Interrupt Information (clock)) is the maximum value in the following Please refer to the release notes for clocksz1, clocksz2 and clocksz3.

Don't have to add the size used by the base clock interrupt handler when base clock timer is not used (clock.timer = NOTIMER).

- clocksz1 + cycsz
- clocksz2 + almsz
- clocksz3
 - cycsz

Size consumed by function tree that makes the cyclic handler entry function starting point. (the size displayed by Call Walker).

If there are multiple cyclic handlers, the cycsz should select the maximum size among the handlers.

- almsz

Size consumed by function tree that makes the alarm handler entry function starting point. the size displayed by Call Walker).

If there are multiple alarm handlers, the cycsz should select the maximum size among the handlers.

- sysdwnsz

Size consumed by function tree that makes the system down routine entry function starting point. (the size displayed by Call Walker) + 40. When the system down routine has never been executed, *sysdwnsz* is assumed to be 0.



Revision Record

Rev. Date	Dete	Description		
	Date	Page	Summary	
1.00	Apr 01, 2012	-	First Edition issued	
1.01	1.01 Sep 20, 2013 (RI600PX V1.02.00)	24	"2.6.2 Compiler option for the boot processing file" has been detailed.	
		25	With support of RXv2 architecture, the composition of kernel libraries have been changed.	
	28, 217, 225, 527, etc.	With support of RXv2 architecture, the explanation about FIX_INTERRUPT_VECTOR section and EXTB register have been added or changed. Moreover, "fixed vector" has been replaced by "fixed vector/exception vector".		
		29	"2.6.5 Initialized data section" has been added.	
	42, 67, 557	The specification of FPSW register when task and task exception handling routine processing is started has been changed.		
	217	With support of RXv2 architecture, the explanation about compiler option "-isa" and "-cpu" have been added.		
		221, 456	The explanation about starting of RI600PX has been improved.	
	222	Expression of section "17.4 Section Initialization Function (_INITSCT())" has been improved.		
	230	With revision to V1.02.00, the definition value of TKERNEL_PRVER has been changed into 0x0120.		
	485	With support of RXv2 architecture, Table 20-2 has been changed.		
	489	The explanation of Table 20-7 has been improved.		
	501	With support of RXv2 architecture, Table 20-8 has been changed.		
		558	The RXv2 instructions have been added to DSP instructions which update ACC register.	
		558	The description "All interrupt handlers explicitly guarantee the ACC register" has been deleted.	
		560	With support of RXv2 architecture, Table D-1 has been changed.	

RI600PX Real-Time Operating System User's Manual: Coding

Apr 01, 2012 Publication Date: Rev.1.00

Sep 20, 2013 Rev.1.01

Published by: Renesas Electronics Corporation



SALES OFFICES

Renesas Electronics Corporation

http://www.renesas.com

Refer to "http://www.renesas.com/" for the latest and detailed information.

Renesas Electronics America Inc. 2880 Scott Boulevard Santa Clara, CA 95050-2554, U.S.A. Tel: +1-408-588-6000, Fax: +1-408-588-6130

Renesas Electronics Canada Limited 1101 Nicholson Road, Newmarket, Ontario L3Y 9C3, Canada Tel: +1-905-898-5441, Fax: +1-905-898-3220

Renesas Electronics Europe Limited
Dukes Meadow, Millboard Road, Bourne End, Buckinghamshire, SL8 5FH, U.K
Tel: +44-1628-651-700, Fax: +44-1628-651-804

Renesas Electronics Europe GmbH

Arcadiastrasse 10, 40472 Düsseldorf, Germany Tel: +49-211-65030, Fax: +49-211-6503-1327

Renesas Electronics (China) Co., Ltd.
7th Floor, Quantum Plaza, No.27 ZhiChunLu Haidian District, Beijing 100083, P.R.China Tel: +86-10-8235-1155, Fax: +86-10-8235-7679

Renesas Electronics (Shanghai) Co., Ltd.
Unit 204, 205, AZIA Center, No.1233 Lujiazui Ring Rd., Pudong District, Shanghai 200120, China Tel: +86-21-5877-1818, Fax: +86-21-6887-7858 / -7898

Renesas Electronics Hong Kong Limited
Unit 1601-1613, 16/F., Tower 2, Grand Century Place, 193 Prince Edward Road West, Mongkok, Kowloon, Hong Kong Tel: +852-2886-9318, Fax: +852 2886-9022/9044

Renesas Electronics Taiwan Co., Ltd. 13F, No. 363, Fu Shing North Road, Taipei, Taiwan Tel: +886-2-8175-9600, Fax: +886 2-8175-9670

Renesas Electronics Singapore Pte. Ltd.
80 Bendemeer Road, Unit #06-02 Hyflux Innovation Centre Singapore 339949
Tel: +65-6213-0200, Fax: +65-6213-0300

Renesas Electronics Malaysia Sdn.Bhd.
Unit 906, Block B, Menara Amcorp, Amcorp Trade Centre, No. 18, Jln Persiaran Barat, 46050 Petaling Jaya, Selangor Darul Ehsan, Malaysia Tel: +60-3-7955-9390, Fax: +60-3-7955-9510

Renesas Electronics Korea Co., Ltd.
11F., Samik Lavied' or Bldg., 720-2 Yeoksam-Dong, Kangnam-Ku, Seoul 135-080, Korea Tel: +82-2-558-3737, Fax: +82-2-558-5141

RI600PX

