Old Company Name in Catalogs and Other Documents

On April 1st, 2010, NEC Electronics Corporation merged with Renesas Technology Corporation, and Renesas Electronics Corporation took over all the business of both companies. Therefore, although the old company name remains in this document, it is a valid Renesas Electronics document. We appreciate your understanding.

Renesas Electronics website: http://www.renesas.com

April 1st, 2010 Renesas Electronics Corporation

Issued by: Renesas Electronics Corporation (http://www.renesas.com)

Send any inquiries to http://www.renesas.com/inquiry.

Notice

- 1. All information included in this document is current as of the date this document is issued. Such information, however, is subject to change without any prior notice. Before purchasing or using any Renesas Electronics products listed herein, please confirm the latest product information with a Renesas Electronics sales office. Also, please pay regular and careful attention to additional and different information to be disclosed by Renesas Electronics such as that disclosed through our website.
- Renesas Electronics does not assume any liability for infringement of patents, copyrights, or other intellectual property rights of third parties by or arising from the use of Renesas Electronics products or technical information described in this document. No license, express, implied or otherwise, is granted hereby under any patents, copyrights or other intellectual property rights of Renesas Electronics or others.
- 3. You should not alter, modify, copy, or otherwise misappropriate any Renesas Electronics product, whether in whole or in part.
- 4. Descriptions of circuits, software and other related information in this document are provided only to illustrate the operation of semiconductor products and application examples. You are fully responsible for the incorporation of these circuits, software, and information in the design of your equipment. Renesas Electronics assumes no responsibility for any losses incurred by you or third parties arising from the use of these circuits, software, or information.
- 5. When exporting the products or technology described in this document, you should comply with the applicable export control laws and regulations and follow the procedures required by such laws and regulations. You should not use Renesas Electronics products or the technology described in this document for any purpose relating to military applications or use by the military, including but not limited to the development of weapons of mass destruction. Renesas Electronics products and technology may not be used for or incorporated into any products or systems whose manufacture, use, or sale is prohibited under any applicable domestic or foreign laws or regulations.
- 6. Renesas Electronics has used reasonable care in preparing the information included in this document, but Renesas Electronics does not warrant that such information is error free. Renesas Electronics assumes no liability whatsoever for any damages incurred by you resulting from errors in or omissions from the information included herein.
- 7. Renesas Electronics products are classified according to the following three quality grades: "Standard", "High Quality", and "Specific". The recommended applications for each Renesas Electronics product depends on the product's quality grade, as indicated below. You must check the quality grade of each Renesas Electronics product before using it in a particular application. You may not use any Renesas Electronics product for any application categorized as "Specific" without the prior written consent of Renesas Electronics. Further, you may not use any Renesas Electronics. Renesas Electronics shall not be in any way liable for any damages or losses incurred by you or third parties arising from the use of any Renesas Electronics product for an application categorized as "Specific" or for which the product is not intended where you have failed to obtain the prior written consent of Renesas Electronics. The quality grade of each Renesas Electronics product is "Standard" unless otherwise expressly specified in a Renesas Electronics data sheets or data books, etc.
 - "Standard": Computers; office equipment; communications equipment; test and measurement equipment; audio and visual equipment; home electronic appliances; machine tools; personal electronic equipment; and industrial robots.
 - "High Quality": Transportation equipment (automobiles, trains, ships, etc.); traffic control systems; anti-disaster systems; anticrime systems; safety equipment; and medical equipment not specifically designed for life support.
 - "Specific": Aircraft; aerospace equipment; submersible repeaters; nuclear reactor control systems; medical equipment or systems for life support (e.g. artificial life support devices or systems), surgical implantations, or healthcare intervention (e.g. excision, etc.), and any other applications or purposes that pose a direct threat to human life.
- 8. You should use the Renesas Electronics products described in this document within the range specified by Renesas Electronics, especially with respect to the maximum rating, operating supply voltage range, movement power voltage range, heat radiation characteristics, installation and other product characteristics. Renesas Electronics shall have no liability for malfunctions or damages arising out of the use of Renesas Electronics products beyond such specified ranges.
- 9. Although Renesas Electronics endeavors to improve the quality and reliability of its products, semiconductor products have specific characteristics such as the occurrence of failure at a certain rate and malfunctions under certain use conditions. Further, Renesas Electronics products are not subject to radiation resistance design. Please be sure to implement safety measures to guard them against the possibility of physical injury, and injury or damage caused by fire in the event of the failure of a Renesas Electronics product, such as safety design for hardware and software including but not limited to redundancy, fire control and malfunction prevention, appropriate treatment for aging degradation or any other appropriate measures. Because the evaluation of microcomputer software alone is very difficult, please evaluate the safety of the final products or system manufactured by you.
- 10. Please contact a Renesas Electronics sales office for details as to environmental matters such as the environmental compatibility of each Renesas Electronics product. Please use Renesas Electronics products in compliance with all applicable laws and regulations that regulate the inclusion or use of controlled substances, including without limitation, the EU RoHS Directive. Renesas Electronics assumes no liability for damages or losses occurring as a result of your noncompliance with applicable laws and regulations.
- 11. This document may not be reproduced or duplicated, in any form, in whole or in part, without prior written consent of Renesas Electronics.
- 12. Please contact a Renesas Electronics sales office if you have any questions regarding the information contained in this document or Renesas Electronics products, or if you have any other inquiries.
- (Note 1) "Renesas Electronics" as used in this document means Renesas Electronics Corporation and also includes its majorityowned subsidiaries.
- (Note 2) "Renesas Electronics product(s)" means any product developed or manufactured by or for Renesas Electronics.

DATA SHEET

RENESAS

MOS FIELD EFFECT TRANSISTOR Phase-out/Discontinued μ PA1757

SWITCHING N-CHANNEL POWER MOS FET INDUSTRIAL USE

Description

This product is Dual N-Channel MOS Field Effect Transistor designed for power management application of notebook computers, and Li-ion battery application.

Features

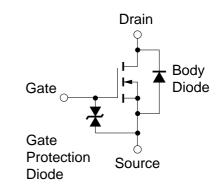
- Dual MOS FET chips in small package
- 2.5 V gate drive type and low on-resistance $R_{DS(on)1} = 23 \text{ m}\Omega \text{ (MAX.)}$ (V_{GS} = 4.5 V, I_D = 3.5 A) $R_{DS(on)2} = 32 \text{ m}\Omega \text{ (MAX.)}$ (V_{GS} = 2.5 V, I_D = 3.5 A)
- Low C_{iss} C_{iss} = 750 pF Typ.
- Built-in G-S protection diode
- Small and surface mount package (Power SOP8)

Ordering information

Part Number	Package
μ PA1757G	Power SOP8

Absolute Maximum Ratings (T_A = 25 °C)

Drain to source voltage	Vdss	20	V
Gate to source voltage	Vgss	±12.0	V
Drain current (DC)	D(DC)	±7.0	А
Drain current (pulse) ^{Note1}	D(pulse)	±28	А
Total power dissipation (1 unit) ^{Note2}	Рт	1.7	W
Total power dissipation (2 unit) ^{Note2}	Рт	2.0	W
Channel temperature	Tch	150	°C
Storage temperature	Tstg	-55 to +150	°C



Notes 1. PW \leq 10 μ s, Duty Cycle \leq 1 %

2. $T_A = 25 \text{ °C}$, Mounted on ceramic substrate of 2000 mm² x 1.1 mm

The diode connected between the gate and source of the transistor serves as a protector against ESD. When this device actually used, an additional protection circuit is externally required if a voltage exceeding the rated voltage may be applied to this device.

The information in this document is subject to change without notice. Before using this document, please confirm that this is the latest version. Not all devices/types available in every country. Please check with local NEC representative for availability and additional information.

Source 1 Gate 1 2 7, 8; Drain 1 Source 2 3 ; \bigcirc 4 Gate 2 5, 6; Drain 2 ΗĦ Ħ 6.0 ±0.3 4.4 5.37 Max 0.8 4 .8 Max 0.5 ±0.2 Min 0.10 1.27 0.78 Max. 0.05 0.40 ^{+0.10} \oplus 0.12 M

Package Drawing (Unit : mm)

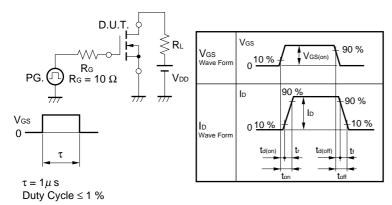




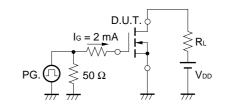
Electrical Characteristics (T_A = 25 °C)

Characteristics	Symbol	Test Conditions	MIN.	TYP.	MAX.	Unit
Drain to source on-state resistance	RDS(on)1	Vgs = 4.5 V, Id = 3.5 A		16.2	23	mΩ
	RDS(on)2	Vgs = 2.5 V, Id = 3.5 A		22	32	mΩ
Gate to source cutoff voltage	VGS(off)	V _{DS} = 10 V, I _D = 1.0 mA	0.5	0.8	1.5	V
Forward transfer admittance	y _{fs}	Vds = 10 V, Id = 3.5 A	5.0	13		S
Drain leakage current	Ibss	Vds = 20 V, Vgs = 0 V			10	μA
Gate to source leakage current	lgss	$V_{GS} = \pm 12.0 V, V_{DS} = 0 V$			±10	μA
Input capacitance	Ciss	V _{DS} = 10 V		750		pF
Output capacitance	Coss	V _{GS} = 0 V f = 1 MHz		420		pF
Reverse transfer capacitance	Crss			140		pF
Turn-on delay time	td(on)	$\begin{split} I_{D} &= 3.5 \text{ A} \\ V_{GS(on)} &= 4.0 \text{ V} \\ V_{DD} &= 10 \text{ V} \\ R_{G} &= 10 \Omega \end{split}$		57		ns
Rise time	tr			206		ns
Turn-off delay time	td(off)			593		ns
Fall time	tr			815		ns
Total gate charge	QG	I _D = 7.0 A V _{DD} = 16 V V _{GS} = 4.0 V		13.0		nC
Gate to source charge	Q _{GS}			2.6		nC
Gate to drain charge	Qgd			5.3		nC
Body diode forward voltage	VF(S-D)	IF = 7.0 A, VGS = 0 V		0.75		V

Test circuit 1 Switching time



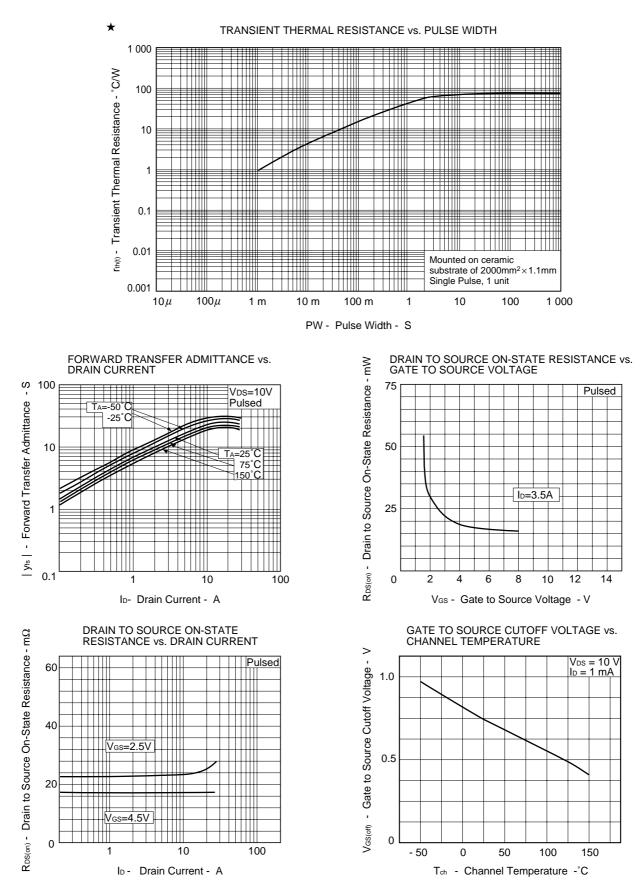
Test circuit 2 Gate charge



NEC

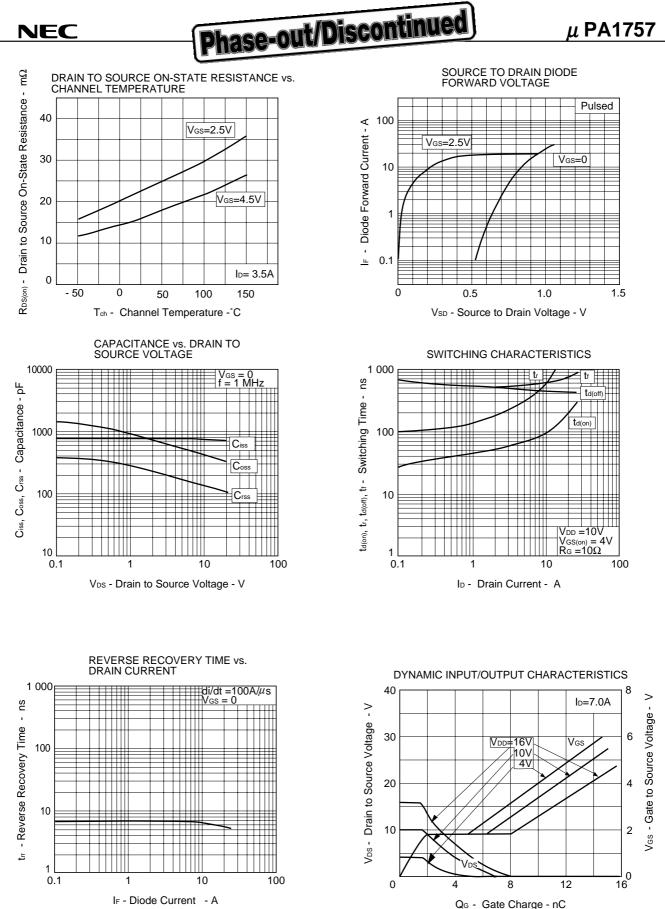
Phase-out/Discontinued

Typical Characteristics (T_A = 25 °C)



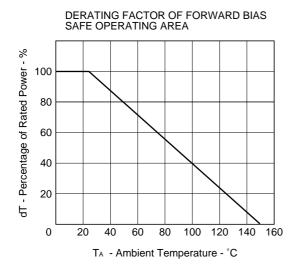
Data Sheet D12910EJ3V0DS

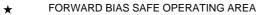


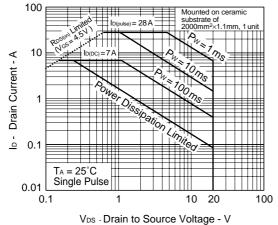


NEC

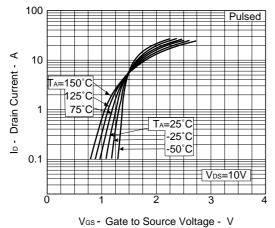
Phase-out/Discontinued

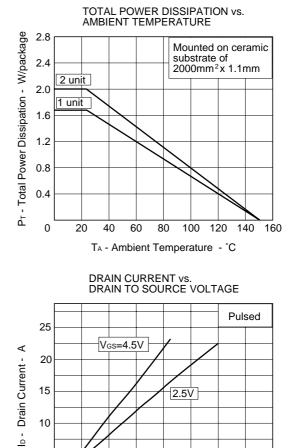















VDS - Drain to Source Voltage - V

NEC



[MEMO]



[MEMO]

- The information in this document is current as of May, 2001. The information is subject to change without notice. For actual design-in, refer to the latest publications of NEC's data sheets or data books, etc., for the most up-to-date specifications of NEC semiconductor products. Not all products and/or types are available in every country. Please check with an NEC sales representative for availability and additional information.
- No part of this document may be copied or reproduced in any form or by any means without prior written consent of NEC. NEC assumes no responsibility for any errors that may appear in this document.
- NEC does not assume any liability for infringement of patents, copyrights or other intellectual property rights of third parties by or arising from the use of NEC semiconductor products listed in this document or any other liability arising from the use of such products. No license, express, implied or otherwise, is granted under any patents, copyrights or other intellectual property rights of NEC or others.
- Descriptions of circuits, software and other related information in this document are provided for illustrative
 purposes in semiconductor product operation and application examples. The incorporation of these
 circuits, software and information in the design of customer's equipment shall be done under the full
 responsibility of customer. NEC assumes no responsibility for any losses incurred by customers or third
 parties arising from the use of these circuits, software and information.
- While NEC endeavours to enhance the quality, reliability and safety of NEC semiconductor products, customers agree and acknowledge that the possibility of defects thereof cannot be eliminated entirely. To minimize risks of damage to property or injury (including death) to persons arising from defects in NEC semiconductor products, customers must incorporate sufficient safety measures in their design, such as redundancy, fire-containment, and anti-failure features.
- NEC semiconductor products are classified into the following three quality grades:
- "Standard", "Special" and "Specific". The "Specific" quality grade applies only to semiconductor products developed based on a customer-designated "quality assurance program" for a specific application. The recommended applications of a semiconductor product depend on its quality grade, as indicated below. Customers must check the quality grade of each semiconductor product before using it in a particular application.
 - "Standard": Computers, office equipment, communications equipment, test and measurement equipment, audio and visual equipment, home electronic appliances, machine tools, personal electronic equipment and industrial robots
 - "Special": Transportation equipment (automobiles, trains, ships, etc.), traffic control systems, anti-disaster systems, anti-crime systems, safety equipment and medical equipment (not specifically designed for life support)
 - "Specific": Aircraft, aerospace equipment, submersible repeaters, nuclear reactor control systems, life support systems and medical equipment for life support, etc.

The quality grade of NEC semiconductor products is "Standard" unless otherwise expressly specified in NEC's data sheets or data books, etc. If customers wish to use NEC semiconductor products in applications not intended by NEC, they must contact an NEC sales representative in advance to determine NEC's willingness to support a given application.

(Note)

(1) "NEC" as used in this statement means NEC Corporation and also includes its majority-owned subsidiaries.
(2) "NEC semiconductor products" means any semiconductor product developed or manufactured by or for NEC (as defined above).

M8E 00.4