Old Company Name in Catalogs and Other Documents

On April 1st, 2010, NEC Electronics Corporation merged with Renesas Technology Corporation, and Renesas Electronics Corporation took over all the business of both companies. Therefore, although the old company name remains in this document, it is a valid Renesas Electronics document. We appreciate your understanding.

Renesas Electronics website: http://www.renesas.com

April 1st, 2010 Renesas Electronics Corporation

Issued by: Renesas Electronics Corporation (http://www.renesas.com)

Send any inquiries to http://www.renesas.com/inquiry.



Notice

- 1. All information included in this document is current as of the date this document is issued. Such information, however, is subject to change without any prior notice. Before purchasing or using any Renesas Electronics products listed herein, please confirm the latest product information with a Renesas Electronics sales office. Also, please pay regular and careful attention to additional and different information to be disclosed by Renesas Electronics such as that disclosed through our website.
- Renesas Electronics does not assume any liability for infringement of patents, copyrights, or other intellectual property rights
 of third parties by or arising from the use of Renesas Electronics products or technical information described in this document.
 No license, express, implied or otherwise, is granted hereby under any patents, copyrights or other intellectual property rights
 of Renesas Electronics or others.
- 3. You should not alter, modify, copy, or otherwise misappropriate any Renesas Electronics product, whether in whole or in part.
- 4. Descriptions of circuits, software and other related information in this document are provided only to illustrate the operation of semiconductor products and application examples. You are fully responsible for the incorporation of these circuits, software, and information in the design of your equipment. Renesas Electronics assumes no responsibility for any losses incurred by you or third parties arising from the use of these circuits, software, or information.
- 5. When exporting the products or technology described in this document, you should comply with the applicable export control laws and regulations and follow the procedures required by such laws and regulations. You should not use Renesas Electronics products or the technology described in this document for any purpose relating to military applications or use by the military, including but not limited to the development of weapons of mass destruction. Renesas Electronics products and technology may not be used for or incorporated into any products or systems whose manufacture, use, or sale is prohibited under any applicable domestic or foreign laws or regulations.
- 6. Renesas Electronics has used reasonable care in preparing the information included in this document, but Renesas Electronics does not warrant that such information is error free. Renesas Electronics assumes no liability whatsoever for any damages incurred by you resulting from errors in or omissions from the information included herein.
- 7. Renesas Electronics products are classified according to the following three quality grades: "Standard", "High Quality", and "Specific". The recommended applications for each Renesas Electronics product depends on the product's quality grade, as indicated below. You must check the quality grade of each Renesas Electronics product before using it in a particular application. You may not use any Renesas Electronics product for any application categorized as "Specific" without the prior written consent of Renesas Electronics. Further, you may not use any Renesas Electronics product for any application for which it is not intended without the prior written consent of Renesas Electronics. Renesas Electronics shall not be in any way liable for any damages or losses incurred by you or third parties arising from the use of any Renesas Electronics product for an application categorized as "Specific" or for which the product is not intended where you have failed to obtain the prior written consent of Renesas Electronics. The quality grade of each Renesas Electronics product is "Standard" unless otherwise expressly specified in a Renesas Electronics data sheets or data books, etc.
 - "Standard": Computers; office equipment; communications equipment; test and measurement equipment; audio and visual equipment; home electronic appliances; machine tools; personal electronic equipment; and industrial robots.
 - "High Quality": Transportation equipment (automobiles, trains, ships, etc.); traffic control systems; anti-disaster systems; anti-crime systems; safety equipment; and medical equipment not specifically designed for life support.
 - "Specific": Aircraft; aerospace equipment; submersible repeaters; nuclear reactor control systems; medical equipment or systems for life support (e.g. artificial life support devices or systems), surgical implantations, or healthcare intervention (e.g. excision, etc.), and any other applications or purposes that pose a direct threat to human life.
- 8. You should use the Renesas Electronics products described in this document within the range specified by Renesas Electronics, especially with respect to the maximum rating, operating supply voltage range, movement power voltage range, heat radiation characteristics, installation and other product characteristics. Renesas Electronics shall have no liability for malfunctions or damages arising out of the use of Renesas Electronics products beyond such specified ranges.
- 9. Although Renesas Electronics endeavors to improve the quality and reliability of its products, semiconductor products have specific characteristics such as the occurrence of failure at a certain rate and malfunctions under certain use conditions. Further, Renesas Electronics products are not subject to radiation resistance design. Please be sure to implement safety measures to guard them against the possibility of physical injury, and injury or damage caused by fire in the event of the failure of a Renesas Electronics product, such as safety design for hardware and software including but not limited to redundancy, fire control and malfunction prevention, appropriate treatment for aging degradation or any other appropriate measures. Because the evaluation of microcomputer software alone is very difficult, please evaluate the safety of the final products or system manufactured by you.
- 10. Please contact a Renesas Electronics sales office for details as to environmental matters such as the environmental compatibility of each Renesas Electronics product. Please use Renesas Electronics products in compliance with all applicable laws and regulations that regulate the inclusion or use of controlled substances, including without limitation, the EU RoHS Directive. Renesas Electronics assumes no liability for damages or losses occurring as a result of your noncompliance with applicable laws and regulations.
- 11. This document may not be reproduced or duplicated, in any form, in whole or in part, without prior written consent of Renesas Electronics
- 12. Please contact a Renesas Electronics sales office if you have any questions regarding the information contained in this document or Renesas Electronics products, or if you have any other inquiries.
- (Note 1) "Renesas Electronics" as used in this document means Renesas Electronics Corporation and also includes its majority-owned subsidiaries.
- (Note 2) "Renesas Electronics product(s)" means any product developed or manufactured by or for Renesas Electronics.



HD74LV2G14A

Triple Inverters with Schmitt-trigger Inputs

REJ03D0091-0300Z (Previous ADE-205-343B (Z)) Rev.3.00 Sep.25.2003

Description

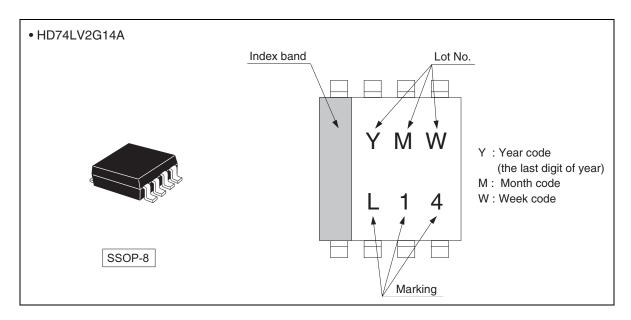
The HD74LV2G14A has triple inverters with schmitt-trigger inputs in a 8 pin package. Low voltage and high-speed operation is suitable for the battery powered products (e.g., notebook computers), and the low power consumption extends the battery life.

Features

- The basic gate function is lined up as Renesas uni logic series.
- Supplied on emboss taping for high-speed automatic mounting.
- Electrical characteristics equivalent to the HD74LV14A Supply voltage range: 1.65 to 5.5 V
 Operating temperature range: -40 to +85°C
- All inputs V_{IH} (Max.) = 5.5 V (@V_{CC} = 0 V to 5.5 V) All outputs V_{O} (Max.) = 5.5 V (@V_{CC} = 0 V)
- Output current ± 6 mA (@V_{CC} = 3.0 V to 3.6 V), ± 12 mA (@V_{CC} = 4.5 V to 5.5 V)
- All the logical input has hysteresis voltage for the slow transition.
- Ordering Information

Part Name	Package Type	Package Code	Package Abbreviation	Taping Abbreviation (Quantity)
HD74LV2G14AUSE	SSOP-8 pin	TTP-8DBV	US	E (3,000 pcs/reel)

Outline and Article Indication

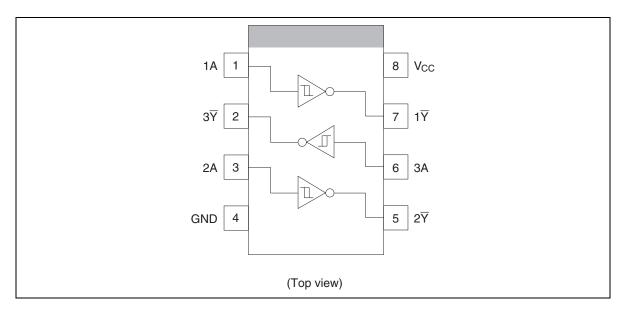


Function Table

Input A	Output \overline{Y}
Н	L
L	Н

H : High level L : Low level

Pin Arrangement



Absolute Maximum Ratings

Item	Symbol	Ratings	Unit	Test Conditions
Supply voltage range	Vcc	-0.5 to 7.0	V	
Input voltage range *1	VI	-0.5 to 7.0	V	
Output voltage range *1, 2	Vo	-0.5 to V_{CC} + 0.5	V	Output : H or L
		-0.5 to 7.0		V _{CC} : OFF
Input clamp current	I _{IK}	-20	mA	V _I < 0
Output clamp current	I _{OK}	±50	mA	$V_O < 0$ or $V_O > V_{CC}$
Continuous output current	Io	±25	mA	$V_O = 0$ to V_{CC}
Continuous current through V _{CC} or GND	I _{CC} or I _{GND}	±50	mA	
Maximum power dissipation at Ta = 25°C (in still air) *3	P _T	200	mW	
Storage temperature	Tstg	-65 to 150	°C	

Notes:

The absolute maximum ratings are values, which must not individually be exceeded, and furthermore no two of which may be realized at the same time.

- 1. The input and output voltage ratings may be exceeded if the input and output clamp-current ratings are observed.
- 2. This value is limited to 5.5 V maximum.
- 3. The maximum package power dissipation was calculated using a junction temperature of 150°C.

HD74LV2G14A

Recommended Operating Conditions

Item	Symbol	Min	Max	Unit	Conditions
Supply voltage range	V _{CC}	1.65	5.5	V	
Input voltage range	VI	0	5.5	V	
Output voltage range	Vo	0	Vcc	V	
Output current	I _{OL}	_	1	mA	V _{CC} = 1.65 to 1.95 V
		_	2		$V_{CC} = 2.3 \text{ to } 2.7 \text{ V}$
		_	6	_	$V_{CC} = 3.0 \text{ to } 3.6 \text{ V}$
		_	12		$V_{CC} = 4.5 \text{ to } 5.5 \text{ V}$
	I _{OH}	_	-1	_	V_{CC} = 1.65 to 1.95 V
		_	-2		$V_{CC} = 2.3 \text{ to } 2.7 \text{ V}$
		_	-6	_	$V_{CC} = 3.0 \text{ to } 3.6 \text{ V}$
		_	-12	_	V_{CC} = 4.5 to 5.5 V
Operating free-air temperature	Ta	-40	85	°C	

Note: Unused or floating inputs must be held high or low.

Electrical Characteristic

• $Ta = -40 \text{ to } 85^{\circ}C$

Item	Symbol	V _{CC} (V) *	Min	Тур	Max	Unit	Test condition
Threshold	V_T^+	1.65 to 1.95	_	_	V _{CC} ×0.75	V	
voltage		2.5	_	_	1.75	_	
		3.3	_	_	2.31	_	
		5.0	_	_	3.50	_	
	V _T	1.65 to 1.95	V _{CC} ×0.25	_	_	=	
		2.5	0.75	_	_	_	
		3.3	0.99	_	_	_	
		5.0	1.5	_	_	_	
	ΔV_T	1.65 to 1.95	0.1	_	V _{CC} ×0.4	_	
		2.5	0.25	_	1.0	_	
		3.3	0.33	_	1.32	_	
		5.0	0.5	_	2.0	=	
Output voltage	V _{OH}	Min to Max	V _{CC} -0.1	_	_	V	$I_{OH} = -50 \mu A$
		1.65	1.4	_	_	_	$I_{OH} = -1 \text{ mA}$
		2.3	2.0	_	_	_	$I_{OH} = -2 \text{ mA}$
		3.0	2.48	_	_	_	$I_{OH} = -6 \text{ mA}$
		4.5	3.8	_	_	_	I _{OH} = -12 mA
	V _{OL}	Min to Max	_	_	0.1	_	I _{OL} = 50 μA
		1.65	_	_	0.3	_	I _{OL} = 1 mA
		2.3	_	_	0.4	_	I _{OL} = 2 mA
		3.0	_	_	0.44	_	I _{OL} = 6 mA
		4.5	_	_	0.55	_	I _{OL} = 12 mA
Input current	I _{IN}	0 to 5.5	_	_	±1	μΑ	$V_{IN} = 5.5 \text{ V or GND}$
Quiescent supply current	Icc	5.5	_	_	10	μΑ	$V_{IN} = V_{CC}$ or GND, $I_O = 0$
Output leakage current	I _{OFF}	0	_	_	5	μΑ	V_{IN} or $V_O = 0$ to 5.5 V
Input capacitance	C_{IN}	3.3	_	3.0	_	pF	$V_{IN} = V_{CC}$ or GND

Note: For conditions shown as Min or Max, use the appropriate values under recommended operating conditions.

Switching Characteristics

$\bullet \quad V_{CC} = 1.8 \pm 0.15 \ V$

Item	Symbol	$T_a = 2$	25°C		$T_a = -40 \text{ to } 85^{\circ}\text{C}$		$T_a = -40 \text{ to } 85^{\circ}\text{C}$		Unit		FROM	то
		Min	Тур	Max	Min	Max		Conditions	(Input)	(Output)		
Propagation	t _{PLH}	_	16.8	32.0	1.0	34.0	ns	C _L = 15 pF	Α	Y		
delay time	t _{PHL}	_	23.8	43.0	1.0	46.0	_	$C_L = 50 pF$	_			

$\bullet \quad V_{CC} = 2.5 \pm 0.2 \ V$

Item	Symbol	$T_a = 2$	25°C	$T_a = -40 \text{ to } 85^{\circ}\text{C}$		Unit		FROM	то	
		Min	Тур	Max	Min	Max		Conditions	(Input)	(Output)
Propagation	t _{PLH}	_	10.5	19.7	1.0	22.0	ns	C _L = 15 pF	А	Y
delay time	t _{PHL}	_	14.0	24.0	1.0	27.0		$C_L = 50 pF$	_	

$\bullet \quad V_{CC} = 3.3 \pm 0.3 \ V$

Item	Symbol	$T_a = 2$	25°C	$T_a = -40 \text{ to } 85^{\circ}\text{C}$		Unit		FROM	TO	
		Min	Тур	Max	Min	Max	_	Conditions	(Input)	(Output)
Propagation	t _{PLH}	_	8.3	12.8	1.0	15.0	ns	C _L = 15 pF	Α	Y
delay time	t _{PHL}	_	10.8	16.3	1.0	18.5	_	$C_L = 50 pF$	-	

$\bullet \quad V_{CC} = 5.0 \pm 0.5 \ V$

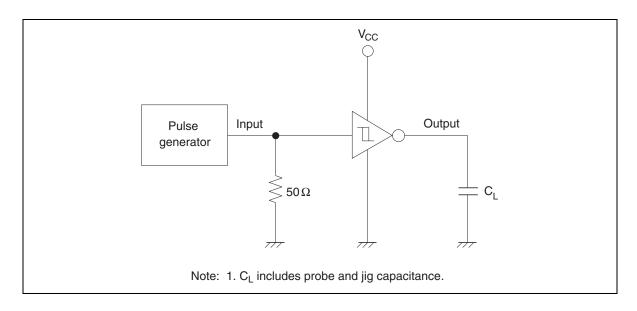
Item	Symbol	$T_a = 2$	25°C	$T_a = -40 \text{ to } 85^{\circ}\text{C}$		Unit		FROM	ТО	
		Min	Тур	Max	Min	Max		Conditions	(Input)	(Output)
Propagation	t _{PLH}	_	5.5	8.6	1.0	10.0	ns	C _L = 15 pF	Α	Y
delay time	t _{PHL}	_	7.0	10.6	1.0	12.0		C _L = 50 pF	_	

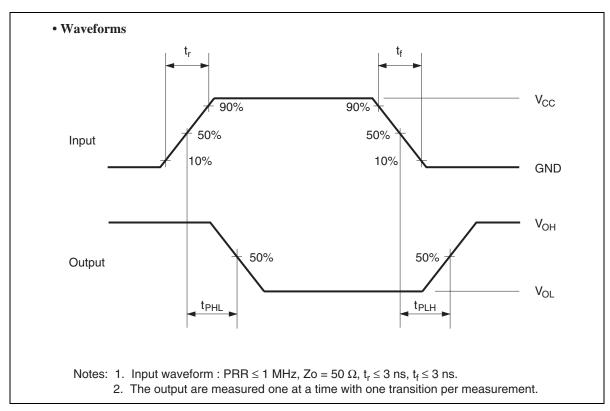
Operating Characteristics

• $C_L = 50 pF$

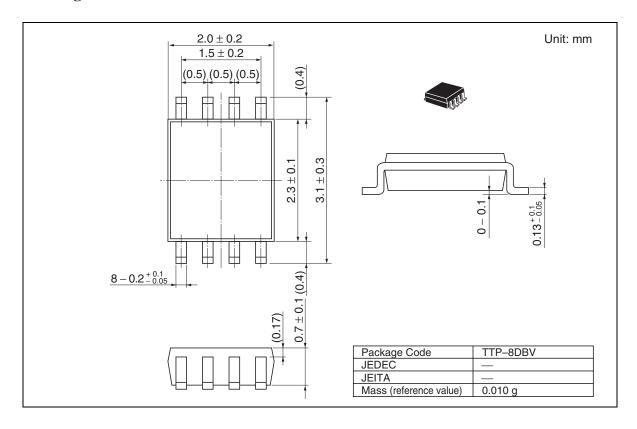
Item	Symbol	V _{CC} (V)	T _a = 25°C			Unit	Test Conditions
			Min	Тур	Max	_	
Power dissipation	C_{PD}	3.3	_	8.5	_	pF	f = 10 MHz
capacitance		5.0	_	10.0	_	<u> </u>	

Test Circuit





Package Dimensions



Renesas Technology Corp. Sales Strategic Planning Div. Nippon Bldg., 2-6-2, Ohte-machi, Chiyoda-ku, Tokyo 100-0004, Japan

The pastery in a survival circula designs; and the maximum effort into making semiconductor products better and more reliable, but there is always the possibility that trouble may occur with them. Trouble with semiconductors may lead to personal injury, fire or property damage.

Remember to give due consideration to safety when making your circuit designs, with appropriate measures such as (i) placement of substitutive, auxiliary circuits, (ii) use of nonflammable material or (iii) prevention against any malfunction or mishap.

- Notes regarding these materials

 1. These materials are intended as a reference to assist our customers in the selection of the Renesas Technology Corp. product best suited to the customer's application; they do not convey any license under any intellectual property rights, or any other rights, belonging to Renesas Technology Corp. or a third party.

 2. Renesas Technology Corp. assumes no responsibility for any damage, or infringement of any third-party's rights, originating in the use of any product data, diagrams, charts, programs, algorithms, or circuit application examples contained in these materials.

 3. All information contained in these materials, including product data, diagrams, charts, programs and algorithms represents information on products at the time of publication of these materials, and are subject to change by Renesas Technology Corp. without notice due to product improvements or other reasons. It is therefore recommended that customers contact Renesas Technology Corp. or an authorized Renesas Technology Corp. product distributor for the latest product information before purchasing a product listed herein.

 The information described here may contain technical inaccuracies or typographical errors.

 Renesas Technology Corp. assumes no responsibility for any damage, liability, or other loss resident product product of the responsibility of the information of the Renesas Technology Corp. Semiconductor home page (http://www.renesas.com).

 4. When using any or all of the information contained in these materials, including product data, diagrams, charts, programs, and algorithms, please be sure to evaluate all information as a total system before making a final decision on the applicability of the information and products. Renesas Technology Corp. assumes no responsibility for any damage, liability or other loss resulting from the information contained herein.

 5. Renesas Technology Corp. semiconductors are not designed or manufactured for use in a device or system that is used under circumstances i

- use.

 6. The prior written approval of Renesas Technology Corp. is necessary to reprint or reproduce in whole or in part these materials.

 7. If these products or technologies are subject to the Japanese export control restrictions, they must be exported under a license from the Japanese government and cannot be imported into a country other than the approved destination.

 Any diversion or reexport contrary to the export control laws and regulations of Japan and/or the country of destination is prohibited.

 8. Please contact Renesas Technology Corp. for further details on these materials or the products contained therein.



RENESAS SALES OFFICES

Renesas Technology America, Inc. 450 Holger Way, San Jose, CA 95134-1368, U.S.A Tel: <1> (408) 382-7500 Fax: <1> (408) 382-7501

Renesas Technology Europe Limited.

Dukes Meadow, Millboard Road, Bourne End, Buckinghamshire, SL8 5FH, United Kingdom Tel: <44> (1628) 585 100, Fax: <44> (1628) 585 900

Renesas Technology Europe GmbH Dornacher Str. 3, D-85622 Feldkirchen, Germany Tel: <49> (89) 380 70 0, Fax: <49> (89) 929 30 11

Renesas Technology Hong Kong Ltd. 7/F., North Tower, World Finance Centre, Harbour City, Canton Road, Hong Kong Tel: <852> 2265-6688, Fax: <852> 2375-6836

Renesas Technology Taiwan Co., Ltd. FL 10, #99, Fu-Hsing N. Rd., Taipei, Taiwan Tel: <886> (2) 2715-2888, Fax: <886> (2) 2713-2999

Renesas Technology (Shanghai) Co., Ltd. 26/F., Ruijin Building, No.205 Maoming Road (S), Shanghai 200020, China Tel: <86> (21) 6472-1001, Fax: <86> (21) 6415-2952

Renesas Technology Singapore Pte. Ltd.
1, Harbour Front Avenue, #06-10, Keppel Bay Tower, Singapore 098632 Tel: <65> 6213-0200, Fax: <65> 6278-8001

http://www.renesas.com