Old Company Name in Catalogs and Other Documents

On April 1st, 2010, NEC Electronics Corporation merged with Renesas Technology Corporation, and Renesas Electronics Corporation took over all the business of both companies. Therefore, although the old company name remains in this document, it is a valid Renesas Electronics document. We appreciate your understanding.

Renesas Electronics website: http://www.renesas.com

April 1st, 2010 Renesas Electronics Corporation

Issued by: Renesas Electronics Corporation (http://www.renesas.com)

Send any inquiries to http://www.renesas.com/inquiry.



Notice

- 1. All information included in this document is current as of the date this document is issued. Such information, however, is subject to change without any prior notice. Before purchasing or using any Renesas Electronics products listed herein, please confirm the latest product information with a Renesas Electronics sales office. Also, please pay regular and careful attention to additional and different information to be disclosed by Renesas Electronics such as that disclosed through our website.
- Renesas Electronics does not assume any liability for infringement of patents, copyrights, or other intellectual property rights
 of third parties by or arising from the use of Renesas Electronics products or technical information described in this document.
 No license, express, implied or otherwise, is granted hereby under any patents, copyrights or other intellectual property rights
 of Renesas Electronics or others.
- 3. You should not alter, modify, copy, or otherwise misappropriate any Renesas Electronics product, whether in whole or in part.
- 4. Descriptions of circuits, software and other related information in this document are provided only to illustrate the operation of semiconductor products and application examples. You are fully responsible for the incorporation of these circuits, software, and information in the design of your equipment. Renesas Electronics assumes no responsibility for any losses incurred by you or third parties arising from the use of these circuits, software, or information.
- 5. When exporting the products or technology described in this document, you should comply with the applicable export control laws and regulations and follow the procedures required by such laws and regulations. You should not use Renesas Electronics products or the technology described in this document for any purpose relating to military applications or use by the military, including but not limited to the development of weapons of mass destruction. Renesas Electronics products and technology may not be used for or incorporated into any products or systems whose manufacture, use, or sale is prohibited under any applicable domestic or foreign laws or regulations.
- 6. Renesas Electronics has used reasonable care in preparing the information included in this document, but Renesas Electronics does not warrant that such information is error free. Renesas Electronics assumes no liability whatsoever for any damages incurred by you resulting from errors in or omissions from the information included herein.
- 7. Renesas Electronics products are classified according to the following three quality grades: "Standard", "High Quality", and "Specific". The recommended applications for each Renesas Electronics product depends on the product's quality grade, as indicated below. You must check the quality grade of each Renesas Electronics product before using it in a particular application. You may not use any Renesas Electronics product for any application categorized as "Specific" without the prior written consent of Renesas Electronics. Further, you may not use any Renesas Electronics product for any application for which it is not intended without the prior written consent of Renesas Electronics. Renesas Electronics shall not be in any way liable for any damages or losses incurred by you or third parties arising from the use of any Renesas Electronics product for an application categorized as "Specific" or for which the product is not intended where you have failed to obtain the prior written consent of Renesas Electronics. The quality grade of each Renesas Electronics product is "Standard" unless otherwise expressly specified in a Renesas Electronics data sheets or data books, etc.
 - "Standard": Computers; office equipment; communications equipment; test and measurement equipment; audio and visual equipment; home electronic appliances; machine tools; personal electronic equipment; and industrial robots.
 - "High Quality": Transportation equipment (automobiles, trains, ships, etc.); traffic control systems; anti-disaster systems; anti-crime systems; safety equipment; and medical equipment not specifically designed for life support.
 - "Specific": Aircraft; aerospace equipment; submersible repeaters; nuclear reactor control systems; medical equipment or systems for life support (e.g. artificial life support devices or systems), surgical implantations, or healthcare intervention (e.g. excision, etc.), and any other applications or purposes that pose a direct threat to human life.
- 8. You should use the Renesas Electronics products described in this document within the range specified by Renesas Electronics, especially with respect to the maximum rating, operating supply voltage range, movement power voltage range, heat radiation characteristics, installation and other product characteristics. Renesas Electronics shall have no liability for malfunctions or damages arising out of the use of Renesas Electronics products beyond such specified ranges.
- 9. Although Renesas Electronics endeavors to improve the quality and reliability of its products, semiconductor products have specific characteristics such as the occurrence of failure at a certain rate and malfunctions under certain use conditions. Further, Renesas Electronics products are not subject to radiation resistance design. Please be sure to implement safety measures to guard them against the possibility of physical injury, and injury or damage caused by fire in the event of the failure of a Renesas Electronics product, such as safety design for hardware and software including but not limited to redundancy, fire control and malfunction prevention, appropriate treatment for aging degradation or any other appropriate measures. Because the evaluation of microcomputer software alone is very difficult, please evaluate the safety of the final products or system manufactured by you.
- 10. Please contact a Renesas Electronics sales office for details as to environmental matters such as the environmental compatibility of each Renesas Electronics product. Please use Renesas Electronics products in compliance with all applicable laws and regulations that regulate the inclusion or use of controlled substances, including without limitation, the EU RoHS Directive. Renesas Electronics assumes no liability for damages or losses occurring as a result of your noncompliance with applicable laws and regulations.
- 11. This document may not be reproduced or duplicated, in any form, in whole or in part, without prior written consent of Renesas Electronics
- 12. Please contact a Renesas Electronics sales office if you have any questions regarding the information contained in this document or Renesas Electronics products, or if you have any other inquiries.
- (Note 1) "Renesas Electronics" as used in this document means Renesas Electronics Corporation and also includes its majority-owned subsidiaries.
- (Note 2) "Renesas Electronics product(s)" means any product developed or manufactured by or for Renesas Electronics.



SH7046 Group

DC Motor Control Signal Output

1. Specifications

Waveforms necessary for DC brushless motor control are output as shown in figure 1. The output waveforms are output by chopping the respective pin gate signals and reset-synchronized PWM output.

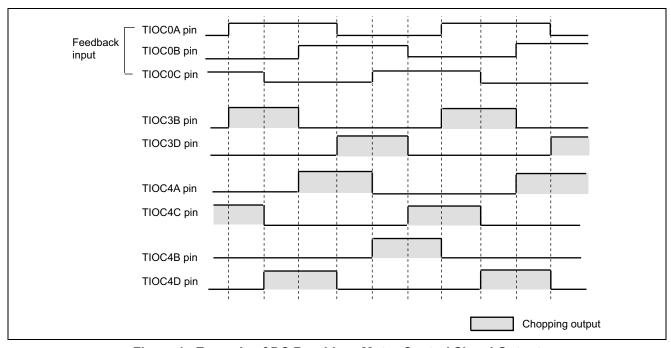


Figure 1 Example of DC Brushless Motor Control Signal Output



2. Functions Used

In this sample task, MTU channels 3 and 4 are used in combination, and 3-phase PWM waveform output is performed with one common transition point in the relationship between the positive phase and negative phase. Gate signals generated from the generated waveforms and feedback input are chopped and output.

Figure 2 shows a block diagram of the MTU as used in this sample task.

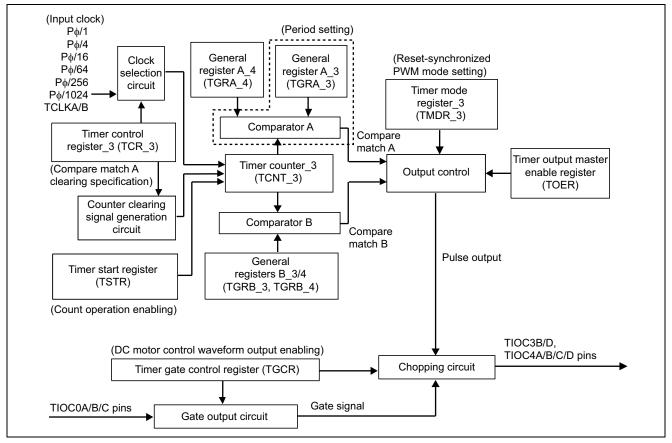


Figure 2 Block Diagram of MTU/ch3, ch4



Table 1 shows the function assignments used in this task. DC motor control waveform output is performed by assigning MTU functions as shown in the table.

Table 1 Function Assignments

Pin or Register Name	Function	Function Assignment
TIOC3B	Pins	Pulse output pins
TIOC3D		
TIOC4A		
TIOC4B		
TIOC4C		
TIOC4D		
TIOC0A	Pins	Feedback signal input pins
TIOC0B		
TIOC0C		
TSTR	Register	Enabling/disabling of ch3, ch4 timer counter operation
TCR_3	Register	Selection of ch3 timer counter clearing source and input clock
TMDR_3	Register	Ch3, ch4 set to operate in reset-synchronized PWM mode
TGRA_3	Register	PWM period setting
TGRB_3	Registers	Output waveform transition timing setting
TGRA_4		
TGRB_4		
TOER	Register	Enabling/disabling of TIOC3B/D and TIOC4A/B/C/D pin timer output
TGCR	Register	Enabling/disabling of DC motor control waveform output



3. Operation

Figure 3 illustrates the principles of operation of this sample task. DC motor control waveform output is performed automatically by hardware. (See the section on positive-phase/negative-phase PWM 3-phase output in this Application Note for information on the principles of reset-synchronized PWM operation.)

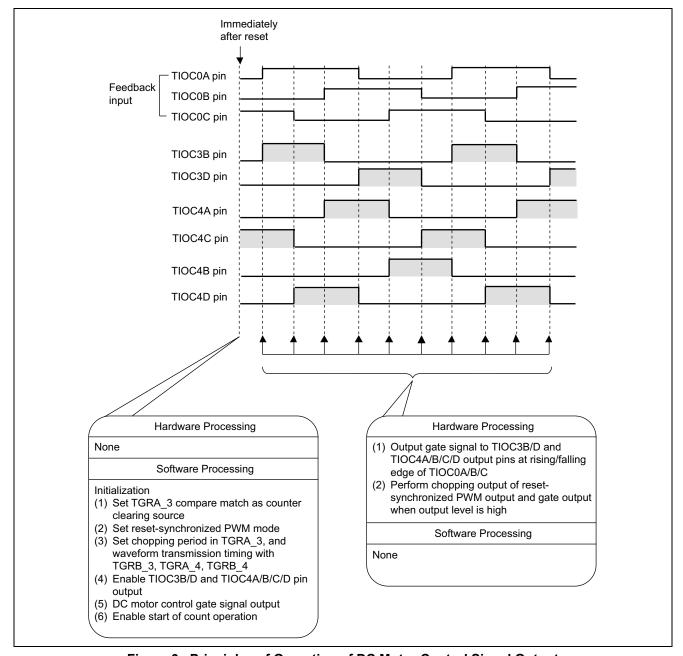


Figure 3 Principles of Operation of DC Motor Control Signal Output



4. Software

(1) Modules

Module Name	Label	Function Assignment
Main routine	dc_3	DC motor control waveform generation

(2) Arguments

Label or		Data		Input/
Register Name	Function Assignment	Length	Module	Output
cycle	Used to set timer value for PWM pulse period	1 word	Main routine	Input
duk1	Used to set TIOC3B/3D output waveform transition timing	_		
duk2	Used to set TIOC4A/4C output waveform transition timing	_		
duk3	Used to set TIOC4B/4D output waveform transition timing	_		

(3) Internal Registers Used

Register Name	Function	Address	Set Value
P_STBY.MSTCR2	MTU module standby mode clearing, and setting of MTU to	H'FFFF861E	H'd2fd
	operational status		
P_PORTE.PEIORL	Sets TIOC3B/D, TIOC4A/B/C/D as output pins	H'FFFF83B4	H'fa00
P_PORTE.PECRL1	Sets TIOC3B/D, TIOC4A/B/C/D as MTU input/output pins	H'FFFF83B8	H'5544
P_MTU34.TCR_3	Selection of timer counter clearing source and input clock	H'FFFF8200	H'20
P_MTU34.TOCR	Enabling of toggle output synchronized with PWM period, and	H'FFFF820B	H'03
	positive-phase/negative-phase output level setting		
P_MTU34.TGRA_3	PWM period setting	H'FFFF8218	cycle
P_MTU34.TGRB_3	Used to set TIOC3B, TIOC3D output waveform transition timing	H'FFFF821A	duk1
P_MTU34.TGRA_4	Used to set TIOC4A, TIOC4C output waveform transition timing	H'FFFF821C	duk2
P_MTU34.TGRB_4	Used to set TIOC4B, TIOC4D output waveform transition timing	H'FFFF821E	duk3
P_MTU34.TOER	Sets TIOC3B/3D, TIOC4A/4B/4C/4D as MTU output pins	H'FFFF820A	H'ff
P_MTU34.TMDR_3	Sets reset-synchronized PWM mode	H'FFFF8202	H'c8
P_MTU34.TGCR	Enables DC motor control waveform output	H'FFFF820D	H'70

(4) RAM Used

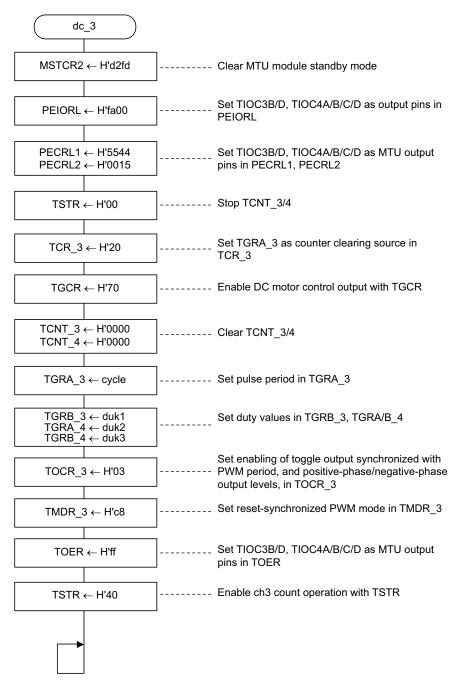
This sample task does not use any RAM apart from the arguments.

Note: SH7046 header file names are used for register label names.



5. Flowcharts

(1) Main routine





6. Program Listing

```
/*----*/
                     INCLUDE FILE
/*-----*/
#include <machine.h>
#include "iodefine_7046.h"
/*----*/
                      PROTOTYPE
/*----*/
void dc_3(void);
/*----*/
                      RAM ALLOCATION
/*-----*/
#define cycle (*(unsigned short *)0xffffd000)
#define duk1
              (*(unsigned short *)0xffffd002)
#define duk2
               (*(unsigned short *)0xffffd004)
#define duk3
               (*(unsigned short *)0xffffd006)
/*----*/
                       MAIN PROGRAM
/*----*/
void dc_3(void)
 P_STBY.MSTCR2.WORD = 0xd2fd;
                         /* MTU module stop mode clear */
                         /* TIOC3B/D,TIOC4A/B/C/D output */
 P_PORTE.PEIORL.WORD = 0xfa00;
 P_PORTE.PECRL1.WORD = 0x5544; /* TIOC3B/D,TIOC4A/B/C/D output */
P_PORTE.PECRL2.WORD = 0x0015; /* TIOC0A/B/C input */
 P_MTU34.TSRT.BYTE = 0x00;
 P_MTU34.TCR_3.BYTE = 0x20; /* timer clear input capture TGRA_3 */
 P_MTU34.TGCR.BYTE = 0x70; /* set DC motor output */
 P_MTU34.TCNT_3 = 0x0000; /* set timer counter3 0x0000 */ P_MTU34.TCNT_4 = 0x0000; /* set timer counter4 0x0000 */
 P_MTU34.TGRA_3 = cycle;
                     /* period set */
 P_MTU34.TGRB_3 = duk1;
                     /* duty set */
 P_MTU34.TGRA_4 = duk2;
 P_MTU34.TGRB_4 = duk3;
 P_MTU34.TOCR.BYTE = 0x03; /* set output level */
 P_MTU34.TMDR_3.BYTE = 0xc8; /* reset-synchronized pwm mode */
 P_MTU34.TOER.BYTE = 0xff; /* set timer3,4 output */
 P_MTU34.TSTR.BYTE = 0x40;
                     /* start timer3 */
```



Keep safety first in your circuit designs!

1. Renesas Technology Corp. puts the maximum effort into making semiconductor products better and more reliable, but there is always the possibility that trouble may occur with them. Trouble with semiconductors may lead to personal injury, fire or property damage. Remember to give due consideration to safety when making your circuit designs, with appropriate measures such as (i) placement of substitutive, auxiliary circuits, (ii) use of nonflammable material or (iii) prevention against any malfunction or mishap.

Notes regarding these materials

- These materials are intended as a reference to assist our customers in the selection of the Renesas Technology Corp. product best suited to the customer's application; they do not convey any license under any intellectual property rights, or any other rights, belonging to Renesas Technology Corp. or a third party.
- 2. Renesas Technology Corp. assumes no responsibility for any damage, or infringement of any third-party's rights, originating in the use of any product data, diagrams, charts, programs, algorithms, or circuit application examples contained in these materials.
- 3. All information contained in these materials, including product data, diagrams, charts, programs and algorithms represents information on products at the time of publication of these materials, and are subject to change by Renesas Technology Corp. without notice due to product improvements or other reasons. It is therefore recommended that customers contact Renesas Technology Corp. or an authorized Renesas Technology Corp. product distributor for the latest product information before purchasing a product listed herein.
 - The information described here may contain technical inaccuracies or typographical errors. Renesas Technology Corp. assumes no responsibility for any damage, liability, or other loss rising from these inaccuracies or errors.
 - Please also pay attention to information published by Renesas Technology Corp. by various means, including the Renesas Technology Corp. Semiconductor home page (http://www.renesas.com).
- 4. When using any or all of the information contained in these materials, including product data, diagrams, charts, programs, and algorithms, please be sure to evaluate all information as a total system before making a final decision on the applicability of the information and products. Renesas Technology Corp. assumes no responsibility for any damage, liability or other loss resulting from the information contained herein.
- 5. Renesas Technology Corp. semiconductors are not designed or manufactured for use in a device or system that is used under circumstances in which human life is potentially at stake. Please contact Renesas Technology Corp. or an authorized Renesas Technology Corp. product distributor when considering the use of a product contained herein for any specific purposes, such as apparatus or systems for transportation, vehicular, medical, aerospace, nuclear, or undersea repeater use.
- 6. The prior written approval of Renesas Technology Corp. is necessary to reprint or reproduce in whole or in part these materials.
- 7. If these products or technologies are subject to the Japanese export control restrictions, they must be exported under a license from the Japanese government and cannot be imported into a country other than the approved destination.
 - Any diversion or reexport contrary to the export control laws and regulations of Japan and/or the country of destination is prohibited.
- 8. Please contact Renesas Technology Corp. for further details on these materials or the products contained therein.