

# RL78/G13 Group

Multiple PWM generation using DMA

R01AN1023EJ0100 Rev. 1.00 Mar 31, 2012

## Introduction

In some applications it is required to have a small package with more PWM outputs than available in hardware in the device. The purpose of this application note is to show how to use a Timer and a DMA controller to generate additional PWM outputs.

## **Target Device**

This application has been tested using RL78/G13 target board (QB-R5F100LE-TB) but it is easily portable to any other RL78 device having a DMA unit.

This example uses Timer TAU (Timer Array Unit) 0 Channel 0 and DMA Channel 0 but any other Timer or DMA channel can be used.

#### **Related Application Note**

Please refer to the following application note, on which this application note is based:

• RL78/G13 Multiple PWM generation using DMA (R01AN0717EE0100) Application Note

#### Contents

1.	Multiple PWM Generation	. 2
2.	Peripheral architecture used for this application	.6
3.	Conclusion	.7
4.	Flowcharts	.7
5.	Appendix: Code listing	. 8



## 1. Multiple PWM Generation

#### 1.1 The DMA

The Direct Memory Access controller, or DMA controller, is a peripheral that transfers data between the peripheral hardware supporting DMA, SFRs, and internal RAM without using the CPU. As a result, the normal internal operation of the CPU and data transfer can be executed in parallel allowing simultaneous transfer between the SFR and internal RAM, In addition, real-time control using communication, timer, and A/D can also be implemented.

In this application note eight separate PWM outputs are generated. However more could be added with minor modifications by using additional DMA channels. It is important to note that the PWM outputs have the same time base, so are not fully independent.

The DMA is activated by a peripheral function interrupt to perform data transfers. The DMA and CPU use the same bus, with the DMA taking bus priority over the CPU. Before use, the DMA controller needs a specific configuration to be initialized. This configuration includes a transfer source address, a transfer destination address and operating modes which are allocated in the DMA control registers.

#### 1.2 Application overview

In this application an internal DMA channel is used to modify the contents of the Port7 data register in order to generate the PWM outputs.

Timer TAU (Timer Array Unit) in interval timer mode is used as the trigger source for DMA channel 0 configuration. The frequency of update of the PWM outputs is defined by the Timer TAU Unit 0 Channel 0 period. DMA transfers data from a RAM table, which is updated by the MCU application software, to the P7 port register.

Such operation described in **Figure 1** could also be used to generate specific signals for applications such as High brightness LED drive control, for example.



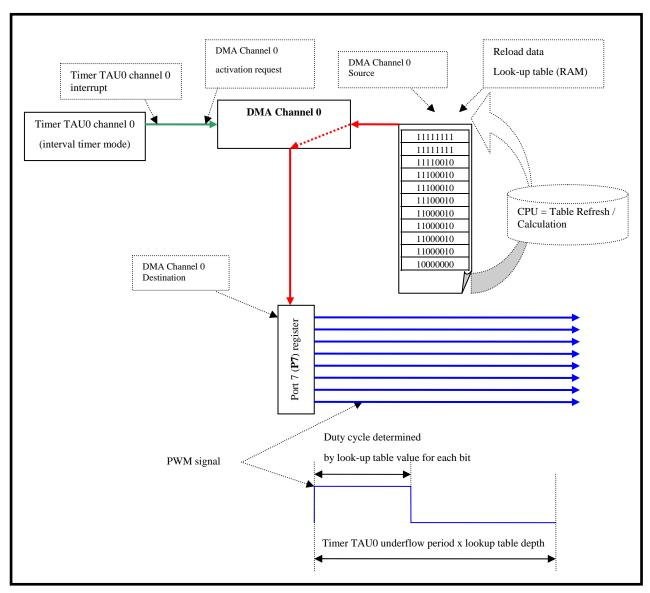


Figure 1 Operation Block Diagram

## 1.3 Principle

The DMA Channel 0 is configured in order to automatically transfer data from a "PWM look-up table" in RAM memory to the I/O port. The DMA counter is re-initialized by the CPU upon reaching the end of table after the DMA end of transfers interrupt is generated.

The required PWM resolution defines the depth of the "PWM look-up table". Each PWM output is updated at each Timer TAU0 Channel 0 interrupt (here after called "time unit"). In this application note and code example, an arbitrary choice was made for 8-bit resolution and 8 PWM outputs to port P7, so 256 bytes are needed for the output RAM data.

The "time unit" is defined by Timer TAU0 Channel 0 which triggers DMA Channel 0 at each underflow.

The frequency of the PWM outputs is therefore determined by the frequency of update and the length of the table in RAM used to output to the P7 port register.

PWM frequency = 1/ ((TAU0 Channel 0 period) x (PWM look-up table size in bytes))



#### **1.4 PWM look up table organization**

For easier understanding of the PWM Look-up table stored in RAM that the DMA Channel 0 accesses, lets assume 8 PWM outputs are implemented to port P7 and 16 values are used, so the PWM will have a 4-bit resolution.**Table 1** shows a representation of RAM data which is transferred automatically every Timer TAU0 Channel 0 underflow period to P7 data register by the DMA. The relationship between the table values and PWM output generated is as shown in **Figure 2**. The coloured highlighted values indicate where a change in the PWM state occurs.

In this example, bit 7 (b7) will be output to port 7.7, bit 6 (b6) will be output to port 7.6 and bit 1 (b1) will be output to port 7.1.

An advantage for using the look-up table method is to permit different PWM frequencies for each output channel, using the same time base. Very flexible PWM waveforms can be created based on the PWM Look-up table data, extending the functionality from basic PWM to enhanced waveform generation.

The main function of the CPU is the initialization or modification of values in the table. Once this task is done, the DMA performs the transfer of data from the PWM Look-up table to the port independently.

#### Table 1 PWM Look-up table organization in RAM memory

Table index		L	ook-up	table	data (	n RAM	/1)	
(address per each time	b7	b6	b5	b4	b3	b2	b1	b0
base)	07	00	00	04	03	02		00
0	1	0	Х	Х	Х	Х	1	Х
1	1	0	Х	Х	Х	Х	1	Х
2	1	0	Х	Х	Х	Х	1	Х
3	1	0	Х	Х	Х	Х	1	Х
4	1	1	Х	Х	Х	Х	1	Х
5	1	1	Х	Х	Х	Х	1	Х
6	1	1	Х	Х	Х	Х	1	Х
7	0	1	Х	Х	Х	Х	1	Х
8	0	0	Х	Х	Х	Х	1	Х
9	0	0	Х	Х	Х	Х	1	Х
10	0	0	Х	Х	Х	Х	1	Х
11	0	0	Х	Х	Х	Х	1	Х
12	0	1	Х	Х	Х	Х	1	Х
13	0	1	Х	Х	Х	Х	0	Х
14	0	1	Х	Х	Х	Х	0	Х
15	0	1	Х	Х	Х	Х	0	Х



**Figure 2** shows how the port outputs respond to the data values in the PWM Look-up table after transfer by the DMA. For clarity colored vertical dotted lines are shown where the outputs change state corresponding to the same colored values in PWM loop-up **Table 1**.

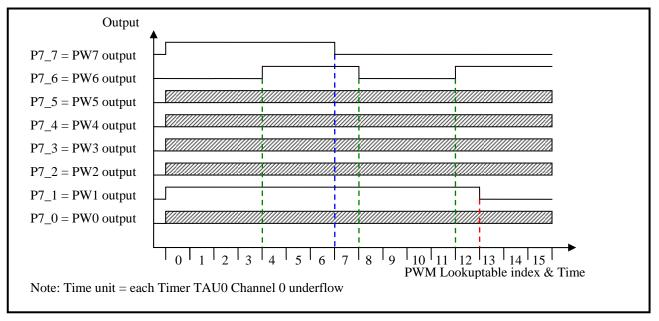


Figure 2 Port output states & PWM Look-up table relationship during DMA transfers

## 1.5 PWM look-up table calculation

Initialization of the PWM loop-up table is fairly straight forward. In the application software, for each PWM channel number, the look-up table has to be set to 1 from index 0 to N (which indicates high level of each PWM), and then cleared from index N+1 to the maximum index of table. Therefore, let's take an example that the PWM output number 7 is to set with a new value: 156. Let's assume in this example that the PWM resolution is 8-bit, here the PWM look-up table requires 256 entries or indexes. In this case, application software initializes the look-up table as described below:

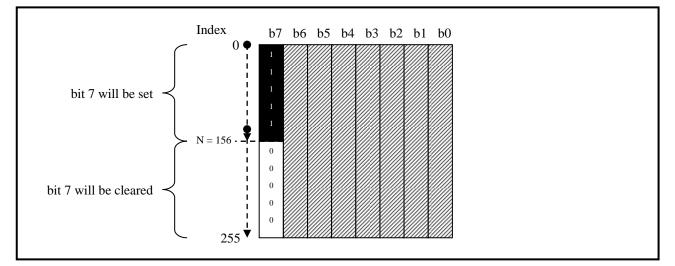


Figure 3 PWM Look-up table initialization for PWM generation

It is also possible to generate other signals waveforms by changing the values in the look-up table, as example programmable wait one-shot signal generation.



## 2. Peripheral architecture used for this application

#### 2.1 Timer TAU0 Channel 0, operation timing in interval timer mode

The RL78/G13 has a number of timers integrated. The timer array unit has eight 16-bit timers. Each 16-bit timer is called a channel and can be used as an independent timer. Timer Array Unit 0 Channel 0 in interval timer mode is selected to trigger the DMA. In this mode TAU counts an internally generated count source and can be used as a reference timer that generates INTTM00 (timer interrupt) at fixed intervals. When the timer underflows, the contents of the TDR00 register is copied into the count source register and the count is then continued, as shown in the **Figure 4**.

The interrupt generation period can be calculated by the following expression:

Generation period of INTTM0n (timer interrupt) = Period of count clock x (Set value of TDR0n + 1)

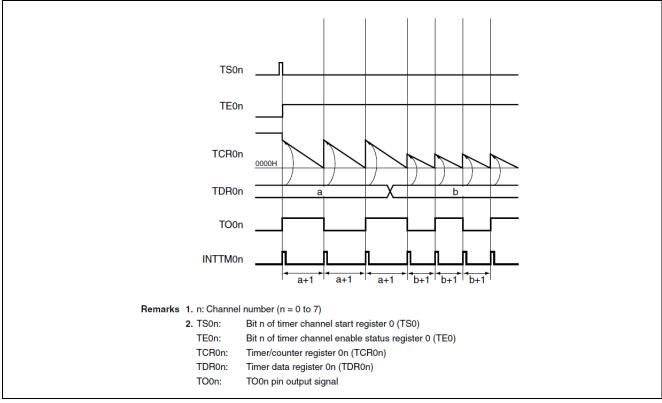


Figure 4 Operating Example of TAU when Counter Value (TDR0n) is Rewritten during Count Operation

The underflow period of TAU is the base of DMA activation for PWM generation in this application note. In addition, TAU configuration has to be carried out with consideration to its underflow frequency as this has an impact on the internal bus load. In other terms more frequently transfers are done, less bus bandwidth is left for CPU activity.

## 2.2 DMA, operation and configuration

When a software trigger (STG0 for DMA Channel 0) or a start source trigger specified by the IFC03 to IFC00 bits is input, a DMA transfer is started. At each trigger i.e. TAU0 Channel 0 underflow, the DMA transfers data from source address to destination address accordingly with registers DMC0 (DMA channel 0 mode control), DRC0 (DMA channel 0 operation control) and DBC0 (DMA channel 0 count) settings.

Here are the main RL78/G13 DMA characteristics and impact in this application note:

- The unit of transfer can be 8 or 16 bits. In this application note, the output port for PWM generation is port 7, as a consequence size of transfer is 8 bits.
- The maximum number of transfers is 1024. Each time a DMA transfer has been executed, a register representing this number is automatically decremented. It is the DBC0 register. By reading this DBC0 register during DMA



transfer, the remaining number transfer remaining can be indentified. However, this register cannot be modified by the application software during DMA transfer. In this application example, the number of transfer is chosen as 256.

- The Transfer type is 2-cycle as one transfer is processed in 2 clocks and the CPU stops during that processing.
- The transfer mode available with RL78/G13 DMA is single-transfer. In other words, at each trigger one transfer of data (8 or 16 bit) is done.
- The request for transfer is selectable from different peripheral hardware interrupts like A/D converter, serial interface and as in this application example timer TAU0 Channel 0.
- The transfer takes place between internal RAM and SFR.

### 2.3 Increasing PWM resolution

The number of transfers in this application example was selected to be 256, which equals 8-bit resolution for each PWM output.

The maximum PWM resolution is 10-bit, which corresponds to the maximum number of 1024 DMA transfers.

DMA operation and timings have to be taken in consideration as they impact the internal bus bandwidth and PWM generation capability.

#### 2.4 Bus load

2 cycles are needed for each transfer every Timer TAU0 Channel 0 underflow. In addition DMA Channel 0 has to be reconfigured at each completion of total transfer). The DMA re-initialization is done in the DMA Channel 0 interrupt service routine.

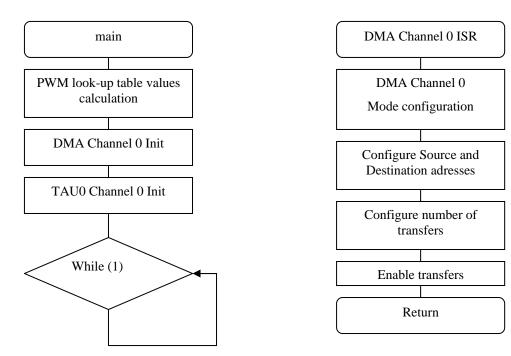
### 3. Conclusion

Use of the DMA, an I/O port and a PWM look-up table allows for additional PWM channels to be implemented at no additional cost.

Eight PWM's with 8-bit resolution at 2kHz can easily be produced, using a single DMA channel, an 8-bit I/O port, 1 timer and less than 10% CPU bus bandwidth (2cycles for transfer every Timer TAU0 Channel 0 underflow and DMA Channel 0 reconfiguration every 256 transfers).

Care has to be taken, though, that the frequency of the PWMs allows sufficient bandwidth for the CPU to execute the application software without impact.

### 4. Flowcharts





### 5. Appendix: Code listing

```
void main(void)
{
    unsigned char i;
    int bit_number,k;
    __low_level_init();
   EI();//enable interrupt
    /* Set initial values for the 8 PWM channels */
   pwm_dutycycle[0] = 1;
    pwm_dutycycle[1] = 64;
   pwm_dutycycle[2] = 96;
   pwm_dutycycle[3] = 128;
   pwm_dutycycle[4] = 160;
   pwm_dutycycle[5] = 192;
   pwm_dutycycle[6] = 224;
   pwm_dutycycle[7] = 250;
    /* Scan 8 PWM channels */
    for (i=0,bit_number=1;i<8;i++)</pre>
    {
            /* Start at high value */
            k = MAX_TABLE-1;
            /* if PWM register content is different from highest value */
            if(pwm_dutycycle[i] < MAX_TABLE-1)</pre>
            {
                    for(;k>=pwm_dutycycle[i];k--)
                     {
                             /* Clear bit to zero (0) from Max-table to PWM value */
                             PWM0_7[k] &= ~bit_number;
                     }
            }
            if(pwm_dutycycle[i]>0)
            {
                    for(;k>=0;k--)
                     {
                             /* Set bit to one (1) from PWM value to 0 */
                             PWM0_7[k] |= bit_number;
                     }
            }
            /* Next bit position */
            bit_number <<= 1;</pre>
    }
   DMA0_Init();
    TAU00_Init();
   while(1);
}
```



#### RL78/G13 Group

```
* Function Name : DMA0_Init
* Description : DMA Channel 0 initialization
* Argument : none
* Return Value : none
* Calling Functions : none
void DMA0_Init(void)
{
  /* DMA operation enable
 b7 DMA operation enable bit
 b6:b1 Reserved set to 0
 b0 DMA transfer mode bit */
  DRC0 = 0x80;
 NOP();// no operation
 NOP();// no operation
 /* Disable INTDMA0 interrupt */
 DMAMK0 = 1U;
 /* Set INTDMA0 low priority */
 DMAPR10 = 1U;
 DMAPR00 = 1U;
 /* Configure DMA
 b7 DMA transfer start software trigger
 b6 Selection of DMA transfer direction : RAM to SFR
 B5 Specification of transfer data size for DMA transfer : 8 bits
 B4 Pending of DMA transfer
 b3:b0 Selection of DMA start source (IFC03-0) : INTTM00 */
 DMC0 = 0x42;
 /* Configure DMA Channel 0 SFR address register : Port 7 */
 DSA0 = 0x07;
 /* Configure DMA Channel 0 RAM address register : PWM0_7[MAX_TABLE] look-up table */
 DRA0 = (unsigned short)&PWM0_7;
 /* Configure DMA Channel 0 byte count register : 256 */
 DBC0 = 0 \times 0100;
 /* Clear INTDMA0 interrupt flag */
 DMAIFO = OU;
 /* Enable INTDMA0 interrupt */
 DMAMK0 = 0U;
 /* Start DMA Channel 0 operations */
 DST0 = 1U;
}
```



#### RL78/G13 Group

```
* Function Name : TAU00_Init
* Description : TAU Unit 0 Channel 0 initialization
* Argument : none
* Return Value : none
* Calling Functions : none
void TAU00_Init(void)
{
 /* Supplies input clock to TAU Unit 0 */
 TAU0EN = 1U;
 /* Configure format of Timer Clock Select register : fClk */
 TPS0 = 0x0000;
 /* Stop all channels */
 TTO = 0xOAFF;
 /* Configure TAU0 Channel 0 in Interval timer mode */
 TMR00 = 0 \times 0000;
 /* Configure TAU0 Channel 0 period for PWM frequency around 2kHz */
 TDR00 = 0 \times 003E;
 /* Enable operation (start) trigger of channel 0 */
 TSO |= 0x0001;
}
* Function Name : DMA0_isr
* Description : DMA Channel 0 interrupt service routine, relaunch each PWM period
* Argument : none
* Return Value : none
* Calling Functions : none
                               ___interrupt void DMA0_isr(void)
{
 /* Configure DMA
 b7 DMA transfer start software trigger
 b6 Selection of DMA transfer direction : RAM to SFR
 B5 Specification of transfer data size for DMA transfer : 8 bits
 B4 Pending of DMA transfer
 b3:b0 Selection of DMA start source (IFC03-0) : INTTM00 */
 DMC0 = 0x42;
 /* Configure DMA Channel 0 SFR address register : Port 7 */
 DSA0 = 0x07;
 /* Configure DMA Channel 0 RAM address register : PWM0_7[MAX_TABLE] look-up table */
 DRA0 = (unsigned short)&PWM0_7;
 /* Configure DMA Channel 0 byte count register : 256 */
 DBC0 = 0x0100;
 /* Start DMA Channel 0 operations */
 DST0 = 1U;
```



Website and Support Renesas Electronics Website http://www.renesas.com/

Inquiries

http://www.renesas.com/inquiry

All trademarks and registered trademarks are the property of their respective owners.



## **Revision Record**

		Descript	lion	
Rev.	Date	Page	Summary	
1.00	March 31, 2012	_	First edition issued	

## General Precautions in the Handling of MPU/MCU Products

The following usage notes are applicable to all MPU/MCU products from Renesas. For detailed usage notes on the products covered by this manual, refer to the relevant sections of the manual. If the descriptions under General Precautions in the Handling of MPU/MCU Products and in the body of the manual differ from each other, the description in the body of the manual takes precedence.

- 1. Handling of Unused Pins
  - Handle unused pins in accord with the directions given under Handling of Unused Pins in the manual.
    - The input pins of CMOS products are generally in the high-impedance state. In operation with an unused pin in the open-circuit state, extra electromagnetic noise is induced in the vicinity of LSI, an associated shoot-through current flows internally, and malfunctions occur due to the false recognition of the pin state as an input signal become possible. Unused pins should be handled as described under Handling of Unused Pins in the manual.
- 2. Processing at Power-on

The state of the product is undefined at the moment when power is supplied.

 The states of internal circuits in the LSI are indeterminate and the states of register settings and pins are undefined at the moment when power is supplied.

In a finished product where the reset signal is applied to the external reset pin, the states of pins are not guaranteed from the moment when power is supplied until the reset process is completed. In a similar way, the states of pins in a product that is reset by an on-chip power-on reset function are not guaranteed from the moment when power is supplied until the power reaches the level at which resetting has been specified.

- 3. Prohibition of Access to Reserved Addresses
  - Access to reserved addresses is prohibited.

The reserved addresses are provided for the possible future expansion of functions. Do not access
these addresses; the correct operation of LSI is not guaranteed if they are accessed.

4. Clock Signals

After applying a reset, only release the reset line after the operating clock signal has become stable. When switching the clock signal during program execution, wait until the target clock signal has stabilized.

- When the clock signal is generated with an external resonator (or from an external oscillator) during a reset, ensure that the reset line is only released after full stabilization of the clock signal. Moreover, when switching to a clock signal produced with an external resonator (or by an external oscillator) while program execution is in progress, wait until the target clock signal is stable.
- 5. Differences between Products

Before changing from one product to another, i.e. to one with a different type number, confirm that the change will not lead to problems.

— The characteristics of MPU/MCU in the same group but having different type numbers may differ because of the differences in internal memory capacity and layout pattern. When changing to products of different type numbers, implement a system-evaluation test for each of the products.

	Notice
	Ill information included in this document is current as of the date this document is issued. Such information, however, is subject to change without any prior notice. Before purchasing or using any Renesas
	Electronics products listed herein, please confirm the latest product information with a Renesas Electronics sales office. Also, please pay regular and careful attention to additional and different information to additional and different information to additional and different information to additional addi
	e disclosed by Renesas Electronics such as that disclosed through our website. Renesas Electronics does not assume any liability for infringement of patents, copyrights, or other intellectual property rights of third parties by or arising from the use of Renesas Electronics products or
1	echnical information described in this document. No license, express, implied or otherwise, is granted hereby under any patients, copyrights or other intellectual property rights of Renesas Electronics or there.
	nures. Jou should not alter, modify, copy, or otherwise misappropriate any Renesas Electronics product, whether in whole or in part.
	Descriptions of circuits, software and other related information in this document are provided only to illustrate the operation of semiconductor products and application examples. You are fully responsible for
1	he incorporation of these circuits, software, and information in the design of your equipment. Renesas Electronics assumes no responsibility for any losses incurred by you or third parties arising from the
	use of these circuits, software, or information.
	When exporting the products or technology described in this document, you should comply with the applicable export control laws and regulations and follow the procedures required by such laws and
	egulations. You should not use Renesas Electronics products or the technology described in this document for any purpose relating to military applications or use by the military, including but not limited to
	he development of weapons of mass destruction. Renesas Electronics products and technology may not be used for or incorporated into any products or systems whose manufacture, use, or sale is prohibited under any applicable domestic or foreign laws or regulations.
	Non-solution and any opphases connected in origination or regulations. Renease Electronics has used reasonable care in preparing the information included in this document, but Renease Electronics does not warrant that such information is error free. Renease Electronics
	assumes no liability whatsoever for any damages incurred by you resulting from errors in or omissions from the information included herein.
. 1	tenesas Electronics products are classified according to the following three quality grades: "Standard", "High Quality", and "Specific". The recommended applications for each Renesas Electronics produc
	lepends on the product's quality grade, as indicated below. You must check the quality grade of each Renesas Electronics product before using it in a particular application. You may not use any Renesas
	Electronics product for any application categorized as "Specific" without the prior written consent of Renessas Electronics. Further, you may not use any Renessas Electronics product for any application for any application for the second se
	which it is not intended without the prior written consent of Renesas Electronics. Renesas Electronics shall not be in any way liable for any damages or losses incurred by you or third parties arising from the set of any Renesas Electronics product for an application categorized as "Specific" or for which the product is not intended where you have failed to obtain the prior written consent of Renesas Electronics.
	the quality reinstate of each Renease Electronics product is "shared" unless the wine reinstance of the results of each Renease Electronics and a special and a special and a special strain material and a special strain material and a special strain material strain and a special strain material strain and a special strain and a special strain and a special strain material strain and a special strain and a special strain and a special strain and a special strain material strain and a special strain and a special strain and a special strain and a special strain material strain and a special strain and a special strain and a special strain and a special strain material strain and a special strain
	Standard*: Computers; office equipment; communications equipment; test and measurement equipment; audio and visual equipment; home electronic appliances; machine tools;
	personal electronic equipment; and industrial robots.
	High Quality": Transportation equipment (automobiles, trains, ships, etc.); traffic control systems; anti-disaster systems; anti-crime systems; safety equipment; and medical equipment not specifically
	designed for life support.
	Specific*: Aircraft; aerospace equipment; submersible repeaters; nuclear reactor control systems; medical equipment or systems for life support (e.g. artificial life support devices or systems), surgical implantations, or healthcare intervention (e.g. excision, etc.), and any other applications or purposes that pose a direct threat to human life.
3. `	implementations, or mean-rate mervement (e.g. exclasm; etc.), and any other approxematic or purposes and pose a mean fore and interact or numeration mean time.
	ange, movement power voltage range, heat radiation characteristics, installation and other product characteristics. Renesas Electronics shall have no liability for malfunctions or damages arising out of the
	ise of Renesas Electronics products beyond such specified ranges.
). <i>I</i>	Ithough Renesas Electronics endeavors to improve the quality and reliability of its products, semiconductor products have specific characteristics such as the occurrence of failure at a certain rate and
	nalfunctions under certain use conditions. Further, Renesas Electronics products are not subject to radiation resistance design. Please be sure to implement safety measures to guard them against the
	ossibility of physical injury, and injury or damage caused by fire in the event of the failure of a Renesas Electronics product, such as safety design for hardware and software including but not limited to
	edundancy, fire control and malfunction prevention, appropriate treatment for aging degradation or any other appropriate measures. Because the evaluation of microcomputer software alone is very difficu
	ilease evaluate the safety of the final products or system manufactured by you. Ilease contact a Renesas Electronics sales office for details as to environmental matters such as the environmental compatibility of each Renesas Electronics product. Please use Renesas Electronics
10. I 11. T	Please contact a Renesas Electronics sales office for details as to environmental matters such as the environmental compatibility of each Renesas Electronics product. Please use Renesas Electronics
10. I 11. <sup>-</sup> 12. I (Note	Nease contact a Renesas Electronics sales office for details as to environmental matters such as the environmental compatibility of each Renesas Electronics product. Please use Renesas Electronics products in compliance with all applicable laws and regulations that regulate the inclusion or use of controlled substances, including without limitation, the EU RoHS Directive. Renesas Electronics assumes to liability for damages or losses occurring as a result of your noncompliance with applicable laws and regulations. This document may not be reproduced or duplicated, in any form, in whole or in part, without prior written consent of Renesas Electronics. Neases Electronics assumes the applicable asses contact a Renesas Electronics sales office if you have any questions regarding the information contained in this document or Renesas Electronics products, or if you have any other inquiries.
10. I 11. <sup>-</sup> 12. I Note	Prease contact a Renesas Electronics sales office for details as to environmental matters such as the environmental compatibility of each Renesas Electronics product. Please use Renesas Electronics assumes  to liability for damages or losses occurring as a result of your noncompliance with applicable laws and regulations that regulate the inclusion or use of controlled substances, including without limitation, the EU RoHS Directive. Renesas Electronics assumes  to liability for damages or losses occurring as a result of your noncompliance with applicable laws and regulations.  Phis document may not be reproduced or duplicated, in any form, in whole or in part, without prior written consent of Renesas Electronics.  Phieses contact a Renesas Electronics sales office if you have any questions regarding the information contained in this document or Renesas Electronics products, or if you have any other inquiries.  Phieses Electronics' as used in this document means Renesas Electronics Corporation and also includes its majority-owned subsidiaries.  Phieses Electronics product(s)' means any product developed or manufactured by or for Renesas Electronics.  Renesas Electronics is product(s)' means any product developed or manufactured by or for Renesas Electronics.  Renesas Electronics is product(s)' means any product developed or manufactured by or for Renesas Electronics.  Renesas Electronics is product(s)' means any product developed or manufactured by or for Renesas Electronics.  Renesas Electronics is product(s)' means any product developed or manufactured by or for Renesas Electronics.  Renesas Electronics is a result of the information contained in this document or Renesas Electronics.  Renesas Electronics is product(s)' means any product developed or manufactured by or for Renesas Electronics.  Renesas Electronics is producted in the information contained in the infor
10. I 11. <sup>-</sup> (Note (Note	these contact a Renesas Electronics sales office for details as to environmental matters such as the environmental compatibility of each Renesas Electronics product. Please use Renesas Electronics assumes to liability for damages or losses occurring as a result of your noncompliance with applicable laws and regulations that regulate the inclusion or use of controlled substances, including without limitation, the EU RoHS Directive. Renesas Electronics assumes to liability for damages or losses occurring as a result of your noncompliance with applicable laws and regulations. This document may not be reproduced or duplicated, in any form, in whole or in part, without prior written consent of Renesas Electronics. These contact a Renesas Electronics' as used in this document means Renesas Electronics Corporation and also includes its majority-owned subsidiaries. The asses Electronics product(s)' means any product developed or manufactured by or for Renesas Electronics. The Renesas Electronics product(s)' means any product developed or manufactured by or for Renesas Electronics. The Renesas Electronics Product(s)' means any product developed or manufactured by or for Renesas Electronics. The Renesas Electronics Corporation and Electronics. The Renesas Electronics Corporation as the environmental electronics for the environmental electronics. The Renesas Electronics Corporation are electronics
10. 1 11. <sup>-</sup> 12. 1 Note Note	the ase contact a Renesas Electronics sales office for details as to environmental matters such as the environmental compatibility of each Renesas Electronics product. Please use Renesas Electronics assumes to labelity for damages or losses occurring as a result of your noncompliance with applicable laws and regulations that regulate the inclusion or use of controlled substances, including without limitation, the EU RoHS Directive. Renesas Electronics assumes to labelity for damages or losses occurring as a result of your noncompliance with applicable laws and regulations. This document may not be reproduced or duplicated, in any form, in whole or in part, without prior written consent of Renesas Electronics. The ace contact a Renesas Electronics assumed in this document means Renesas Electronics assumed to this document means Renesas Electronics assumed to the reproduced or duplicated and any questions regarding the information contained in this document or Renesas Electronics as used in this document means Renesas Electronics Corporation and also includes its majority-owned subsidiaries. (2) "Renesas Electronics product(s)" means any product developed or manufactured by or for Renesas Electronics. (3) "Renesas Electronics Corporation (4) "Bease Electronics Corporation (5) "Renesas Electronics Corporation (5) "Renesas Electronics Corporation (5) "Renesas Electronics Corporation (5) "thtp://www.renesas.com/" for the latest and detailed information. (5) "thtp://www.renesas.com/" for the latest and detailed information. (5) "thtp://www.renesas.com/" for the latest and detailed information. (5) "the price inc. (5) "the p
10. 1 11 12. 1 12. 1 Note Note Note	these contact a Renesas Electronics sales office for details as to environmental matters such as the environmental compatibility of each Renesas Electronics product. Please use Renesas Electronics assume to lability for damages or losses occuring as a result of your noncompliance with applicable laws and regulations that regulate the inclusion or use of controlled substances, including without limitation, the EU RoHS Directive. Renesas Electronics assume to lability for damages or losses occuring as a result of your noncompliance with applicable laws and regulations. This document may not be reproduced or duplicated, in any form, in whole or in part, without prior written consent of Renesas Electronics. Products, or if you have any other inquiries. 1) "Renesas Electronics also office if you have any questions regarding the information contained in this document or Renesas Electronics product(s)" means any product developed or manufactured by or for Renesas Electronics. 2) "Renesas Electronics product(s)" means any product developed or manufactured by or for Renesas Electronics. 2) "Renesas Electronics Corporation and also includes its majority-owned subsidiaries. 2) "Renesas Electronics product(s)" means any product developed or manufactured by or for Renesas Electronics. 2) "Renesas Electronics Product(s)" means any product developed or manufactured by or for Renesas Electronics. 2) "Renesas Electronics Corporation and also includes its majority-owned subsidiaries. 2) "Renesas Electronics Corporations. 2) "Renesas Electronics Corporation and Electronics. 2) "Renesas Electronics for duplicable information. 3) "Developed or manufactured by or for Renesas Electronics. 3) "Renesas Electronics Corporation. 3) "Interview.renesas.com/" for the latest and detailed information. 3) "Renesas Electronics Corporation. 3) "Interview.renesas.com/" for the latest and detailed information. 3) "Better for the latest and detailed information. 3) "Better for the latest and detailed information. 3) "Better for the latest and detai
AL	Nease contact a Renesas Electronics sales office for details as to environmental matters such as the environmental compatibility of each Renesas Electronics product. Please use Renesas Electronics assume to lability for damages or losses occuring as a result of your noncompliance with applicable laws and regulations that regulate the inclusion or use of controlled substances, including without limitation, the EU RoHS Directive. Renesas Electronics assume to lability for damages or losses occuring as a result of your noncompliance with applicable laws and regulations. This document may not be reproduced or duplicated, in any form, in whole or in part, without prior written consent of Renesas Electronics. I'sease contact a Renesas Electronics also office if you have any questions regarding the information contained in this document or Renesas Electronics products, or if you have any other inquiries. I'senesas Electronics product(s)' means any product developed or manufactured by or for Renesas Electronics. Renesas Electronics Corporation Renesas Electronics Corporation http://www.renesas.com http://www.renesas.com to 'http://www.renesas.com/" for the latest and detailed information. test Flattonics Sameria Cara, CA 95050-2554, U.S.A. 1-408-588-6000, Fax: +1-408-588-6101 Livelos on Roda, Newmarket, Ontario LSY 9C3, Canada
AL	Nease contact a Renesas Electronics sales office for details as to environmental matters such as the environmental compatibility of each Renesas Electronics product. Please use Renesas Electronics assume to lability for damages or losses occurring as a result of your noncompliance with applicable laws and regulations that regulate the inclusion or use of controlled substances, including without limitation, the EU RoHS Directive. Renesas Electronics assume to lability for damages or losses occurring as a result of your noncompliance with applicable laws and regulations. Nease contact a Renesas Electronics sales office if you have any questions regarding the information contained in this document or Renesas Electronics products, or if you have any other inquiries. (a) "Renesas Electronics is a used in this document means Renesas Electronics Corporation and also includes its majority-owned subsidiaries. (a) "Renesas Electronics product(s)" means any product developed or manufactured by or for Renesas Electronics. (a) "Renesas Electronics product(s)" means any product developed or manufactured by or for Renesas Electronics. (a) "Renesas Electronics for the latest and detailed information. (b) "http://www.renesas.com/" for the latest and detailed information. (a) "Renesas Electronics Comportation. (b) "http://www.renesas.com/" for the latest and detailed information. (c) The Job Set
AL 10. I 11 12. I 12. I 12. I 12. I Note Note AL 12. I 12.	Nease contact a Renesas Electronics sales office for details as to environmental matters such as the environmental compatibility of each Renesas Electronics product. Please use Renesas Electronics assume to lability for damages or losses occurring as a result of your noncompliance with applicable laws and regulations. This document may not be reproduced or duplicated, in any form, in whole or in part, without prior written consent of Renesas Electronics products, or if you have any other inquiries. 1) "Renesas Electronics" as used in this document means Renesas Electronics Corporation and also includes its majority-owned subsidiaries. 2) "Renesas Electronics as a set of the detailed or manufactured by or for Renesas Electronics. 2) "Renesas Electronics product(s)" means any product developed or manufactured by or for Renesas Electronics. 2) "Renesas Electronics product(s)" means any product developed or manufactured by or for Renesas Electronics. 2) "Renesas Electronics Corporation Antyp://www.renesas.com/" for the latest and detailed information. 3. The set of the
AL 10. I 11	the ase contact a Renesas Electronics sales office for details as to environmental matters such as the environmental compatibility of each Renesas Electronics product. Please use Renesas Electronics assume to lability for damages or losses occurring as a result of your noncompliance with applicable laws and regulations. The document may not be reproduced or duplicated, in any form, in whole or in part, without prior withen constant of Renesas Electronics products, or if you have any other inquiries. 1) "Renesas Electronics" as used in this document means Renesas Electronics Corporation and also includes its majority-owned subsidiaries. 2) "Renesas Electronics" as used in this document means Renesas Electronics Corporation and also includes its majority-owned subsidiaries. 2) "Renesas Electronics" as used in this document means Renesas Electronics Corporation and also includes its majority-owned subsidiaries. 2) "Renesas Electronics" as used in this document means Renesas Electronics Corporation and also includes its majority-owned subsidiaries. 2) "Renesas Electronics Corporation and also includes its majority-owned subsidiaries. 2) "Renesas Electronics Corporation and also includes its majority-owned subsidiaries. 2) "Renesas Electronics Corporation and also includes its majority-owned subsidiaries. 2) "Renesas Electronics Corporation and also includes its majority-owned subsidiaries. 2) "Renesas Electronics Corporation and also includes its majority-owned subsidiaries. 2) "Renesas Electronics Corporation and also includes its majority-owned subsidiaries. 2) "Renesas Electronics Corporation and also includes its majority-owned subsidiaries. 2) "Renesas Electronics Corporation and also includes its majority-owned subsidiaries. 2) "Renesas Electronics Corporation and also includes its majority-owned subsidiaries. 2) "Renesas Electronics Corporation and also includes its majority-owned subsidiaries. 2) "Renesas Electronics Corporation and also includes its majority-owned subsidiaries. 2) "Renesas Electronics Cor
AL 11	the ase contact a Renesas Electronics sales office for details as to environmental matters such as the environmental compatibility of each Renesas Electronics product. Please use Renesas Electronics assume to lability for damages or losses occurring as a result of your noncompliance with applicable laws and regulations that regulate the inclusion or use of controlled substances, including without limitation, the EU RoHS Directive. Renesas Electronics assume to lability for damages or losses occurring as a result of your noncompliance with applicable laws and regulations. This document may not be reproduced or duplicated, in any form, in whole or in part, without prior writhen consent of Renesas Electronics. The ase contact a Renesas Electronics as used in this document means Renesas Electronics Corporation and also includes its majority-owned subsidiaries. The aseas Electronics are used in this document means Renesas Electronics Corporation and also includes its majority-owned subsidiaries. The aseas Electronics product(s)* means any product developed or manufactured by or for Renesas Electronics. The aseas Electronics are used in the atest and detailed information. The aseas Electronics are used in the atest and detailed information. The aseas Electronics are as a detailed information. The aseas Electronics are aseas and electronics are assame as a detailed information. The asea contract on the atest and detailed information. The asea contract and assame are assame as a detailed information. The asea contract and assame are assame as a detailed information. The asea contract and assame are assame as a detailed information. The assame are assame as a detailed information. The assame area assame as a detailed information. The assame area as a detailed information. The assame area assame area as a detailed information. The assame area assame area assame area as a detailed information. The assame area as a detailed assame area as a detailed assame area assame astance area assame area assame as a detailed assame a
AL and a second	these contact a Renesas Electronics sales office for details as to environmental matters such as the environmental compatibility of each Renesas Electronics product. Please use Renesas Electronics assume to lability for damages or losses occurring as a result of your nancompliance with applicable laws and regulations. This document may not be reproduced or duplicated, in any form, in whole or in part, without prior written consent of Renesas Electronics products, or if you have any questions regarding the information contained in this document or Renesas Electronics are any other inquiries. (1) "Renesas Electronics" as used in this document means Renesas Electronics Corporation and also includes its majority-owned subsidiaries. (2) "Renesas Electronics product(s)" means any product developed or manufactured by or for Renesas Electronics. <b>ESOFFICES Denesas Electronics Corporation</b> http://www.renesas.com/" for the latest and detailed information. <b>as Electronics Caran</b> , CA 95060-2554, U.S.A. 1-408-588 -6000, Fax: +14-082-588-6130 <b>as Electronics Carans</b> , CA 95060-2554, U.S.A. 1-408-588 -6000, Fax: +14-082-588-6130 <b>as Electronics Carans</b> , CA 95060-2554, U.S.A. 1-408-588 -6000, Fax: +14-082-588-6130 <b>as Electronics Carans</b> , CA 95060-2554, U.S.A. 1-408-588 -6000, Fax: +14-082-588-6130 <b>as Electronics Carans</b> , CA 95060-2554, U.S.A. 1-408-588 -6000, Fax: +14-082-588-6130 <b>as Electronics Carans</b> , CA 95060-2554, U.S.A. 1-408-588 -6000, Fax: +14-082-588-6130 <b>as Electronics Carans</b> , Ca 95060-2554, U.S.A. 1-408-588 -6000, Fax: +14-082-585-6100 <b>as Electronics Carans</b> , Ca 95060-2554, U.S.A. 1-408-588 -6000, Fax: +14-082-585-6100 <b>as Electronics Carans</b> , Ca 95060-2554, U.S.A. 1-408-588 -6000, Fax: +14-082-585-6100 <b>as Electronics Carans</b> , Ca 95060-2554, U.S.A. 1-408-588 -6000, Fax: +14-016-138-054-855-900 <b>as Electronics Carans</b> , Ca 95060
AL 11	tease contact a Renesas Electronics sales office for details as to environmental matters such as the environmental compatibility of each Renesas Electronics product. Please use Renesas Electronics assume to hability for damages or losses occurring as a result of your noncompliance with applicable laws and regulations. This document may not be reprodued or duplicated, in any form, in whole or in part, without prior written consent of Renesas Electronics products, or if you have any other inquiries. (1) "Renesas Electronics are used to fue have any questions regarding the information contained in this document or Renesas Electronics products, or if you have any other inquiries. (2) "Renesas Electronics are used to fue developed or manufactured by or for Renesas Electronics. (3) "Renesas Electronics product(s)" means any product developed or manufactured by or for Renesas Electronics. (4) "Renesas Electronics are used to instruct developed or manufactured by or for Renesas Electronics. (5) "Renesas Electronics product(s)" means any product developed or manufactured by or for Renesas Electronics. (5) "Renesas Electronics product(s)" means any product developed or manufactured by or for Renesas Electronics. (5) "Renesas Electronics and elabeled information. (6) "Renesas Electronics Corporation (6) "Renesas Electronics Corporation (7) "Renesas Electronics Corpora
AL (Note	Nease contact a Renease Electronics askes office for details as to environmental matters such as the environmental compatibility of each Renease Electronics product. Please use Renease Electronics assume to inability of damages or losses occurring as a result of your nencompliance with applicable laws and regulations. Nease use Renease Electronics askes office if you have any questions regarding the information contained in this document means Renease Electronics corporation and also includes ite majority-owned subsidiaries. 1) "Renease Electronics askes office if you have any questions regarding the information contained in this document means Renease Electronics corporation and also includes ite majority-owned subsidiaries. 2) "Renease Electronics askes office if you have any questions regarding the information contained in this document means Renease Electronics Corporation and also includes ite majority-owned subsidiaries. 2) "Renease Electronics product(s)" means any product developed or manufactured by or for Renease Electronics. EDE OFFICES Concesses Electronics Second the data and detailed information. The your provide Series Concesses Corporation. http://www.reneessa.com/" for the latest and detailed information. <b>as Electronics Constal Concesses as Electronics Constal Concesses as Electronics Constal Constal</b> . Constal Concesses Constal Concesses <b>as Electronics Constal</b> Constal. Constal Concesses <b>as Electronics Constal</b> Constal. Constal Concesses Constal Co
AL 11	tease contact a Revease Electronics sales office for details as to environmental matters such as the environmental compatibility of each Revease Electronics product. Please use Reveases Electronics ansume to inability of dramages or fosses occurring as a result of your noncompliance with all applicabile laws and regulations. The industry of the reproduced or diplicated, in any form, in whole or in part, without prior written content of Revease Electronics products, or if you have any questions regarding the information contained in this document or Revease Electronics and of the document mean Revease Electronic Corporation and allo includes its majority-owned subsidiaries. 1) "Revease Electronic and in this document means Revease Electronics Corporation and allo includes its majority-owned subsidiaries. 2) "Revease Electronic product(s)" means any product developed or manufactured by or for Revease Electronics. 2) "Revease Electronics product(s)" means any product developed or manufactured by or for Revease Electronics. 2) "Revease Electronics and detailed information. 3) Electronics Corporation and allo includes its majority-owned subsidiaries. 3) Thip://www.reneeses.com/" for the latest and detailed information. 3) Electronics Conda Limited 3) Electronics Conda Limited 4) Electronics Conda Limited
AL 111. 12. 1 (Note (Note AL ane: ane: bl: + ane: bl: + ane:	tease contact a Ranesas Electronics sales office for details as to environmental matters such as the environmental compatibility of each Reneass Electronics product. Please use Reneass Electronics assume to inability of attanguistic lists and anglicable lists and englicable. The anglicable lists and englicable lists and englicable. The anglicable lists anglicable lists and englicable. The anglicable lists and englicable. The anglicable lists anglicable lists
10. 1 11. 1 11. 1 (Note))) (Note (Note (Note (Note))) (Note (Note (Note)) (Note (Note)) (Note (Note)) (Note (Note)) (Note) (	tease contact a Renease Electronics askes office for details as to environmental matters such as the environmental compatibility of each Renease Electronics product. Please use Renease Electronics assume to isability of damages of rolesse occurring as a result of you noncompliance with all applicable laws and regulations. The dot Renease Electronics askes office if you have any questions regarding the information contained in this document or Renease Electronics askes office if you have any questions regarding the information contained in this document or Renease Electronics roducts, or if you have any other inquiries. () "Renease Electronics askes office if you have any questions regarding the information contained in this document or Renease Electronics product()" means any product developed or manufactured by or for Renease Electronics askes office if you have any other inquiries. () "Renease Electronics product()" means any product developed or manufactured by or for Renease Electronics askes office if you have any other inquiries. () "Renease Electronics product()" means any product developed or manufactured by or for Renease Electronics askes office if you have any other inquiries. () "Renease Electronics product()" means any product developed or manufactured by or for Renease Electronics askes office if you have any other inquiries. () "Renease Electronics for the latest and detailed information. () "Renease Electronics Corporation on the diverse of the product of the produ