# Old Company Name in Catalogs and Other Documents

On April 1<sup>st</sup>, 2010, NEC Electronics Corporation merged with Renesas Technology Corporation, and Renesas Electronics Corporation took over all the business of both companies. Therefore, although the old company name remains in this document, it is a valid Renesas Electronics document. We appreciate your understanding.

Renesas Electronics website: <a href="http://www.renesas.com">http://www.renesas.com</a>

April 1<sup>st</sup>, 2010 Renesas Electronics Corporation

Issued by: Renesas Electronics Corporation (<a href="http://www.renesas.com">http://www.renesas.com</a>)

Send any inquiries to http://www.renesas.com/inquiry.



#### Notice

- 1. All information included in this document is current as of the date this document is issued. Such information, however, is subject to change without any prior notice. Before purchasing or using any Renesas Electronics products listed herein, please confirm the latest product information with a Renesas Electronics sales office. Also, please pay regular and careful attention to additional and different information to be disclosed by Renesas Electronics such as that disclosed through our website.
- Renesas Electronics does not assume any liability for infringement of patents, copyrights, or other intellectual property rights
  of third parties by or arising from the use of Renesas Electronics products or technical information described in this document.
  No license, express, implied or otherwise, is granted hereby under any patents, copyrights or other intellectual property rights
  of Renesas Electronics or others.
- 3. You should not alter, modify, copy, or otherwise misappropriate any Renesas Electronics product, whether in whole or in part.
- 4. Descriptions of circuits, software and other related information in this document are provided only to illustrate the operation of semiconductor products and application examples. You are fully responsible for the incorporation of these circuits, software, and information in the design of your equipment. Renesas Electronics assumes no responsibility for any losses incurred by you or third parties arising from the use of these circuits, software, or information.
- 5. When exporting the products or technology described in this document, you should comply with the applicable export control laws and regulations and follow the procedures required by such laws and regulations. You should not use Renesas Electronics products or the technology described in this document for any purpose relating to military applications or use by the military, including but not limited to the development of weapons of mass destruction. Renesas Electronics products and technology may not be used for or incorporated into any products or systems whose manufacture, use, or sale is prohibited under any applicable domestic or foreign laws or regulations.
- 6. Renesas Electronics has used reasonable care in preparing the information included in this document, but Renesas Electronics does not warrant that such information is error free. Renesas Electronics assumes no liability whatsoever for any damages incurred by you resulting from errors in or omissions from the information included herein.
- 7. Renesas Electronics products are classified according to the following three quality grades: "Standard", "High Quality", and "Specific". The recommended applications for each Renesas Electronics product depends on the product's quality grade, as indicated below. You must check the quality grade of each Renesas Electronics product before using it in a particular application. You may not use any Renesas Electronics product for any application categorized as "Specific" without the prior written consent of Renesas Electronics. Further, you may not use any Renesas Electronics product for any application for which it is not intended without the prior written consent of Renesas Electronics. Renesas Electronics shall not be in any way liable for any damages or losses incurred by you or third parties arising from the use of any Renesas Electronics product for an application categorized as "Specific" or for which the product is not intended where you have failed to obtain the prior written consent of Renesas Electronics. The quality grade of each Renesas Electronics product is "Standard" unless otherwise expressly specified in a Renesas Electronics data sheets or data books, etc.
  - "Standard": Computers; office equipment; communications equipment; test and measurement equipment; audio and visual equipment; home electronic appliances; machine tools; personal electronic equipment; and industrial robots.
  - "High Quality": Transportation equipment (automobiles, trains, ships, etc.); traffic control systems; anti-disaster systems; anti-crime systems; safety equipment; and medical equipment not specifically designed for life support.
  - "Specific": Aircraft; aerospace equipment; submersible repeaters; nuclear reactor control systems; medical equipment or systems for life support (e.g. artificial life support devices or systems), surgical implantations, or healthcare intervention (e.g. excision, etc.), and any other applications or purposes that pose a direct threat to human life.
- 8. You should use the Renesas Electronics products described in this document within the range specified by Renesas Electronics, especially with respect to the maximum rating, operating supply voltage range, movement power voltage range, heat radiation characteristics, installation and other product characteristics. Renesas Electronics shall have no liability for malfunctions or damages arising out of the use of Renesas Electronics products beyond such specified ranges.
- 9. Although Renesas Electronics endeavors to improve the quality and reliability of its products, semiconductor products have specific characteristics such as the occurrence of failure at a certain rate and malfunctions under certain use conditions. Further, Renesas Electronics products are not subject to radiation resistance design. Please be sure to implement safety measures to guard them against the possibility of physical injury, and injury or damage caused by fire in the event of the failure of a Renesas Electronics product, such as safety design for hardware and software including but not limited to redundancy, fire control and malfunction prevention, appropriate treatment for aging degradation or any other appropriate measures. Because the evaluation of microcomputer software alone is very difficult, please evaluate the safety of the final products or system manufactured by you.
- 10. Please contact a Renesas Electronics sales office for details as to environmental matters such as the environmental compatibility of each Renesas Electronics product. Please use Renesas Electronics products in compliance with all applicable laws and regulations that regulate the inclusion or use of controlled substances, including without limitation, the EU RoHS Directive. Renesas Electronics assumes no liability for damages or losses occurring as a result of your noncompliance with applicable laws and regulations.
- 11. This document may not be reproduced or duplicated, in any form, in whole or in part, without prior written consent of Renesas Electronics
- 12. Please contact a Renesas Electronics sales office if you have any questions regarding the information contained in this document or Renesas Electronics products, or if you have any other inquiries.
- (Note 1) "Renesas Electronics" as used in this document means Renesas Electronics Corporation and also includes its majority-owned subsidiaries.
- (Note 2) "Renesas Electronics product(s)" means any product developed or manufactured by or for Renesas Electronics.



## H8S/2117

## Keyboard Controller Sample Code

#### Introduction

This sample code demonstrates H8S/2117 evaluation board to show I2C, UART, KBU and Timer functions.

Users can choose items to test, I2C or KBU protocol, from the display menu through UART.

## **Target Device**

The example application is applied to the following configuration:

#### H8S/2117

The H8S/2117, part name R4F2117VTE, is a group of the H8S family, H8S/2100 series based on the H8S/2600 CPU Core used in the application system with a maximum operating frequency at 20MHz.

ROM: 160K bytes RAM: 8K bytes

ROM Type: Flash Memory I2C: 2ch with open-drain

PS/2: 3ch

PWM: On-chip 14-bit PWM timer 2ch, 8-bit PWM timer 12ch

Package Type: PTQP0144LC-A (TFP-144V)

### **Contents**

1.	Software Structure	2
2.	Keyboard Controller (KBC)	3
3.	Common KBC Board	4
4.	Keyboard Buffer Control Unit (PS/2) APIs	4
5.	I2C Bus Interface (IIC) APIs	5
6.	UART Display on Hyper Terminal Setup	6
7.	Program Flowchart	7



#### 1. Software Structure

H8S/2117 EVB is used as a main processor which incorporates H8S/2117 operating at a maximum frequency of 20MHz.

The basic functions of the H8S/2117 EVB, Part Name YTD08EV211701, are as following.

Input Clock Main: 20MHz

16 x 8 matrix keyboard

3 PS/2 interfaces

2 SMBus channels

TPM connector

Sideband connector for Intel platform(un-mounted)

SIM card socket and Smart card socket(un-mounted)

CIR(un-mounted)

On board programming in boot mode


E10A programming and debugging support



#### C Compiler

High Performance Embedded Workshop HEW 4.04 by Renesas Technology Corp. H8S, H8/300 standard tool chain V.6.02.01by Renesas Technology Corp. Structure of the sample code software folder

This sample code software consists of the following folders and files:



## 2. Keyboard Controller (KBC)

Keyboard controller is a quite important device in the notebook personal computer. Normally, It is in charges of the keypad scanning, key code encoding, PS/2 keyboard / mouse data receiving, and data / command intercommunication with the system bios. Such functions are very basic but quite important as a human interface device.

In the notebook computer field, keyboard controller can be more powerful to add-in advanced power management functions and user defined functions as we normally design by using microcontroller. Keyboard controller can accept varied data entry by human input device keypad or external keyboard / mouse. That means keyboard controller also is in the good position to control the system resource and power dissipation. It is possible to add-in power management function, such like SMBus monitoring, smart battery status monitoring, smart selector and smart battery charger handling by just a keyboard controller device. Others functions are also possible implement since it is a Embedded Controller



#### 3. Common KBC Board

In order to accept all of Renesas KBC solution, this common KBC board is to design in most common KBC functions and MCU bridge connector. The MCU bridge connector is an interface between common KBC board and various KBC daughter boards. H8S/2117 EV board is consists of common KBC board and H8S/2117 daughter board. Below are the functions that designed in common KBC board.

- 16 x 8 matrix keyboard
- 3 PS/2 interface
- 2 SMBus/I2C channels
- CIR emitter
- TPM connector
- Sideband connector for Intel platform
- Smart card socket
- On board programming in boot mode
- E10A programming and debugging support

### 4. Keyboard Buffer Control Unit (PS/2) APIs

This common KBC board provides three keyboard buffer control unit (PS/2) channels. The PS/2 is provided with functions conforming to the PS/2 interface specifications. Data transfer using the PS/2 employs a data line (KD) and a clock line (KCLK), providing economical use of connectors, board surface area, etc. Below are the function calls contained in the **kbu.h** and **kbu.c** C source code files.

Function Type	Function name	note
Initialization functions	void KBU_init(unsigned char channel);	
Transmit functions	unsigned char transmitdata(unsigned char channel, BYTE data);	
Receive functions	BYTE getKBdata(unsigned char channel);	
Error functions	void kbreceiveabort(unsigned char channel); void kberrorhandling(unsigned char channel);	
Disable functions	void KBU_disable(unsigned char channel);	

There are four type functions in the C source file.

- Initialization functions: Initialize the operation of PS/2 modules.
- Transmit functions: Setup the command slot to transmit data.
- Receive functions: Setup the command slot to receive data.
- Error functions: check the error flag of the PS/2 module.
- Disable functions: Disable the PS/2 module.



## 5. I2C Bus Interface (IIC) APIs

This common KBC board provides two-channel I2C bus interface. The I2C bus interface conforms to and provides a subset of the Philips I2C bus (inter-IC bus) interface functions. The register configuration that controls the I2C bus differs partly from the Philips configuration, however. Below are the function calls contained in the **i2c.h**, **i2c0.h**, **i2c1.h**, **i2c.c**, **i2c0.c** and **i2c1.c** C source code files.

Function Type	Function name	note
Initialization functions	void I2C_init(unsigned char channel);	
	void i2c0_set_slavereceive(void);	
	void i2c1_set_slavereceive(void);	
Transmit functions	unsigned char i2c0_senddata(BYTE sendingdata);	
Transmit functions	unsigned char i2c0_senddata(BYTE sendingdata); unsigned char i2c1_senddata(BYTE sendingdata);	
	unsigned char i2c1_senddata(BTTE sendingdata); unsigned char i2c0_sendbyte(I2C_DATA * i2cdata);	
	unsigned char i2c0_sendbyte(I2C_DATA * i2cdata); unsigned char i2c1_sendbyte(I2C_DATA * i2cdata);	
	unsigned char i2c1_sendbyte(i2c_bATA * i2cdata); unsigned char i2c0_quickcommand(I2C_bATA * i2cdata);	
	unsigned char i2c0_quickcommand(I2C_DATA * i2cdata); unsigned char i2c1_quickcommand(I2C_DATA * i2cdata);	
	unsigned char i2c1_quickcommand(i2c_DATA * i2cdata); unsigned char i2c0_writebyte(I2C_DATA * i2cdata);	
	unsigned char i2c0_writebyte(I2C_DATA * i2cdata), unsigned char i2c1_writebyte(I2C_DATA * i2cdata);	
	unsigned char i2c1_writebyte(I2C_DATA * i2cdata); unsigned char i2c0_writeword(I2C_DATA * i2cdata);	
	unsigned char i2c0_writeword(I2C_DATA * i2cdata); unsigned char i2c1_writeword(I2C_DATA * i2cdata);	
	unsigned char i2c1_writeword(i2c_DATA * i2cdata); unsigned char i2c0_processcall(i2c_DATA * i2cdata);	
	unsigned char i2c0_processcall(I2C_DATA * i2cdata); unsigned char i2c1_processcall(I2C_DATA * i2cdata);	
	unsigned char i2c1_processcan(i2c_bATA * i2cdata); unsigned char i2c0_writeblock(I2C_bATA * i2cdata);	
	unsigned char i2c0_writeblock(I2C_DATA * i2cdata); unsigned char i2c1_writeblock(I2C_DATA * i2cdata);	
	unsigned that ize1_wineblock(ize_DATA · izedata),	
Receive functions	unsigned char i2c0_readbyte(I2C_DATA * i2cdata);	
	unsigned char i2c1_readbyte(I2C_DATA * i2cdata);	
	unsigned char i2c0_readword(I2C_DATA * i2cdata);	
	unsigned char i2c1_readword(I2C_DATA * i2cdata);	
	unsigned char i2c0_readblock(I2C_DATA * i2cdata);	
	unsigned char i2c1_readblock(I2C_DATA * i2cdata);	
	unsigned char i2c0_receiveword(I2C_DATA * i2cdata);	
	unsigned char i2c1_receiveword(I2C_DATA * i2cdata);	
	unsigned char i2c0_receivebyte(I2C_DATA * i2cdata);	
	unsigned char i2c1_receivebyte(I2C_DATA * i2cdata);	
	unsigned char i2c0_receivedata(BYTE * receivedata);	
	unsigned char i2c1_receivedata(BYTE * receivedata);	
Disable functions	void I2C_disable(unsigned char channel);	

There are four type functions in the C source file.

- Initialization functions: Initialize the operation of I2C modules.
- Transmit functions: Setup the command slot to transmit data.
- Receive functions: Setup the command slot to receive data.
- Disable functions: Disable the I2C module.



## 6. UART Display on Hyper Terminal Setup

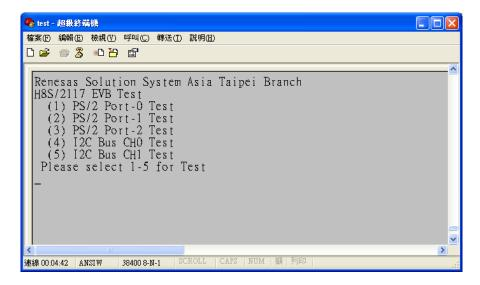
This sample code will display menu through UART, SCI channel 1 interface.

Please set terminal as following.

Baud rate: 38400
Data bit: 8
Bit check: none
Stop bit: 1

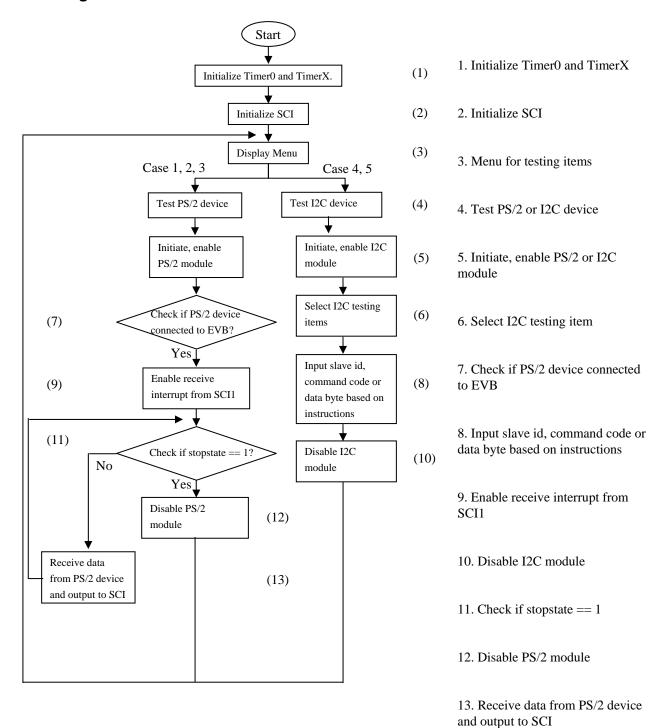
Stream control: none

After connection success and run H8S/2117 common KBC board sample code, terminal shows as the figure below.





## 7. Program Flowchart





## **Website and Support**

Renesas Technology Website http://www.renesas.com/

Inquiries

http://www.renesas.com/inquiry csc@renesas.com

## Revision Record of H8S/2117 KBC Sample Code

**Description** 

_			
Date	Page	Summary	
Jun.23.09	-	First edition issued	
Dec.11.09		Change document name	
200.11.00		Ondrigo document name	
	Jun.23.09	Jun.23.09 -	Jun.23.09 - First edition issued

All trademarks and registered trademarks are the property of their respective owners.



### Notes regarding these materials

- 1. This document is provided for reference purposes only so that Renesas customers may select the appropriate Renesas products for their use. Renesas neither makes warranties or representations with respect to the accuracy or completeness of the information contained in this document nor grants any license to any intellectual property rights or any other rights of Renesas or any third party with respect to the information in this document.
- 2. Renesas shall have no liability for damages or infringement of any intellectual property or other rights arising out of the use of any information in this document, including, but not limited to, product data, diagrams, charts, programs, algorithms, and application circuit examples.
- 3. You should not use the products or the technology described in this document for the purpose of military applications such as the development of weapons of mass destruction or for the purpose of any other military use. When exporting the products or technology described herein, you should follow the applicable export control laws and regulations, and procedures required by such laws and regulations.
- 4. All information included in this document such as product data, diagrams, charts, programs, algorithms, and application circuit examples, is current as of the date this document is issued. Such information, however, is subject to change without any prior notice. Before purchasing or using any Renesas products listed in this document, please confirm the latest product information with a Renesas sales office. Also, please pay regular and careful attention to additional and different information to be disclosed by Renesas such as that disclosed through our website. (http://www.renesas.com)
- Renesas has used reasonable care in compiling the information included in this document, but Renesas assumes no liability whatsoever for any damages incurred as a result of errors or omissions in the information included in this document.
- 6. When using or otherwise relying on the information in this document, you should evaluate the information in light of the total system before deciding about the applicability of such information to the intended application. Renesas makes no representations, warranties or guaranties regarding the suitability of its products for any particular application and specifically disclaims any liability arising out of the application and use of the information in this document or Renesas products.
- 7. With the exception of products specified by Renesas as suitable for automobile applications, Renesas products are not designed, manufactured or tested for applications or otherwise in systems the failure or malfunction of which may cause a direct threat to human life or create a risk of human injury or which require especially high quality and reliability such as safety systems, or equipment or systems for transportation and traffic, healthcare, combustion control, aerospace and aeronautics, nuclear power, or undersea communication transmission. If you are considering the use of our products for such purposes, please contact a Renesas sales office beforehand. Renesas shall have no liability for damages arising out of the uses set forth above.
- 8. Notwithstanding the preceding paragraph, you should not use Renesas products for the purposes listed below:
  - (1) artificial life support devices or systems
  - (2) surgical implantations
  - (3) healthcare intervention (e.g., excision, administration of medication, etc.)
  - (4) any other purposes that pose a direct threat to human life

Renesas shall have no liability for damages arising out of the uses set forth in the above and purchasers who elect to use Renesas products in any of the foregoing applications shall indemnify and hold harmless Renesas Technology Corp., its affiliated companies and their officers, directors, and employees against any and all damages arising out of such applications.

- 9. You should use the products described herein within the range specified by Renesas, especially with respect to the maximum rating, operating supply voltage range, movement power voltage range, heat radiation characteristics, installation and other product characteristics. Renesas shall have no liability for malfunctions or damages arising out of the use of Renesas products beyond such specified ranges.
- 10. Although Renesas endeavors to improve the quality and reliability of its products, IC products have specific characteristics such as the occurrence of failure at a certain rate and malfunctions under certain use conditions. Please be sure to implement safety measures to guard against the possibility of physical injury, and injury or damage caused by fire in the event of the failure of a Renesas product, such as safety design for hardware and software including but not limited to redundancy, fire control and malfunction prevention, appropriate treatment for aging degradation or any other applicable measures. Among others, since the evaluation of microcomputer software alone is very difficult, please evaluate the safety of the final products or system manufactured by you.
- 11. In case Renesas products listed in this document are detached from the products to which the Renesas products are attached or affixed, the risk of accident such as swallowing by infants and small children is very high. You should implement safety measures so that Renesas products may not be easily detached from your products. Renesas shall have no liability for damages arising out of such detachment.
- 12. This document may not be reproduced or duplicated, in any form, in whole or in part, without prior written approval from Renesas.
- 13. Please contact a Renesas sales office if you have any questions regarding the information contained in this document, Renesas semiconductor products, or if you have any other inquiries.

© 2009. Renesas Technology Corp., All rights reserved.