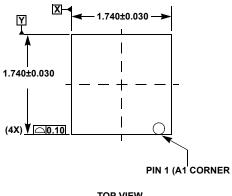
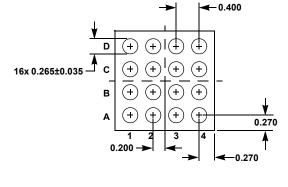
Package Outline Drawing

W4x4.16F

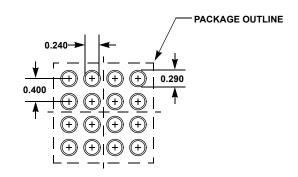
16 BALL WLCSP WITH 0.4mm PITCH (BSC) 4x4 ARRAY (1.740mm x 1.740mm) Rev 0, 1/14



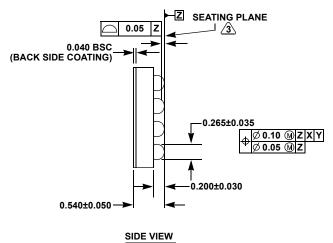


TOP VIEW

BOTTOM VIEW



TYPICAL RECOMMENDED LAND PATTERN



NOTES:

- 1. Dimension and tolerance per ASMEY14.5M -1994.
- <u>2</u> Dimension is measured at the maximum bump diameter parallel to primary datum Z.
- 3. Primary datum Z and seating plane are defined by the spherical crowns of the bump.
- 4. Bump position designation per JESD 95-1, SPP-010.
- 5. There shall be a minimum clearance of 0.10mm between the edge of the bump and the body edge.

