

Renesas Synergy™ Platform

R01AN3185EU0105 Rev.1.05 Jul 25, 2017

S7G2 MCU Oscillation Stop Detection using CAC

Introduction

This application note explains how to use the Clock Frequency Accuracy Measurement Circuit (CAC) to detect stopped oscillation.

Target Device

Renesas SynergyTM S7G2 MCU Group

Contents

1.	Overview	2
۷.	Oscillation Stop Detection by CAC Frequency Error Interrupt (CAC_FERRI)	
3.	CAC Operation for Frequency Error Interrupt (CAC_FERRI)	3
3.1	CAC Register Initial Setting	3
3.2	CAC Operation Flow	4
4.	Usage Notes	7
4.1	Estimated maximum frequency error detection time	7

1. Overview

There are two ways to detect an oscillation stop:

- 1. Use the oscillation stop detection circuit (See the Oscillation Stop Detection function in the SSP User's Manual)
- 2. Use the CAC frequency counter circuit and detect the clock oscillation stop through its error interrupt (CAC FERRI)

This application note explains the second method. The CAC has a frequency error interrupt that can be used for oscillation stop detection.

In the CAC function, the target clock is the Main Oscillator, and the reference clock is MOCO or HOCO (see figure below).

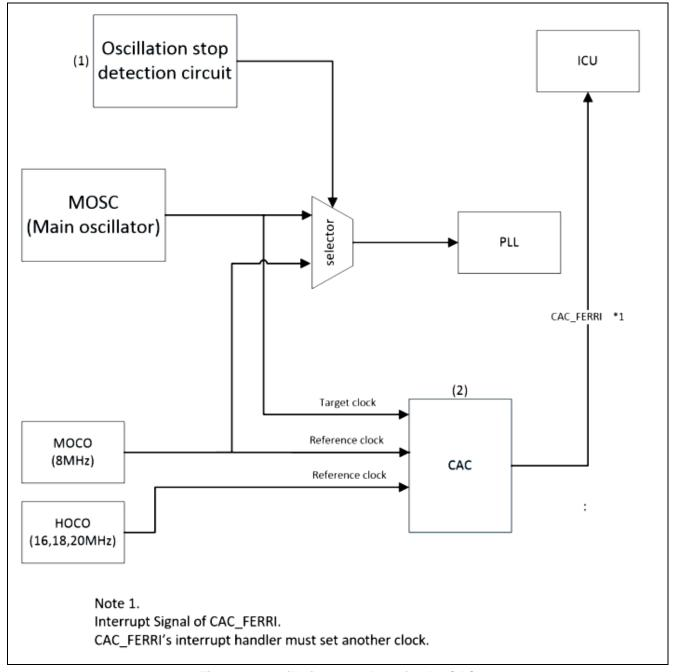


Figure 1 Oscillation stop detection by CAC

2. Oscillation Stop Detection by CAC Frequency Error Interrupt (CAC_FERRI)

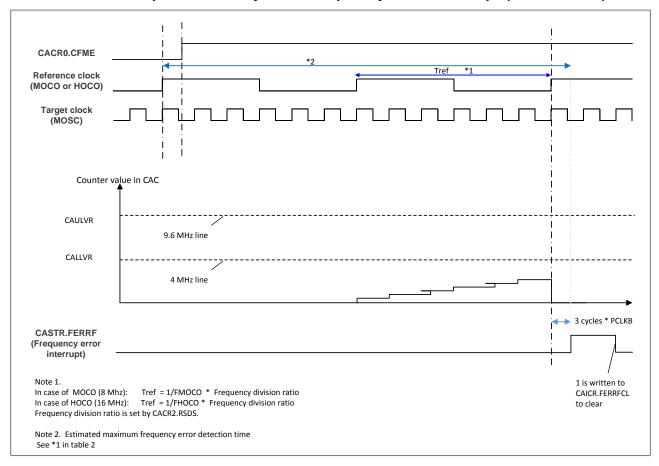


Figure 2 CAC frequency error interrupt for oscillation detection stop

The CAC counts Main Oscillator clock pulses to check the frequency. If the MOSC's frequency is irregular, it triggers the frequency error interrupt. The interrupt can be used for oscillation stop detection.

CAC Operation for Frequency Error Interrupt (CAC_FERRI)

3.1 CAC Register Initial Setting

Table 1 is an example of the CAC's register initial settings. Section 3.2 shows the settings and data flow for CAC operation.

Table 1 Example of initial settings for CAC register (MOSC = 8 MHz, MOCO = 8 MHz or HOCO = 16 MHz)

Register name	Bit setting	Notes
CACR0	CFME = 1	Clock frequency measurement enable
CACR1	FMCS = 011b	Measurement target clock = MOSC
CACR2	RPS = 1	1 = Internal clock
	RSCS = 011b or 010b	Measurement reference clock
		011b = MOCO clock
		010b = HOCO clock
	RSDS = 10b	Measurement reference clock frequency
		division ratio select
		$10b = 1/1024 \text{ clock}^{*1}$
CAICR	FERRIE = 1	Frequency error interrupt request enable
CAULVR	In case of MOCO (8 MHz)	CAULVR is set as 9.6 MHz
	CAULVR = 1228d = 4cch	

Register name	Bit setting	Notes	
	In case of HOCO (16 MHz) CAULVR = 614d = 266h		
CALLVR	In case of MOCO (8 MHz) CALLVR = 512d = 200h	CALLVR is set as 4 MHz	
	In case of HOCO (16 MHz) CALLVR = 256d = 100h		

Note: See Table 2 for details.

3.2 CAC Operation Flow

Figures 3 and 4, below show an example of the flow for the frequency error interrupt used for oscillation stop detection by CAC.

- Target clock is MOSC (8 MHz)
- The reference clock is MOCO (8 MHz) or HOCO (16 MHz) which is divided
- Use the Frequency error interrupt when MOSC is less than 4 MHz

In the Figure 3 and Figure 4, (3) - (7) are the initial settings for the CAC. After that, if the frequency error occurs at (8), flow passes to the interrupt handler of CAC_FERRI which sets another system clock by software.

Figure 3 shows the case of reference clock MOCO (8 MHz).

Figure 4 shows the case of reference clock HOCO (16 MHz).

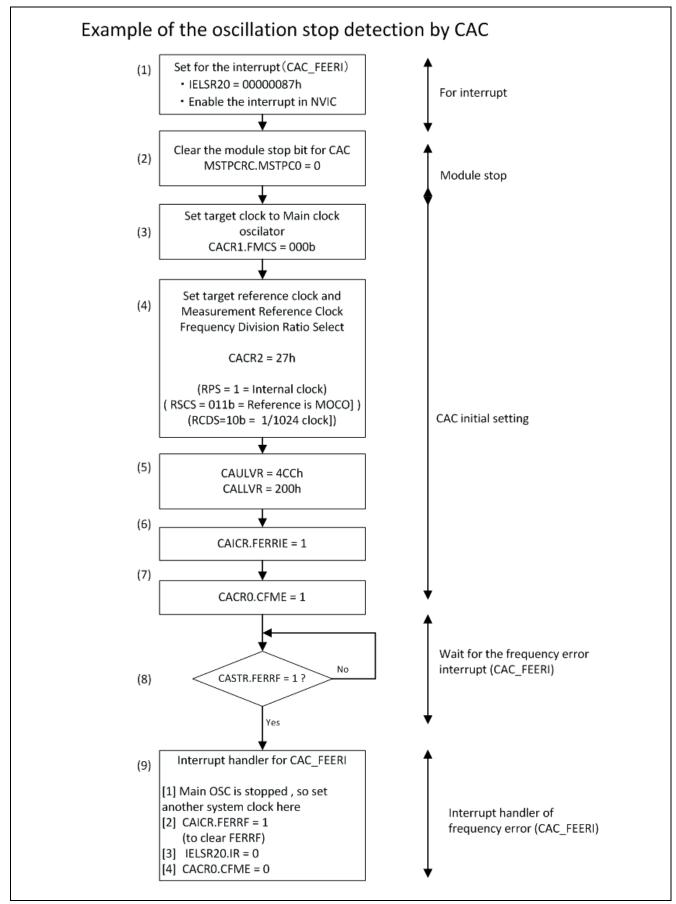


Figure 3 CAC frequency error interrupt for oscillation stop detection (Reference Clock is 8 MHz MOCO)

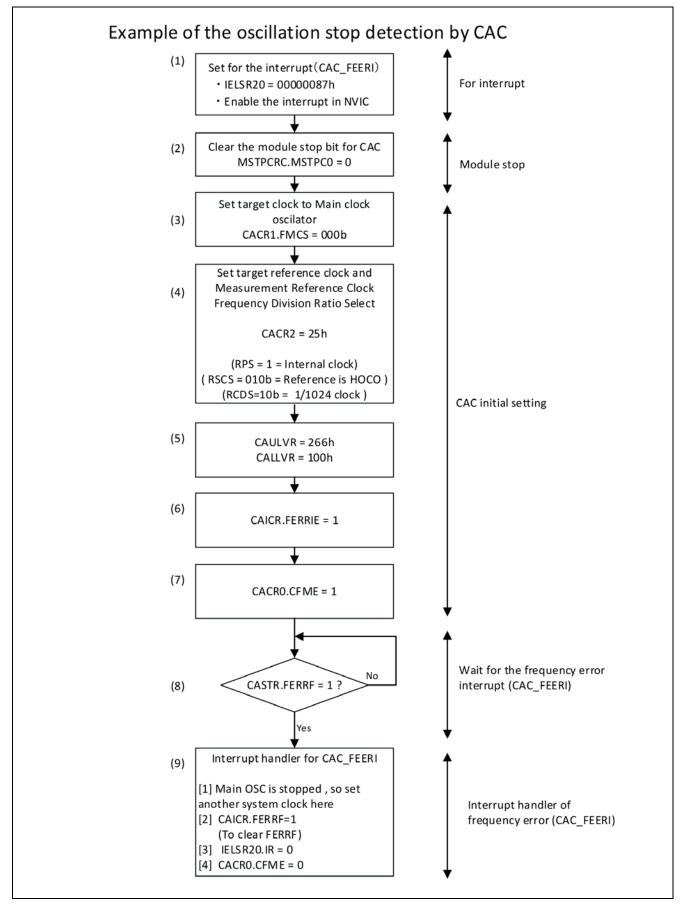


Figure 4 CAC Frequency Error Interrupt for Oscillation Stop Detection (Reference Clock is 16 MHz HOCO)

4. Usage Notes

4.1 Estimated maximum frequency error detection time

Table 2 shows the estimated maximum frequency error detection time.

Table 2 CAC frequency error detection time

- Measurement clock: Main Oscillator Clock (MOSC) (8 MHz)
- Criteria for oscillation stopping: Main Oscillator Clock ≤ 4 MHz

Case	Reference clock (RSCS[2:0])	Division ratio (RCDS[1:0])	Estimated maximum frequency error detection time (µs)*1
1	MOCO (8 MHz)	x 32	20.9
2	MOCO (8 MHz)	x 128	47.6
3	MOCO (8 MHz)	x 1024	296.5
4	MOCO (8 MHz)	x 8192	2287.5
5	HOCO (16 MHz)	x 32	16.2
6	HOCO (16 MHz)	x 128	28.5
7	HOCO (16 MHz)	x 1024	144.0
8	HOCO (16 MHz)	x 8192	1067.7

Note: See *2 in Figure 2.

The calculation formula is:

$$\frac{1}{(F \times freq_accuracy)} \times Division_ratio \times 2 + PCLKB \times 3$$

F (clock frequency): MOCO (8 MHz), HOCO (16 MHz) freq_accuracy (frequency accuracy): MOCO (0.9), HOCO (0.97) $PCLKB * 3 = (1/8 \text{ MHz} * 32) * 3 = (125 \text{ ns} * 32) * 3 = 12 \mu \text{s}$

Website and Support

Support: https://synergygallery.renesas.com/support

Technical Contact Details:

America: https://renesas.zendesk.com/anonymous requests/new
 Europe: https://www.renesas.com/en-eu/support/contact.html
 Japan: https://www.renesas.com/ja-jp/support/contact.html

All trademarks and registered trademarks are the property of their respective owners.

Revision History

Description

Rev.	Date	Page	Summary
1.00	Jun 21, 2016	-	Initial version
1.01	Nov 18, 2016	-	Minor format changes
1.02	Jun 22, 2017	-	Minor format changes
1.04	Jul 6, 2017	-	Minor interrupt name changes
1.05	Jul 25, 2017	-	Initial release

Notice

- 1. Descriptions of circuits, software and other related information in this document are provided only to illustrate the operation of semiconductor products and application examples. You are fully responsible for the incorporation or any other use of the circuits, software, and information in the design of your product or system. Renesas Electronics disclaims any and all liability for any losses and damages incurred by you or third parties arising from the use of these circuits, software, or information.
- 2. Renesas Electronics hereby expressly disclaims any warranties against and liability for infringement or any other disputes involving patents, copyrights, or other intellectual property rights of third parties, by or arising from the use of Renesas Electronics products or technical information described in this document, including but not limited to, the product data, drawing, chart, program, algorithm, application
- 3. No license, express, implied or otherwise, is granted hereby under any patents, copyrights or other intellectual property rights of Renesas Electronics or others.
- 4. You shall not alter, modify, copy, or otherwise misappropriate any Renesas Electronics product, whether in whole or in part. Renesas Electronics disclaims any and all liability for any losses or damages incurred by you or third parties arising from such alteration, modification, copy or otherwise misappropriation of Renesas Electronics products
- 5. Renesas Electronics products are classified according to the following two quality grades: "Standard" and "High Quality". The intended applications for each Renesas Electronics product depends on the product's quality grade, as indicated below.
 - "Standard": Computers: office equipment: communications equipment: test and measurement equipment; audio and visual equipment; home electronic appliances; machine tools; personal electronic equipment: and industrial robots etc.

"High Quality": Transportation equipment (automobiles, trains, ships, etc.); traffic control (traffic lights); large-scale communication equipment; key financial terminal systems; safety control equipment; etc.

Renesas Electronics products are neither intended nor authorized for use in products or systems that may pose a direct threat to human life or bodily injury (artificial life support devices or systems, surgical implantations etc.), or may cause serious property damages (space and undersea repeaters; nuclear power control systems; aircraft control systems; key plant systems; military equipment; etc.). Renesas Electronics disclaims any and all liability for any damages or losses incurred by you or third parties arising from the use of any Renesas Electronics product for which the product is not intended by Renesas

- 6. When using the Renesas Electronics products, refer to the latest product information (data sheets, user's manuals, application notes, "General Notes for Handling and Using Semiconductor Devices" in the reliability handbook, etc.), and ensure that usage conditions are within the ranges specified by Renesas Electronics with respect to maximum ratings, operating power supply voltage range, heat radiation characteristics, installation, etc. Renesas Electronics disclaims any and all liability for any malfunctions or failure or accident arising out of the use of Renesas Electronics products beyond such specified
- 7. Although Renesas Electronics endeavors to improve the quality and reliability of Renesas Electronics products, semiconductor products have specific characteristics such as the occurrence of failure at a certain rate and malfunctions under certain use conditions. Further, Renesas Electronics products are not subject to radiation resistance design. Please ensure to implement safety measures to guard them against the possibility of bodily injury, injury or damage caused by fire, and social damage in the event of failure or malfunction of Renesas Electronics products, such as safety design for hardware and software including but not limited to redundancy, fire control and malfunction prevention, appropriate treatment for aging degradation or any other appropriate measures by your own responsibility as warranty for your products/system. Because the evaluation of microcomputer software alone is very difficult and not practical, please evaluate the safety of the final products or systems manufactured by you.
- 8. Please contact a Renesas Electronics sales office for details as to environmental matters such as the environmental compatibility of each Renesas Electronics product. Please investigate applicable laws and regulations that regulate the inclusion or use of controlled substances, including without limitation, the EU ROHS Directive carefully and sufficiently and use Renesas Electronics products in compliance with all these applicable laws and regulations. Renesas Electronics disclaims any and all liability for damages or losses occurring as a result of your noncompliance with applicable laws and regulations.
- 9. Renesas Electronics products and technologies shall not be used for or incorporated into any products or systems whose manufacture, use, or sale is prohibited under any applicable domestic or foreign laws or regulations. You shall not use Renesas Electronics products or technologies for (1) any purpose relating to the development, design, manufacture, use, stockpiling, etc., of weapons of mass destruction, such as nuclear weapons, chemical weapons, or biological weapons, or missiles (including unmanned aerial vehicles (UAVs)) for delivering such weapons, (2) any purpose relating to the development, design, manufacture, or use of conventional weapons, or (3) any other purpose of disturbing international peace and security, and you shall not sell, export, lease, transfer, or release Renesas Electronics products or technologies to any third party whether directly or indirectly with knowledge or reason to know that the third party or any other party will engage in the activities described above. When exporting, selling, transferring, etc., Renesas Electronics products or technologies, you shall comply with any applicable export control laws and regulations promulgated and administered by the governments of the countries asserting jurisdiction over the parties or transactions.
- 10. Please acknowledge and agree that you shall bear all the losses and damages which are incurred from the misuse or violation of the terms and conditions described in this document, including this notice, and hold Renesas Electronics harmless, if such misuse or violation results from your resale or making Renesas Electronics products available any third party.
- 11. This document shall not be reprinted, reproduced or duplicated in any form, in whole or in part, without prior written consent of Renesas Electronics.
- 12. Please contact a Renesas Electronics sales office if you have any questions regarding the information contained in this document or Renesas Electronics products.

(Note 1) "Renesas Electronics" as used in this document means Renesas Electronics Corporation and also includes its majority-owned subsidiaries.

(Note 2) "Renesas Electronics product(s)" means any product developed or manufactured by or for Renesas Electronics.

(Rev.3.0-1 November 2016)



SALES OFFICES

Renesas Electronics Corporation

http://www.renesas.com

Refer to "http://www.renesas.com/" for the latest and detailed information

Renesas Electronics America Inc.

2801 Scott Boulevard Santa Clara, CA 95050-2549, U.S.A. Tel: +1-408-588-6000, Fax: +1-408-588-6130

Renesas Electronics Canada Limited 9251 Yonge Street, Suite 8309 Richmond Hill, Ontario Canada L4C 9T3 Tel: +1-905-237-2004

Renesas Electronics Europe Limited
Dukes Meadow, Millboard Road, Bourne End, Buckinghamshire, SL8 5FH, U.K
Tel: +44-1628-585-100, Fax: +44-1628-585-900

Renesas Electronics Europe GmbH

Arcadiastrasse 10, 40472 Düsseldorf, German Tel: +49-211-6503-0, Fax: +49-211-6503-1327

Renesas Electronics (China) Co., Ltd.
Room 1709, Quantum Plaza, No.27 ZhiChunLu Haidian District, Beijing 100191, P.R.China Tel: +86-10-8235-1155, Fax: +86-10-8235-7679

Renesas Electronics (Shanghai) Co., Ltd.
Unit 301, Tower A, Central Towers, 555 Langao Road, Putuo District, Shanghai, P. R. China 200333 Tel: +86-21-2226-0888, Fax: +86-21-2226-0999

Renesas Electronics Hong Kong Limited
Unit 1601-1611, 16/F., Tower 2, Grand Century Place, 193 Prince Edward Road West, Mongkok, Kowloon, Hong Kong Tel: +852-2265-6688, Fax: +852 2886-9022

Renesas Electronics Taiwan Co., Ltd. 13F, No. 363, Fu Shing North Road, Taipei 10543, Taiwan Tel: +886-2-8175-9600, Fax: +886 2-8175-9670

Renesas Electronics Singapore Pte. Ltd.
80 Bendemeer Road, Unit #06-02 Hyflux Innovation Centre, Singapore 339949
Tel: +65-6213-0200, Fax: +65-6213-0300

Renesas Electronics Malaysia Sdn.Bhd.

Unit 1207, Block B, Menara Amcorp, Amcorp Trade Centre, No. 18, Jln Persiaran Barat, 46050 Petaling Jaya, Selangor Darul Ehsan, Malaysia Tel: +60-3-7955-9390, Fax: +60-3-7955-9510

Renesas Electronics India Pvt. Ltd.
No.777C, 100 Feet Road, HAL II Stage, Indiranagar, Bangalore, India Tel: +91-80-67208700, Fax: +91-80-67208777

Renesas Electronics Korea Co., Ltd. 12F., 234 Teheran-ro, Gangnam-Gu, Seoul, 135-080, Korea Tel: +82-2-558-3737, Fax: +82-2-558-5141