

PCN# : [MCP-AC-22-0034]

Product Change Notice (PCN)

Subject: Addition of production sites for RL78/G11(24pin), G1F, G13, G14, G1C.

Publication Date: 11/2/2022 Effective Date: 1/31/2023

Revision Description: Initial release.

Description of Change:

1) Addition of QFN Assembly, Final test, Packing site: UTAC Thai Limited (UTAC)

2) Addition of Wafer fabrication site : Renesas Semiconductor Manufacturing Saijo

Production Flow

Before change				After cha	nge
Wafer fab	ASSY	FT & PACKING	Wafer fab	ASSY	FT & PACKING
Kawashiri	Greatek	KYEC	Kawashiri Greatek KYEC		KYEC
				UTAC	UTAC
			Saijo	UTAC	UTAC

Note: "Bold: Site addition"

3) Assembly material

Lead frame, Die mount paste and Mold resin use materials certified by the additional site.

4) Package Outline

There is no change in the footprint pattern of additional site products.

5) Marking

Change the marking font.

6) Packing

Packing use materials certified by the additional site.

*A new packing form will be added.

This means that the existing and new packing forms may be used concurrently.

Affected Product List:

Allected i loudet List.			
R5F1057AANA#00	R5F1057AANA#20	R5F1057AANA#40	R5F1057AGNA#00
R5F1057AGNA#20	R5F1057AGNA#40	R5F11B7CANA#00	R5F11B7CANA#20
R5F11B7CANA#40	R5F11B7CGNA#00	R5F11B7CGNA#20	R5F11B7CGNA#40
R5F11B7EANA#00	R5F11B7EANA#20	R5F11B7EANA#40	R5F11B7EGNA#00
R5F11B7EGNA#20	R5F11B7EGNA#40	R5F100BFANA#00	R5F100BFANA#20
R5F100BFANA#40	R5F100BFGNA#00	R5F100BFGNA#20	R5F100BFGNA#40
R5F100BGANA#00	R5F100BGANA#20	R5F100BGANA#40	R5F100BGGNA#00
R5F100BGGNA#20	R5F100BGGNA#40	R5F101BFANA#00	R5F101BFANA#20
R5F101BFANA#40	R5F101BGANA#00	R5F101BGANA#20	R5F101BGANA#40
R5F104BAANA#00	R5F104BAANA#20	R5F104BAANA#40	R5F104BAGNA#00
R5F104BAGNA#20	R5F104BAGNA#40	R5F104BCANA#00	R5F104BCANA#20
R5F104BCANA#40	R5F104BCGNA#00	R5F104BCGNA#20	R5F104BCGNA#40
R5F104BDANA#00	R5F104BDANA#20	R5F104BDANA#40	R5F104BDGNA#00
R5F104BDGNA#20	R5F104BDGNA#40	R5F104BEANA#00	R5F104BEANA#20
R5F104BEANA#40	R5F104BEGNA#00	R5F104BEGNA#20	R5F104BEGNA#40
R5F104BFANA#00	R5F104BFANA#20	R5F104BFANA#40	R5F104BFGNA#00
R5F104BFGNA#20	R5F104BFGNA#40	R5F104BGANA#00	R5F104BGANA#20
R5F104BGANA#40	R5F104BGGNA#00	R5F104BGGNA#20	R5F104BGGNA#40
R5F10JBCANA#00	R5F10JBCANA#20	R5F10JBCANA#40	R5F10JBCGNA#00
R5F10JBCGNA#20	R5F10JBCGNA#40	R5F10KBCANA#00	R5F10KBCANA#20
R5F10KBCANA#40	R5F10KBCGNA#00	R5F10KBCGNA#20	R5F10KBCGNA#40
R5F11BBCANA#00	R5F11BBCANA#20	R5F11BBCANA#40	R5F11BBCGNA#00
R5F11BBCGNA#20	R5F11BBCGNA#40	R5F11BBEANA#00	R5F11BBEANA#20

R5F11BBEANA#40	R5F11BBEGNA#00	R5F11BBEGNA#20	R5F11BBEGNA#40
R5F1057AAA00NA#40	R5F1057AAA01NA#40	R5F1057AAA02NA#40	R5F100BGG301NA#20
R5F10KBCAA00NA#40			

Reason for Change:

Stable supply for RL78 series QFN package products.

Impact on Fit, Form, Function, Quality & Reliability:

Impact on Fit: No Impact

Form : Please refer to "MCP-AB-22-0105_RL78_QFN_Difference specification UTAC" for detail.

Function : No Impact Quality : No Impact Reliability : No Impact

Product Identification:

Possible to confirm the production history data from the packing label or trace code.

Qualification Status: We will prepare by 11/30/2022.

Sample Availability Date: 1/31/2023

PCN sample is a representative CS sample.

The CS sample has the same functionality as the mass-produced product

and its sample is the representative (ROM/RAM capacity, Fields of application and Wafer fab).

Device Material Declaration: Contact Renesas sales, distributor, or agency.



PCN# : [MCP-AC-22-0034] Note:

1. Acknowledgement must be received by Renesas within 30 days or Renesas will consider the change as approved.

- 2. If timely acknowledgement is provided by Customer, then Customer shall have 90 days from the date of receipt of this PCN to make any objections to this PCN. If Customer fails to make objections to this PCN within 90 days of the receipt of the PCN then Renesas will consider the PCN changes as approved.
- 3. If customer cannot accept the PCN then customer must provide Renesas with a last time buy demand and purchase order.

For additional information regarding this notice, please contact your Renesas sales representative.

Difference of specification (RL78 family HWQFN products) 4mm×4mm 0.5mm pitch 24pin 5mm×5mm 0.5mm pitch 32pin

Additional Assembly & Final test & Packing site: UTAC Additional Wafer fabrication: Saijo

November 2. 2022

MCU Product Marketing Department
MCU Device Solution Business Division
IoT and Infrastructure Business Unit
Renesas Electronics Corporation

Rev. 1.0

Do not provide this document to others without our permission.

MCP-AB-22-0105



Notice

- 1. Descriptions of circuits, software and other related information in this document are provided only to illustrate the operation of semiconductor products and application examples. You are fully responsible for the incorporation or any other use of the circuits, software, and information in the design of your product or system. Renesas Electronics disclaims any and all liability for any losses and damages incurred by you or third parties arising from the use of these circuits, software, or information.
- 2. Renesas Electronics hereby expressly disclaims any warranties against and liability for infringement or any other claims involving patents, copyrights, or other intellectual property rights of third parties, by or arising from the use of Renesas Electronics products or technical information described in this document, including but not limited to, the product data, drawings, charts, programs, algorithms, and application examples.
- 3. No license, express, implied or otherwise, is granted hereby under any patents, copyrights or other intellectual property rights of Renesas Electronics or others.
- 4. You shall be responsible for determining what licenses are required from any third parties, and obtaining such licenses for the lawful import, export, manufacture, sales, utilization, distribution or other disposal of any products incorporating Renesas Electronics products, if required.
- 5. You shall not alter, modify, copy, or reverse engineer any Renesas Electronics product, whether in whole or in part. Renesas Electronics disclaims any and all liability for any losses or damages incurred by you or third parties arising from such alteration, modification, copying or reverse engineering.
- 6. Renesas Electronics products are classified according to the following two quality grades: "Standard" and "High Quality". The intended applications for each Renesas Electronics product depends on the product's quality grade, as indicated below.
 - "Standard": Computers; office equipment; communications equipment; test and measurement equipment; audio and visual equipment; home electronic appliances; machine tools; personal electronic equipment; industrial robots; etc.
 - "High Quality": Transportation equipment (automobiles, trains, ships, etc.); traffic control (traffic lights); large-scale communication equipment; key financial terminal systems; safety control equipment; etc.

 Unless expressly designated as a high reliability product or a product for harsh environments in a Renesas Electronics data sheet or other Renesas Electronics document, Renesas Electronics products are not intended or authorized for use in products or systems that may pose a direct threat to human life or bodily injury (artificial life support devices or systems; surgical implantations; etc.), or may cause serious property damage (space system; undersea repeaters; nuclear power control systems; aircraft control systems; military equipment; etc.). Renesas Electronics disclaims any and all liability for any damages or losses incurred by you or any third parties arising from the use of any Renesas Electronics product that is inconsistent with any Renesas Electronics data sheet, user's manual or other Renesas Electronics document.
- 7. No semiconductor product is absolutely secure. Notwithstanding any security measures or features that may be implemented in Renesas Electronics hardware or software products, Renesas Electronics shall have absolutely no liability arising out of any vulnerability or security breach, including but not limited to any unauthorized access to or use of a Renesas Electronics product or a system that uses a Renesas Electronics product. RENESAS ELECTRONICS DOES NOT WARRANT OR GUARANTEE THAT RENESAS ELECTRONICS PRODUCTS, OR ANY SYSTEMS CREATED USING RENESAS ELECTRONICS PRODUCTS WILL BE INVULNERABLE OR FREE FROM CORRUPTION, ATTACK, VIRUSES, INTERFERENCE, HACKING, DATA LOSS OR THEFT, OR OTHER SECURITY INTRUSION ("Vulnerability Issues"). RENESAS ELECTRONICS DISCLAIMS ANY AND ALL RESPONSIBILITY OR LIABILITY ARISING FROM OR RELATED TO ANY VULNERABILITY ISSUES. FURTHERMORE, TO THE EXTENT PERMITTED BY APPLICABLE LAW, RENESAS ELECTRONICS DISCLAIMS ANY AND ALL WARRANTIES, EXPRESS OR IMPLIED, WITH RESPECT TO THIS DOCUMENT AND ANY RELATED OR ACCOMPANYING SOFTWARE OR HARDWARE, INCLUDING BUT NOT LIMITED TO THE IMPLIED WARRANTIES OF MERCHANTABILITY, OR FITNESS FOR A PARTICULAR PURPOSE.
- 8. When using Renesas Electronics products, refer to the latest product information (data sheets, user's manuals, application notes, "General Notes for Handling and Using Semiconductor Devices" in the reliability handbook, etc.), and ensure that usage conditions are within the ranges specified by Renesas Electronics with respect to maximum ratings, operating power supply voltage range, heat dissipation characteristics, installation, etc. Renesas Electronics disclaims any and all liability for any malfunctions, failure or accident arising out of the use of Renesas Electronics products outside of such specified ranges.
- 9. Although Renesas Electronics endeavors to improve the quality and reliability of Renesas Electronics products, semiconductor products have specific characteristics, such as the occurrence of failure at a certain rate and malfunctions under certain use conditions. Unless designated as a high reliability product or a product for harsh environments in a Renesas Electronics data sheet or other Renesas Electronics document, Renesas Electronics products are not subject to radiation resistance design. You are responsible for implementing safety measures to guard against the possibility of bodily injury, injury or damage caused by fire, and/or danger to the public in the event of a failure or malfunction of Renesas Electronics products, such as safety design for hardware and software, including but not limited to redundancy, fire control and malfunction prevention, appropriate treatment for aging degradation or any other appropriate measures. Because the evaluation of microcomputer software alone is very difficult and impractical, you are responsible for evaluating the safety of the final products or systems manufactured by you.
- 10. Please contact a Renesas Electronics sales office for details as to environmental matters such as the environmental compatibility of each Renesas Electronics product. You are responsible for carefully and sufficiently investigating applicable laws and regulations that regulate the inclusion or use of controlled substances, including without limitation, the EU RoHS Directive, and using Renesas Electronics products in compliance with all these applicable laws and regulations. Renesas Electronics disclaims any and all liability for damages or losses occurring as a result of your noncompliance with applicable laws and regulations.
- 11. Renesas Electronics products and technologies shall not be used for or incorporated into any products or systems whose manufacture, use, or sale is prohibited under any applicable domestic or foreign laws or regulations. You shall comply with any applicable export control laws and regulations promulgated and administered by the governments of any countries asserting jurisdiction over the parties or transactions.
- 12. It is the responsibility of the buyer or distributor of Renesas Electronics products, or any other party who distributes, disposes of, or otherwise sells or transfers the product to a third party, to notify such third party in advance of the contents and conditions set forth in this document.
- 13. This document shall not be reprinted, reproduced or duplicated in any form, in whole or in part, without prior written consent of Renesas Electronics.
- 14. Please contact a Renesas Electronics sales office if you have any questions regarding the information contained in this document or Renesas Electronics products.
- (Note 1) "Renesas Electronics" as used in this document means Renesas Electronics Corporation and also includes its directly or indirectly controlled subsidiaries.
- (Note 2) "Renesas Electronics product(s)" means any product developed or manufactured by or for Renesas Electronics.

PENIESAS

Difference outline

■ Target packages

4mm×4mm 0.5mm pitch 24pin HWQFN 5mm×5mm 0.5mm pitch 32pin HWQFN

- Difference points
- 1) Assembly site

Existing site: Greatek Electronics Inc. (Greatek)

Additional site: UTAC Thai Limited (UTAC)

2) Final test & Packing site

Existing site: King Yuan Electronics Co., Ltd (KYEC)

Additional site: UTAC Thai Limited (UTAC)



Difference outline

3) Wafer fabrication

Existing site: Renesas Semiconductor Manufacturing Kawashiri

Additional site: Renesas Semiconductor Manufacturing Saijo

*At the same time as the addition of UTAC, the Saijo factory will be added to the wafer fabrication.

4) Assembly material

Lead frame, Die mount paste and Mold resin use materials certified by the additional site.

5) Package outline

There is no change in the footprint pattern of additional site products.

Please refer to the package outline drawing and dimension comparison for the external dimensions.

6) Marking

Change the marking font.

Difference outline

7) Packing

Packing will be added. Packing use materials certified by the additional site.

*A new packing form will be added.

This means that the existing and new packing forms may be used concurrently.

- 8) Storage conditions after opening the moisture barrier bag No change Less than 30℃/60%RH/168hr (JEDEC standard)
- 9) Specification and characteristics of product No change
- 10) Quality and reliability
 No change

Difference of specification

lt.	em	Additional site	Existing site
Wafer fa	abrication	Saijo	Kawashiri
Assen	nbly site	UTAC	Greatek
Final test &	Packing site	UTAC	KYEC
Package	Outline	There are differences	(Refer to pages 7 to 13)
Lead frame	Material	No d	change
Lead frame	Inner pattern	No c	change
Die mount	Material	Ag epoxy paste B *	Ag epoxy paste A *
Bonding wire	Material	No change; (Cu (Pd coating)
Resin	Material	Epoxy resin B * (halogen-free)	Epoxy resin A * (halogen-free)
Plating	Material	No d	change
Marking	Font	There are differences (Refer to page 14)	
iviaikiiig	Digit number	No change	
Packing	Tray/ Emboss tape	There are differences (Refer to pages 15 to 23)	
Storage conditions	after opening	No d	change

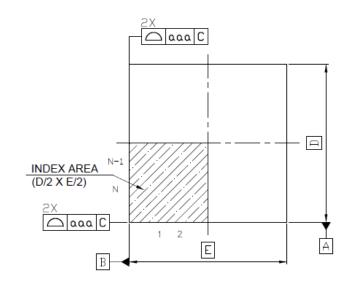
^{*} Site certified materials.

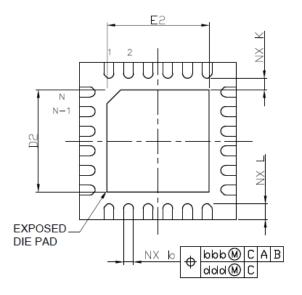
There are differences in materials, but there is no change in reliability or characteristics.

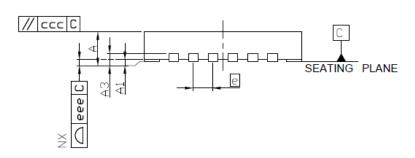


4mm×4mm 0.5mm pitch 24pin HWQFN Package outline (UTAC)

RENESAS Code: PWQN0024KH-A





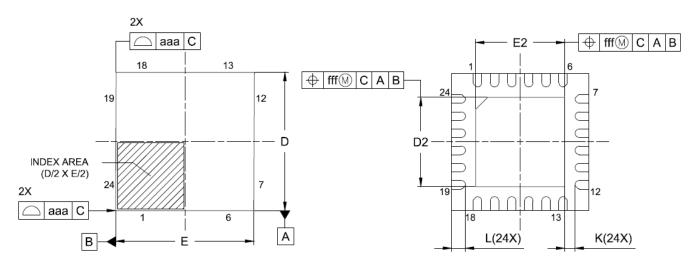


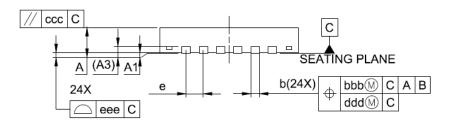
UTAC		m 24pin HWQFN /QN0024KH-A			
Symbol	Dimension in Millimeters				
	Min	Nom	Max		
	-	-	0.80		
A1	0.00	-	0.05		
А3		0.20 REF.			
b	0.20	0.25	0.30		
D	-	4.00	-		
Е	-	4.00	-		
е	-	0.50	-		
N		24			
L	0.30	0.40	0.50		
К	0.20	-	-		
D2	2.50	2.60	2.70		
E2	2.50	2.60	2.70		
aaa	-	-	0.15		
bbb	-	-	0.10		
ccc	-	-	0.10		
ddd	-	-	0.05		
eee	-	-	0.08		



4mm×4mm 0.5mm pitch 24pin HWQFN Package outline (Greatek)

RENESAS Code: PWQN0024KF-A





Greatek	4x4mm 24pin HWQFN PWQN0024KF-A			
Symbol	Dimension in Millimeters			
	Min	Nom	Max	
А	-	-	0.80	
A1	0.00	0.02	0.05	
А3		0.203 REF		
b	0.18	0.25	0.30	
D	4.00 BSC			
E	4.00 BSC			
е	0.50 BSC			
L	0.35	0.40	0.45	
K	0.20	-	-	
D2	2.55	2.60	2.65	
E2	2.55	2.60	2.65	
aaa	0.15			
bbb	0.10			
ccc	0.10			
ddd	0.05			
eee	0.08			
fff		0.10		

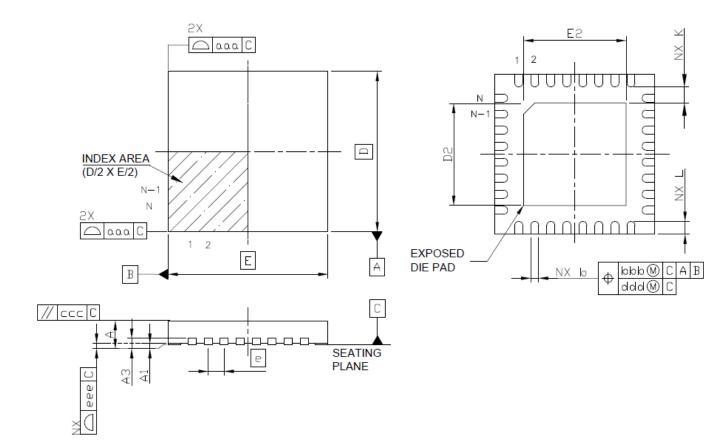
Dimension comparison: 4mm×4mm 0.5mm pitch 24pin HWQFN

Package symbols complied JEDEC standard.

UTAC		24pin H N0024K		Greatek		4x4mm 24pin HWQFN PWQN0024KF-A		
Symbol	Dimensi	on in Milli	meters	Symbol	Dimension in Millimeters			
	Min	Nom	Max		Min	Nom	Max	
А	-	-	0.80	А	-	-	0.80	
A1	0.00	-	0.05	A1	0.00	0.02	0.05	
А3	С).20 REF.		А3		0.203 REF		
b	0.20	0.25	0.30	b	0.18	0.25	0.30	
D	-	4.00	-	D	4.00 BSC			
E	-	4.00	-	E	4.00 BSC			
е	-	0.50	-	е	0.50 BSC			
N		24		-	-	-	-	
L	0.30	0.40	0.50	L	0.35	0.40	0.45	
К	0.20	-	-	K	0.20	-	-	
D2	2.50	2.60	2.70	D2	2.55	2.60	2.65	
E2	2.50	2.60	2.70	E2	2.55	2.60	2.65	
aaa	-	-	0.15	aaa	0.15			
bbb	-	-	0.10	bbb	0.10			
ccc	-	-	0.10	ccc	0.10			
ddd	-	-	0.05	ddd	0.05			
eee	-	-	0.08	eee	0.08			
-	-	-	-	fff		0.10		

5mm×5mm 0.5mm pitch 32pin HWQFN Package outline (UTAC)

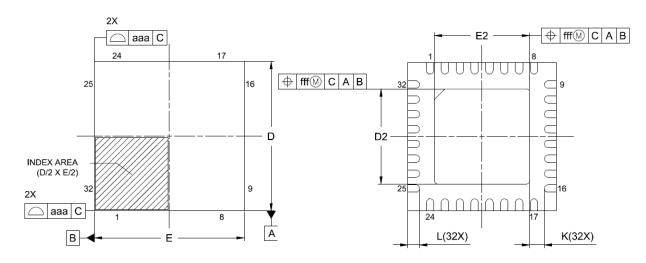
RENESAS Code: PWQN0032KG-A

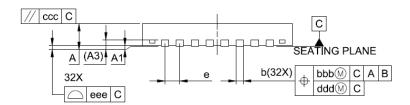


UTAC	5x5mm 32pin HWQFN PWQN0032KG-A					
Symbol	Dimension in Millimeters					
	Min	Nom	Max			
А	-	-	0.80			
A1	0.00	-	0.05			
A3	0	.20 REF.				
В	0.20	0.25	0.30			
D	-	5.00	-			
E	-	5.00	-			
е	-	0.50	-			
N	32					
L	0.30	0.40	0.50			
K	0.20	-	-			
D2	3.10	3.20	3.30			
E2	3.10	3.20	3.30			
aaa	-	-	0.15			
bbb	-	-	0.10			
ccc	-	-	0.10			
ddd	-	-	0.05			
eee	-	-	0.08			

5mm×5mm 0.5mm pitch 32pin HWQFN Package outline (Greatek)

RENESAS Code: PWQN0032KE-A





Greatek	5x5mm 32pin HWQFN PWQN0032KE-A			
Symbol	Dimension in Millimeters			
	Min	Nom	Max	
А	-	-	0.80	
A1	0.00	0.02	0.05	
А3	().203 REF.		
b	0.18	0.25	0.30	
D	5.00 BSC			
Е	5.00 BSC			
е		0.50 BSC		
L	0.35	0.40	0.45	
K	0.20	-	-	
D2	3.15	3.20	3.25	
E2	3.15	3.20	3.25	
aaa		0.15		
bbb	0.10			
ccc	0.10			
ddd	0.05			
eee	0.08			
fff		0.10		



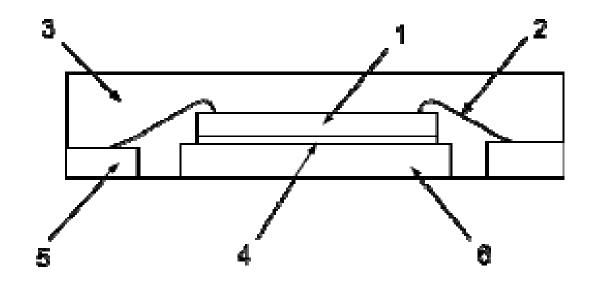
Dimension comparison: 5mm×5mm 0.5mm pitch 32pin HWQFN

Package symbols complied JEDEC standard.

UTAC		32pin H N0032K		Greatek		n 32pin H QN0032K	
Symbol	Dimensi	on in Milli	imeters	Symbol	Dimension in Millimeters		
	Min	Nom	Max		Min	Nom	Max
А	-	-	0.80	А	-	-	0.80
A1	0.00	-	0.05	A1	0.00	0.02	0.05
А3	С).20 REF.		А3	(0.203 REF.	
В	0.20	0.25	0.30	b	0.18	0.25	0.30
D	-	5.00	-	D	5.00 BSC		
Е	-	5.00	-	Е	5.00 BSC		
е	-	0.50	-	е	0.50 BSC		
N		32		N	-	-	-
L	0.30	0.40	0.50	L	0.35	0.40	0.45
К	0.20	-	-	K	0.20	-	-
D2	3.10	3.20	3.30	D2	3.15	3.20	3.25
E2	3.10	3.20	3.30	E2	3.15	3.20	3.25
aaa	-	-	0.15	aaa	0.15		
bbb	-	-	0.10	bbb	0.10		
ССС	-	-	0.10	ccc	0.10		
ddd	-	-	0.05	ddd	0.05		
eee	-	-	0.08	eee	0.08		
-	-	-	-	fff	0.10		

Package structure image

* Package Section and die pad shape is a reference example.



No.	部材
	Part
1	チップ
	Die
2	ワイヤ
-	Wire
3	封止材
3	Molding material
4	ダイアタッチ材
4	Die attach material
-	Cu リード: Ni/Pd/Au めっき
5	Cu lead: Ni/Pd/Au plating
	ダイパッド
6	Die pad



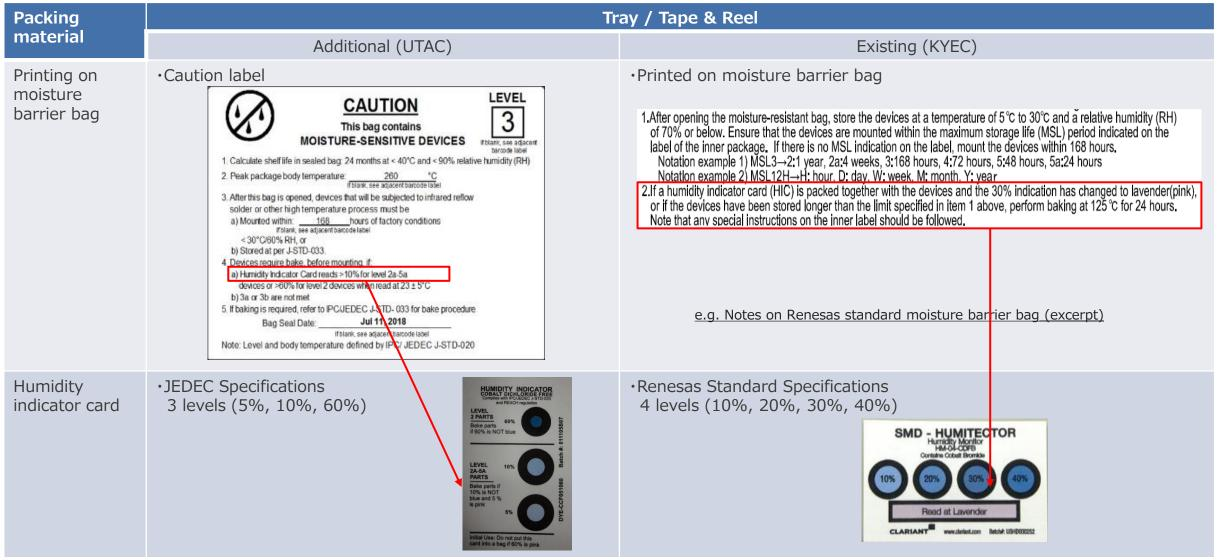
^{*} Different materials will be used at UTAC but their structure is same as those conventionally used.

Marking visibility

*Character is reference example

Assembly site	Additional (UTAC)	Existing (Greatek)
Overall photo	R5F1007EA 1234567	75F1027AA 9428902
Enlarged photo		

Printing on moisture barrier bag / Humidity indicator card (Tray/Tape & Reel common)



Packing specification for Tray

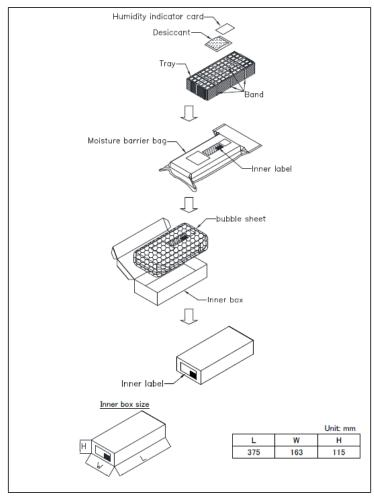
Packing material	Tray		
material	Additional (UTAC)	Existing (KYEC)	
Number of trays contained in the inner box	•Tray: 8 trays + 1 cover Band	•Tray: 8 trays+ 1 cover Band	
Band	•Band : 4 (3 on the short side + 1 on the long side)	·Band : 3 (3 on the short side)	
Desiccant	• Weight: 33g	• Weight: 25g+25g DOINTEN DOINTEN DOINTEN DOINTEN DOINTEN CREEDRY Maria to A Green CREEDRY Maria to A Green CREEDRY Maria to A Green Maria to A	

Packing specification for Tray

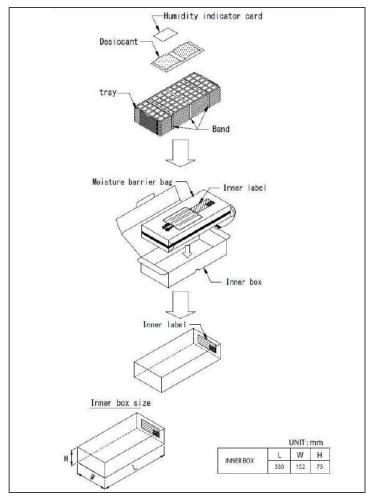


Packing specification for Tray

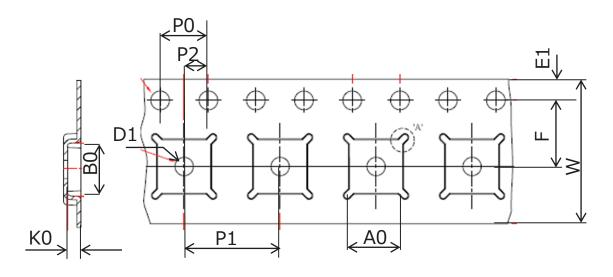
Additional (UTAC)



Existing (KYEC)



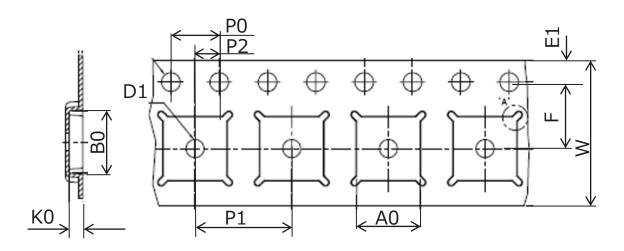
Dimension comparison: 4mm×4mm 24pin HWQFN Emboss tape



Unit: mm

Symbol	Additional (UTAC)	Existing (KYEC)
A0	4.30	4.25
В0	4.30	4.25
K0	1.10	1.10
P1	8.00	8.00
W	12.00	12.00
E1	1.75	1.75
P0	4.00	4.00
F	5.50	5.50
P2	2.00	2.00
D1	Φ1.50MIN	Ф1.60

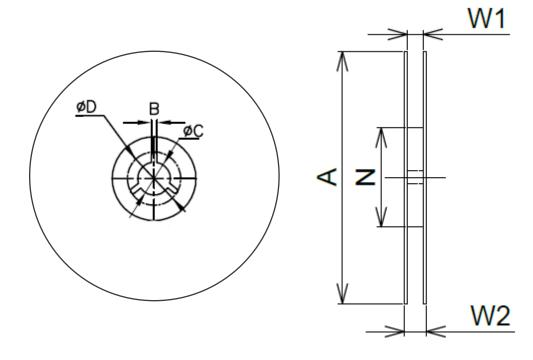
Dimension comparison: 5mm×5mm 32pin HWQFN Emboss tape



Unit: mm

Symbol	Additional (UTAC)	Existing (KYEC)
A0	5.25	5.30
В0	5.25	5.30
K0	1.10	1.10
P1	8.00	8.00
W	12.00	12.00
E1	1.75	1.75
Р0	4.00	4.00
F	5.50	5.50
P2	2.00	2.00
D1	Φ1.50MIN	Ф1.60


Dimension comparison: Reel (HWQFN common)



Unit: mm

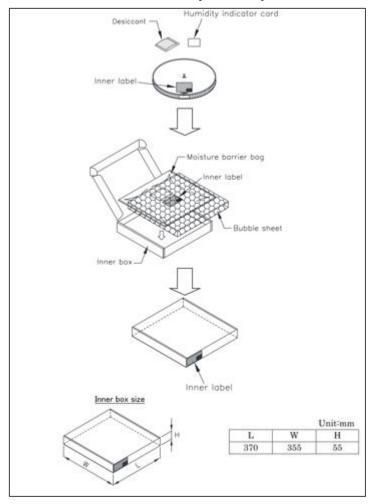
Symbol	Additional (UTAC)	Existing (KYEC)
В	1.5	2.0
ФС	13.0	13.0
ФD	20.2	21.0
А	330	330
N	100	102
W1	12.4	12.8
W2	18.4	18.4

Packing specification for Tape & Reel

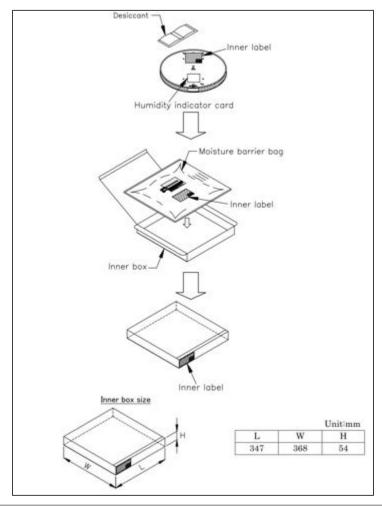


Packing specification for Tape & Reel

Additional (UTAC)



Existing (KYEC)



4M changing points (Addition of assembly and final test site, Change of material)

Item	Check Result	Judgement
Machine	Changing at assembly and final test. The machines are equivalent to present machines. There are production of similar copper wire products and we have already checked the additional products have no risk on the production.	No risk
Method	The same as current products.	No risk
Man	Using operator certification system. Only certificated operator can work for the production.	No risk
Material	Only use certificated materials. The products has been certificated by reliability test same as existing products and have no risk.	No risk

4M changing points (Wafer fabrication addition)

Process transfer will be performed without change of the basic chip design (chip size, chip patterns).

Item	Check Result	Judgement
Machine	The machines are equivalent to current machines.	No risk
Method	The same as current products.	No risk
IVIAIT	Using operator certification system. Only certificated operator can work for the production.	No risk
Material	The same material is used.	No risk

Renesas.com

